ED 480 651 PS 031 526

TITLE Vermont's Framework of Standards and Learning Opportunities.

INSTITUTION Vermont State Dept. of Education, Montpelier.

SPONS AGENCY Department of Education, Washington, DC.; National Science

Foundation, Washington, DC.; Carnegie Corp. of New York, NY.

PUB DATE 2000-00-00

NOTE 49p.; For earlier reports, see ED 444 686, ED 440 990; and ED

435 472.

AVAILABLE FROM Vermont Department of Education, 120 State Street,

Montpelier, VT 05620-2501. Tel: 802-828-3111; e-mail:

edinfo@doe.state.vt.us; Web site: http://www.state.vt.us. For

full text:

http://www.state.vt.us/educ/new/pdfdoc/pubs/framework.pdf.

PUB TYPE Reports - Descriptive (141)

EDRS PRICE EDRS Price MF01/PC02 Plus Postage.

DESCRIPTORS *Academic Standards; Civics; Classroom Techniques; Elementary

Education; Fine Arts; History Instruction; Interdisciplinary Approach; Language Arts; Mathematics Instruction; *Outcomes

of Education; Performance Based Assessment; Relevance

(Education); Science Instruction; *State Standards; Student

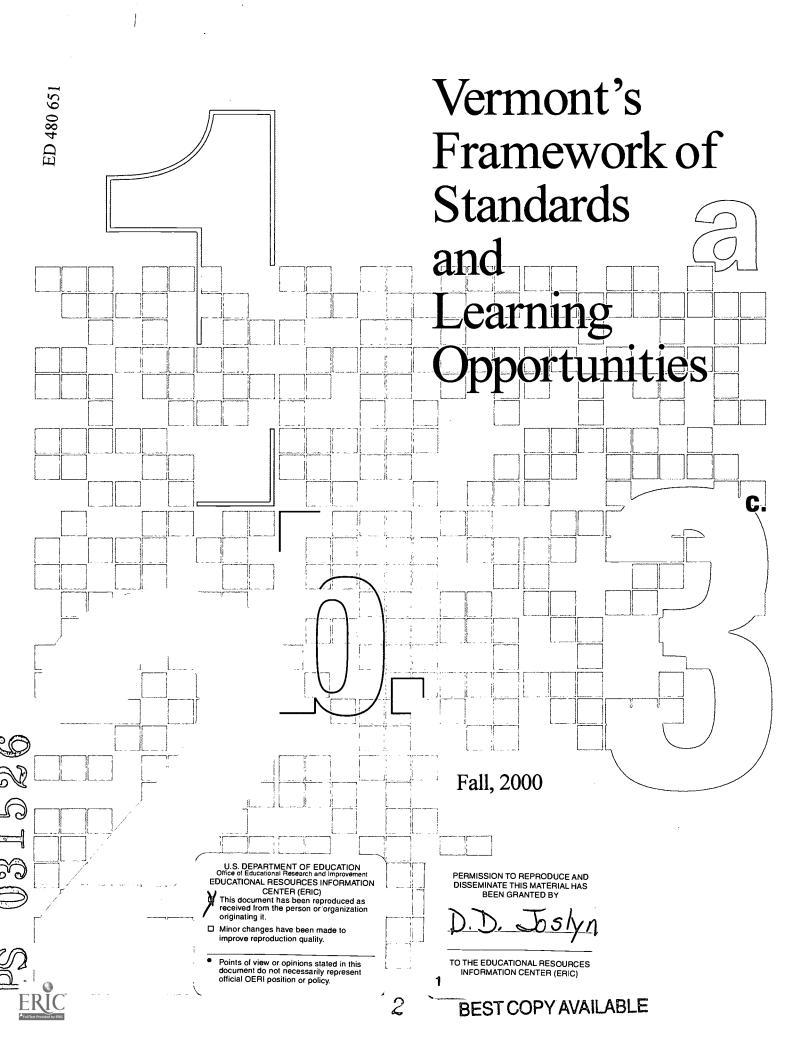
Evaluation; Technology Education

IDENTIFIERS Best Practices; *Vermont

ABSTRACT

This framework details Vermont's educational standards and learning opportunities for Kindergarten through grade 8. The standards are to be used to: (1) provide structure from which standards-based district, school, and classroom curricula can be developed, organized, implemented, and assessed; (2) provide the basis for development of a state, local, and classroom comprehensive assessment system; and (3) make explicit what may be included in statewide assessments of student learning. The assessment will focus on students' use of knowledge and skills from the three fields of knowledge to attain the vital results. Following an introduction with definitions, and instructions for reading the standards, the framework is organized into four main parts. The first part outlines the Vital Results, which are the responsibility of teachers in all subjects. These vital results are in the areas of communication, reasoning and problem solving, personal development, and civic/social responsibility. The second section of the framework presents the Field of Knowledge Standards, which are specific to each curricular field and must be applied to attain vital results. The fields are: arts, language, and literature; history and social sciences; and science, mathematics, and technology. The third section outlines learning opportunities or recommended practices, in the areas of access, instruction, assessment and reporting, connections (interdisciplinary and relevance), and best practices in the three fields of knowledge. The framework's appendices include questions and answers about how the framework was developed and about issues related to its use; and a bibliography of resources, organized by commissions for each of the knowledge fields. (HTH)





Acknowledgments

Governor Howard M. Dean, M.D.

Vermont State Board of Education

Carol Ode, Chair
David Larsen, Vice Chair
Lisa Cox
Isaac Evans-Frantz
Miranda Jones
Frank McDougall
Deborah McDowell
Diane Mueller
Douglas Samuels
Al Voegele

Commissioner of Education

David Wolk

Deputy Commissioners of Education

Douglas Walker Patricia McDonald Herman "Bud" Myers

Many people have contributed to the development of Vermont's Framework of Standards and Learning Opportunities by participating in response groups, providing written feedback on one or more drafts, by attending meetings and forums, or by using standards to develop curriculum and assessment. Thank you to everyone who participated.

Financial support for Vermont's Framework was provided in part by:

The United States Department of Education (FIRST Grant)

The National Science Foundation (SSI Grant)

The Carnegie Corporation of New York (MGSSPI Grant)

The State of Vermont Department of Education is committed to ensuring that all of its programs and facilities are accessible to all members of the public, and that all activities and programs are non-discriminatory in design, application, and performance. The Vermont Department of Education is an equal-opportunity agency and does not discriminate on the basis of race, creed, color, national origin, gender, age, handicapping condition and/or disability, or sexual orientation.

Published by the Vermont Department of Education 120 State Street Montpelier, VT 05620-2501 (802) 828-3135 BEST COPY AVAILABLE



Printed on Recycled Paper (4)

Contents

Overvi	uction / How To Read the Standards i ~ ii ew of Vermont's Framework iii	
The Star		
	ital Results 1.0	
1.	Ottomatical Control of the Control o	
	Reading	
	Writing	
	Listening	
	Expression 1.3 Information Technology/Information Literacy 1.4	
2.		
2.	3 3 3 3 3 3	
	Questioning/Problem Solving 2.1 Problem Solving 2.1	
	Approach	
	Abstract and Creative Thinking	
3	Personal Development Standards	
•	Worth and Competence	
	Healthy Choices	
	Making Decisions	
	Relationships	
	Workplace	
4.	Civic/Social Responsibility Standards	
	Service	
	Human Diversity 4.1	
	Change 4.1	
the Fi	elds of Knowledge 5.0	
5.	Arts, Language, and Literature Standards	
	Critical Response	
	Literature and Media 5.1	
	The English Language	
	Non-Native Language 5.2 Artistic Process 5.3	
	Elements, Forms, and Techniques in the Arts 5.3	
6.	History and Social Sciences Standards	
٠.		
	Investigation and Critical Evaluation	
	Geography 6.3	
	Citizenship	
	Diversity and Unity 6.4	
	Economics	
	Conflicts and Conflict Resolution	
_	Identity and Interdependence	
7.	Science, Mathematics, and Technology Standards	
	Inquiry, Experimentation, and Theory	
	Mathematical Understanding	
	Mathematical Problem Solving and Reasoning	
	Systems 7.4 Space, Time, and Matter 7.5	
	The Living World	
	The Universe, Earth, and the Environment	
	Design and Technology	
_		
arning (Opportunities 8.0	
A.	Access	·
B.	Instruction	
C.	Assessment and Reporting	
D.	Connections	
E.	Best Practices in the Fields of Knowledge 8.5	
pendice	es	
A.	Questions and Answers About Vermont's Framework	
B. C.	How Do the Pieces Fit? A.4 Definitions A.5	
U. D.	Resources	
٠.	A.0	



Introduction

The purpose of Vermont's Framework of Standards and Learning Opportunities is to improve student learning. The standards will be used in three ways:

- 1. To provide a structure from which standards-based district, school, and classroom curriculum can be developed, organized, implemented, and assessed.
- 2. To provide the basis for the development of a state, local, and classroom comprehensive assessment system.
- 3. To make explicit what may be included in statewide assessments of student learning.

Statewide assessment will focus on students' use of knowledge and skills from the three fields of knowledge to attain the vital results.

Definition of Standards and Evidence

Standards identify the essential knowledge and skills that should be taught and learned in school. Essential knowledge is what students should *know*. It includes the most important and enduring ideas, issues, dilemmas, principles, and concepts from the disciplines. Essential skills are what students should be able to *do*. Skills are ways of thinking, working, communicating, and investigating. Standards also identify behaviors and attitudes related to success in and outside of school. These include (but are not limited to) providing evidence to back up assertions and developing productive, satisfying relationships with others. Frequently, standards are accompanied by evidence. The evidence is an indicator by which it can be determined whether or not the student has met the standards.

Definition of Learning Opportunities

Learning opportunities are recommended practices to support all students in attaining the standards in this framework. They address access, instruction, assessment, and connections, as well as best practices particular to the fields of knowledge. They represent areas that can be influenced by the teacher, and they are supported by current research and best practices. Examples of recommended practices follow each learning opportunity.

Organization of the Framework

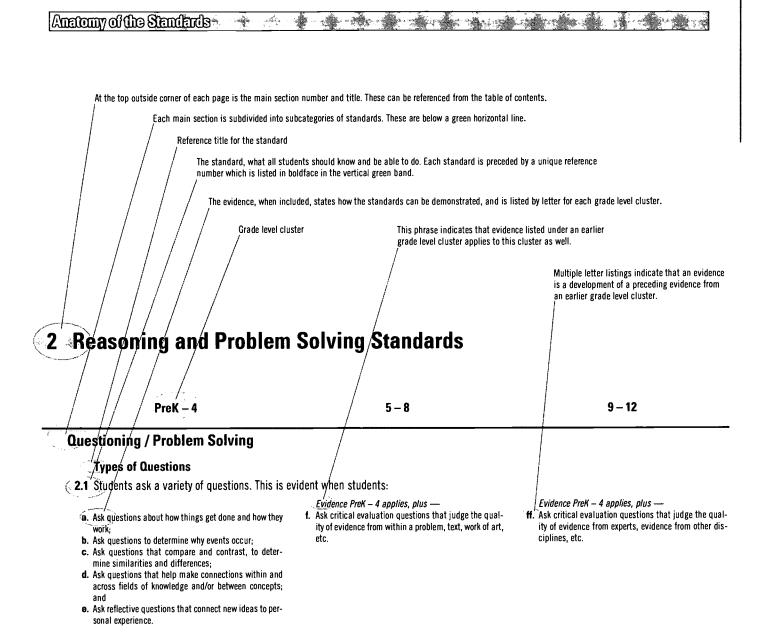
The framework is organized in four main parts:

- 1. Vital Results Standards, which are the responsibility of teachers in all fields of knowledge;
- 2. Field of Knowledge Standards, which are specific to each field of knowledge and must be applied to attain the vital results;
- 3. Learning Opportunities and examples of recommended practices; and
- 4. Appendices, including questions and answers about how the framework was developed, and about issues relating to its use; and a bibliography.

As the work to build both state and national standards continues, these standards provide practical, useful reference points for the development of local curriculum and assessment. They are intended as points of reference, not as limitations. Many students will accomplish much more than these standards envision; yet the standards set the targets for what all students should be challenged, encouraged, and expected to achieve.



How to Read the Standards



BEST COPY AVAILABLE



Overview of Vermont's Framework Communication Reading Writing Strategies Dimensions Accuracy Conventions Comprehension Responses to literature Range of text Reports **Narratives** Procedures Persuasive writing Personal essays Poetry (1.23) **Reasoning and Problem Solving** Questioning/ Problem Solving Probl The Whal Gesults Types of questions Proble Types Impro Mathe **Personal Development Worth and Competence** Hea Goal-setting Deve Learning strategies Heal Respect Phys

lem Solving	Approach
em solving process	Application
s of problems	Information
oving effectiveness	Taking risks
ematics dimensions	Persevering

Listening

Critique

Clarification and restatement

althy choices	Making Decisions	Relationships	Workplace		
velopment	Informed decisions	Teamwork	Dependability and		
althy choices Personal economics		Interactions	Productivity		
ysically active lifestyle choices	Sustainability	Conflict resolution Roles and responsiblities	Career choices Transition planning		

Expression

Artistic dimensions

Notation and representation

Speaking

Information Technology /

Information Literacy

Information technology

Communication of data

Simulation and modeling

Abstract & Creative Thinking

Research

selection

Fluency

Elaboration Flexibility

Product/service

Planing/organization

Civic and Social Responsibility		
 Service Service Democratic processes	Human Diversity Cultural expressions Effects of prejudice	Change Continuity and change Understanding place

	Arts, Language, an	d Literature								
	Critical Response	Literature an	ıd Media	The English	Non-Native	Artisti	c Process	Elements, Forms,		
	Eras and styles	,,	Types of literature American literature Diverse literary traditions		Language	Intent		and Techniques in the arts Artistic proficiency Visual arts Music		
	Times and cultures				Speaking and lis					
	Universal themes				Reading Writing		problem solving			
	Aesthetic judgment	Literary elements and devices Literate community		Structures	willing	Analysi	ary works s			
	Point of view	Responding to	•			Perspe		Theater		
	Critique and revision	Responding to						Dance		
	Audience response	Design and production								
मिनिरिष्ठ जी शिक्तामानिर्मात	History and Social	History and Social Sciences								
1	Investigation and	History	Geography	Citizenship	Diversity and	Economics	Conflicts and	Identity and		
16	Critical Evaluation	Historical connections	Geographical	Meaning of	Unity	Knowledge of	Conflict Resolution	•		
2	Causes and effects in	Taditional and social	knowledge	citizenship	Concepts of culture	economic systems	Nature of conflict	Identity and		
192	human societies	histories	Movements and	Types of government	Forces of unity and	Impact of		interdependence		
ď	Uses of evidence	Being a historian	Settlements	Institutional access	disunity	economic systems				
늗	and data			Human rights		Governments and				
Pr.	Analyzing knowledge					resources				
	Science, Mathema	itics, and Technolo	ogy							

Audience response	Design and pr						
History and Social	Sciences						
Investigation and Critical Evaluation Causes and effects in human societies Uses of evidence and data Analyzing knowledge	History Historical connections Taditional and social histories Being a historian	Geography Geographical knowledge Movements and Settlements	Citizenship Meaning of citizenship Types of government Institutional access Human rights	Diversity and Unity Concepts of culture Forces of unity and disunity	Economics Knowledge of economic systems Impact of economic systems Governments and resources	Conflicts and Conflict Resolution Nature of conflict	Identity and Interdependence Identity and interdependence

Arts, Language, an	d Literature								
Critical Response Eras and styles Times and cultures Universal themes Aesthetic judgment Point of view Critique and revision Audience response	Eras and styles Types of literature American literature Universal themes Diverse literary traditions Literary elements and de Literary elements and de Literate community Responding to text Critique and revision Types of literature Literature Literary elements and de Literature Literary elements and de Literature Responding to media		Language Langu Changes in language Speaki Dialects Readin		Non-Native Language Speaking and Reading Writing	anguage Intent peaking and listening Critique leading Artistic pr		roblem solving y works	Elements, Forms, and Techniques in the arts Artistic proficiency Visual arts Music Theater Dance
History and Social	Sciences								
Investigation and Critical Evaluation Causes and effects in human societies Uses of evidence and data Analyzing knowledge Science, Mathema	History Historical connections Taditional and social histories Being a historian	Geography Geographical knowledge Movements and Settlements	• • • • • • • • • • • • • • • • • • • •	g of hip f government ional access	Diversity and Unity Concepts of cultu Forces of unity an disunity	id Impact o economi	ge of c systems of c systems nents and	Conflicts and Conflict Resolution Nature of conflict	Identity and Interdependence Identity and interdependence
Inquiry, Experimentation, and Theory Scientific method Investigation Theory History of science, mathematics and technologies and responsibilities	Mathematical Understanding Arithmetic, number, and op- concepts Geometric and measurement co	Mathe g Reason Applicate eration oncepts gebra	ning	Systems Analysis	Space, Time, and Matter Matter, motion, forces, and energy	The Living Organisms, and interdep The human I	evolution vendence pody	The Universe, Earth, and the Environment Theories, systems and forces	Design and Technology Natural resources Technological systems Outputs and impacts Designing solutions
•					BES	TCOP	$\bigvee \Delta \backslash \backslash \Delta$	MARIE	



The Vital Results

Vital results cut across all fields of knowledge. In the classroom, vital result standards are combined with field of knowledge standards. The following pages present standards for each of these vital results:

1. Communication

- Reads to understand and reads critically, to interpret a variety of materials. See standards for Reading, 1.1 1.4
- Writes effectively for a variety of purposes.
 See standards for Writing, 1.5 1.12 (Also includes 1.23-Poetry)
- Listens actively for a variety of purposes.
 See standards for Listening, 1.13 1.14
- Expresses self with power and purpose. See standards for Expression, 1.15 1.17
- Uses the tools of information technology to communicate.
 See standards for Information Technology, 1.18 1.22

2. Reasoning and Problem Solving

- Asks meaningful questions.
 - See standards for Questioning/Problem Solving, 2.1
- Chooses and uses effective means of solving problems. See standards for Problem Solving, 2.2—2.5
- Approaches problem solving with an open mind, healthy skepticism, and persistence.
 See standards for Approach, 2.6 2.9
- Thinks abstractly and creatively.
 See standards for Abstract and Creative Thinking, 2.10 2.14

3. Personal Development

- Develops a sense of unique worth and personal competence.
 See standards for Worth and Competence, 3.1 3.3
- Makes healthy choices.
 See standards for Healthy Choices, 3.4 3.6
- Makes informed decisions.
 See standards for Making Decisions, 3.7 3.9
- Develops productive and satisfying relationships with others. See standards for Relationships, 3.10—3.13
- Demonstrates the skills necessary to participate in the workplace.
 See standards for Workplace, 3.14 3.16

4. Civic / Social Responsibility

- Learns by serving others, and participates in democratic processes. See standards for Service, 4.1 4.2
- Respects and values human diversity as part of our multi-cultural society and world.
 See standards for Human Diversity, 4.3 4.4
- Understands continuity and changes
 See standards for Change, 4.5-4.6



Communication Standards

PreK - 4

5 - 8

9 - 12

Reading

Reading Strategies

1.1 Students use a variety of strategies to help them read. This is evident when students use a combination of strategies including:

- a. Sounds, syllables, and letter patterns (e.g., phonological, phonic, and graphic knowledge);
- Syntax;
- c. Meaning in context:
- d. A range of cuing systems to discover pronunciation and meaning;
- e. Self-correcting when subsequent reading indicates an earlier miscue-
- f. Questioning: and
- g. Prior knowledge of the topic and sense of story.

- Evidence PreK 4 applies, plus -
- h. Predicting;
- i. Skimming; and
- j. Following themes.
- k. Previewing for book selection (e.g., for content, format_style)-
- I. Synthesizing across sources;
- m. Using knowledge of word structure to extend vocabulary :
- n. Identifying transition words to help understand organization of text; and
- o. Adjusting rate of reading and strategy use according to purpose of reading and type of text.

Evidence PreK - 8 applies, plus -

p. Using knowledge of word origins and other resources to extend vocabulary development across all content

Reading Accuracy

1.2 Students read grade-appropriate material, with 90%+ accuracy, in a way that makes meaning clear.

Reading Comprehension

1.3 Students read for meaning, demonstrating both initial understanding and personal response to what is read. This is evident when students:

- a. Comprehend grade-appropriate materials:
- b. Analyze and interpret features of a variety of types of text: and
- c. Make connections among various parts of a text, among several texts, and between texts and other experiences in and out of school.
- Evidence PreK 4 applies, plus -
- d. Make extensions/applications of a text;
- e. Identify the textual structure and/or the technical, artistic, and literary conventions of text; and
- f. Explain the meaning of various forms of representation (e.g., narrative, graphical, cartographic, symbolic, mathematical).

Evidence PreK - 8 applies, plus -

g. Analyze, interpret, and evaluate texts produced for a wide range of purposes and audiences, including their cultural, political, and aesthetic contexts.

Reading Range of Text

1.4 Students comprehend and respond to a range of media, images, and text (e.g., poetry, narrative, information, technical) for a variety of purposes (e.g., reading for pleasure as well as reading to develop understanding and expertise). This is evident when students:

a. Read at least 25 books in a year, choosing high-quality materials from classic and modern literature and public discourse or their equivalent in magazines, newspapers, textbooks, media, and technical works;

- b. Read at least three different kinds (genres) of printed materials and at least five different writers;
- c. Read primary and secondary sources; and
- d. Read at least four books (or book equivalents) about one issue or subject, or four books by a single writer, or four books in one genre, and demonstrate such reading through speaking, writing, or other appropriate means.

Evidence PreK - 4 applies.

Evidence PreK-4 applies.

Writing

Writing Dimensions

1.5 Students draft, revise, edit, and critique written products so that final drafts are appropriate in terms of the following dimensions:

Purpose

Intent is established and maintained within a given piece of writing.

Organization

The writing demonstrates order and coherence.

Details

Details contribute to development of ideas and information, evoke images, or otherwise elaborate on or clarify the content of the writing.

Voice or Tone An appropriate voice or tone is established and maintained.

Writing Conventions

1.6 Students' independent writing demonstrates command of appropriate English conventions, including grammar, usage, and mechanics. This is evident when students:

- a. Use clear sentences, correct syntax, and grade-appropriate mechanics so that what is written can be easily understood by the reader.
- aa. Use correct grammar; employ a variety of sentence structures; follow conventional spelling; use correct mechanics; display few errors or patterns of errors, relative to length and complexity; make only intentional, effective departure from conventions.

Evidence aa. from 5 - 8 applies.



BEST COPY AVAILABLE

Responses to Literature

- 1.7 In written responses to literature, students show understanding of reading; connect what has been read to the broader world of ideas, concepts, and issues: and make judgments about the text. This is evident when students:
 - a. Connect plot/ideas/concepts to experience, including other literature.
 - Go beyond retelling of plot by reflecting on what is read and making connections to broader ideas, concepts, and issues; and
- c. Support judgments about what has been read by drawing from experience, other literature, and evidence from the text, including direct quotations.
- Evidence PreK 4 applies, plus –
- d. Clearly articulate a point of view, or state a firm judgment about the piece to be discussed;
- e. Engage the reader effectively and provide closure; and
- Maintain a sense of audience by addressing the reader's possible questions.

Evidence PreK - 8 applies, plus -

g. Establish interpretive claims and support them.

Reports

1.8 In written reports, students organize and convey information and ideas accurately and effectively. This is evident when students:

- Analyze a situation based on information gathered, and suggest a course of action based on the information; and
- Discuss a situation or problem, then predict its possible outcomes based on information gathered.
- c. Engage the reader and develop a controlling idea;
- d. Use appropriate organizing structures; and
- Use a range of appropriate elaboration strategies such as including appropriate facts and details, describing the subject or narrating a relevant anecdote.
- Evidence PreK 4 applies, plus -
- Organize information gathered through reading, interviews, questionnaires, and experiments so that a reader can easily understand what is being conveyed;
- g. Establish an authoritative stance on a subject, and appropriately identify and address the reader's need to know:
- Include appropriate facts and details, excluding extraneous and inappropriate information; and
- Develop a controlling idea that conveys a perspective on the subject.

Evidence PreK - 8 applies, plus -

j. Use a variety of strategies to develop the report; and

Communication Standards

k. Organize text in a framework appropriate to purpose, audience, and context.

Narratives

1.9 In written narratives, students organize and relate a series of events, fictional or actual, in a coherent whole. This is evident when students:

- a. Recount in sequence several parts of an experience or event, commenting on their significance and drawing a conclusion from them; or create an imaginative story with a clear story line in which some events are clearly related to the resolution of a problem;
- b. Use dialogue and/or other strategies appropriate to narration; and
- c. Select details consistent with the intent of the story, omitting extraneous details.
- Evidence PreK 4 applies, plus ---
- d. Establish a situation/plot, point of view, setting, and conflict:
- Develop characters through action, speech, relationship to others, etc.; and
- f. Use a range of narrative strategies.

- Evidence PreK 8 applies, plus ---
- g. Engage readers by creating a context that makes clear the significance of the story and of its central idea or tension;
- Control both the movement (chronology) and the pace of the story;
- i. Effectively use a range of narrative strategies;
- j. Effectively use dialogue; and
- k. Unify all narrative aspects of the story.

Procedures

1.10 In written procedures, students relate a series of steps that a reader can follow. This is evident when students:

- a. Organize the steps of procedures clearly and logically;
 and
- **b.** Use words, phrases, and sentences to establish clear transitions between steps.
- Evidence PreK 4 applies, plus -
- c. Provide instructions for the successful completion of an appropriately complex set of actions;
- d. Anticipate what a reader needs to know in order to follow the procedures; and
- Make use, when necessary, of appropriate graphics to support text.
- Evidence a., b., d. and e. applies, plus —
- cc. Use a variety of strategies and media (e.g., headers, graphics, tone, imagery) to ensure the message is user-friendly.

Persuasive Writing (for grades 5-12)

1.11 In persuasive writing, students judge, propose, and persuade. This is evident when students:

- Clearly define a significant problem, issue, topic, or concern;
- Make an assertion or judgment, or propose one or more solutions;
- Support proposals, as appropriate, through definitions, descriptions, illustrations, examples from experience, and anecdotes; and
- d. Engage the reader by anticipating shared concerns and stressing their importance, discussing the pros and cons of alternatives, and addressing the reader's potential doubts and criticisms.
- Evidence 5 8 applies, plus —
- e. Take an authoritative stand on a topic;
- f. Support the statement with sound reasoning; and
- g. Use a range of strategies to elaborate and persuade.



Communication Standards

PreK - 4

5 - 8

9 - 12

Writing (continued)

1.12 Personal Essays (applies to grades 9 – 12 only)

In personal essays, students make connections between experiences and ideas. This is evident when students:

a. Reflect on personal experience, or the experience of an imagined character, using patterns of cause/effect, comparison, and classification.

aa. Relate personal experiences to concepts, patterns and ideas;

Evidence 5-8 applies, plusd. Maintain a thoughtful voice and style.

Trace the process of reflection, making connections between thought and experience; and

c. Establish a commonplace, concrete occasion as a

context for the reflection.

Listening

Clarification and Restatement

1.13 Students listen actively and respond to communications. This is evident when students:

Evidence PreK - 4 applies.

Evidence PreK - 4 applies.

a. Ask clarifying questions;

b. Restate; and

c. Respond through discussion, writing, and using art forms.

Critique

1.14 Students critique what they have heard (e.g., music, oral presentation). This is evident when students:

Evidence PreK - 4 applies.

Evidence PreK - 4 applies.

- a. Observe;
- b. Describe;
- c. Extend:
- d. Interpret: and
- e. Make connections.

Expression

Speaking

1.15 Students use verbal and nonverbal skills to express themselves effectively. This is evident when students:

Evidence PreK - 4 applies, plus g. Assume roles in group communication tasks. Evidence PreK - 8 applies.

a. Share information;

b. Use accepted conventions of the English language (e.g., grammar, usage, word choice, pronunciation) in formal settings (e.g., class presentations, job interviews);

c. Show awareness of an audience by planning and adjusting to its reaction:

d. Make effective use of such devices as pace, volume, stress, enunciation, and pronunciation;

e. Use language expressively and persuasively; and

f. Constructively express preferences, feelings, and

Artistic Dimensions

1.16 Students use a variety of forms, such as dance, music, theater, and visual arts, to create projects that are appropriate in terms of the following dimensions:

Skill Development

Projects exhibit elements and techniques of the art form, including expression, that are appropriate to the intent of the product or performance.

Reflection and Critique Students improve upon products and performances through self-reflection and outside critique, using detailed comments that employ the technical

vocabulary of the art form.

Making Connections

Students relate various type of arts knowledge and skills within and across the disciplines.

Approach to Work

Students safely approach their media, solve technical problems as they arise, creatively generate ideas, and cooperate with ensemble members where applicable.

BEST COPY AVAILABLE



Communication Standards

Notation and Representation

- 1.17 Students interpret and communicate using mathematical, scientific, and technological notation and representation. This is evident when students:
 - a. Express ideas in a variety of ways (e.g., words, numbers, symbols/notation, pictures, charts, tables, diagrams, models):
 - b. Use appropriate scientific, technological, and mathematical vocabulary and representations, based upon prior conceptual work:
 - c. Use physical models to confirm and communicate relationships and concepts; and
 - d. Explain a scientific, mathematical, or technological concept; explain a procedure they have followed.

- Evidence d. applies, plus —
- aa. Appropriately represent data and results in multiple aaa. Represent data and results in multiple ways (e.g., ways (e.g., numbers and statistics, drawings and pictures, sentences, charts, tables, equations, simple algebraic equations, models):
- bb. Use appropriate scientific, technological, and mathematical vocabulary and representations to communicate simple and complex situations; and
- cc. Use physical models to confirm and communicate ccc. Use physical models quantitatively to confirm and relationships and concepts.
- numbers and statistics, drawings, diagrams and pictures, equations, sentences, charts and tables, models), communicating points effectively;
- Use appropriate scientific, technological, and mathematical vocabulary and formal symbolic notations to communicate simple and complex situations, with clear links between text and representations, symbolic notations and models, diagrams, graphs, etc.;
 - communicate relationships and concepts; and
 - dd. Explain a scientific, mathematical, or technological concept; explain a procedure they have followed to others in enough detail that others could repeat or reproduce the results.

Information Technology/Information Literacy

Information Technology

1.18 Students use computers, telecommunications, and other tools of technology to research, to gather information and ideas, and to represent information and ideas accurately and appropriately.

Research

- 1.19 Students use organizational systems to obtain information from various sources (including libraries and the Internet). This is evident when
 - a. Recognize and define their need for information;
 - b. Develop an effective search strategy to satisfy their information needs:
 - c. Conduct effective searches for information and ideas;
 - d. Evaluate information for timeliness, relevance, bias, accuracy, quality, and accessibility;
 - Synthesize and organize information;
 - f. Present information in appropriate formats;
 - g. Evaluate the information literacy process, and
 - h. Demonstrate the ethical use of information and information technology, including citing sources and respecting copyright.

Evidence PreK-4 applies

Evidence PreK-4 applies

Communication of Data

1.20 Students use graphs, charts, and other visual presentations to communicate data accurately and appropriately.

Selection (applies to grades 5 – 12 only)

1.21 Students select appropriate technologies and applications to solve problems and to communicate with an audience.

Simulation and Modeling (applies to grades 9 – 12 only)

1.22 Students employ a variety of techniques to use simulations and to develop models.

Poetry

- 1.23 In writing poetry, students use a variety of forms. This is evident when students:
 - a. Write poems with a purpose and an awareness of audience: and
 - b. Use words for their sounds and texture, as well as their meaning.
- Evidence PreK-4 applies, plusaa. Write poems in a variety of voices for a variety of
- audiences;
- c. Use figurative language and descriptive words and phrases in their poems;
- d. Write poems using dialogue, character, setting, and plot: and
- e. Write poems that express mood, thought, or feeling.

Evidence PreK-8 applies, plus-

f. Write poems that include the observance and intentional non-observance of conventions.



Reasoning and Problem Solving Standards

PreK - 4

9 - 12

Questioning / Problem Solving

Types of Questions

2.1 Students ask a variety of questions. This is evident when students:

- a. Ask questions about how things get done and how they work;
- b. Ask questions to determine why events occur;
- c. Ask questions that compare and contrast, to determine similarities and differences;
- d. Ask questions that help make connections within and across fields of knowledge and/or between concepts;
- e. Ask reflective questions that connect new ideas to personal experience.

Evidence PreK - 4 applies, plus -

f. Ask critical evaluation questions that judge the quality of evidence from within a problem, text, work of art, etc.

Evidence a.b.c.d and e applies, plus -

ff. Ask critical evaluation questions that judge the quality of evidence from experts, evidence from other dis-

Problem Solving

Problem Solving Process

2.2 Students use reasoning strategies, knowledge, and common sense to solve complex problems related to all fields of knowledge. This is evident when students:

- a. Use information from reliable sources, including knowledge, observation, and trying things out;
- b. Use a variety of approaches to solve problems;
- c. Justify and verify answers and solutions;
- d. Identify patterns and connections (underlying concepts);
- e. Transfer strategies from one situation to others;
- f. Implement an approach that addresses the problem being posed; and
- g. Use manipulative, sketches, webs, etc. to model problems.

- Evidence f. and g. applies, plus ---
- aa. Seek information from reliable sources, including knowledge, observation, and trying things out;
- bb. Evaluate approaches for effectiveness and make adjustments;
- cc. Consider, test, and justify more than one solution;
- dd. Find meaning in patterns and connections (underlying concepts), and
- Select and apply appropriate methods, tools and strategies.

Evidence bb., cc., dd, ee. f., and g. applies, plus —

aaa. Critically evaluate the validity and significance of sources and interpretations.

Types of Problems

- **2.3** Students solve problems of increasing complexity. This is evident when students:
 - a. Solve problems that are brief, clear, and concise; and
 - b. Solve problems in which the information needed for a solution can be organized within a simple system.
- aa. Solve problems that require processing several pieces aaa. Solve problems that require processing several pieces of information; and
- including the less familiar.
- of information simultaneously;
- bb. Solve problems that are related to diverse topics, bbb. Solve problems of increasing levels of abstraction, and that extend to diverse settings and situations;
 - c. Solve problems that require the appropriate use of qualitative and/or quantitative data based on the problem.

Improving Effectiveness (applies to grades 5 – 12 only)

- 2.4 Students devise and test ways of improving the effectiveness of a system. This is evident when students:
 - a. Evaluate the effectiveness of a system;
 - b. Identify possible improvements;
 - c. Test-run the improvements and evaluate their effects;
 - d. Make changes and monitor their effects over time;
 - e. Identify further possible improvements; and
 - f. Test-run and evaluate results.

Evidence 5 - 8 applies.

BEST COPY AVAILABLE



Reasoning and Problem Solving Standards 2

5 - 8PreK - 4

Mathematics Dimensions

2.5 Students produce solutions to mathematical problems requiring decisions about approach and presentation, so that final drafts are appropriate in terms of these dimensions:

PreK - 8

Approach and Reasoning: The reasoning, strategies, and skills used to solve the problem;

Connections: Demonstration of observations, applications, extensions, and generalizations;

Solution: All of the work that was done to solve the problem, including the answer;

Mathematical Language: The use of mathematical language in communicating the solution;

Mathematical Representation: The use of mathematical representation to communicate the solution; and

Documentation: Presentation of the solution.

9 - 12

9 - 12

Approach and Reasoning: The strategies and skills used to solve the problem, and the reasoning that supports the approach;

Execution: The answer and the mathematical work that supports it:

Observations and Extensions: Demonstration of observation, connections, application, extensions, and generalizations:

Mathematical Communication: The use of mathematical vocabulary and representation to communicate the solution; and

Presentation: Effective communication of how the problem was solved, and of the reasoning used.

Approach

Application

2.6 Students apply prior knowledge, curiosity, imagination, and creativity to solve problems.

2.7 Students respond to new information by reflecting on experience and reconsidering their opinions and sources of information.

Taking Risks

2.8 Students demonstrate a willingness to take risks in order to learn.

Persevering

2.9 Students persevere in the face of challenges and obstacles.

Abstract and Creative Thinking

Fluency

2.10 Students generate several ideas using a variety of approaches.

Elaboration

2.11 Students represent their ideas and/or the ideas of others in detailed form.

2.12 Students modify or change their original ideas and/or the ideas of others to generate innovative solutions.

Product/Service

2.13 Students design a product, project, or service to meet an identified need. This is evident when students:

a. Identify a need that could be met by a product, project, or service:

Evidence PreK - 4 applies.

Evidence PreK - 4 applies.

b. Justify the need and design the product, project, or service, researching relevant precedents and regula-

tions: and

c. Evaluate the results.

Planning/Organization

- 2.14 Students plan and organize an activity. This is evident when students:
 - a. Develop a proposal for an activity, and obtain approval for it to take place;
 - b. Plan and organize all aspects of the event (with adult supervision PreK-4 & 5-8); and
 - c. Oversee all aspects of the event through to completion (with adult supervision PreK-4).

Evidence PreK - 4 applies.

Evidence PreK - 4 applies.



3 Personal Development Standards

PreK - 4

5 - 8

9 - 12

Worth and Competence

Goal-Setting

3.1 Students assess their own learning by developing rigorous criteria for themselves, and use these to set goals and produce consistently high-quality work.

Learning Strategies

3.2 Students assess how they learn best, and use additional learning strategies to supplement those already used.

Respect

3.3 Students demonstrate respect for themselves and others.

Healthy Choices

Development

3.4 Students identify the indicators of intellectual, physical, social, and emotional health for their age and/or stage of development.

Healthy Choices

- 3.5 Students make informed, healthy choices that positively affect the health, safety, and well-being of themselves and others. This is evident when students:
- a. Explain how childhood injuries and illnesses can be prevented and treated:
- b. Describe relationships between personal health behaviors, alcohol, tobacco, and other drug use, and individual well-being; set a personal health goal, and track progress toward its achievement:
- c. Demonstrate the ability to locate resources from home, school, and community that provide valid health infor-
- d. Recognize personal stress;
- e. Demonstrate refusal skills to enhance health:
- f. Wear seat belts when riding in vehicles, and a helmet when riding a bicycle; and
- Can identify and classify foods according to the Food Guide Pyramid.

- aa. Describe how lifestyle, pathogens, family history, and aaa. Describe how lifestyle, pathogens, family history, and other risk factors are related to the cause or prevention of disease, injuries, pregnancy, and other health issues.
- **bb.** Explain the relationship between positive health behaviors and the prevention of injury, disease, alcohol, tobacco, and other drug use, and premature death, and develop a personal plan for health;
- cc. Demonstrate the ability to utilize resources from the home, school, and community that provide valid health information:
- dd. Demonstrate use of strategies to manage stress;
- ee. Demonstrate refusal and negotiation skills to enhance eee. health, and to avoid potentially harmful situations;
- ff. Wear seat belts when riding in vehicles, and a helmet when riding a bicycle:
- Explain the function of each group from the Food Guide Pyramid, and their relationship to health; and
- hh. Demonstrate how to select a healthy diet that includes the recommended servings from the Food Guide Pyramid.

- other risk factors are related to the cause or prevention of disease, injuries, pregnancy, and other health issues:
- bbb. Analyze how behavior can influence health maintenance, prevention of injury, disease prevention, and alcohol, tobacco, and other drug use prevention, and formulate a plan for lifelong health;
- ccc. Demonstrate the ability to evaluate resources from home, school, and community that provide valid health information:
- ddd. Assess personal health in terms of stress, and develop an approach or plan for managing stress:
- Demonstrate refusal and negotiation skills to enhance health, and to avoid potentially harmful situations;
- fff. Wear seat belts when riding in vehicles, and a helmet when riding a bicycle;
- Explain the function of each group from the Food Guide Pyramid, and their relationship to health; and
- Evaluate their personal eating pattern for nutritional adequacy according to the concepts of the Food Guide Pyramid, using consumer resources such as food labels; and make suggestions for dietary changes if necessary.

Physically Active Lifestlye Choices

- 3.6 Students demonstrate competency in many and proficiency in a few of the skills and concepts needed for a lifetime of physical activity. This is evident when students:
 - a. Demonstrate proficiency in a variety of locomotor, non-locomotor, body control, and manipulative skills;
 - b. Demonstrate knowledge of movement concepts and principles (body awareness, space, and movement qualities) and their simple application to motor skills and activities:
 - c. Demonstrate knowledge of the 4 health-related fitness components (cardiorespiratory endurance, flexibility, muscular strength and endurance, and body composition) and identify a variety of activities to develop each component;
 - d. Demonstrate an awareness of personal responsibility for achieving and setting goals for a physically active lifestyle; and
- e. Exercise regularly at least 30 minutes five or more times each week.

- Evidence e. applies, plus ---
- aa. Demonstrate competency in beginning dance skills, gymnastics skills, sport skills, and related activities
- Demonstrate the ability to apply movement concepts and principles to a variety of dance, gymnastics, sport activities;
- cc. Demonstrate the ability to assess one's own fitness level and plan a program to enhance or maintain one's fitness; and
- dd. Begin to assume personal responsibility by setting goals for a physically active lifestyle.

- Evidence e. applies, plus -
- aaa. Demonstrate competency in many and proficiency in a few selected skills and related activities, (e.g. dance, gymnastics, and sports);
- bbb. Apply movement concepts and principles in increasingly complex activities;
- ccc. Assess, refine, and maintain a comprehensive personal fitness plan; and
- ddd. Assume personal responsibility for setting goals for a physically active lifestyle.



Making Decisions

Informed Decisions

- 3.7 Students make informed decisions. This is evident when students:
- a. Seek information and base decisions on evidence from reliable sources, including prior experience, trying things out, peers, adults, and print and non-print resources; and
- b. Evaluate the consequences of decisions.
- Fyidence PreK 4 applies, plus -
- c. Describe and explain their decisions based on evidence:
- d. Recognize others' points of view, and assess their decisions from others' perspectives:
- e. Analyze and consider alternative decisions; and
- f. Differentiate between decisions based on fact and those based on opinion.

Evidence a., b., d., e., f. applies, plus -

cc. Describe and explain their decisions based on a logical argument.

Personal Economics

- 3.8 Students demonstrate an understanding of personal economic decisions, and account for their decisions. This is evident when students:
 - Evidence PreK 4 applies, plus -
- a. Identify factors that influence their wants and needs;
- b. Use money to conduct accurate financial transactions.
- c. Use economic reasoning when comparing price, quality, and features of goods and services.
- Evidence PreK 8 applies, plus d. Design a strategy for earning, spending, and saving personal financial resources; and
- e. Use a system (e.g., savings, checking) to account for personal financial resources.

Personal Development Standards

Sustainability

- 3.9 Students make decisions that demonstrate understanding of natural and human communities, the ecological, economic, political, or social systems within them, and awareness of how their personal and collective actions affect the sustainability of these interrelated systems. This is evident when students:
- a. Identify items that they consume on a daily basis and analyze the resources used in producing, transporting, using, and disposing of these items, including the origins of the resources;
- b. Distinguish between personal wants and needs and identify how marketing and advertising inform their consumption patterns;
- c. Identify and practice ways to repair, re-use, recycle (e.g., use both sides of paper), and design and implement a plan to monitor personal resource consumption:
- d. Explore local natural and human communities (e.g., vernal pools, farms, mines, cities), identify the systems within them, and what is required for these communities to be sustained.

- aa. Conduct a life-cycle analysis (e.g., production, distribution, consumption, disposal) for both synthetic and natural products (e.g., toothbrush, maple syrup, automobile), including the effects of these life-cycles on the sustainability of a natural and human community;
- bb. Collect data in order to investigate and analyze how personal consumption patterns affect the sustainability of natural and human communities (e.g., buying local and imported apples in Vermont);
- cc. Identify and practice ways to repair, re-use, recycle (e.g., collect and redistribute leftover household paint), and design and implement a plan to monitor community resource consumption (e.g., survey community water, electric, and/or fuel use);
- dd. Demonstrate understanding that natural and human communities are part of larger systems (e.g., farms as part of the regional watershed and food system for cities, a mine as part of the regional economy) and that the interrelationships between all systems affect their sustainability.

Evidence cc. and dd. applies, plus -

- aaa. Prepare an impact assessment (which includes ecological, economic, political, and social factors) that analyzes the effect of a particular product's or project's life-cycle on the sustainability of a natural and human community;
- bbb. Collect data in order to investigate and analyze the sustainability of societal consumption patterns that have direct and indirect impact on the local and global environment, economy, and society (e.g., fuel efficiency of vehicles).

Relationships

Teamwork

3.10 Students perform effectively on teams that set and achieve goals, conduct investigations, solve problems, and create solutions (e.g., by using consensus-building and cooperation to work toward group decisions).

Interactions

3.11 Students interact respectfully with others, including those with whom they have differences.

Conflict Resolution

3.12 Students use systematic and collaborative problem-solving processes, including mediation, to negotiate and resolve conflicts.

Roles and Responsibilities

3.13 Students analyze their roles and responsibilities in their family, their school, and their community.



PreK - 4

5 - 8

9 - 12

Workplace

Dependability and Productivity

3.14 Students demonstrate dependability, productivity, and initiative. This is evident when students:

- a. Attend school on a regular basis;
- b. Complete assignments on schedule; and
- c. Participate in classroom and group discussions.
- Evidence PreK 4 applies, plus -
- d. Select the tools that are appropriate for academic and/or vocational tasks (with adult guidance).
- Evidence a., b., and c. applies, plus -
- dd. Independently select the tools that are appropriate for academic and/or vocational tasks.

Career Choices

3.15 Students know about various careers. This is evident when students:

- a. Describe the types of work done by their parents or other members of the community.
- aa. Collect information about careers, and experience aaa. Collect information about specific careers, and expericareers directly or indirectly through classroom work and community experiences such as job shadowing, working with a mentor, or performing community ser
 - ence these occupations directly or indirectly through classroom work, community work, and/or workplace experiences — such as job shadowing, working with a mentor, performing community service, apprenticeships, youth entrepreneurships, courses in technical centers, or community placements; and
 - b. Describe the historical and current impact of role stereotyping in the workplace.

Transition Planning (applies to grades 5 – 12 only)

3.16 Students develop a plan for current and continued education and training to meet personal and career goals. This is evident when students:

a. Make and carry out a plan for current and continued education and training to address individual and/or career goals.

Evidence 5 - 8 applies, plus -

b. Demonstrate how their education and training has provided them with the knowledge and skills to enter their chosen occupation or pursue further education and/or training.

BEST COPY AVAILABLE



PreK - 4

5 - 8

9 - 12

Service

Service

4.1 Students take an active role in their community. This is evident when students:

a. Plan, implement, and reflect on activities that respond to community needs: and

Evidence PreK – 4 applies.

Evidence PreK - 4 applies.

b. Use academic skills and knowledge in real-life community situations.

Democratic Processes

4.2 Students participate in democratic processes. This is evident when students:

 Students work cooperatively and respectfully with people of various groups to set community goals and solve common problems. Evidence PreK - 4 applies.

Evidence PreK - 4 applies.

Human Diversity

Cultural Expression

4.3 Students demonstrate understanding of the cultural expressions that are characteristic of particular groups.

Effects of Prejudice

4.4 Students demonstrate understanding of the concept of prejudice, and of its effects on various groups.

Change

Continuity and Change

4.5 Students understand continuity and change. This is evident when students:

 Demonstrate understanding that change results from new knowledge and events; and

b. Demonstrate understanding of the patterns of change (steady, cyclic, irregular) and constancy.

Evidence b. applies, plus —

aa. Demonstrate an understanding that perceptions of change are based on personal experiences, historical and social conditions, and the implications of the change for the future. Evidence b. applies, plus —

aaa. Analyze personal, family, systemic, cultural, environmental, historical, and societal changes over time
 both rapid, revolutionary changes and those that evolve more slowly.

Civic/Social Responsibility Standards

4.6 Understanding Place

Students demonstrate understanding of the relationship between their local environment and community heritage and how each shapes their lives. This is evident when students:

- Demonstrate knowledge and history of local environment (e.g., soils, forests, watershed) and how their community relies on its environment to meet its needs (e.g., nutritional, recreational, economic, emotional well-being);
- b. Describe the role of agriculture, forestry, and industry on the development of their local community over time:
- c. Demonstrate knowledge of past and present community heritage (e.g., traditions, livelihoods, customs, stories, changing demographics, land use) and recognize ways in which this heritage influences their lives.
- aa. Apply knowledge of local environment through active participation in local environmental projects (e.g., work with local planning board to analyze existing agricultural land use from a variety of perspectives);
- bb. Explore the interrelationship between the local environment and the local community culture (e.g., settlement patterns, tourism, hunting, agriculture);
- cc. Explore and participate in sustaining or building on unique and valued elements of past and present community heritage (e.g., survey community to improve access to town meeting).

Evidence aa. and cc. applies, plus —

bbb. Evaluate and predict how current trends (e.g., environmental, economic, social, political, technological) will affect the future of their local community and environment.

BEST COPY AVAILABLE



The Fields of Knowledge

Fields of knowledge support the vital results. Field of knowledge standards are specific to each field, and must be applied to attain the vital results. The following pages present standards for each of these categories:

5. Arts, Language, and Literature

- Critical Response
 - See standards 5.1 5.7
- · Literature and Media
 - See standards 5.8 5.15
- The English Language
 - See standards 5.16 5.18
- Non-Native Language
 - See standards 5.19 5.21
- Artistic Process
 - See standards 5.22 5.27
- Elements, Forms, and Techniques in the Arts See standards 5.28 — 5.37

6. History and Social Sciences

- Critical Evaluation
 - See standards 6.1— 6.3
- History
 - See standards 6.4 6.6
- Geography
 - See standards 6.7— 6.8
- Citizenship
 - See standards 6.9-6.12
- Diversity and Unity
 - See standards 6.13— 6.14
- Economics
 - See standards 6.15— 6.17
- Conflicts and Conflict Resolution
 - See standard 6.18
- Identity and Interdependence
 - See standard 6.19

Note: The phrase various groups in the history and social sciences standards includes racial, ethnic, and gender groups, and various socioeconomic classes

7. Science, Mathematics, and Technology

- Inquiry, Experimentation, and Theory
 - See standards 7.1 7.5
- Mathematical Understanding
 - See standards 7.6 7.9
- Mathematical Problem Solving and Reasoning See standard 7.10
- Systems
- See standard 7.11
- Space, Time, and Matter
 - See standard 7.12
- The Living World
 - See standards 7.13 7.14
- The Universe, Earth, and the Environment
 - See standard 7.15
- Design and Technology
 - See standards 7.16 7.19



Arts, Language and Literature Standards 5

PreK – 4 5 – 8 9 – 12

Critical Response

Eras and Styles

5.1 Students demonstrate understanding of the historical eras, styles, and evolving technologies that have helped define forms and structures in the arts, language, and literature.

Times and Cultures

5.2 Students demonstrate how literature, philosophy, and works in the arts influence and reflect their time and their local and regional culture.

Universal Themes

5.3 Students discover universal themes by comparing a broad range of cultural expressions from various times and places.

Aesthetic Judgment

5.4 Students form aesthetic judgment, using appropriate vocabulary and background knowledge to critique their own work and the work of others, and to support their perception of work in the arts, language, and literature.

Point of View

5.5 Students develop a point of view that is their own (e.g., personal standards of appreciation for the arts, language, and literature).

Critique and Revision

5.6 Students review others' critiques in revising their own work, separating personal opinion from critical analysis.

Audience Response

5.7 Students respond constructively as members of an audience (e.g., at plays, speeches, concerts, town meeting).

Literature and Media

Types of Literature

5.8 Students read a variety of types of literature, fiction and nonfiction (e.g., poetry, drama, essays, folklore and mythology, fantasy and science fiction, and public documents, such as newspapers and periodicals).

American Literature

5.9 Students interpret contemporary and enduring works of American literature, and understand how important themes of American experience have developed through time.

Diverse Literary Traditions

5.10 Students interpret works of diverse literary traditions — including works by women and men of many racial, ethnic, and cultural groups in different times and parts of the world.

Literary Elements and Devices

5.11 Students use literary elements and devices— including theme, plot, style, imagery, and metaphor — to analyze, compare, interpret, and create literature.

Literate Community

5.12 Students participate as members of a literate community, talking about books, ideas, and writing.



2 **0** 5.1

5 Arts, Language and Literature Standards

PreK - 4

5 - 8

9 - 12

Responding to Text

- 5.13 Students respond to literary texts and public documents using interpretive, critical, and evaluative processes. This is evident when students:
 - Make inferences about content, events, story, characters, and setting, and about the relationship(s) among them: and
 - b. Explain the differences between various genres.
- Evidence PreK 4 applies plus -
- c. Analyze the impact of authors' decisions regarding word choice and content;
- d. Make inferences about themes and styles;
- Describe how linguistic structures and the diverse features of language can influence interpretations of texts.
- Identify the characteristics of literary forms and genres;
- g. Explain the effects of point of view/bias; and
- h. Evaluate literary merit.

- Evidence PreK 8 applies plus -
- Make thematic connections between literary texts, public discourse, and media;
- j. Evaluate the impact of authors' decisions regarding word choice, style, content, and literary elements; and
- k. Interpret the ambiguities, subtleties, contradictions, ironies, and nuances.

Responding to Media

5.14 Students interpret and evaluate a variety of types of media, including audio, graphic images, film, television, video, and on-line resources.

This is evident when students:

- a. Analyze and interpret features of a variety of types of media;
- Support judgments about what is seen and heard by drawing from experiences beyond the media, or by giving examples of conflicting messages in the media;
- Compare what is seen and heard in the media to their own lives.
- Evidence PreK 4 applies plus -
- d. Make connections among various components of a media presentation (graphics, text, sound, movement, and data) and analyze how these components form a unified message:
- Support judgments about what is seen and heard through additional research and the checking of multiple sources; and
- f. Explain the effects of point of view/bias in the media.

Evidence PreK - 8 applies plus -

- g. Evaluate the intents and effects of media messages.
- Demonstrate an understanding of the economic and social impacts of various media as they have evolved historically.

Design and Production

5.15 Students design and create media products that successfully communicate.

The English Language

Changes in Language

5.16 Students demonstrate understanding of the ways in which the English language evolves and changes (e.g., word origins, impact of major events).

Dialects

5.17 Students respect diversity in dialects.

Structures

5.18 Students demonstrate an understanding of the structures of the English language (e.g., sentence, paragraph, text structure).

Non-Native Language

Speaking and Listening

- 5.19 Students speak and listen in a non-native language. This is evident when students:
 - Express personal ideas, feelings, and experience, using simple sentences.

Evidence PreK - 4 applies .

aa. Express thoughts in organized, meaningful ways, using correct vocabulary, structure, and usage.

Reading

- **5.20** Students read a non-native language. This is evident when students:
 - Read a variety of materials for meaning and information.

21

aa. Applies knowledge obtained from reading materials in a variety of situations.

Writing

- **5.21** Students write a non-native language. This is evident when students:
 - a. Write simple messages that are clear to the reader.

Evidence PreK - 4 applies .

aa. Write pieces in organized, meaningful ways, using correct vocabulary, structure, and usage.



Arts, Language, and Literature Standards 5

PreK – 4 5 – 8 9 – 12

Artistic Process

Intent

5.22 Students convey artistic intent from creator to viewer or listener.

Critique

5.23 Students critique their own and others' works in progress, both individually and in groups, to improve upon intent.

Artistic Problem Solving

5.24 Students solve visual, spatial, kinesthetic, aural, and other problems in the arts.

Exemplary Works

5.25 Students demonstrate knowledge of exemplary works in the arts from a variety of cultures and historical periods.

Analysis (applies to grades 5 – 8 only)

5.26 Students develop and present basic analysis of works in the arts from structural, historical, economic, and cultural perspectives.

Perspective (applies to grades 9 – 12 only)

5.27 Students combine perspectives to develop and present basic analysis of works in the arts, and they convey the ability to evaluate work in the various arts disciplines.

Elements, Forms, and Techniques in the Arts

Artistic Proficiency

- **5.28** Students use art forms to communicate, showing the ability to define and solve artistic problems with insight, reason, and technical proficiency. This is evident when students:
 - Use dance, music, theater, and visual arts to communicate.
- aa. Communicate at a basic level in dance, music, theater, and visual arts.

aaa. Communicate proficiently in at least one art form

Visual Arts

- **5.29** Students use the elements and principles of two- and three-dimensional design in the visual arts, including line, color, shape, and texture, in creating, viewing, and critiquing.
- **5.30** Students use a variety of visual arts media (e.g., clay, tempera, watercolor, paper mache, animation, computer-aided design, video) to show an understanding of the different properties each possesses.

Music

- 5.31 Students use the elements of vocal and instrumental music, including rhythm, pitch, timbre, and articulation.
- 5.32 Students translate an idea into music notation or sound.

Theater

- **5.33** Students use aspects of voice including volume diction, pause, tempo, and inflection to enhance a role.
- **5.34** Students show awareness of audience and character through aspects of movement, including blocking, gesture, use of body, and motivation.
- **5.35** Students connect directorial and design choices to a script or role-play.

Dance

- **5.36** Students use dance vocabulary and locomotor movements (such as jump, leap, slide, skip) and axial movements (such as bend, twist, stretch) to show underlying movement skills such as alignment, balance, weight, shift, and elevation.
- **5.37** Students combine movement (in patterns using elements of space, time, and energy) with structural form (beginning, middle, end) to create a piece.



6 History and Social Sciences Standards

PreK - 4

9 - 12

Investigation and Critical Evaluation

Causes and Effects in Human Societies

- 6.1 Students examine complex webs of causes and effects in relation to events in order to generalize about the workings of human societies, and they apply their findings to problems. This is evident when students:
 - a. Identify multiple causes and effects of events under study: and
 - Examine how people in specific circumstances behave in order to predict human behavior in similar situations.
- Evidence PreK 4 applies, plus -
- c. Examine specific events, make general observations about human behavior, and apply these observations in proposing solutions to a similar social problem.
- Evidence PreK -- 8 applies, plus --
- d. Use knowledge of change and continuity in making decisions and taking action on public issues; and
- e. Distinguish intentions and intended impacts from unpredicted and unwanted effects.

Uses of Evidence and Data

- 6.2 Students understand the varied uses of evidence and data, and use both to make interpretations concerning public issues. This is evident when students:
- a. Compare and contrast differing sets of data.
- Evidence PreK 4 applies, plus -
- b. Use statistical methodology to describe and interpret a broad range of societal issues (e.g., infant mortality, literacy rates, indicators of quality of life, the effects of government policies on various groups);
- c. Distinguish among fact, bias, stereotyping, generalizing, and categorizing in gathering and presenting evidence and data;
- d. Find evidence to support claims; and
- e. Judge credibility of sources.

- Evidence PreK -- 8 applies, plus --
- f. Research and evaluate a public issue by tracing its origins, gathering and presenting data and other relevant evidence, and justifying the best resolution;
- g. Identify unstated assumptions;
- h. Identify logical fallacies and inconsistencies; and
- i. Determine the validity of an argument.

Analyzing Knowledge

- 6.3 Students analyze knowledge as a collection of selected facts and interpretations based on a particular historical or social setting. This is evident when students:
 - a. Differentiate among fact, opinion, and interpretation;
 - b. Distinguish relevant from irrelevant information.
- Evidence PreK 4 applies, plus -
- c. Recognize and evaluate the human tendencies to categorize, romanticize, or vilify individuals and groups through selected facts and interpretations;
- d. Analyze interpretations of events from the perspective of various groups, and evaluate the credibility of differing accounts.
- Evidence PreK -- 8 applies, plus ---
- e. Identify and distinguish among the uses and forms (official and unofficial) of propaganda.

History

Historical Connections

- 6.4 Students identify major historical eras and analyze periods of transition in various times in their local community, in Vermont, in the United States, and in various locations worldwide to understand the past, the present, and the relationship between the two. This is evident when students:
- a. Demonstrate understanding of concepts of past, present and future (e.g., create time lines, create chronologies based on narratives, compare and contrast family life, or school, and community life in different periods);
- b. Examine local history by reading historical narratives and documents, investigating artifacts, architecture, and other resources that illustrate key periods in local history (e.g., investigate local town's history and establish its connection/place with Vermont and other cultures):
- c. Investigate the impact of new knowledge and inventions (e.g., the knowledge of fire, the printing press, the cotton gin, train, automobile, textile, machine, electricity, steam); and
- d. Identify and sequence patterns of change and compare historical data from Vermont, the U.S. and the world by examining:

VERMONT

- family and community life now and in the past; -the people, events, problems and ideas that created Vermont

- Evidence PreK 4 b. and c. applies, plus -
- aa. Demonstrate the ways that time has been organized throughout history (e.g. linear, cyclical) and various dating system (e.g., A.D., B.C.); and

Evidence PreK - 4 b. and c. applies, plus ---

dd. Sequence historical eras; identify the characteristics of transitions between eras, being sure to make connections to the present; and research, examine, and analyze historical data from each era:

VERMONT

The Pre-Contact to 1608 Era -discover how Abenaki oral tradition reflects and influences their society

ddd. Sequence historical eras; identify the characteristics of transitions between eras, being sure to make connections to past and present; and research, analyze, and synthesize historical data from each era:

VERMONT

The Growth and Emergence of Modern Vermont Era (1860-1930)

-discover the impact Vermonters made on the Civil War and the war's impact on life in Vermont



History (continued)

6.4 Historical Connections (continued)

UNITED STATES

-how democratic values came to be and how people,(e.g., Washington, Lincoln, King) events (e.g., 4th of July, Memorial Day, Labor Day) and symbols(e.g., flags, eagles) have exemplified them -regional folklore and cultural contributions that helped form our national heritage

WORLD

-family and community life now and in the past - major discoveries in science and technology, their social and economic effects, and the scientists and inventors responsible for them. The Colonization Era (1609-1774)

-interpret the impact of resettlement on Abenaki, European colonizers, and the environment

Revolutionary/New State Era (1775-1791)

- -identify how various groups and individuals participated in the Revolution.
- -evaluate Vermont's definition of citizenship and governmental principles in Vermont's Constitution The Agricultural, Industrial, Social Transition Era (1791-1860)
- -discover how changes in farming and other industries affect social patterns in Vermont

UNITED STATES

Native Cultures to 1600

- -examine two or more native cultures and identify cultural similarities and differences among them (e.g., economic systems, governmental structures) Colonization (1500-1774)
- -trace the evolution of political, religious, economic and social institutions in the American colonies.
- The Revolutionary/New State Era (1775-1791)
 -investigate the political, social and economic causes of the American Revolution
- -analyze the ideas and institutions in the Declaration of Independence, the Constitution, and the Bill of Rights

Expansion (1791-1890)

 investigate and analyze the conditions that led to territorial expansion, effects on various groups, and concepts of nationalism and sectionalism

WORLD

Nomadic/Pastoral Era - 1000 BCE

- early human development
- -river valleys and the rise of civilization (e.g., Mesopotamia, Egypt, Indus River Valley, Yellow River) Rise of Institutions and Empires - 500 CE
- -analyze governments and religions (e.g., Greece and China)
- -analyze economic systems and trade (e.g., in Africa) Expanding Exchange and Encounters through the First Global Age (500 - 1500)
- -describe Feudal systems and the Renaissance (e.g., in Italy and Japan)
- -examine the rise of trading centers and cultures in conflict (e.g., Aztec and African empires),

-discover the environmental and industrial factors that effect the emergence of modern Vermont (e.g., the great flood of 1927 and immigrations)

The Modern Era (1930-present)
-discover the challenges that continue to face

Vermonters (e.g., rural to urban, natural disasters, local vs. state control, cultural diversity, and the

UNITED STATES

Civil War/Reconstruction(1850-1877)

great depression, WW I, WW II)

-investigate the social, political, and economic causes and effects of the Civil War

The Emergence of Modern America (1877-1930) -analyze the impact of major forces that shaped America in the late Nineteenth and early Twentieth Century (e.g., industrialization, urbanization, immerialism, nationalism, unionism, and the struggle for equal rights)

- -analyze causes and effects of WW I and the US role in the world
- Great Depression and WW II (1929-1945)
 -analyze causes and effects of the Great Depression
- and identify policies designed to fix it.
 -causes and effects of WW II
- Post War United States (1945-present)
 -analyze the domestic issues facing the US in post
 WW II as well as foreign policy issues.

WORLD

Age of Exploration (1450-1815)

- Columbian encounters
- global voyages

Age of Revolution (1689-1920)

-analyze the nature of political, economic, industrial, and social revolutions (e.g., Glorious Revolution, American Revolution, French Revolution, Russian Revolution, Industrial Revolution)

History and Social Sciences Standards

Patterns of Global Change (1815-1918)
-investigate colonization/Imperialism/conflict (e.g.,

-investigate colonization/imperialism/conflict (e., Africa, Asia, South America, Australia) *Modern 1914- present*

- -analyze the causes and consequences of WW I and the collapse of European world order
- -describe the rise of totalitarian governments (e.g., fascist, nazi and communist) and their effects (e.g., the Cold War)
- -analyze the transition from colonialism to independence (e.g., India Asia, Africa)
- -examine the promises and paradoxes of the 20th century (e.g., dealing with continuing technological, environmental and human rights issues)

Traditional and Social Histories

- **6.5** Students investigate both the traditional and the social histories of the people, places, and cultures under study, including those of indigenous peoples. This is evident when students:
- Describe and interpret events through the perspectives of people (both famous and common) living in the time and place under study.
- Evidence PreK 4 applies, plus –
- b. Demonstrate understanding of the relationships among powerful people, important events, and the lives of common people.
- c. Evidence PreK 8 applies, plus Identify and analyze the influence of various groups (e.g., racial, ethnic, gender, religious, and various socioeconomic classes) on major issues and events under study.

Being a Historian

- 6.6 Students use historical methodology to make interpretations concerning history, change, and continuity. This is evident when students:
- a. Classify objects fron "long ago" and today; and
- Explain what this classification shows us about change over time.
- Evidence PreK 4 applies, plus -
- c. Collect and use primary resources (e.g., letters, diaries, artifacts, artwork, documents) in building original historical interpretations; and
- d. Use oral history methods and data to understand the ways in which people assign meaning to their own historical experiences.
- e. Evidence PreK 8 applies, plus
 - Use statistical methods and data collection to make interpretations, comparisons, and conclusions about scientific, governmental, social, and other changes in society;
- f. Identify and analyze recurring themes in the midst of change (e.g., ethnic and national identity); and
- g. Explain why we study human actions in the past.



PreK - 4

5 - 8

9 - 12

Geography

Geographical Knowledge

- **6.7** Students use geographical knowledge and images of various places to understand the present, communicate historical interpretations, develop solutions for the problems, and plan for the future. This is evident when students:
- a. Identify location and patterns of local areas (e.g., create and use maps of classroom, schoolyard, neighborhoods, and town, to identify the location of physical features; use clay to create land forms or landmarks (mountains, islands, isthmus, peninsulas));
- b. Develop a mental map and make a representational map for school to home; home to relatives or friend's house; of community, town or city; of the major global physical divisions, such as continents and oceans; and of tropical, mid-latitude, and polar regions:
- c. Make and use a grid (coordinate) system to give locations. Locate on a map and globe the cardinal directions, poles, equator, tropics, Arctic and Antarctic circles:
- d. Use scale to calculate and estimate distance on a
- e. Make and use legend/keys on a variety of thematic

Evidence e. applies, plus —

- aa. Describe such spatial patterns as population distributions, land use patterns, climate, transportation networks in Vermont, the United States, and the world:
- bb. Locate the physical, political and cultural regions of Vermont, the United States, and of the world. Locate major mountain ranges, major rivers, major climate and vegetation zones;
- cc. Create a thematic map from spatial data and describe the patterns of spatial variation. (e.g. , map birth rate data for the United States); and
- dd. Use map and atlas resources to compare and contrast patterns of spatial variation (e.g. contrast the global distribution of developed countries with the distribution of developing countries).

Evidence e. applies, plus —

- aaa. Use data from an analysis of global distribution of human population and interpret interrelationships among population distribution, land use patterns, land forms, climate, transportation networks, to propose solutions to global problems;
- bbb. Map, compare and contrast the location of major ethnic, religious, industrial, and political regions of the world over time:
- ccc. Analyze causes of patterns of spatial variation and use this information to identify trends and make predictions. (e.g., infant mortality, population density, interstate highways, elevation, and precipitation); and
- ddd. Use map, atlas, and computer resources to analyze perspectives and evaluate the best location for a spatial feature. (e.g. factory, school, landfill, wastewater plant, hospital, bridge, etc.).

Movements and Settlements

- **6.8** Students analyze the factors and implications associated with the historical and contemporary movements and settlements of people and groups in various times in their local community, in Vermont, in the United States, and in various locations world wide. This is evident when students:
- Recognize the causes, effects, processes and patterns of human movements, both chosen and forced (e.g., family heritage and origins, family migrations):
- Recognize voluntary and involuntary migration factors (e.g. drought, famine, economic opportunity, conflicts, slavery); and
- c. Link the movement of material and non-material culture traits to specific cultural regions. (e.g. pottery, tools, songs, stories)
- Evidence c., applies, plus —
- aa. Analyze and evaluate the causes and effects, processes and patterns of human movements, both chosen and forced in the community, Vermont, and the world (e.g., impact of transportation, technology);
- bb. Describe the impact of voluntary and involuntary migration on physical and human systems (e.g., Irish potato famine, spread of Islam, native American displacement, California gold rush); and
- d. Recognize push/pull factors related to migration and settlement. Explain how physical and cultural factors relate to the location of settlements (e.g. transportation systems, communication networks, government policy, land use, economic and social patterns).

- Evidence d., applies, plus —
- aaa. Evaluate the impact of human migration on patterns of spatial variation (e.g. settlement patterns during the Industrial Revolution, refugee movements); and
- **cc.** Explain how technology affects the diffusion of culture (e.g., mass media, transportation networks).

Citizenship

Meaning of Citizenship

- 6.9 Students examine and debate the meaning of citizenship and act as citizens in a democratic society. This is evident when students:
- Debate and define the rights, principles, and responsibilities of citizenship in a school, community and country.
- aa. Examine ways people become citizens of the United States; and
- Analyze and debate the problems of majority rule and the protection of minority rights as written in the U.S. Constitution.
- aaa. Analyze the relationship between participation in the political process (e.g. voting, petitioning) and the attainment of individual and collective goals;
- **bb.** Examine how citizens work to close the gap between the ideal and the reality of everyday life.

BEST COPY AVAILABLE



6.3

History and Social Sciences Standards 6

PreK – 4 5 – 8 9 – 12

Types of Government

- **6.10** Students compare and evaluate the philosophical underpinnings and the workings of different types of government, including constitutional governments, in various times in their local community, in Vermont, in the United States, and in various locations world wide. This is evident when students:
 - a. Identify and classify different types of leadership (e.g., family, peer group, classroom, government) and the evolution of rules and laws; and
 - Identify the rights and responsibilities and the concepts of equality and freedom embodied in such documents as the Declaration of Independence, Constitution, and the Bill of Rights.
- aa. Describe the basic principles of democracy (e.g. individual rights, responsibility for the common good, equal protection under the law, freedom of speech, majority rule with protection for minority rights) and draw historical connections to Greece, Rome, and Pre-Columbian and Colonial America; and
- bb. Identify and describe the basic features of the political system in the United States, the three branches of government, and identify representative leaders from various levels of government and the role of the branches within those governments.
- aaa. Analyze how people organize and exercise political power in limited governments (e.g. United States, Japan, India,) and unlimited governments (e.g. 20th Century totalitarian systems) and assess how each system has or has not worked in practice as representative democracies or authoritarian regimes;
- **bbb.** Evaluate how political systems, including the American system, evolve; and
 - c. Trace the origins and interpret the continuing influence of different political philosophies as they emerged from the following traditions:
 Greco-Roman
 European Enlightenment
 Eastern traditions
 African traditions
 Native American traditions.

Institutional Access

- 6.11 Students analyze the access that various groups and individuals have had to justice, reward, and power, as those are evident in the institutions in various times in their local community, in Vermont, in the United States, and in various locations world wide. This is evident when students:
 - a. Examine community (e.g., classroom, school, town, nation) for fair treatment of all people.
- Evidence PreK 4 applies, plus —
- **b.** Identify, compare, contrast, and evaluate the political and economic power of various groups.
- Evidence PreK 8 applies, plus -
- c. Analyze the influences that interest groups and public opinion have had on political, social, and economic life.

Human Rights

- **6.12** Students identify and evaluate the concept of human rights in various times in their local community, in Vermont, in the United States, and in various locations world wide. This is evident when students:
 - a. Identify and compare how various communities (e.g., classroom, school) have defined human rights.
- aa. Evaluate the impact of social choices (e.g. efforts to end hunger, finance health care, defend homelands) on human rights; and
- b. Explain the importance to the individual and to society of personal rights (e.g., freedom of thought and conscience, freedom of movement and residence).
- aaa. Identify and evaluate how individual and group action promote or deny human rights; and
- bb. Compare and contrast various statements about human rights (e.g., U.S. Bill of Rights, Universal Declaration of Human Rights) and examine their current impact.

Diversity and Unity

Concepts of Culture

- **6.13** Students understand the concept of culture, including the cultures of indigenous peoples, in various times in their local community, in the United States, and in various locations world wide. This is evident when students:
 - a. Identify the cultural/ethnic groups in your local community in Vermont, and in the world, and describe by using characteristics of culture (e.g., food, housing, customs, beliefs); and
 - Describe how cultural traditions are passed down in families and communities, and how traditions change over time. (e.g., holiday festivals worldwide, oral histories, writing and other media).
- aa. Investigate the factors which make us human in different cultural and social settings (e.g., language, arts, literature); and
- bb. Identify and analyze key ways in which culture is transmitted, (e.g., oral tradition, media, migration, and conquest), and the key forces of cultural change (e.g., technological, economic, political, military).
- aaa. Analyze how culture shapes world view and how it unifies and divides people. (e.g., national, religious, ethnic, racial and class bias); and
- bbb. Analyze the globalization of culture and the emergence of new cultural forms (e.g., the spread of American popular culture and the spread of Asian culture).

Forces of Unity and Disunity

- **6.14** Students understand the tensions between the forces of unity and those of disunity in various times in their local community, in the United States, and in various locations world wide. This is evident when students:
 - a. Identify the differences between homogeneity and diversity, and explain how each can cause community tensions and disunity, or can contribute to harmony and unity; and
 - b. Identify and evaluate the benefits and stresses of diversity on a society (e.g., classroom, town, nation)
- Evidence PreK 4 applies, plus —
- c. Analyze the shared values and beliefs of various subcultures that hold them together.
- Evidence PreK 8 applies, plus -
- Analyze perceptions of race, gender, ethnic group, and socioeconomic class as forces of unity and disunity; and
- e. Compare and contrast societies where diversity has led to either unity or disunity, and suggest lessons that can be learned about societal cohesiveness (e.g., melting pot vs. salad bowl).



6 History and Social Sciences Standards

PreK – 4 5 – 8 9 – 12

Economics

Knowledge of Economic Systems

6.15 Students use the basic principals of economics to interpret local, state, national, and international economic activity. This is evident when students:

 a. Identify opportunity costs (choices made when purchasing an item) and explain reasons behind choice;

b. Identify examples of natural resources, human resources, and capital goods;

 Identify situations where they were consumers and other situations where they were producers or sellers;

 Examine trade networks among early peoples and the medium of trade (e.g. bartering). Evidence a., b., and c., PreK – 4 applies, plus —

dd. Understand the advantages and disadvantages of using currency vs. bartering;

 Identify how the factors of production at the personal and societal levels are influenced by available resources, and show how production differs as those resources shift; and

f. Trace the changing economic activity in their own communities and those around the globe, based on supply and demand of goods and services, changing prices, fluctuating exchange rates, availability of labor, management of resources, consumer consumption, and profit and loss. Evidence 5 - 8 applies, plus -

- g. Use formal economic terms (e.g., Gross Domestic Product, Consumer Price Index, inflation, deflation, balance of payments, supply and demand, consumer expectations, pricing, etc.) as they analyze and interpret local, state, national, and international economic activity;
- h. Identify how technology is changing production and employment patterns and redefining how goods and services are produced and distributed (e.g., ondemand production or assembly of goods, Internet based commerce): and
- i. Understand the relationship between interest rates and borrowing money through such activities as monitoring the changes in the interest rates (e.g. for mortgages, personal loans, car loans), and demonstrate how savings, investment, and interest rates interact to shape the well being of an economy.

Impact of Economic Systems

6.16 Students evaluate the impact of economic systems on the needs and wants of all people and on the environment in various times in their local community, in Vermont, in the United States, and in various locations world wide. This is evident when students:

- a. Compare the differences in lifestyles (e.g. size, ruralness, economic factors) between their community and other communities in Vermont and around the world; and
- b. Explain the household as an economic system.

Evidence PreK - 4 applies, plus -

- Identify the elements of various economic systems focusing on distribution of wealth, organization of labor, and the interplay between various economic and governmental systems;
- d. Identify various institutions that are established as a result of a given economic system, including a free market system (e.g. how market systems gives rise to corporations, partnerships, labor unions, non-profit organizations, cooperatives);
- e. Distinguish between needs and wants, and evaluate how both are met in various economic systems; and
- Understand how choices within an economic system affect the environment in the local community and beyond (e.g. power production, deforestation, land reclamation, and pollution).

Evidence PreK – 8 applies, plus —

- **bb.** Explain the interrelated roles of households, businesses, and government in the economy;
- g. Demonstrate understanding of the patterns and networks of economic interdependence that exist locally, nationally, and globally (e.g., currencies, stock markets, commodities); and
- h. Analyze and compare how economic systems, (i.e. mixed, command, market) have fostered or discouraged individual liberties and the common good (e.g. the environment, national defense, consumer rights, poverty, basic human needs).

Governments and Resources

- **6.17** Students understand how governments affect the flow of resources, goods, and services. This is evident when students:
 - a. Identify aspects of their lives affected by the government.
- aa. Examine the role of the federal, state and the local government in supporting schools, highways, the social welfare system, and the care of natural resources; and
- Identify the role of government in economic policy and how it affects individuals and groups (e.g. taxes, tariffs, and public budgets).
- bb. Identify and analyze the role of government in regulating the economy as it applies to themselves, their communities, Vermont, and the United States (e.g., budget deficits and surpluses, free trade, embargees, subsidies, balance of payments, monetary policies).

BEST COPY AVAILABLE



6.5

Conflicts and Conflict Resolution

Nature of Conflict

- **6.18** Students analyze the nature of conflicts, how they have been or might be resolved, and how some have shaped the divisions in various times of their local community, Vermont, the United States, and the world. This is evident when students:
 - a. Identify conflicts and their resolutions in historical stories, myths, legends, and fables.
- aa. Explain a conflict (e.g. Labor Issues, Revolutionary War) by recognizing the interests, values, perspectives, and points of view of those directly and indirectly involved in the conflict;
- Formulate a position on a conflict and evaluate the consequences on the individual and society;
- Explain conditions, actions, and motivations that contribute to conflict and conflict resolution within and among individuals, groups, communities, and nations; and
- d. Show understanding of how conflicts (e.g. revolutions, colonization, genocide) cause changes in social patterns.

Evidence c. and d. applies, plus -

- aaa. Analyze and evaluate conditions, actions, and motivations that contribute to contemporary global conflicts, showing how national interests come into conflict with one another:
- bb. Use knowledge of social and conflict theories to identify and propose a solution for a persistent social conflict; and
- ldentify and evaluate the role of technology, multinational organizations, and non-government organizations in contributing to and/or resolving global conflicts (e.g., Greenpeace, Amnesty International, United Nations, League of Nations, European Union).

Identity and Interdependence

Identity and Interdependence

- **6.19** Students understand the variety of influences and impacts of the construction, preservation, and change of identity, within families, other social structures, and nations. This is evident when students:
 - a. Identify their position in time, space, and various groups, and analyze how these positions help to build identity:
 - Classify influences on identity (e.g. family, peer, and kinship groups, occupations, ethnicity, social class, religion, and nationality), and analyze how these motivate behavior; and
 - c. Examine symbols, literature, histories, folk traditions, and myth for sources of national identities.
- Evidence PreK 4 applies, plus -
- d. Demonstrate understanding of how various groups build and preserve identity (e.g., ceremonies, education):
- Demonstrate how societal changes (e.g. new jobs, changing gender roles, economic depressions, wars) can alter identities over time; and
- Identify the distinctive characteristics of a nation's identity.
- Evidence PreK 8 applies, plus -
- g. Analyze and evaluate how competing national identities and beliefs may lead to national and international conflicts (e.g. Middle East, Bosnia, Ireland); and
- h. Analyze and evaluate how factors (e.g. political, economic) require international cooperation and lead to national and international interdependence (e.g. European Common Market, Postal Service).

History and Social Sciences Standards

BEST COPY AVAILABLE



PreK – 4 5 – 8 9 – 12

Inquiry, Experimentation, and Theory

Scientific Method

7.1 Students use scientific methods to describe, investigate, explain phenomena, and raise questions in order to:

- Generate alternative explanations hypotheses based on observations and prior knowledge:
- Design inquiry that allows these explanations to be tested:
- Deduce the expected results;
- · Gather and analyze data to compare the actual results to the expected outcomes; and
- Make and communicate conclusions, generating new questions raised by observations and readings.

This is evident when students:

- **a.** Ask questions about objects, organisms, and events in the world around them;
- **b.** Use reliable information obtained from scientific knowledge, observation, and exploration;
- c. Create hypotheses for problems, design a "fair test" of their hypothesis, collect data through observation and instrumentation, and analyze data to draw conclusions; use conclusions to clarify understanding and generate new questions to be explored;
- d. Use evidence to construct an explanation, including scientific principles they already know and observations they make;
- Explain a variety of observations and phenomena using concepts that have been learned;
- f. Use either deductive or inductive reasoning to explain observations and phenomena, or to predict answers to questions:
- Recognize other points of view, and check their own and others' explanations against experiences, observations, and knowledge;
- Identify problems, propose and implement solutions, and evaluate products and designs; and
- Work individually and in teams to collect and share information and ideas.

Evidence PreK - 4, plus -

- aa. Frame questions in a way that distinguishes causes and effects; identify variables that influence the situation and can be controlled;
- bb. Seek, record, and use information from reliable sources, including scientific knowledge, observation, and experimentation:
- cc. Create hypotheses to problems, design their own experiments to test their hypothesis, collect data through observation and instrumentation, and analyze data to draw conclusions; use conclusions to clarify understanding and generate new questions to be explored:
- dd. Describe, explain, and model, using evidence that includes scientific principles and observations;

- Evidence PreK 8, plus ---
- Frame questions that can be investigated using scientific methods and knowledge, including manipulating variables, and predicting outcomes for untested hypotheses using scientific principles;
- bbb. Critically evaluate the validity and significance of sources and interpretations, including scientific knowledge, observation, and experimentation;
- ddd. Formulate and revise explanations and models based on evidence, logical argument, and scientific principles;
- gg. Propose, recognize, and analyze alternative explanations: and
- ii. Work individually and in teams to collect, share, and present information and ideas.
- ggg. Propose, recognize, analyze, synthesize, and evaluate alternative explanations; and
- hh. Identify problems and opportunities, propose designs and choose among the alternatives, implement a solution and evaluate its consequences.

Investigation

- 7.2 Students design and conduct a variety of their own investigations and projects. These should include:
 - Questions that can be studied using the resources available;
 - Procedures that are safe, humane, and ethical;
 - . Data that are collected and recorded in ways that others can verify;
 - Data and results that are represented in ways that address the question at hand;
 - Recommendations, decisions, and conclusions that are based on evidence, and that acknowledge references and contributions of others;
 - Results that are communicated appropriately to audiences; and
 - Reflections and defense of conclusions and recommendations from other sources, and peer review.

This is evident when students:

- a. Design and conduct an experiment (a"fair test");
- b. Design and conduct a systematic observation;
- Complete a design of a physical structure or technological system (e.g., simple machines and measurement devices);
- d. Complete a data study;
- e. Plan and manage a schedule;
- f. Complete a pure mathematics investigation; or
- g. Complete research.

- aa. Design and conduct a controlled experiment;
- bb. Design and conduct field work;
- cc. Completely design a physical structure or technological system (e.g., spring scales, bicycle gear shifts, timing of traffic lights);
- dd. Complete a data study based on civic, economic, or social issues;
- ee. Design a resource or system management plan; or
- Illustrate mathematical models of a physical phenomenon.
- fff. Complete a mathematical model of physical phenomena, employing methods of structural analysis;
- Study decision options in business or public planning that involve issues of optimizations, trade off, costbenefit projections, and risks; or
- Complete a historical study, tracing the development of a mathematical or scientific concept and the people connected with it.



Science, Mathematics, and Technology Standards 7

5 - 8 9 - 12 PreK - 4

7.3 Students understand the nature of mathematical, scientific, and technological theory. This is evident when students:

- a. Show understanding that concepts form the founda-
- Look for evidence that explains why things happen;
- c. Modify explanations when new observations are made or new knowledge is gained.
- principles, and historical perspective;
- bb. Determine the validity of a theory by examining the principles on which it was founded, the constraints that apply to its application, and the body of physical evidence that supports it; and
- Show understanding that new theories develop when phenomena are observed that are not fully explained by old theories.

Evidence bb. and cc. applies, plus —

aa. Explain theories based upon observations, concepts, aaa. Use principles and observations to formulate theory and to explain or predict phenomena.

History of Science, Mathematics, and Technology

7.4 Students understand the history of science, mathematics, and technology. This is evident when students:

- a. Investigate contributions made to science, technology, and mathematics by many different kinds of people, and explain their importance.
- aa. Examine important contributions made to the advancement of science, technology, and mathematics, and respond to their impact on past, present, and future understanding.

Evidence PreK - 8 applies.

Roles and Responsibilities

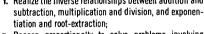
- 7.5 Students analyze the roles and responsibilities of scientists, mathematicians, and technologists in social, economic, cultural, and political systems. This is evident when students:
 - a. Explain how discoveries or inventions can help or hurt people (e.g., the environmental impact of energy consumption).
- mathematicians, and technologists in relation to ongoing research and discoveries that impact society (e.g., the dangers and benefits of nuclear energy).
- aa. Analyze the roles and responsibilities of scientists, aaa. Analyze the impact of scientific, mathematical, and technological investigations into and findings about human society, including the ethical issues involved (e.g., the dangers and benefits of genetic engineering).

Mathematical Understanding

Arithmetic, Number, and Operation Concepts

- 7.6 Students understand arithmetic in computation, and they select and use, in appropriate situations, mental arithmetic, pencil and paper, calculator, and computer. This is evident when students:
 - a. Add, subtract, multiply, and divide whole numbers, with and without calculators:
- b. Begin to use simple concepts of negative numbers, properties of numbers (e.g., prime, square, composite, associative, commutative, distributive), three-digit and larger multipliers and divisors, rates, fractions, decimals, and percents;
- c. Describe and compare quantities by using simple fractions and decimals, and whole numbers up to 1,000,000;
- d. Estimate, approximate, round off, and/or use exact numbers, as appropriate and necessary in calculation:
- e. Use knowledge of the place value system to solve problems.

- Fuidence d and e applies, plus —
- aa. Consistently and accurately add, subtract, multiply, and divide rational (fractional) numbers, and raises them to whole number powers;
- bb. Interchange fractions, decimals, and percents; know that irrational numbers neither terminate nor repeat when written in decimal form;
- cc. Show a sense of the magnitudes and relative magnitudes of numbers, and the helpful role of scientific notation:
- Evidence cc., d., and e. applies, plus -
- aaa. Understand and use number systems: natural, whole, integer, rational, real and complex;
- bbb. Represent numbers in decimal or fraction form and in scientific notation, and graph numbers on the number line in the coordinate plane;
- f. Realize the inverse relationships between addition and
- equivalent fractions or equal ratios (proportions); and
- ing quantities of different sizes, and as rate of change; order real numbers with the ">" and "<"
- ff. Understand and use unitary operations (e.g., opposite, reciprocal, absolute value, raising to a power, taking a root, and taking a logarithm);
- gg. Use dimensionless numbers (e.g., factors, proportions, and percents) and numbers with specific units of measure, including length, time, and rate units;
- hh. Compare numbers using order relations, differences, ratios, proportions, percents, and proportional
- i. Understand the interrelationship of the four binary arithmetic operations, and use the properties of these operations in forming and working with algebraic expressions:
- Recognize and represent basic number patterns; and
- k. Show facility with the mechanics of unitary and binary operations, along with an understanding of their typical meanings and uses in applications; and
- 1. Carry out counting procedures such as those involving sets (unions and intersections).



- g. Reason proportionally to solve problems involving
- h. Interpret percent as part of 100, as a way of comparrelationships, and by location on a number line.

BEST COPY AVAILABLE



PreK - 4

5 – 8

9 - 12

Mathematical Understanding (continued)

Geometric and Measurement Concepts

7.7 Students use geometric and measurement concepts. This is evident when students:

- Solve problems by showing relationships between figures (e.g., congruence, including flips, slides, and rotations);
- Examine, compare, and analyze real objects and abstract figures by one-, two-, and/or three-dimensional features (e.g., angles);
- c. Identify, classify, and name geometric figures by specific attributes and properties (e.g., symmetry);
- d. Begin to use simple concepts of scale (constant ratio), using combinations of units (e.g., m.p.h.), and the relationships between area, perimeter, and volume:
- Select and use an appropriate unit (standard or non-standard) with which to measure, according to the properties, size, and use of the quantity to be measured:
- f. Measure as exactly as possible or round off, as appropriate, and justify the choice and carry out simple unit conversions such as between m and cm and between hours and minutes
- g. Extend and create geometric patterns, concrete and pictorial models; and
- Visualize and represent two-dimensional views of simple rectangular solids (e.g. a cube unfolded).

- Evidence h. applies, plus —
- aa. Model situations geometrically to formulate and solve problems; recognize rotational and bilateral symmetry in two- and three-dimensional figures:
- bb. Understand the relationships, properties, and measures within and among one-, two-, and three-dimensional geometric objects;
- cc. Identify similar and congruent shapes;
- dd. Reason proportionally with measurements, to interpret maps and to make smaller- and larger-scale drawings; and
- ee. Recognize the differences between measures of length, area, and volume, and the corresponding uses of units, square units, and cubic units; measure angles, weights, masses, capacities, and times;
- ff. Convert one measurement to another within the same system (customary or metric) and make conversion between the two systems (customary to metric and metric to customary);
- gg. Analyze and generalize geometric patterns; and
- i. Use the Pythagorean Theorem to solve problems.

- Evidence gg. applies, plus ---
- aaa. Understand the properties of figures relating to shape, size, location, direction, and orientation;
- bbb. Work with basic types of solid and plane figures, and with geometric patterns involving such figures;
- **ccc.** Use relationships between figures that involve congruence, similarity, projections, and transformations;
- ddd. Use quotient measures (e.g., slope and "per unit" amounts) and product measures (e.g., person-days);
- **eee.** Know, use, and derive formulas for area and volume of many kinds of figures;
- fff. Carry out unit conversions, scale changes, and dimensional analysis; competently use basic measurement instruments; understand issues of precision, accuracy, and error analysis;
- ii. Analyze geometric figures and prove things about them using deductive methods and use the Pythagorean Theorem to solve problems:
- j. Understand the structure of standard measurement systems (Si {Standard International} and customary), including basic geometric and non-geometric measures.
- k. Present graphs and figures; and
- Compares slope (rise over run) and the angle of elevation as measures of steepness.

Function and Algebra Concepts

- 7.8 Students use function and algebra concepts. This is evident when students:
- Extend patterns by identifying a rule that generates the pattern;
- b. Show how one quantity determines another quantity in a functional relationship; begin to use simple concepts of variables, including functional and proportional relationship (dependent and independent variable relationships), by representing them graphically (e.g., x-axis=time, y-axis=distance) and uses simple two-dimensional coordinate systems to find locations on maps, and represent points and simple figures; and
- aa. Discover, describe, and generalize a variety of patterns mathematically;
- bb. Understand variables in simple functions (dependent and independent variable relationships), especially linear, exponential, and simple quadratic functions; represent relationships with tables, graphs, and verbal or symbolic rules; analyze tables, graphs, and rules to determine relationships; and
- aaa. Use functions to represent patterns;
- bbb. Represent functional relationships in formulas, tables, and graphs, and translate among these; model given situations with functions, and interpret given functions in terms of situations; understand functions as relationships in which one quantity determines another (dependent and independent variable relationships); use basic types of functions (linear, exponential, periodic, power, rational, square, square roots, cubes and cube roots); work with properties and mechanics of functions (evaluation, inverse, slope, local maxima and minima);

- c. Show that an equality relationship between two quantities remains true as long as the same change is made to both quantities.
- **cc.** Explore solutions of unknown quantities in equations.
- ccc. Define and use variables, parameters, constants, and unknowns in work with both functions and equations; solve equations both symbolically and graphically, especially linear, quadratic, and exponential equations; use equations to represent curves such as circles, ellipses, parabolas, and hyperbolas;
 - Understand the basic algebraic structure of number systems;
 - Understand rate relationships in constant rate situations:
 - f. Use arithmetic and geometric sequences; and
 - g. Use right triangle trigonometric functions to model real-world phenomena.



9 - 12 5 - 8PreK - 4

Statistics and Probability Concepts

- 7.9 Students use statistics and probability concepts. This is evident when students:
- a. Collect, order, display, and analyze data in order to answer a question or test a hypothesis;
- b. Begin to use simple concepts of mean, median, and mode, along with various ways to represent data
- c. Gather data from an entire group or from a sample of its members, and identify the usefulness and limitations of each approach; analyze the validity of inferences about a set of data (i.e., figure out whether a statement is true or not); and
- d. Find all possible combinations, arrangements, and/or permutation within given constraints; predict outcomes and find out why certain outcomes are more likely, less likely, or equally likely.
- aa. Create and interpret statistical tables (e.g. frequency tables, histograms, scatter plots, stem-and-leaf, and box-and-whiskers) and charts;
- bb. Appropriately use measures of central tendency mean, median, and mode; understand the significance of frequency and distribution;
- data analysis, and analyze the conclusions and recommendations of others:
- dd. Find all possible combinations, arrangements, and/or permutations within given constraints; make predictions based on experimental or theoretical probability; recognize equally likely outcomes and determine the probabilities of events; predict the results of a series of trials once the probability for one trial is known; and
- e. Construct sample spaces (e.g. tree diagrams or charts).

- aaa. Analyze single-variable data using frequency distribution histograms, and summary statistics; analyze two-variable data using scatter plots, regression lines, and correlation coefficients.
- bbb. Work with normal distribution in some of its basic
- cc. Make conclusions and recommendations based on ccc. Explore questions of experimental design, use of control groups, and reliability;
 - ddd. Find all possible combinations, arrangements, and/or permutations within given constraints; use experimental measures of likelihood based on gathering of data to arrive at relative frequencies of change events; use theoretical probability models to arrive at probabilities for chance events; use simulations to estimate probabilities; and
 - ee. Set up and work with appropriate sample spaces; use sampling techniques to draw inferences about large populations.

Mathematical Problem Solving and Reasoning

7.10 Students use concrete, formal, and informal strategies to solve mathematical problems, apply the process of mathematical modeling, and extend and generalize mathematical concepts. Students apply mathematics as they solve scientific and technological problems or work with technological systems. This is evident when students:

Evidence a. and f. applies, plus —

- a. Solve problems by reasoning mathematically with concepts and skills expected in these grades;
- b. Determine what the question, assignment, or problem is really asking them to do;
- c. Create and use a variety of strategies and approaches to solve problems, and learn approaches that other people use:
- d. Make connections between concepts in order to solve problems:
- e. Extend concepts and generalize results to other situations; and
- f. Make sensible, reasonable estimates.

- bb. Formulate and solve a variety of meaningful problems;
- cc. Create and use a variety of approaches, and under- ccc. Carry out a systematic analysis of different possibilistand and evaluate the approaches that others use; determine how to break down a complex problem into simpler parts; extract pertinent information from situ-
- dd. Integrate concepts and techniques from different ddd. Approach a relatively unfamiliar situation and explore areas of mathematics;
- Generalize solutions and strategies to new problem situations; and
- g. Formulate conjectures and argue (short of formal proof) why they must be or seem to be true.

- Evidence f. applies, plus -
- aa. Formulate and solve meaningful problems in many kinds of situations using grade-related mathematical concepts and reasoning strategies;
- bbb. Formulate and carry out detailed solutions to complex problems, using appropriate problem-solving techniques:
- ties in a complex situation; create and test mathematical models of given situations; use basic principles of mathematical proof and reasoning in solving a variety of problems; identify interesting problems in a situation with minimal guidance, and pursue these problems by asking and answering appropriate questions;
- its mathematically interesting aspects;
- eee. Work to extend specific results and generalize from them: and
- gg. Gather evidence for conjectures and formulate proofs for them; understand the difference between supportive examples and proof.

Systems

- 7.11 Students analyze and understand living and non-living systems (e.g., biological, chemical, electrical, mechanical, optical) as collections of interrelated parts and interconnected systems. This is evident when students:
 - a. Demonstrate understanding that systems are made of interrelated parts that influence one another;
 - b. Demonstrate understanding that systems include inputs, processes and outputs; and
 - c. Use physical and mathematical models to show how, in a system, inputs affect outputs.
- aa. Demonstrate understanding that systems are connected to other systems, and that one system affects how others work;
- bb. Demonstrate understanding that systems are effectively designed when specifications and constraints are understood: and
- cc. Use physical and mathematical models to express how systems behave given a set of inputs or outputs.
- Evidence PreK 8 applies, plus -
- aaa. Demonstrate understanding that analysis of systems is important to define and control inputs and outputs; and
- bbb. Demonstrate understanding that systems are effectively designed when specifications and constraints are understood; systems are optimized when efficiencies are maximized; and a system is never 100 percent efficient (entropy).



9 - 12PreK - 4

Space, Time, and Matter

Matter, Motion, Forces, and Energy

- 7.12 Students understand forces and motion, the properties and composition of matter, and energy sources and transformations. This is evident when students:
 - a. Sort objects and materials according to observations of similarities and differences of properties (e.g., size, weight, color, shape, temperature);
 - b. Observe and describe changes of states of matter (e.g., in water):
 - c. Observe and describe the behavior of gases in containers (e.g., pumps, balloons);
 - d. Apply forces to objects (e.g., inertia, gravity, friction, push and pull), and observe the objects in motion;
 - Identify and describe several common forms of energy (e.g., light, heat, and sound) and provide examples of sources, as well as some characteristics of the transmission (e.g., light travels in straight lines until it is reflected, refracted, or absorbed); and
 - f. Observe and record the effects of electric charge (e.g., charges repel, batteries); investigate magnetic and non-magnetic materials, and materials that are conductors and non-conductors of electricity.

- aa. Observe and measure characteristic properties of matter (e.g., boiling point, melting point, density, buoyancy, simple chemical reactions), and use them to distinguish one substance from another;
- bb. Provide examples of substances reacting chemically to form new substances with different characteristics, and describe and model the phenomenon with reference to elements and compounds;
- cc. Explain the relationships between pressure, volume, and the amount of gas (e.g., soda bottles, auto tires);
- dd. Observe and demonstrate a qualitative understanding of the relationship between mass, the magnitude of an applied net force, and the resulting change in speed and direction-
- ee. Identify and describe commons forms of energy (e.g., light, heat, sound, electricity, electromagnetic waves) and their attributes, sources, and transmission characteristics (e.g., radiation, convection, conduction of heat): and
- ff. Investigate the relationship between electricity and magnetism (e.g., in electric motors).

- aaa. Observe and measure characteristic properties of, and chemical reactions between, one substance and another to distinguish between them; explain the structure of matter using the periodic properties of elements:
- bbb. Demonstrate an understanding of the atomic structure of matter in relationship to the periodic table. bonding, elements and compounds; demonstrate an understanding of the conservation of matter; understand how radioactive elements decay (e.g., half life, alpha and beta emissions):
- Quantitatively apply ideal gas laws; understand the concept of gas density;
- ddd. Use Newton's laws to explain quantitatively the effects of applied forces; observe, explain, and model object motion in a plane; qualitatively investigate conservation of momentum as it relates to collisions, and investigate the mechanics of rolling motion:
- Provide examples of transformations of energy from one form to another; provide examples of conservation of energy; and understand that light and some particles have wave and particle properties (diffraction); and
- fff. Understand that alternating magnetic fields generate electric fields, and vice versa (e.g. generators); discuss electromagnetic waves (e.g. radio waves, x-rays).

The Living World

Organisms, Evolution, and Interdependence

- 7.13 Students understand the characteristics of organisms, see patterns of similarity and differences among living organisms, understand the role of evolution, and recognize the interdependence of all systems that support life. This is evident when students:
 - a. Identify characteristics of organisms (e.g., needs, environments that meet them; structures, especially senses; variation and behaviors, inherited and learned):
 - b. Categorize living organisms (e.g., plants; fruits, veg-
 - c. Describe and show examples of the interdependence of all systems that support life (e.g., family, community, food chains, populations, life cycles, effects on the environment), and apply them to local systems;
 - d. Provide examples of change over time (e.g., extinction, changes in organisms).

- aa. Identify, model, and explain the structure and function aaa. Demonstrate understanding of the uniqueness of the (e.g., cells, tissues, organs, systems) of organisms (e.g. plants, animals, microbes), both as individual entities and as components of larger systems;
- organisms (e.g., plants, animals, fungi);
- cc. Describe, model, and explain the principles of the ccc. interdependence of all systems that support life (e.g., food chains, webs, life cycles, energy levels, populations, oxygen-carbon dioxide cycles), and apply them to local, regional, and global systems; and
- dd. Describe evolution in terms of diversity and adaptation, variation, extinction, and natural selection.

- cell in different organisms (plants, animals, microorganisms) and the structures and functions of the cell (e.g., chemical reactions, diffusion of materials, direction by DNA of the synthesis of proteins, regulation, differentiation);
- bb. Identify and use anatomical structures to classify bbb. Demonstrate understanding of how biological organisms are classified into a hierarchy of groups and subgroups based upon similarities that reflect their evolutionary relationships (e.g., plants, animals, microorganisms):
 - Describe, model, and explain the principles of the interdependence of all systems that support life (e.g., flow of energy, ecosystems, life cycles, cooperation and competition, human population impacts on the world ecological system), and apply them to local, regional, and global systems; and
 - Explain and justify how natural selection and its evolutionary consequences provide a scientific explanation for the fossil record of ancient life forms.



7.5

The Human Body

- 7.14 Students demonstrate understanding of the human body heredity, body systems, and individual development and understand the impact of the environment on the human body. This is evident when students:
 - a. Recognize that there are many similarities between parents and their children, some inherited and some
 - b. Identify the parts of the human body, and demonstrate understanding of how the parts work together to perform functions that satisfy common needs;
 - c. Identify and describe environmental factors that can influence human health (e.g., exposure to microbes, pollution); and
 - d. Identify the pattern of human development.

- reproduction (e.g., genes, traits, chromosomes);
- systems for obtaining and providing energy, defense, reproduction, hormones, immunity, and coordination of physical functions:
- cc. Provide examples of how the health of human beings is affected by their genetic makeup and environmental factors (e.g., exposure to microbes, pollution); and
- dd. Identify and explain the human body's pattern of
- aa. Describe how genetic information is passed through aaa. Explain and model how information passed from parents to offspring is coded in DNA molecules (e.g., gene mutations, gene combinations);
- bb. Demonstrate an understanding of the human body bbb. Demonstrate an understanding that human beings have complex biochemical systems that enable them to function and reproduce (e.g., immunity);
 - ccc. Analyze and describe how the health of human beings is affected by diseases passed through DNA. environmental factors, and activities that deliberately or inadvertently alter the equilibrium in ecosystems: and
 - ddd. Identify, explain, and analyze the pattern of human development.

The Universe, Earth, and the Environment

Theories, Systems, and Forces

- 7.15 Students demonstrate understanding of the earth and its environment, the solar system, and the universe in terms of the systems that characterize them, the forces that affect and shape them over time, and the theories that currently explain their evolution. This is evident when students:
 - a. Identify and record evidence of change over time (e.g., erosion, weathering, fossilization);
 - b. Identify and record patterns and forces that shape the earth (e.g., geological, atmospheric);
 - c. Identify and record the interrelated parts of earth systems (seasons, time, weather, etc.);
 - d. Identify and record characteristics of our solar system (e.g., nine planets, order from sun, and movement of planets in relationship to the sun and moon; calendar): and
 - e. Analyze and explain natural resource management (e.g., properties and uses of earth materials: rocks, soils, water, fish, wildlife, plants, trees, and gases).

- aa. Identify, record, and model evidence of change over aaa. Identify, record, model, and explain evidence of time (e.g., earth's history: biological, geological);
- bb. Identify evidence of, model, and explain the patterns bbb. Identify evidence of, model, and explain the patterns and forces that shape the earth (e.g., atmospheric,
- cc. Identify, record, model, and explain the interrelated parts and connections between earth systems (e.g., crustal plates and land forms; atmosphere, water cycle, weather, and oceans);
- dd. Identify, record, model, and explain the relationship of our solar system to the universe (day, year, season; sun, stars, galaxies; gravity, energy, orbits; planet characteristics):
- ee. Analyze and explain natural resource management and demonstrate an understanding of the ecological interactions and interdependence between humans and their resource demands on environmental systems (e.g., waste disposal, energy resources, recycling, pollution reduction); and
- f. Explain how modern views of the universe emerged (e.g., scientific theories, improved instrumentation).

- change over time (e.g., origin and evolution of the earth's biological, ecological, geological systems);
- and forces that shape the earth (e.g., geological and meteorological processes);
- ccc. Identify, model, explain, and analyze the interrelated parts and connections between earth systems (e.g., sun, radioactive decay, and gravitational energy; weather and climate);
- ddd. Identify, model, and explain the position of our solar system in the universe relative to distance and time (stars and star systems, fusion, instrumentation, and simulations; the universe as a hierarchy of interrelated systems);
- eee. Analyze and explain natural resource management and demonstrate an understanding of the ecological interactions and interdependence between humans and their resource demands on environmental systems (e.g., production, consumption); and
 - ff. Explain the emergence of modern views of the universe (past, present, and future scientific theories).

Design and Technology

Natural Resources

- 7.16 Students understand how natural resources are extracted, distributed, processed, and disposed of. This is evident when students:
 - a. Recognize that steps need to be followed in extracting natural resources;
 - b. Identify the most appropriate materials for particular constructions;
 - c. Recognize that there are differences between natural and synthetic materials; and
 - d. Show that some materials can be reused and recycled, while others will be disposed of in landfills.
- aa. Identify the steps that need to be followed when aaa. extracting natural resources;
- bb. Select and use materials based on their properties, and on how they interact with other materials;
- cc. Compare and evaluate products made of either natural or synthetic materials, or of a combination of the
- dd. Demonstrate the ways that some materials can be reused, while others will be disposed in landfills; and
- Identify how and why natural resources are unevenly distributed throughout the world, and how they are distributed through transportation.

- Evidence dd. and e. applies, plus -
- Choose effective methods for extracting specific natural resources:
- bbb. Predict and evaluate how the characteristics of materials influence product design; and
- Compare and evaluate products made of either natural or synthetic materials, or a combination of the



7.6

PreK - 4

9 - 12

Design and Technology (continued)

Technological Systems

7.17 Students apply knowledge and understanding of technological systems to respond to a variety of issues. This is evident when students:

- a. Describe the processes involved within each technological system (e.g., construction, power and transportation, communication, and manufacturing);
- b. Recognize the basic inputs of all technological systems;
- c. Identify the outputs for each technological system:
- d. Evaluate technological outputs, and recognize the changes necessary to improve the system.
- Evidence c. applies, plus —
- aa. Apply the basic processes involved within each technological system (e.g., construction, power and transportation, communication, and manufacturing);
- bb. Use the basic inputs of all technological systems; and
- dd. Evaluate technological outputs, and demonstrate the ddd. Evaluate complex technological outputs based on the changes necessary to improve the system.
- Evidence bb. and c. applies, plus Use and evaluate the processes involved within each technological system (e.g., construction, power and

transportation, communication, and manufacturing);

original design specifications, and create modifications to improve that system.

Outputs and Impacts

7.18 Students understand that people control the outputs and impacts of our expanding technological activities in the areas of communication, construction, manufacturing, power and transportation, energy sources, health technology, and biotechnology. This is evident when students:

- a. Understand that technology is a human endeavor;
- b. Use tools to extend their capabilities; and
- c. Use tools and machines in a safe manner.
- Evidence c. applies, plus —
- aa. Demonstrate an understanding that people are able to aaa. share, compile, use, and misuse technology;
- bb. Demonstrate how people create and use tools to observe, measure, create, and control; and
 - Identify the positive and negative consequences of technology (e.g., nuclear power for generating electricity).
- Evidence c. applies, plus -
- Assess ways that people are able to share, compile, use, and misuse technology;
- Invent and use tools that observe, measure, create, and control; and
- Propose a technological solution in which both the positive and negative consequences of technology are

Designing Solutions

7.19 Students use technological/engineering processes to design solutions to problems. This is evident when students:

- a. Recognize that there are several steps in planning solutions to technological problems; and
- aa. Create a design solution: Build on specifications, with an understanding of the constraints (e.g., cost, weight, environment), and tolerances that affect performance:

Include mathematical and/or mechanical models of

Include steps and sequences for efficiently building a prototype that conforms to the specifications; Test the prototype:

Use the results to modify the design; and

- b. Recognize that several steps are usually involved in making things.
- **bb.** Understand that the sequence in which these steps occur is critical to the efficiency and effectiveness of a solution.

- aaa. Create a design solution:
 - Build on specifications, with an understanding of the constraints (e.g., cost, weight, environment), and tolerances that affect performance;

Include mathematical and/or mechanical models of

Include steps and sequences for efficiently building a prototype or product that conforms to the specifica-

Test the prototype;

Use the results to modify the design; and

Evaluate and adjust a design process, responding to the unique characteristics of a specific problem.



7.7

Learning Opportunities

Learning opportunities are recommended practices to support all students in attaining the standards in this framework. They address access, instruction, assessment, and connections, as well as best practices particular to the fields of knowledge. They are specific, they represent areas that can be influenced by the teacher, and they are supported by current research and best practices.

A. Access

- Content
- Instructors
- Resources
- Time
- Safe and Healthy Environment

B. Instruction

- · Acquiring Knowledge and Skills
- · Variety of Instructor Roles
- . Multiple Student Roles
- Application and Reflection
- Adaptive Learning Environments

C. Assessment and Reporting

- Assessment and Reporting
- Multiple Assessment Strategies
- Criteria
- Using Assessments to Inform Instruction and Guide Student Learning
- Student Involvement in Assessment
- Effectively Communicating Assessment Information

D. Connections

- Interdisciplinary Connections
- Relevance
- Family and Community Collaboration

E. Best Practices

- · Arts, Language, and Literature
- History and Social Sciences
- · Science, Mathematics, and Technology



Learning Opportunities

To achieve the high standards presented in Vermont's Framework, every student needs:

A. Access

Content

- **A.1** Access to the knowledge and skills described in the standards Vermont's Framework. For example:
 - a. Local curriculum based on the standards of Vermont's Framework.
 - b. Concepts and skills based on Common Core standards that are woven throughout the grades, providing an opportunity to develop increasing levels of sophistication and understanding over time (e.g., understanding of atomic theory built on early explorations into the physical properties of objects).
 - c. Units of study that are current, coordinated within the school (e.g., across classrooms and grade levels), and coordinated beyond the school (e.g., within the supervisory union).
 - d. Opportunities to learn the concepts and skills identified in Vermont's Framework (e.g., physical science included at the primary level; use of a variety of arts media at the secondary level).
 - e. Opportunities to read and write every day.

Instructors

- A.2.1 Access to instructors who are knowledgeable about the disciplines they teach, about the developmental characteristics of the students they teach, and about best practices in learning and teaching. For example:
 - a. Instructors planning developmentally appropriate curriculum and instruction.
 - b. Instructors presenting their knowledge through multiple perspectives and connected disciplines (e.g., studying the Civil War from historical, economic, and literary perspectives).
 - c. Instructors continually updating units of study to include new and revised information, current standards, and appropriate instructional strategies.
- A.2.2 Access to instructors who share their knowledge, who work with others to plan and assess curriculum, and who themselves are continually learning. For example:
 - a. Instructors participating in a variety of means of professional development to increase their knowledge of content and of learning and teaching (e.g., coaching, study groups, collaborative curriculum development, independent study).
 - b. Instructors working with others (e.g., colleagues, parents, other community members, and students) to plan and assess curriculum.

Resources

- **A.3** Equitable and prompt access to accurate materials and current resources (in addition to textbooks) that are appropriate for learning goals. For example:
 - a. Frequent opportunities to engage the community as a resource and a learning laboratory (e.g., learning from artists, businesses, health-care providers, town records, town meeting, community theater, the local landfill).
 - **b.** Access to a variety of information-technology tools (e.g., computers, telecommunications).
 - c. Access to all services provided within the school (e.g., guidance services, special education, speech and language support, health services, enrichment).
 - d. Access to resource materials that are free of bias, stereotyping, and/or misrepresentation.
 - Access to facilities and equipment necessary to support the instructional process.

Time

- Instruction that uses time effectively and flexibly to achieve learning goals. For example:
 - a. Schedules built around instructional needs (e.g., flexible blocks).
 - b. Teacher input on external events or intrusions (e.g., timing of announcements, schedules, and special events) that have an impact on the day.
 - c. Use of non-instructional time in creative and purposeful ways (e.g., taking lunch count in Spanish).
 - d. Time built in for collaboration (e.g., student with teacher, teacher with teacher, teacher with family).
 - e. Maximum time devoted to student "time on task," with high levels of student engagement in constructive learning tasks.

Safe and Healthy Environment

- A physically and emotionally safe, educationally supportive environment in which to learn. For example:
 - a. Equipment, work, and learning spaces maintained and organized so that tasks and projects may be carried out safely.
 - b. Adults who are healthy and who model healthy behaviors (e.g., a smoke-free, drug-free environment).
 - c. An environment in which each student has access to a caring adult.
 - d. Policies and rules that are fair, known to all, and consistently applied.



8.1

B. Instruction

Acquiring Knowledge and Skills

- **B.1** Learning experiences that engage students in active learning, build on prior knowledge and experiences, and develop conceptual and procedural understanding, along with student independence. For example:
 - a. Beginning learning experiences by setting a context and/or previewing possible applications.
 - **b.** Strategies that help students link new learning to previous knowledge and experiences (e.g., discussion of previous experiences, free writes, pretests, "think-pair-share," three-minute pauses).
 - c. "Scaffolding" of learning so that students can gradually gain expertise (e.g., removing cues over time as students learn to converse in a second language).
 - d. Prompting of students to support their statements with evidence (e.g., while comparing, classifying, constructing support for positions).
 - e. Strategies that help students organize and interpret new learning (e.g., having students create graphs and charts, graphic representations, flow charts, distributed practice sessions).
 - f. Questions that extend and refine learning (e.g., open-ended questions, error-analysis questions).
 - g. Opportunities for students to bring up and explore their own misconceptions, and to replace these with accurate conceptions of knowledge.

Variety of Instructor Roles

- **B.2** Teachers who use a variety of teaching roles (e.g., direct instruction, facilitating, modeling, coaching, reflecting, guiding, observing), and adapt these as appropriate for different purposes of instruction and student needs. For example:
 - a. Teacher as explorer and co-learner.
 - b. Instructor's role determined by the purpose of the learning and the needs of the students.
 - c. Ongoing teacher collaboration in designing, implementing, and evaluating units of study.

Multiple Student Roles

- B.3 Opportunities to learn through a variety of roles (e.g., planner, questioner, artist, scientist, historian), alone and with others. For example:
 - a. Collaboration in both small and large groups.
 - b. Students teaching other students, formally and informally.
 - c. Pursuit of individual concerns, learning interests, and projects.
 - d. Co-design (e.g., with teachers, peers) of learning activities.
 - e. Opportunities for independent learning, work in pairs, and work in larger groups.

Application and Reflection

- **B.4** Projects and assignments that require students to integrate and apply their learning in meaningful contexts, and to reflect on what they have learned. For example:
 - a. Extended investigations through which students address essential questions.
 - b. Opportunities to transfer learning from one format or context to another.
 - c. Experience with designing products, services, and systems.
 - d. Student planning of activities, implementation of teaching-and-learning activities, and carrying out of projects that meet real needs.
 - e. Use of in-depth applications (e.g., critiques, author studies).
 - f. Opportunities for reflection through a variety of modes (e.g., writing, talking, dancing, painting).

Adaptive Learning Environments

- **B.5** Learning environments that are adapted so that all students achieve success. For example:
 - a. Use of what is known from learning theory (multiple intelligence, learning styles, language development) to select appropriate instructional strategies.
 - b. Instructors who assess students' needs and use that information to form groups, and to modify and adapt instruction.
 - c. Collaboration among those involved with the child's learning experience (e.g., family members, teachers, health care providers, bus drivers) in order to meet student needs.
 - d. An environment in which standards are the constant and time, strategies, and approaches are the variables, based on individual differences, strengths, and needs.



struction

Learning Opportunities

C. Assessment and Reporting

Multiple Assessment Strategies

- C.1 A balance and variety of assessment strategies, used to gain information and provide feedback about student learning (e.g., performance assessments, self-assessments, paper-and-pencil tests, checklists, etc.). For example:
 - a. Appropriate tools and techniques used for assessing different skills and concepts (e.g., anecdotal notes during observation of a discussion; a standards-based rubric used during a culminating project; formal assessments).

Criteria

- C.2 Expectations and performance criteria are clear and public. For example:
 - a. Assessments clearly define student products and/or performances, and judge with observable criteria based on standards.
 - b. Public display of student work samples (e.g., on walls, bookmarks, newsletters, discussion at open houses) that illustrate identified criteria.

Using Assessment to Inform Instruction and Guide Student Learning

- C.3 Assessment results that are used to influence instructional decisions and to plan the next learning steps for students. For example:
 - a. Classroom-based assessments that are embedded into instruction (e.g., assessment of prior knowledge about a topic, entries in learning logs).
 - b. Ongoing adjustment of instruction and of the classroom environment based on assessment (e.g., adding learning-teaching activities, selecting different materials, restructuring learning groups).
 - c. Appropriate use of tools such as performance checklists, scales, tests, and quizzes before, during, and after units of study.
 - d. Collaboration in assessment: gathering information from students, parents, other teachers, and/or community members to help build a more complete picture of student growth and achievement.
 - e. Students participate as appropriate in the development of performance descriptions.

Student Involvement in Assessment

- C.4 Students use clear criteria and examples to evaluate their own work. For example:
 - a. Peer conferencing and self-reflection activities that use identified criteria (e.g., students setting criteria for assessment, or using rubrics to assess cooperative group activities).
 - b. Involvement by students in setting and monitoring progress toward learning goals.

Effectively Communicating Assessment Information

- C.5 Classroom-based assessments that are combined with other measures to communicate information about student learning. For example:
 - a. Assessments that are summarized in relation to standards.
 - b. Clear communication and reporting about results to students, parents, and other professionals.
 - c. Communication of assessment information for clearly defined purposes: comparing student achievement against standards, demonstrating student growth over time, and public accountability.
 - d. Assessments that are fair, valid, and consistent (reliable).
 - e. Report cards that reflect student progress over time toward the standards, as well as student achievement of the standards.
 - f. Student involvement in parent conferences (e.g., reviewing the quality of work and setting goals).
 - g. Regular evaluations of how effectively assessments are being communicated (e.g., interviews with students, a survey of parents' responses to new reporting approaches).



8.3 **3**:

D. Connections

Interdisciplinary Connections

- D.1 Learning experiences that illustrate strong connections within and across the fields of knowledge. For example:
 - a. Direct experience with "real-world" questions, problems, issues, and solutions that are complex and that cross discipline boundaries (e.g., students design and build a nature trail using math skills, mapping, and principles of design), as opposed to contrived or superficial themes.
 - b. Application of skills learned in one discipline to other disciplines (e.g., questioning, estimation, and technical writing used in both social and physical sciences).
 - c. Investigation of problems that lend themselves to the scope of interdisciplinary work (e.g., study of rural economic development from social, economic, and environmental perspectives).
 - d. Opportunities to make connections among skills, content, and concepts within a discipline (e.g., vocabulary study connected with the history of the English language).

Relevance

- **D.2** Learning experiences that have personal, community, and/or global relevance. For example:
 - a. Thematic studies that allow students to draw connections between their lives and the world beyond the classroom (e.g., the study of immigration patterns in a local town; using the "outdoor classroom" to learn the natural heritage of a local community).
 - b. Involvement by students in the development of study units, and in pursuing their own questions to extend or focus a unit.
 - c. Service-learning experiences that are linked to classroom learning (e.g. writing a resource book for younger students).
 - d. Inclusion of multiple perspectives (e.g., analysis of the spotted owl issue from the perspectives of the environmentalist and the logger).

Family and Community Collaboration

- **D.3** An educational climate that is collaborative, in which school staff, families, health and human services personnel, and community members work together to support all learners. For example:
 - a. Ongoing, two-way communication with parents and community members: sharing of information, solving problems, and developing and discussing standards and criteria.
 - **b.** Access to family and community resources, including other social agencies (e.g., counseling provided during the school day), to support high performance by all learners.
 - c. Use of a variety of learning environments that are available in the community (e.g., libraries, lumber yards, shops, historical societies, forests, watersheds, hydroelectric dams).
 - d. Service-learning experiences that help students discover how communities work and their own role in them.
 - e. Connections across generations (e.g., mentoring, foster-grand parenting, taking oral histories).
 - f. Flexible scheduling of parent-teacher conferences, and use of home visits (as appropriate) to meet the needs of families.
 - g. Recognition and support of diverse languages and cultures (e.g., interpreters at parent-teacher conferences and open houses).
 - h. Proactive planning to make the school welcoming to all families and community members.



Learning Opportunities

E. Best Practices in the Fields of Knowledge

Arts, Language, and Literature

- E.1 In addition to those presented in sections A-D, best practices specific to the arts, language, and literature include:
 - a. Emphasis on multiple artistic forms and techniques.
 - b. Emphasis on multiple reading strategies and comprehension.
 - c. Mini-lessons and individual student conferences based on students' diverse literacy needs.
 - d. Writing used as a tool for learning across the curriculum (e.g., learning logs, free writes, letters).
 - e. Opportunities to pursue literacy through personal interests (e.g., by self-selecting topics, materials, grouping patterns, books).
 - f. Respect and support for languages and dialects used in students' homes.
 - g. Teachers who set examples by reading, writing, and discussing their thoughts with others.

History and Social Sciences

- **E.2** In addition to those presented in sections A-D, best practices specific to history and the social sciences include:
 - a. Opportunities to participate in democratic processes in the school and community.
 - b. Partnerships and internship within the community.
 - c. Opportunities to collaborate with people of various cultures and social classes.
 - d. Access to national and international organizations with social science resources.
 - e. Opportunities to construct social, political, and economic systems.
 - f. Opportunities to report on research in various forms.

Science, Mathematics, and Technology

- E.3 In addition to those presented in sections A-D, best practices specific to science, mathematics, and technology include:
 - a. Use of manipulative and scientific tools (e.g., calculators, microscopes, graphing calculators, computer simulations, tangrams) to engage students in active, in-depth learning (e.g., investigations, problem solving).
 - b. Frequent interactions with the natural world.
 - c. inquiry, investigation, and experimentation as a regular part of the science program.
 - **d.** Frequent opportunities to use appropriate tools including the senses for observation and subsequent collection of data, including data that may not have been anticipated.
 - e. Frequent oral and written interactions between teachers and students, and among students, to develop and extend mathematical scientific thinking (e.g., discussions, presentations, learning logs, open-ended follow-up questions).
 - $\textbf{f.} \quad \textbf{Flexible grouping for investigations, problem-solving tasks, research, and experimentation.} \\$
 - g. Teachers who display scientists' habits of mind.
 - h. Open-ended tasks that allow students to explore and/or analyze scientific, mathematical, and technological questions.
 - i. Assessment approaches that are embedded in instruction, and that require appropriate manipulative and scientific and technological tools.
 - j. Basic skills (e.g., measuring, recording, and computing) that are integrated with analysis, synthesis, and evaluation.
 - k. The opportunity for students to present the results of their investigations to their peers for review.



Questions and Answers about Vermont's Framework

What is the purpose of these standards?

Standards raise expectations for all learners. Vermont's Framework affects virtually everyone involved in Vermont public education, from prekindergarten through grade 12.

For Students

The standards make expectations for their performance clear to all students, who now can understand what they need to learn and be able to do. The standards can lead to improved performance at all levels; they promote challenging, equitable, and rewarding learning experiences for all learners.

For Teachers

In the effort to bring about change for dramatically heightened results in learning, teachers are the most important people. The standards will guide teachers as they design curriculum, instruction, and assessment around what is important for students to learn. This alignment of curriculum, instruction, and assessment is intentional.

For Districts and Schools

School innovations and district-wide programs for learning exemplify the standards in action. For all districts and all schools, the standards provide a focus for developing new ways of organizing curriculum content, instructional delivery systems, and assessment plans.

For Parents, Community Leaders, and Business people

The standards communicate shared expectations for learning. They provide a common language for talking about learning and teaching, and they make it possible for parents, business people, and community leaders to become more effective partners in young people's education. With standards in place, everyone can know what the goals of a good education are— and how students are progressing toward those goals.

For the State

The standards provide a common reference for ensuring that all the components of Vermont's educational system work together. They make explicit what may be included in statewide assessments of student learning. They make it clear — from district to district, and from school to school — what good learning is.

Who developed these standards?

In August 1993, the State Board of Education adopted Vermont's Common Core of Learning. Distilled from the results of more than 40 community focus forums and worked on by more than 4,000 Vermonters, the Common Core set forth broad areas of knowledge and skills that all learners need to succeed in the 21st Century. It specified vital results in four categories: Communication, Reasoning and Problem Solving, Personal Development, and Social Responsibility. It connected these with three fields of knowledge — the Arts, Language, and Literature, History and Social Sciences, and Science, Mathematics, and Technology — that learners must work with, learn about, and be able to use in order to attain the vital results.

Vermont's Framework of Standards and Learning Opportunities is the work of many people — teachers, school administrators, school board members, parents and community members, health and human services staff, business and higher education representatives, consultants, the staff of the Vermont Institute for Science, Mathematics, and Technology (VISMT), and the staff of the Teaching and Learning and School Improvement teams at the Vermont Department of Education. The standards and learning opportunities contained in this draft include the work of the following groups:

- The Vermont Arts, Language, and Literature Commission (formerly the Arts and Humanities Commission)
- The Vermont History and Social Sciences Commission
- The Vermont Science, Mathematics, and Technology Commission
- The Vermont Performance Standards Task Force
- The Vermont Learning Opportunities Committee (formerly the Effective Learning Experiences Committee)
- The Vermont Framework Steering Committee
- The New Standards Project



Appendix A

Questions and Answers about Vermont's Framework (continued)

How were the Standards developed?

The process of developing standards has been one of research and collaboration; of drafting, feedback, and revision. The three commissions listed above developed the initial draft standards by focusing on the question, "What from each field of knowledge is important for students to know and be able to do in order to attain the vital results?" As they worked, the commissions used drafts of national standards for the disciplines within their fields of knowledge, along with standards documents from other states, and other reference sources from various academic and professional groups.

Next, the Framework Steering Committee unified the drafts from the three commissions into one draft framework of standards. Public meetings were held and the draft was mailed to hundreds of Vermonters for comment. It was then revised based on the feedback received: Standards were deleted, added, revised, and edited to be clearer and more concise.

The second draft was also mailed out to a large number of Vermonters, as well as to national reviewers. It was reviewed by hundreds of teachers in workshops, courses, and curriculum development sessions, and it was shared with community members and school board members in information sessions. A performance standards task force also met during 1994-1995, to determine how the standards could be more clearly articulated to show the degree or quality of performance that was to be expected of students. Meetings were also held with the Vermont State Board of Education and the VISMT Board for critique and feedback, and subsequent revision, of the standards.

Finally, meetings were convened with staff members of the New Standards Project. The mission of New Standards is to design an assessment system based on world-class standards of student performance. The system is being built around advanced forms of assessment, including portfolios and timed, on-demand performance examinations. The projects performance standards are based on continuous review of national and international standards, and they include standards and student work samples from the United States and other countries. The New Standards performance standards have been reviewed by educators and content experts in the United States and other countries. Because Vermont is a partner in the New Standards Project, we have been able to reflect the New Standards performance standards — for English language arts, science, mathematics, and applied learning — in our standards.

Where will additional evidence come from?

Evidence will continue to emerge as the framework is used by teachers and students, and additional evidence can be included in the next refinement of the framework. Student products and performances will provide benchmarks for standards at each level, PreK-4, 5-8, and 9-12.

How will the standards be used?

The standards will be used in three ways:

- 1. To provide a structure from which standards-based district, school, and classroom curriculum can be developed, organized, implemented, and assessed.
- 2. To provide the basis for the development of a comprehensive assessment system.

A comprehensive assessment system incorporates state, local, and classroom responsibility for assessment of student performance and access to learning across all three fields of knowledge, in relation to the vital results.

3. To make explicit what may be included in statewide assessments of student learning.

Statewide assessment will focus on students' use of knowledge and skills from the three fields of knowledge to attain the vital results. Statewide assessment will focus on what students know and can do, not on how students should "be." Standards presented under the following vital results are best left to local decision making with regard to assessment, and will not be part of statewide assessment:

- Reasoning and Problem Solving Vital Result: Approaches problem solving with an open mind, healthy skepticism, and persistence.
- Personal Development Vital Result: Develops a sense of unique worth and personal competence.
- Personal Development Vital Result: Develops productive and satisfying relationships with others.
- Civic/Social Responsibility Vital Result: Respects and values human diversity as part of our multi-cultural society and world.

Decisions about assessment in these four areas are best left to local communities and classroom teachers as they develop their own curriculum and assessment plans.



Questions and Answers about Vermont's Framework (continued)

What is meant by "all students"?

This framework is intended to provide a structure for curriculum-building and assessment of student learning, and to raise expectations for every student. A very small percentage of Vermont students may not meet the standards set forth in this framework because of the extreme severity of their disabilities. An example might be a high school student with a severe disability who functions at a pre-school academic level. Accommodations for such students should be specifically addressed in their Individualized Educational Programs, within the spirit and context of what these standards intend.

By all students, we mean specifically (adapted from the National Council of Teachers of Mathematics, 1989):

- Students who have been denied access in any way to educational opportunities, as well as those who have not;
- Students who are female, as well as those who are male;
- Students who are African-American, Hispanic, Asian, American Indian, or members of other minorities, as well as those who are part of the racial or ethnic majority;
- Students who are socio-economically disadvantaged, as well as those who are more advantaged; and
- Students who have not been successful in school, as well as those who have been successful.

To invite and enable many more students to reach high standards of performance, we need to make changes in our schools. These changes will be many and difficult. Making them effectively requires that communities set high standards and hold themselves accountable for firstrate educational results for all students — no exceptions, no excuses.

How will the Framework be revised and refined?

The Fall 2000 Framework of Standards and Learning Opportunities represents the revisions made since the Spring 1996 edition. The revision process included gathering information from schools, forums, written suggestions, independent reviews and public hearings. The Vermont State Board of Education has approved revisions on three occasions:

October 1998......Mathematics and Communications Standards May 1999.....History and Social Sciences Standards March 2000......Personal Development and Civic/Social Responsibility Standards

The process of revising the Framework is the responsibility of the Framework Users Group. This group includes students, teachers, administrators, and representatives from higher education, business, Dept. of Education, and the State Board of Education.

Outline of the Revision Process

- 1. Requesting party will send a written request for change to the Commissioner of Education or State Board of Education at least six months prior to the following dates: June 2001, June 2003, June 2005, June 2007, etc.
- 2. Framework User's group will be notified of all requests.
- 3. Framework User's group will send a letter to requesting party informing them of the process they will need to follow. This includes an internal and an external review.
- 4. All information from the internal and external reviews is presented to the Framework User's group and recommendations and suggestions are made. The interaction between the Framework User's group and the requesting party may require several meetings.
- 5. Proposed revisions are sent to the State Board of Education and Commissioner of Education for informational purposes. Included in this information are details about the public hearing process.
- 6. Framework User's group sets up and advertises the public hearing process following State Board Policy.
- 7. Requesting party incorporates suggestions and feedback from public hearing into proposed revisions.
- 8. Framework User's group meets with requesting party to obtain final version of proposed standards.
- 9. Framework User's group forwards proposed standards to the Commissioner of Education.
- 11. Commissioner of Education schedules consideration of proposed standards at a State Board of Education meeting.
- 12. Requesting party and a representative of Framework User's group attend State Board discussion.
- 13. State Board votes.





How do the pieces fit?

5.

Learning, Teaching, and Assessment

Teachers implement the local curriculum and assess student performance in ways that are consistent with the Vermont's Framework.

4.

Local Curriculum

In order to achieve the standards in Vermont's Framework, the local school/district establishes a K-12 curriculum and a process for student assessment. Local, state, and national influences include:

Local district- and school-level decisions by educators, students, parents, and community members.

Teacher-made learning materials and commercial materials.

Regional resources: cultural institutions, business partnerships, natural and built environments, etc. Recommendations of professional organizations, national standards, and resources from other states.

A comprehensive assessment system.

3.

Vermont's Framework

The Vermont Framework of Standards and Learning Opportunities includes:

Standards and Evidence:

Learning Opportunities:

Standards: What all students should know and be able to do.

The kinds of learning experiences that

Evidence: Statements of how the standards can be demonstrated.

all students need.

2.

Common Core of Learning

The basis of the framework is Vermont's Common Core of Learning its vital results and fields of knowledge.

The Vital Results are grouped under:

The Fields of Knowledge are:

Communication

Reasoning and Problem Solving

Arts and Humanities

Social Sciences

Personal Development Social Responsibility Science, Mathematics, and Technology

Emerging Fields of Knowledge

1.

It is the goal of the Department of Education to guide and support the educational system, with the goal that every Vermont student becomes a competent, caring, creative, productive, and responsible citizen committed to continued learning through life ...

To achieve this goal, the Department focuses on enabling students to:

- Enter school ready to learn;
- Meet or exceed rigorous academic

standards in a safe and civil

school environment;

- Acquire skills to make informed, positive choices about their health and safety;
 - Apply learning beyond high school.



BEST COPY AVAILABLE

Definitions

เนษแร		
Term	Definition	Ехатріе
Vital Results	Broad expectations of what students should know and be able to do.	Writes effectively for a variety of purposes.
Fields of Knowledge	The content areas that are combined and applied to achieve the vital results.	Arts, Language, and Literature History and Social Sciences Science, Mathematics, and Technology
Vital Result Standards	Specific statements of what ALL students should know and be able to do. These establish the degree and quality of performance that students are expected to attain within grades preK-4, 5-8, and 9-12.	Writing Dimensions Students draft, revise, edit, and critique written products so that final drafts are appropriate in terms of the following dimensions: Purpose: Intent is established and maintained within a given piece of writing. Organization: The writing demonstrates order and coherence. Details: Details contribute to development of ideas and information, evoke images, or otherwise elaborate on or clarify the content of the writing. Voice or Tone: An appropriate voice or tone is established and maintained.
Fields of Knowledge Standards	Standards that specify concepts, content, and skills within the fields of knowledge.	Historical Connections: Students identify major historical eras and analyze periods of transition in various times in their local community, in Vermont, in the United States, and in various locations world wide.
rds for what the educa	tional system should be able to do:	
Learning Opportunities	Recommended practice to support all students in attaining the standards.	Units of study that are current, coordinated within the school (e.g., across classrooms and grade levels), and coordinated beyond the school (e.g., within the supervisory union).
Essential Characteristics of Assessment	Attributes that must be present for assessment to be valid, reliable, and meaningful.	Students should have multiple opportunities to meet standards, and should be able to meet them in different ways. Assessment results must be accompanied by information about the reliability and validity of the assessment instrument.
Sources of Evidence	Instructional activity, student product/performance, and the criteria for quality that are aligned to demonstrate attainment of a standard.	Activity: An analysis of a historical event from the perspectives of various groups. Product/Performance: A written analysis Criteria: Accuracy, relevance.
Assessment Criteria	The standards-based dimension(s) used to assess one or more aspects of student work. Sources of evidence and other effective assessments align the assessment criteria with instructional goals and with the most important aspects of student work.	Standard: In written responses to literature, students show understanding of reading, connect what has been read to the broader world of ideas, concepts, and issues, and make judgments about the text. Criteria: Responses, connections, judgments.
Performance Descriptions	Brief descriptions of two or more positions along the continuum identified by the criteria.	See the descriptions of each level in <i>The Vermont High School Mathematics</i> Portfolio Scoring Guide and Benchmarks
Scoring Guide or Rubric	The procedure used to assign scores or qualitative labels to student work. Includes the complete range of performance on the assessment criteria defined above. The range may be reported as continuous or divided into levels or categories. Complete perfor-	The Vermont High School Mathematics Portfolio Scoring Guide and Benchmarks; for a copy of this scoring guide, contact: Assessment Program Vermont Department. of Education 120 State Street
	mance assessment rubrics include benchmarks (examples of student work) to illustrate each level or category defined.	Montpelier, VT 05620 (802) 828-3112 or 828-5410
Performance Standards	The derived score or combination of scores required to document attainment of the standard, based on several examples of student work. A performance standard is usually set by an expert group on the basis of instructional goals, student performance	Using the Vermont High School Mathematics Portfolio Scoring Guide, an expert group consisting of the Portfolio Design Group, other mathematics experts, and administrators will identify the score profile needed across best pieces in the mathematics portfolio to provide evidence that standard 2.4 has been demonstrated.

basis of instructional goals, student performance

data, knowledge of what students are capable of doing, and the intended use of the results.



has been demonstrated.

Appendix D

Resources Used to Inform the Development of the Framework

Hirsch, E.D. The Core Knowledge Series. New York, N.Y.: Delta Publishing, 1994.

Kendall, John S. and R.J. Marzano. The Systematic Identification and Articulation of Content Standards and Benchmarks. Auro, Co.: Mid-Continent Regional Educational Laboratory, 1994.

New Standards Project. Performance Standards Draft 5.1. Pittsburgh, PA: 1995.

Vermont Institute for Science, Mathematics, and Technology and the Vermont Association for Supervision and Curriculum Development. Working Papers: Rethinking Vermont Schools. 1994.

Additional Resources Used by the Arts and Humanities Commission

California. "Toward Assessment Project."

California State Department of Education. English Language Arts Framework. Sacramento: California State Department of Education, 1987.

Center for the Study of Reading at the University of Illinois, the International Reading Association, and the National Council of Teachers of English. Standards for the English Language Arts. Draft. 1994.

Clark, G., M. D. Day and W. D. Greer, "Discipline-Based Art Education: Becoming Students of Art." *Journal of Aesthetic* Education 21.2 (Summer 1987).

Commission on Maine's Common Core of Learning. *Maine's Common Core of Learning*.

Connecticut State Board of Education.

Connecticut's Common Core of Learning.
1987.

Consortium of National Arts Education Associations. *National Standards for Arts Education*. Reston, Va.: Consortium of National Arts Education Associations, 1994.

Council of Chief State School Officers. Arts Education Assessment Symposium. Washington, D.C.: National Endowment for the Arts, 1991.

East Irondequit Central School District and Eastman Kodak Company. *Journey to Success:* Characteristics of Tomorrow's Workforce. 1993.

Eisner, Elliot. "The Misunderstood Role of the Arts in Human Development." *Phi Delta Kappan* 73,8 (April 1992): 591-595.

. "What Really Counts in Schools." Educational Leadership (February 1991).

Florida Commission on Education Reform and Accountability. "Blueprint 2000: Initial Recommendations for a System of School Improvement and Accountability." Draft. 1992.

Fowler, Charles and Bernard J. McMullan. Understanding How the Arts Contribute to Excellent Education. Washington, D.C.: National Endowment for the Arts, 1991.

Gardner, Howard. "Alternatives to Standardized Testing." *The Harvard Education Letter* 4,5 (1988): 5-6.

Hanna, Judith Lynn. "Connections: Arts, Academics, and Productive Citizens." *Phi Delta Kappan* 73,8 (April 1992): 591-595.

Harvard Project Zero. Arts PROPEL. An initiative in the Pittsburgh public schools.

Kentucky Council on School Performance Standards. *Kentucky's Learning Goals and* Valued Outcomes. 1991.

Marzano, R. *Dimensions of Learning*. Association for Supervision and Curriculum Development, Alexandria, Va.: 1993.

Michigan State Board of Education. Model Core Curriculum Outcomes: Language Arts, World Studies, Arts Education, Aesthetic and Cultural Awareness. 1991.

Minnesota Department of Education. Division of Learning and Instructional Services. "Toward Outcome-Based Graduation Standards." Draft. 1991.

National Assessment Governing Board. Reading Framework for the 1992 National Assessment of Educational Progress. Washington, D.C.: National Assessment Governing Board, 1992.

Arts Education Assessment and Exercise Specifications. Prepublication edition. Washington, D.C.: National Assessment Governing Board, 1994.

New York. Interim Report of the Curriculum and Assessment Committee for Arts and Humanities. 1993.

New York State Department of Education. English Language Arts Syllabus K-12: A Publication for Curriculum Developers. 1988.

Ontario Ministry of Education and Training. The Common Curriculum: Grades 1-9. 1993.

Palinscar, A. S. and A. Brown. "Instruction for Self-Regulated Reading." *Toward the Thinking Curriculum: Current Cognitive Research.* Alexandria, Va.: Association for Supervision and Curriculum Development, 1989.

Pearson, P. D. "Standards for the English Language Arts: A Policy Perspective." *Journal* of Reading Behavior 25.4 (1993).

South Burlington (Vt.) School District. K-12 English Language Arts Curriculum Guide. 1990.

Stiggins, Richard. "Assessment Literacy." Phi Delta Kappan (March 1991).

Sykes, Gary. "Inspired Teaching: The Missing Element in 'Effective Schools." Educational Administration Quarterly 24,4 (1988): 461-469.

Vermont Department of Education. Analytic Assessment Guide for Writing. Montpelier: Vermont Department of Education, 1994.

Hopes and Concerns for Arts Assessment. Montpelier: Vermont Department of Education, 1992.

English Language Arts Framework. Montpelier: Vermont Department of Education, 1985.

Washington Central (Vt.) Supervisory Union. Language Arts Curriculum. 1992.

Wiggins, Grant. "The Futility of Trying to Teach Everything of Importance." Educational Leadership 47,3 (1989): 44-47 and 56-59.

"Teaching to the (Authentic) Test." Educational Leadership 46,7 (1989): 41-46.

Wisconsin Department of Public Instruction. Wisconsin Guide to Curriculum Development in Reading, 1987.

Wolf, Dennie Palmer. "Portfolio Assessment: Sampling Student Work." *Educational Leadership* 46,7 (1989).

"Opening Up Assessment." Educational Leadership (December 1987/January 1988).

Wolf, Dennie Palmer, and Nancy Pistone.

Taking Full Measure: Rethinking Assessment
Through the Arts. New York: The College
Board 1991.

Additional Resources Used by the History and Social Sciences Commission

Alabama Department of Education. Curriculum Development Section. *Alabama* Course of Study: Social Studies. Montgomery: Alabama Department of Education, 1992.

Boehm, Richard G., and James F. Pertersen. "An Elaboration of the Fundamental Themes in Geography." *Social Education*, April/May 1994, 211-218.

Bradley Commission on History in Schools. Building A History Curriculum: Guidelines for Teaching History in Schools. Washington, D.C.: Educational Excellence Network, 1988.

California State Department of Education. History-Social Science Curriculum Framework and Criteria Committee. *History-Social Science Framework for California Public Schools.* Sacramento: California State Department of Education, 1988.

Center for Civic Education. National Standards for Civics and Government. Calabasas, Cal.: Center for Civic Education, 1993.

Cohen, Cheryl B. "Teaching About Ethnic Diversity." *ERIC Digest* 32. Bloomington, Ind.: Clearinghouse for Social Science Education, August 1986.



Resources Used to Inform the Development of the Framework (continued)

Crabtree, Charlotte. *National History*Standards Project. Los Angeles, California:
National Center for History in the Schools,
October 1994.

Crabtree, Charlotte. National History Standards Project: Illustrative Content Standards for World History. Los Angeles: National Center for History in the Schools, 1993

Drake, Susan M. Planning Integrated Curriculum: The Call to Adventure. Alexandria, Va.: Association for Supervision and Curriculum Development, 1993.

Florida Commission on Social Studies Education. *Connections, Challenges, Choices.* Tallahassee: Florida Department of State, 1991.

Gagnon, Paul. "A Look at the New California Framework: Turning Point for Social Studies Reform?" American Educator, Fall 1988, 36-48

Gagnon, Paul. "Why Study History?" Atlantic Monthly, November 1988, 43-66.

Geography Education Standards Project. Geography for Life: National Geography Standards. Washington, D.C.: National Council for Geographic Education, 1994.

Gomez, Rey A. "Teaching with a Multi-cultural Perspective." *ERIC Digest*. Urbana, III.: Clearinghouse on Elementary and Early Childhood Education, n.d.

Heath, Phillip A. "Science/Technology/Society in the Social Studies." *ERIC Digest*. Bloomington, Ind.: Clearinghouse for Social Science Education, September 1988.

Jewett, Jan. "Aggression and Cooperation: Helping Young Children Develop Constructive Strategies." *ERIC Digest*. Urbana, III.: Clearinghouse on Elementary and Early Childhood Education, n.d.

Kirby, Kathleen. "Community Service and Civic Education." *ERIC Digest*. Bloomington, Ind.: Clearinghouse for Social Science Education, October 1989.

McLaren, Peter. Multiculturalism and Moral Panic. Keynote address at the annual meeting of the Comparative and International Education Society. San Diego, March 1994.

National Council for the Social Studies. Curriculum Standards for the Social Studies. Washington, D.C.: National Council for the Social Studies. 1994.

Ohio Department of Education. Division of Curriculum, Instruction, and Professional Development. *Model Competency-Based Social Studies Program*. Columbus: Ohio Department of Education, 1993.

Patrick, John J. "Teaching the Responsibilities of Citizenship." *ERIC Digest*. Bloomington, Ind.: Clearinghouse for Social Science Education, April 1991.

Peterson, James, et. al. "Guidelines for Geographic Education: A Ten-Year Retrospective." *Social Education*, April/May 1994, 206-210.

Ravitch, Diane. "Multiculturalism, E Pluribus Plures." *American Scholar* 59,3 (1990): 337-354

Schug, Mark C., and Richard D. Western. "Using Economic Reasoning to Improve the Teaching of U.S. History." *Social Education* 58,1 (January 1994): 8-9.

Taskforce on Standards for Teaching and Learning in the Social Studies. A Vision of Powerful Teaching and Learning in the Social Studies: Building Social Understanding and Civic Efficacy. Washington, D.C.: National Council for the Social Studies, 1992.

Wentworth, Donald R., and Mark C. Schug. "How to Use an Economic Mystery in Your History Course." *Social Education* 58,1 (January 1994): 10-12.

Woyach, Robert B. "Leadership in Civic Education." *ERIC Digest*. Bloomington, Ind.: Clearinghouse for Social Science Education, September 1992.

Additional Resources Used by the Science, Mathematics, and Technology Commission

American Association for the Advancement of Science: Project 2061. *Benchmarks for Science Literacy*. New York: Oxford University Press. 1993.

Boyer, Ernest, et. al. Technology Education: A Perspective on Implementation. Reston, Va.: International Technology Education Association, 1985.

Curry, B. & T., and T. Temple. *Using Curriculum Frameworks for Systemic Reform.*Alexandria, Va.: Association for Supervision and Curriculum Development, 1992.

Drake, Susan M. Planning Integrated Curriculum: The Call To Adventure. Alexandria, Va.: Association for Supervision and Curriculum Development, 1993.

Hazen, R.M., and J. Trefil. Science Matters. New York: Doubleday Anchor Books, 1991.

National Center for Improving Science Education. *Building Scientific Literacy: A Blueprint for Science in the Middle Years*. Andover, Mass.: The Network, 1992.

Developing and Supporting Teachers for Science Education in the Middle Years. Andover, Mass.: The Network, 1990.

Developing and Supporting Teachers for Elementary School Science Education. Andover, Mass.: The Network, 1989.

Developing and Supporting Teachers for Science Education in the Middle Years. Andover, Mass. and Colorado Springs, Col.: The Network and BSCS, 1990. The High Stakes of High School Science. Andover, Mass. and Colorado Spring, Colo.: The Network and BSCS.

Science and Technology Education for the Elementary Years: Frameworks for Curriculum and Instruction. Andover, Mass. The Network, 1989

National Council of Teachers of Mathematics. Curriculum and Evaluation Standards for School Mathematics. Reston, Va.: National Council of Teachers of Mathematics, 1989.

National Research Council. *National Science Education Standards: An Enhanced Sampler*. 1993.

National Science Education Standards: Discussion Summary. 1994.

National Science Education Standards: July '93 Progress Report, 1993.

National Science Teachers Association. Scope, Sequence, and Coordination of Secondary School Science: The Content Core. Washington, D.C.: National Science Teachers Association, 1992.

New York State Education Department. Curriculum, Instruction and Assessment Framework for Mathematics, Science and Technology. Albany, N.Y.: New York State Education Department., 1994.

Ontario Ministry of Education and Training. The Common Curriculum, Grades 1-9. 1993.

Rutherford, F. J. and A. Ahlgren. *Science for All Americans*. New York: Oxford University Press, 1990.

Savage, Ernest, and Leonard Sterry. A Conceptual Framework for Technology Education. Reston, Va.: International Technology Education Association, 1990.

Statewide Systemic Initiative Technical Assistance Project. *Standards and Frameworks*. Newton, Mass.: Education Development Center, 1992.

Technology Education Association of Maine, Bureau of Vocational Education; and Department of Technology, University of Southern Maine. The Curriculum Guide for Technology Education in Maine. 1990.

U.S. Department of Labor. Teaching the SCANS Competencies. Washington, D.C.: U.S. Government Printing Office, 1993.

Vermont Department of Education. The Vermont Technology Education Program Guide. Montpelier, Vt.: Vermont Department. of Education, 1990.

The Vermont Technology Education Implementation Guide. Montpelier, Vt.: Vermont Department. of Education, 1990.

Vermont State Technology Council. Information Technology and Vermont Education Goals. 1990.



Appendix D

Resources Used to Inform the Development of the Framework (continued)

Additional Resources Used to Inform the Development of the Learning Opportunities

Adams, M.J. Beginning to Read: Thinking and Learning About Print. Summary prepared by the Center for the Study of Reading, The Reading Research and Education Center, University of Illinois at Urbana-Champaign, 1990

Anderson, R., E.H. Hiebert, J.A. Scott, and I.A.G. Wilkinson. *Becoming a Nation of Readers: The Report of the Commission on Reading.* Washington, D.C.: The National Academy of Education, 1985.

Association for Supervision and Curriculum Development. "Connecting with the Community and the World of Work." *Educational Leadership.* Vol. 52, **No.** 8, May 1995.

"Strengthening Student Engagement." Educational Leadership. Vol. 53, Nov. 1., September 1995.

Brooks and Brooks. The Case for Constructivist Classrooms. Alexandria, Va.: ASCD, 1993.

Calkens, L. The Art of Teaching Writing. Portsmouth, N.H.: Heinemann.

Cohen, David K., Milbrey W. McLaughlin, and Joan E. Talbert. Teaching for Understanding: Challenges for Policy and Practice.

Developmentally Appropriate Practice in Early Childhood Programs. National Association for the Education of Young Children, 1987.

Dewey, John. *Experience and Education*. New York: Collier Books.

Everybody Counts: To the Nation on the Future of Mathematics Education. Washington, D.C.: National Academy Press, 1989.

Fullan, Michael G. and Suzanne Steigelbauer, The New Meaning of Educational Change.

Getting Schools Ready for Children. Southern Region Education Board.

"Instruction Conversations." *ERIC Digest.* Washington, D.C.: Clearinghouse on Languages and Linguistics. 1992.

International Reading Association and National Council of Teachers of English. Standards for the Assessment of Reading and Writing. Newark, Del.: 1994.

Interstate Consortium of Teacher Standards and Assessment. *Beginning Teacher Competencies: A State Model.* Washington, D.C.: CCSSO, 1993.

Issues of Curriculum Reform in Sciences, Mathematics, and Higher Order Thinking Across Disciplines. Washington, D.C.: U.S. Govt. Printing Office, 1994.

Jacobs, Heidi., ed. *Interdisciplinary Curriculum: Design and Implementation*. Alexandria, Va.: ASCD.

Jones, Beau Fly, G. Valdex, J. Nowakowski, and C. Rasmussen. *Plugging In: Choosing* and Using Educational Technology. North Central Regional Education Lab.

Massachusetts Common Core: English Language Arts Framework. Massachusetts Department of Education, 1995 draft.

Math Sciences Education Board, National Research Council. *Reshaping School Mathematics*. Washington, D.C.: National Academy Press, 1988.

National Council of Teachers of Mathematics. Curriculum and Evaluation Standards for School Mathematics. Reston, Va.: National Council of Teachers of Mathematics.

National Education Commission on Time and Learning. *Prisoners of Time*. Washington, D.C.: U.S. Government Printing Office.

National Health Education Standards. Joint Committee on National Health Education Standards, 1995.

National Standards in Foreign Language Education. Yonkers, N.H.: 1995.

Paul, Richard. Critical Thinking.

Rediscovering Social Studies: The Practice of Creating. Massachusetts Department. of Education, 1995 draft.

Resnick, Lauren and Leopold Klopfer, eds. Toward the Thinking Curriculum: Current Cognitive Research. ASCD, 1989.

Saphier, Jon and Robert Gower. The Skillful Teacher: Research for Better Teaching. 1979.

Vandegrift, Judith A. and Andrea L. Green. "Rethinking Parent Involvement." Educational Leadership, 52(8).





U.S. Department of Education



Office of Educational Research and Improvement (OERI)

National Library of Education (NLE)

Educational Resources Information Center (ERIC)

NOTICE

Reproduction Basis

