Principled Assessment Strategy Design for Online Courses and Programs

Janet McCracken, Sunah Cho, Afsaneh Sharif, Brian Wilson and Jeff Miller The University of British Columbia, Vancouver, Canada

janet.mccracken@ubc.ca sunah.cho@ubc.ca afsaneh.sharif@ubc.ca brian.wilson.ctlt@ubc.ca jeff.miller@ubc.ca

Abstract: As the demand for online learning environments grow in higher education, so does the need for systematic application of learning and educational theory to the design, development and delivery of assessment strategies within these environments. However, there is little guidance in the form of principled design frameworks that can assist the design practitioner in the development of online assessment strategies. From four cases, we have identified six design principles that represent the collective experience of our team of design practitioners in creating assessment strategies for online teaching and learning environments; (a) technology affordances, (b) alignment of objectives with assessment, (c) discipline-specific practices and approaches, (d) meaningful and timely feedback, (e) authenticity and transferability and (f) transparency of assessment criteria. We present in-situ qualitative case studies that articulate how these principles have informed our design practice in online assessment strategy development.

Keywords: online assessment, distance learning, design principles, assessment design, case studies

1. Introduction

Designing an assessment strategy requires an understanding of the differences in the ways that teachers and learners think about the sequence of events that occur in an online course. To the teacher, assessment is at the end of the teaching-learning sequence of events, but to the student it is at the beginning (Biggs, 2003). We believe that it is good design practice to articulate assessments as early as possible in the design process so that the development of objectives, learning activities and media resources are more clearly aligned with the outcomes that instructors are striving to achieve. We also believe that the articulation of assessment strategies in a clear and definitive manner serves to align the teaching activities of the teacher and the learning activities of the learner towards the same goal.

The creation and delivery support of online assessments present particular challenges and opportunities as will be addressed within each of the cases. In addition to general best practices concerned with creating representative and valid assessments and rubrics, online assessment design requires knowledge of the technical environments and the features they each offer to the designer and instructor, as well as the ability to create a reasonably sustainable assessment that the instructor, who may have limited technical expertise can manage. For example, managing grading for online group assessments requires the development of specialized rubrics and reporting that most instructors may find daunting without the help of a designer who understands the technical side of the rubrics.

While there are a number frameworks that address online assessment of online discussions (Anderson. T., 2004; Levine, S. 2002), it is hard to find more generic frameworks that can guide online assessment strategy development. Therefore, we have identified the following design principles that represent the collective experience of our team of design practitioners; a) technology affordances, b) alignment of objectives with assessment, c) discipline-specific practices and approaches, d) meaningful and timely feedback, e) authenticity and transferability and f) transparency of assessment criteria. We briefly discuss each of these principles here followed by the presentation of four cases in assessment strategy design.

ISSN 1479-4403 107 ©Academic Publishing International Ltd Reference this paper as: McCracken J, Cho, S, Sharif, A, Wilson, B, and Miller, J. "Principled Assessment Strategy Design for Online Courses and Programs" *The Electronic Journal of e-Learning* Volume 10 Issue 1 2012, (pp107-119), available online at www.ejel.org <u>Technology affordances</u>: This principle is concerned with mapping technology to the kinds of interactions that lead to learning. In assessment strategy design, this mapping requires selecting tools and technologies that can support both formative and summative strategies. For example, if students are asked to engage in asynchronous discussions, we need to decide; a) is this discussion going to be assessed, b) how will this discussion be assessed, c) what form will the assessment take and d) how will the results of the assessment be communicated to the student. Technologies can support these different kinds of assessment requirements in different ways. Ultimately the creation of the assessment strategy must incorporate the affordance of the technologies that are selected to support the teacher and the student. In each of our cases, there is a rationale for the selection tools, technologies and approaches that are best suited to the particular learning goals and contexts for each case.

<u>Alignment of objectives, instructional methods and assessments</u>: Biggs (2003) contends that we need to assess actual learning outcomes to see how well they match intended learning outcomes. However, there is more to this principle than to merely check off which assessments match which objective. The method of assessing the student based on the way in which the student is taught is also part of the alignment principle, alluded to above in the discussion of technology affordances. For example, if a series of case studies are used to teach students how to carry out an analysis, the assessment form should be aligned to this method. So we go beyond the matching of objectives to the alignment of intended goals, instructional methods and assessment methods. In our cases, the intended learning goals are pursued and integrated throughout timely and sufficient formative and summative assessments.

Discipline-specific practices and approaches: As designers who work collaboratively with faculty members in the design and development of assessments, we are keenly aware of the particular strategies that disciplines and fields use to assess student learning. While most of the research literature on distance and online learning has been concerned with discovering general principles and practices that may be applied across disciplines and contexts, we draw from work that focuses on discipline specific issues in teaching and learning to inform our design strategies. We concur with Donald (2002) who suggests that in order to improve teaching and learning we must acquire a deep understanding of the contexts and constraints which students encounter in different disciplines. Research on student learning in the disciplines has provided highly compelling evidence that understanding of the experience of the learner in relation to the content they are attempting to learn provides potential for designing powerfully transformative learning activities (Ramsden, 1992; Gibbs, 1992; Biggs, 1999; Bowden & Marton, 1998). Therefore, this design principle promotes the idea that designers must be concerned with creating assessments that are aligned to the particular nature of the difficulties that students encounter in their understanding of the principles and concepts associated with disciplinary practices and approaches.

<u>Meaningful and timely feedback:</u> Our assessment strategy design must be concerned with how data on student understanding is to be collected, analysed and reported in ways that may be quite difficult to accomplish in face-to-face environments. For example, online tests and quizzes can provide immediate feedback to students – particularly important for formative assessment. However, the most effective type of feedback for improving learning is specific to the individual student, and there is no getting around the fact that this type of specific, timely and meaningful feedback is labour-intensive. However, technology can help to reduce some of the time involved in creating and communicating feedback. For example, audio recording can accompany written comments. Laurillard (2002) proposes that not only is feedback essential to the student to help them make sense of the material they are attempting to learn, but that the instructor must deeply engage in understanding the nature of the difficulties that students are revealing in their assessments in order to make adjustments to the way that the material is presented Technology can support multiple modes of communication including any combination of student-student, student-faculty, faculty-student, faculty-faculty, studentothers, others-students, etc, providing more options for ways in which feedback may be accomplished (Gayton &McEwan, 2007).

<u>Authenticity and transferability</u>: Much of the literature about authentic assessment focuses on assessing students in real-world contexts (Brown et al., 1989). According to Herrington, Oliver and Reeves (2003), there are a number of technology affordances that can be employed to support authenticity. For example, an online course of study can incorporate a metaphor based on a realistic and authentic context to preserve the complexity of the real-life setting. Students accessing the site

can move freely around the resources as required, rather than in a linear manner through modules or sections of text in a set sequence. Problems presented to students can use the full capacities of the technology to present situations and scenarios in video clips, text links and images to give meaning and purpose to the students' endeavors, and to provide motivation to complete the task. Technology can provide collaboration tools that may mimic more real-world interactions that occur in workplaces. In a similar way, the ability for students to transfer their knowledge from formal educational settings to either professional work settings or other formal settings is a complex issue. Therefore, any intended assessment should promote application of the knowledge into real world issues.

<u>Transparency of assessment criteria</u>: Literature on assessment argues strongly that providing students with a well articulated assessment strategy as well as the criteria by which they will be assessed helps to orient them to the amount of time and effort that will be required of them to complete the requirements of the course (Brown & Glasner, 1999: Gibbs & Rowntree, 1999; Thorpe, 2000). The use of online forms for sharing grading rubrics for assignments of all types is highly valued by students. The transparent assessment criteria and procedures will help students understand the expectations of the instructor and the course from the beginning. Also they will help students check in with their learning progress during the course.

The process of teaching a course and the process of designing a course in online environments both represent a complex planning enterprise consisting of decisions framed within a set of constraints and opportunities. While we consider teaching as a specialized form of design (Wiggins & McTighe, 2005), the design professional who plans for a future implemented course works with simultaneous abstracted attention to multiple constructs; the structure of the content, the needs of the instructional team to create conceptually sound and interesting materials that will convey the stated goals of the course, and a keen awareness of the ways in which students will interpret and understand the material and forms of interaction created within the course. Bowden and Marton (1998) refer to this as having the ability to be focally aware of certain things in the foreground at the same time as being aware of more peripheral things, with the focal awareness changing over time depending on time and circumstances. This is a very good image of how we work in our design practice and while we limit the scope of our paper to a discussion of our approach to assessment strategies within this complex environment, it is within this larger context that we practice as designers.

We present four cases from our design practice, and end with a reflection of how our assessment strategy design is informed by identifying principles and by the experience of instructors and students, and design practitioners in situ.

2. Case presentations

We present four cases as exemplars of design practice in online assessment strategy development, each of which has been developed by an Instructional Designer in cooperation with a faculty member at the University of British Columbia as part of a program or course design initiative. Each of these cases represents the outcome of collaborative work between instructional designers and course authors over several years through a process of continuous refinement based on the experience of the online instructors and students. In all cases, the course authors and instructors were highly engaged in the development of the strategies and instruments represented here.

Case 1: Professionalism and Peer Assessment

The UBC Dental Hygiene Undergraduate Degree Program places high value on students developing the skills necessary to be practicing professionals during their course of study, using peer assessment as one means of assessing whether or not the core competencies of professionalism, critical thinking, collaboration and communication have been achieved. These competencies are among those that have been identified as essential abilities for health care professionals for the 21st century and apply to all courses within the program (Dental Hygiene Educators Canada, 2008; Verma S., Paterson M., Medves J., 2006; World Health Organization, 2007).

Rationale. A primary consideration in choosing to implement a peer assessment model is to support the learner in the development of their role as a health care professional and, in particular, in developing decision-making abilities which include taking responsibility for one's own learning, making constructive contributions to the learning of others, and reflecting on self- and peer-performance. Another key objective is to support student participation in the decision-making process, which includes focusing on initiating decisions and providing meaningful feedback to colleagues about their professional decisions. In this way, peer assessment forms a foundational role in the overall assessment strategy of the program and provides a vital means for students to demonstrate their acquisition of the skills commensurate with a professional dental hygienist.

The need for peer assessment arose in part due to the demands and constraints of group and collaborative work required in the Dental Hygiene courses. As such, assessing a student's ability not only to learn the course content but also the ability to function within a professional setting became a key consideration. Peer assessment was designed to help students refine their conflict resolution skills and their ability to develop a respectful team environment. In order to do this we designed a rubric for assessing these skills according to clear and explicit criteria readily available to the students. Such transparency in assessment criteria not only makes it easier for students to understand what constitutes good work and what is necessary to achieve program benchmarks, but also helps students to undertake a process of reflective practice, including the unanticipated and often unknown path that learning often takes. This in turn helps close the gap between current and desired competencies, especially in a professional setting. (McNamara & Brown, 2009; Boud & Falchikov 2006).

Assessment Strategies. In all 3 and 6 credit courses, students are expected to both self and peer assess, in addition to being assessed for professionalism by the instructor. Each term, students are organized into teams of between 4 and 6 members and are responsible for providing peer assessment for each team member. Peer assessment constitutes 20% of the final grade, half of which is determined by the instructor. Students are required to achieve a peer assessment minimum of 60% to be considered successful.

Students are assessed on a 5 point scale in the areas of: participating in group discussions, helping to keep the group focused on tasks, contribution of useful ideas; quality of work, quantity of work, and general conduct. The same rubric is used for all three assessments: self, peer and instructor (http://www.oltubc.com/courses/dhyg/ipeer/ProfessionalismRubric.pdf). Students are provided with extensive descriptors of the criteria needed for assessment of the criteria needed for assessment at the start of term and these descriptors are woven throughout the course narrative during group and individual activities.

The professionalism grade not only assesses the learner's contributions to the class discussions, but also applies to the group work. Providing thoughtful feedback to their colleagues and reflecting on their own professional competence enables learners to develop their ability to take responsibility for their learning, in addition to contributing to the learning of others. However, as the peer assessment is a summative, high stakes form of assessment, it is critical that students feel that the grades and comments assigned are an honest reflection of the work performed. Therefore, peer assessments remain anonymous to the students, but not the instructors, who are able to access the grades assigned and any comments made by the students.

The Dental Hygiene Program is delivered primarily through WebCT Vista, so it is important that we create a smooth, reliable and low-maintenance integration of the peer assessment framework within the LMS that takes into account user support requirements, institutional resources and course sustainability. In consultation with Faculty, it was decided that combining the native grading form tool in WebCT Vista with the discussion board would provide the most cost-effective option while offering the necessary functionality. This approach provides a low-threshold solution that does not require extensive faculty or student training prior to implementation and does not require the integration or development of an external application within the WebCT Vista environment. It also provides the students with easy, integrated access to the grading rubric throughout the course for reference and the only setup required on the part of the instructor is the creation of a new discussion thread that is dedicated to self and peer assessment for each student in a group. The result, from a design perspective, is a clear and effective workflow that is easily implemented and maintained.

Lessons Learned. One of the drawbacks of this implementation is that the statistical treatment of peer review data is limited. Attaching a grading form to a discussion post in WebCT Vista does not allow for easy statistical review by the instructor, which means instructors must manually calculate, or employ other tools, should they wish to analyze the results further or compare the results to previous course offerings. This can be both time consuming and frustrating for the instructor. In addition, although an

aggregate of responses is readily provided, individual student responses must be viewed by clicking an 'Expand/Collapse' button beside each student's name. While not overly onerous, this small task can make the process seem tedious when working with a large cohort. Figure 1 shows a completed peer assessment.

Objective/Criteria	Performance Indicators			
	Extensive Indicators of Criteria 5/5	Substantive Indicators of Criteria 4/5	Solid Indicators of Criteria 3/5	Criteria not met 2/5 or 1/5 depending on degree to which criteria demonstrated
Participated in group discussions	67% (4)	33% (2)	0% (0)	0% (0)
Helped keep group focused on tasks	50% (3)	50% (3)	0% (0)	0% (0)
Contributed useful ideas	33% 2 (2)	67% (4)	0% (0)	0% (0)
Quality of work	83% (5)	17% (1)	0% (0)	0% (0)
Quantity of work	83% (5)	17% (1)	0% (0)	0% (0)
General conduct	83% (5)	17% (1)	0% (0)	0% (0)

Reviewers

(Click the reviewer's name to view the individual evaluations.)

Brockton Oval

Figure 1: Completed peer assessment

Students initially require detailed instructions on the use of grading forms, without which they may provide their peer assessment by simply replying to the initial message from the instructor, thereby making their comments public and personally identifiable. However, once students are made aware of how grading forms work, they find them easy to use. After the first implementation it was noted that further faculty training would be required for them to be responsible for the management of the framework, including setup each term. In response to this, a screencast was developed and made available to all instructors. Once such training resources were made available, instructors have found implementation reasonably easy and effective.

Case 2: Virtual Patients: Assessment and Treatment Planning for Advanced Periodontal Diseases

Educators and designers in health professions regularly employ virtual patients in different forms to respond to students needs for real patient encounters and opportunities to practice in safe, accessible and responsive environments (Ellaway, R., Poulton, T., Fors, U., McGee, JB. & Albright, S., 2008). The Assessment and Treatment Planning for Advanced Periodontal Diseases course has been using virtual patient cases as a form of assessment for the last few years. It is a fourth year course with approximately 20 students in each term that is primarily for dental hygiene degree students and builds upon basic knowledge acquired from diploma dental hygiene education and dental hygiene practice. Using virtual patient cases, students learn to assess each patient's specific needs, develop a periodontal diagnosis, develop a comprehensive dental hygiene care plan based on current and reliable evidence, and evaluate the effectiveness of their dental hygiene care with follow-up strategies in a team environment.

Rationale. Assessment is one of the key components of the educational experience in the dental curriculum as the results of assessment can be used to evaluate students' readiness to enter their fields as entry-level practitioners. Assessment in the dental curriculum requires higher order thinking skills (i.e. analysis, evaluation, etc.) as well as effective communication skills, procedural skills, problem-solving and critical thinking skills. To facilitate transfer of learning from formal education to

practitioner contexts in health professions, it is imperative that assessment is designed to mimic authentic environments (Huwendiek, S., Reichert, F. Bosse, HM., et al, 2009).

Assessment Strategies. The course development team incorporated a number of instructional strategies (Huwendiek, S., Reichert, F. Bosse, HM., et al, 2009) when designing the virtual patients cases. Cases are designed to predict the learner's performance outside of the instructional environment and in a "real" situation; cases unfold in a series of stages over 2 or 3 weeks to provide a record/baseline of performance over time, and multiple types of assessments within a case are provided to address learning style differences and enhance motivation. Learners are encouraged to work interactively and collaboratively with peers in a small team and later with the whole class. The small team format helps learners to master the skills necessary to assess, diagnose, plan, implement, and evaluate (ADPIE) (2004) a case study. Students' professionalism is also assessed through the content of discussion, participation and contribution to the groups and by self and peer assessment forms (see previous case study in this paper for a discussion of the peer assessment strategy).

The course makes ample use of grading rubrics; these rubrics match expectations for particular aspects of the assignment to grade ranges. Comments on submitted work will reflect performance according the expectation laid out in rubrics. The instructor will provide feedback in timely manner. For virtual patient cases, detailed rubrics were developed for grading case reports and professionalism. Figure 2, shows the grading rubric for case reports.

Grade Range	Indicators		
Extensive Indicators of Criteria 90% plus	 Identified the overt problem(s) as well as potential problems not readily appare the case Provides creative, innovative, novel recommendations/solutions to the problem Provides highly individualized solutions to the problem(s) 		
	 search of the evidence is broad in scope and depth Provides a critical analysis of evidence with the best information synthesized into the report Recommendations/solutions are supported with extensive, relevant, and credible resources 		
Substantive Indicators of Criteria	 Identified the main problem and all secondary problems Recommendations/solutions are comprehensive and case-specific 		
80 to 89%	 Indications that search for evidence was comprehensive Evidence was analyzed and the best information was incorporated into the report Recommendations are supported with comprehensive, relevant, and credible resources 		
Solid Indicators of Criteria 70 - 79%	 Identifies the main problem and a few secondary problems Recommendations/solutions are individualized; within the realm of solutions that a dental hygienist would be expected to think of for the problem Search for evidence was relevant and focused 		
	 Evidence was analyzed, summarized and the appropriate information integrated into the report Recommendations are supported with relevant, diverse, and credible resources 		
Criteria Met	 Identifies the main problem Provided basic recommendations/solutions that are applicable to every case, but a not individualized for this particular case 		
60-69%	 Indications that a basic search for evidence was conducted Evidence was summarized and integrated into the report Recommendations are generally supported with evidence 		
Criteria not met	 Did not identify the problem(s) Recommendations are vague, confusing and/or irrelevant to the case 		
< 60%	 Search for evidence appears cursory or superficial Evidence was not analyzed to determine its strengths and weaknesses Little evidence that recommendations grounded in credible resources 		

Figure 2: Virtual patient case rubric

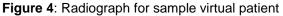
Initially, learners work through a sample case together to become familiar with the case study approach and what is expected of them (there is no grade attached to the sample case). The instructor works closely with learners through sample case using different technologies such as Wimba and takes an active role communicating with learners using Mail, Chat and Discussion forums in WebCT Vista. The instructor also provides clear guidelines and tips about expectations concerning participation, interaction, and the assignment and provides feedback and support in a timely manner to ensure learning and understanding.

As shown in Figure 3, each case is divided into different rounds, and each round is divided into Disclosure and Tasks sections. In the Round 1 Disclosure, the students receive information about patient's medical history, dental history (including Odontogram and radiographs, see Figures 3 and 4), oral health care routine and oral self-image. In Round 1 Tasks, students are asked to work with their team members to answer different questions, to apply the skills obtained from the previous blocks and identify their client's risk factors for periodontal disease within their teams. Then they move on to the analysis of their client's clinical and radiographic findings with their team and continue their teamwork to arrive at an evidence-based dental hygiene diagnosis and dental hygiene care for their patient. At the conclusion of the case, students are asked to develop a further plan of action for their client's continuing care. The same format is used for Round 2. The subsequent second case study is more complicated than the first to provide learners with additional challenges.

Assessment and Treatment Planning for Advanced Periodontal Diseases				
Cases - Sample Case—Linda - Round 1				
Round 1 Disclosure ≚				
Round 1 Tasks ¥				
Round I Sample Responses ≚				

Figure 3: Sample virtual patient case





Lessons Learned. While designing a virtual patient case can be complicated and costly, designers with limited budget and resources can still develop good cases using simple text and images. What is important is to make the cases as interactive as possible, and to create relevant questions and explanations tailored to the clinical reasoning process. The instructor uses Virtual Patient in the course to enhance the learning experience and to aid in the transition from simulation to practice. As the cases are "real" patient cases, they give learners opportunities to see exactly how the new clinician will encounter the condition in practice. In response to the question "if you had more budget and time, how you would have developed the cases?" the instructor replied, "More interactive, for example, we would have a virtual patient in the chair' and would have a 'real' scenario and see how the students ask questions to achieve an assessment. Instead of the information given to them, they would have to ask questions to achieve more information. This approach encourages higher level thinking processes in contrast to only identifying a 'diagnosis'. It is more valuable for a student to be

encouraged to solve problems with a systematic methodology that can be applied in any situation than to support only the development of a single diagnosis. Students find the cases challenging and thought provoking, as they have never seen such advanced conditions, thereby providing an opportunity to apply the knowledge they have learned in various courses and focus that knowledge on a relevant case.

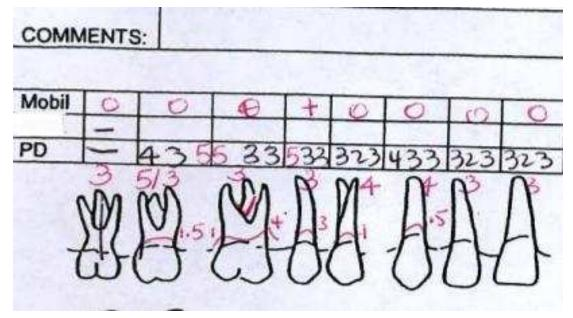


Figure 5: Odontogram for sample virtual patient

Case 3: Improving Problem-solving skills through extended Biology case studies

Problem-solving and critical thinking are important skills that help to solve relevant real-world practical problems and are crucial for students who pursue careers in health sciences (e.g., biochemistry, microbiology, physiology, genetics and molecular biology). Biology 200, *Introduction to Cell Biology*, is an online foundational course in undergraduate life science education consisting of reflective assignments, self-tests, problem workshops and extended case studies, all of which contribute to helping students to develop these skills.

Each course module is organized around an extended case study. The three case studies count for 20% of the final grade. The key objectives for the case studies lie in the experience with problem solving in life science, experience with putting ideas about biological issues into writing and experience with taking collaborative approaches to learning and problem solving across all the course modules.

Rationale. The rationale for developing the extended Biology case studies is to help student to go beyond simply memorizing biology facts by taking constructivism and active learning perspectives. They were designed and developed to offer examples of real-world problems and challenge students to apply their learning. It is expected that students will begin to understand the connections between elements of basic cell biology and real health problems faced by populations around the world. In this sense, the case study plays an important role in the overall assessment in the course and provides the students with an opportunity to demonstrate their knowledge and apply the knowledge to resolve real problems, which are aligned with the course content and its objectives.

The extended case studies use a "cycle" model as a process guide for student work. The cycle model consists of five phases as shown in Figure 6.

The cycle starts with the initial challenge. In the next two phases students generate ideas as an individual or a group, and research additional perspectives for more information and revise ideas if necessary. In the fourth phase, students evaluate their findings and exchange feedback from peers. As a final phase, students go public with their solutions to the challenge in a measured and thoughtful way. This process model teaches students not only how to engage in a particular case, but teaches them a general problem-solving framework that will extend well beyond the course to their careers in

health sciences. For the set-up and submission of the case studies, WebCT Vista Discussion Forum, Assessment Tool, Turnitin, and Assignment Drop Box were chosen. As the course is delivered through WebCT Vista, the reliable and smooth integration of the case studies within the LMS was a primary consideration.

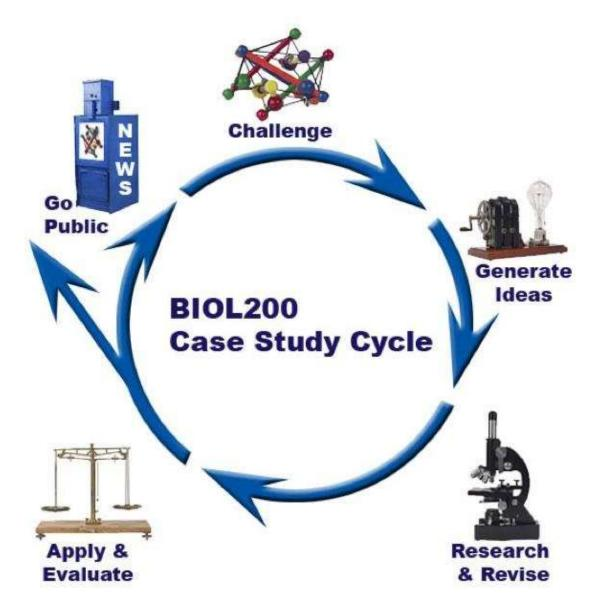


Figure 6: BIOL 200 case study cycle

Assessment strategies: Students are engaged in three different assessments: self, peer and instructor assessment. The following are instructions to students.

- Case Study 1 is worth 5% of your final grade. You will complete a report on your diagnosis of malaria in blood samples from a Kenyan Village.
- Case Study 2 is worth 5% of your final grade. Your team will write a report explaining the genetic bases of the different forms of hearing loss that you have investigated in a Nepalese community. In addition, your fellow team-members will also be asked to rate your participation in the team-based work through a process of peer review. You may gain an additional 1-point from a positive peer review.
- **Case Study 3 is worth 10% of your final grade.** Your team will prepare a report for the Global Health Organization. You may gain an additional 1-point from peer review. (BIOL 200, Jan. 2008)

In addition to the WebCT Vista Assignment Drop Box, Turnitin is employed for the improvement of student writing for the final reports of the case studies; Students are expected to submit their reports

through Turnitin before they submit their final reports to the Assignment Dropbox. The main objective of using Turnitin in this course is to help students avoid committing plagiarism. The instructor allows students to rewrite their reports if any plagiarism is found and submit their updated report to the Assignment Drop Box. In this course, Turnitin is used as an educational guide.

Lessons Learned: One of the drawbacks of the case studies is in students' unequal participation in the group work. Even though each member's contribution to their case studies is expected, some students demonstrated perfunctory and procrastinated participation in their group work. The problems stem from various reasons such as the heavy workloads for the course activities, language problems as a non-native speaker, being disoriented in problem-solving skills, etc. However, most of the student feedback on the case studies is generally positive, and focuses on how their research skills have improved, how group work has helped them to share and articulate information with peers, and how from the instructor's regular feedback and stimulated interest by the topics the case studies has engaged them more in the discussions. The following comments are cited from evaluations of the course taught in September 2010.

Case study 2 was a lot more interesting and researching the topic of interest helped tie in the fundamentals of cell biology. (Student A)

Unexpectedly, this Distance Education course turned out to be as good or better than the regular classroom course! Because of the relatively small group size, we had an opportunity for more discussion, group work and regular feedback from Dr. Jane Doe. Excellent set of activities and practice problems, and an interesting approach to learning! (Student B)

The success of the course can therefore be attributed to a combination of 3 main factors; 1) frequent and meaningful feedback from the instructor to the discussion forum and to student assignments, 2) tight alignment of objectives with assessment methodology and strategies and 3) the provision of authentic and transferrable practices for students pursuing life sciences. And while our assessment design strategy is clearly important, we affirm that no matter how well we design activities or assessments, the success of a course cannot be achieved unless the course instructor is actively engaged in implementing the strategy.

Case 4: The Design Wiki; assessing collaborative writing in the context of a multi-year community knowledge-building project

ETEC510: Design of Technology Supported Learning Environments is a graduate level course within UBC's online Masters of Educational Technology (MET). ETEC510 is a core course and each year approximately 100 students take the course. The students in the course come from several different professional contexts: 75% are in-service teachers in the primary or secondary level; and 25% are higher instructors or educators in government and corporate training contexts. A key learning outcome of the course is for students to "[d]evelop skills in the design of educational media, and the integration of design thinking with scholarship in education." (ETEC510, 2011) This case will focus on an individual or paired activity called the ETEC510 Design Wiki, an activity worth 20% of student final mark, where students collaborate on an extensive community knowledge base that is public to the Internet.

Rationale: The rationale for the Design Wiki assignment activity is to provide a space where all ETEC510 students will engage actively over the duration of one semester, with the twin goals of learning and communication in a publication medium that affords editing, linking, and dialogue as persistent and critical elements in the production of useful knowledge (Scardamalia & Bereiter, 1994). Alongside the course materials created by the course authors (Mary Bryson and Jeff Miller), the Design Wiki materials are a knowledge base that is many times larger than the original course, and students express a strong sense of ownership and responsibility for the material that they have authored, edited and curated year to year. By running this activity outside of the UBC's Learning Management System, WebCT Vista, we have been able to preserve student work beyond the duration of a course as well as provide public access to this growing educational knowledge base developed by MET students, (ETEC510 Design Wiki site. http://sites.wiki.ubc.ca/etec510/)

For the Design Wiki assignment, we use Mediawiki because it is open source software. For many of the educators in the MET, exposure to open-source options is quite useful, particularly if they work in cash-strapped school districts. It is worth noting that students have regularly gone on to transfer this

collaborative knowledge-building approach into their own classroom practice, often within days of starting the activity.

Assessment strategies: The assessment criteria for the Design wiki were designed to encourage students to engage in collaborative knowledge building with their peers. Students are asked to consider the contribution they are making to the Design Wiki as well as the quality of their writing. For new entries, students are assessed on three main components; is it a meaningful contribution to the Design Wiki, is it educationally significant, and does it provide a unique critical perspective. Students are also assessed on the nature of the resources they contribute; are they diverse, useful and connected to the topic. Finally, students are assessed on the quality of their writing in terms of the Wikipedia format we ask them to use, as well as for clarity and for proper documentation. For revisions of existing entries, students are assessed in a similar fashion on the focus and resources of the entry, but they are assessed on a rationale they write to justify their revisions. Many of these rationales are now attached to secondary pages (discussion pages) that are created alongside the main page for an article in MediaWiki. These sub-textual pages make it is possible for students and other readers to see both the top-level article and the messy process of knowledge creation that goes on beneath the surface within this collaborative writing space.

One of the most important tools within the wiki for instructors is the history page that tracks the revision history of an article. By looking at and comparing versions, it is easy for the instructor to identify student edits as well as to assess the amount of time students have put into the authoring or editing. The history page, along with the discussion page for each article provides context relating to the writing process. These pages also provide students with a means to contribute their own responses to the work developed by their peers or to reflect upon their own work. It has been interesting to see that students end up receiving feedback from their peers, even though we don't require that students provide such feedback to one another.

Lessons Learned: The growth of the Design wiki has created challenges relating to the structure of the activity and our assessment approach. Starting from a state of *tabula rasa* in the first year, the Design wiki has grown enormously and in 2011 has over 230 topics, some of which have been edited and revised multiple times. Close to 500 students who have taken the course in the last 5 years and made contributions to the Design Wiki. The activity has been revised and expanded several times moving from a focus on the creation of new entries, to revision of existing entries, to revision of the overall organizational structure of the Design Wiki. Students engage with the Design Wiki as authors and editors, and students now often curate areas of the Design wiki so as to build coherence, look for overlap between entries and to look for opportunities to improve the quality of this peer-authored, collaborative knowledge base.

The Design wiki has also prompted students and instructors to discuss the nature of writing in a shared space where it is possible for one student to make edits and revisions to another student's work. And while writing in shared spaces can create tensions between students, particularly if they feel that their work has been overwritten or changed, the negotiation of what ends up on the main page of the entry, and the process by which revisions come about, leads to critically engaged and engaging conversations both within the Design Wiki and in the discussions that are posted to WebCT Vista by the students. Perhaps most importantly, the experience of negotiating writing in this community site has an impact on how these students, who are themselves teachers, design spaces and activities to support learning with their own students

3. Discussion and conclusion

We have seen in the cases presented that clearly articulated assessment strategies are vital to the effective design of online courses and programs. The peer assessment case demonstrates a program-level solution to the need to provide a tool that assesses professional skills in group-level and individual-level performance within an online context. The virtual patient case illustrates how low-tech resources used within a phased set of "rounds" help students to engage in authentic practice. The design of extended case studies in the problem-solving case in Biology shows how an iterative process model for problem solving supported by discussion and feedback contributes to an effective online learning experience for students. And finally, the Design Wiki case illustrates how an open-source environment designed for the purpose of encouraging collaborative learning within a well-specified assessment strategy leads to a persistent shared workspace that has a life beyond a single course.

While some argue (Norton, 2004) that making assessment criteria more explicit in higher education may have a deleterious effect on students' learning, our design practice demonstrates that establishing meaningful learning activities aligned to course objectives as a purposeful and iterative collaborative process of working with instructors from initial design through to delivery and evaluation is an effective design practice.

We have seen how discipline-specific practices and teaching approaches must be well understood in order to develop a rationale for an assessment strategy in two of our cases that are designed around systematic diagnostic problem solving and use both generic and discipline-specific models in their assessment strategies.

All of our cases are concerned with how best to match the affordance of technologies and tools that can be used and customized to meet the purpose for online assessment. The design wiki tools in particular provide tracking and revision histories that afford visibility of individual contributions to the collaborative learning process.

Our current work continues to further articulate the design principles and the common elements within and between the cases in order to develop a framework that designers can use to guide the design of online assessment strategies. We are also interested in developing a more comprehensive view of the online learning environments through focusing on the experiences of the students and the instructors as a way of improving our practice and in considering new models of assessment. The process of articulating and sharing our design practice has had a positive impact on our teams' awareness of the critical role of online assessment design in our work.

References

- American Dental Education Association. Exhibit 7: competencies for entry into the profession of dental hygiene. J Dent Educ 2004; 68(7):745–9
- Anderson, T. (2004). Towards a Theory of Online Learning. In T. Anderson & F. Elloumni, (eds.) Theory and Practice of Online Learning. (pp 33-60). Athabasca: Athabasca University Press.
- Biggs, J. (2003) Aligning teaching and assessing to course objectives, paper presented at the International Conference on Teaching and Learning in Higher Education: New trends and Innovations, University of Averio, 13–17 April 2003. Available online at: http://event.ua.pt/lched
- Biggs, J. B. (1999). Teaching for quality learning. Buckingham SRHE: Open University Press.
- Brown, J.S., Collins, A., & Duguid, P. (1989). Situated cognition and the culture of learning.
- EducationalResearcher, 18(1), 32-42.
- Brown, S. & Glasner, A. (1999). Assessment Matters in Higher Education, Buckingham: Open University Press
- Bowden, J., & Marton, F. (1998). The University of Learning: Beyond Quality and Competence in Higher Education. London, Kogan Page.
- Boud, D. & Falchikov, N. (2007) Aligning assessment with long-term learning, Assessment and Evaluation in Higher Education, Vol 31, Number 4, August 2006, pp 399- 413
- BIOL 200: Introduction to Cell Biology. Course description. http://ctlt.ubc.ca/distancelearning/courses/biol/biol200/
- Canadian Association of Public Health Dentistry (CAPHD). Discipline Competencies for Dental Public Health. Edmonton, AB: CAPHD, 2008, Available from: http://www.caphd-acsdp.org/.
- Dental Hygiene Educators Canada (DHEC), Canadian Dental Hygienists Association (CDHA), National Dental Hygiene Certification Board (NDHCB), Federation of Dental Hygiene Regulatory Authorities (FDHRA). National Dental Hygiene Competencies for Entry-to-Practice. Ottawa, ON: Authors, 2008.
- DHYG Professionalism Rubric. http://www.oltubc.com/courses/dhyg/ipeer/ProfessionalismRubric.pdf
- Donald, J. (2002). Learning to Think: Disciplinary Perspectives. San Francisco, Jossey-Bass
- Ellaway, R., Poulton, T., Fors, U., McGee, JB, & Albright, S. (2008). Building a virtual patient commons. Informa healthcare. 30 (2), 170-174 (doi: 10.1080/01421590701874074)
- ETEC510. Course description. http://met.ubc.ca/met_courses/descriptions/etec510.htm
- ETEC510 Design Wiki site. http://sites.wiki.ubc.ca/etec510/
- Gibbs, G. (1992) Assessing More Students. Oxford: Oxford Centre for Staff Development. Oxford: Oxford Centre for Staff Development.
- Gibbs, G. & Rowntree, D. (1999) Teaching in Higher Education; theory and evidence. Introduction, Milton Keynes, Open University
- Gayton, J. & McEwan, B. (2007) Effective Online Instructional and Assessment Strategies, The American Journal of Distance Education, 21(3), 117–132, Lawrence Erlbaum Associates, Inc.
- Herrington, J., Oliver, R. and Reeves, T. (2003). Patterns of engagement in authentic online learning environments, Australian Journal of Educational Technology, 2003, 19(1), 59-71.
- Huwendiek, S., Reichert, F. Bosse, HM., de Leng, BA., van der Vleuten, CP., Hagg, M. Hoffmann, GF., Tonshoff, B (2009). Design principles for virtual patients: a focus group study among students. Med Educ. 43 (6), 580-8.

- Kramer, G.A. et al. (2009). Dental Student Assessment Toolbox. Journal of Dental Education. 73(1) 12-35. Retrieved from http://www.jdentaled.org/cgi/content/full/73/1/12
- Laurillard, D. (2002) Rethinking University Teaching: A Conversational Framework for the Effective Use of Learning Technologies. 2nd edition. London: RoutledgeFalmer.
- Levine, S., (2002). Replacement myth. Retrieved May 14, 2004, from http://www.listserv.uga.edu/cgibin/wa?A2=ind0208&L=itforum&F=&S=&P=12778
- McNamara, J. & Brown, C. (2009) Assessment of online discussion in work-integrated learning, Campus-Wide Information Systems, Vol. 26 Iss: 5, pp.413 - 423
- Norton, L. (2004) Using assessment criteria as learning criteria: a case study in psychology, Assessment & Evaluation in Higher Education; Dec2004, Vol. 29 Issue 6, p687-702
- Public Health Agency of Canada (PHAC). Core Competencies for Public Health in Canada: Release 1.0. Ottawa: PHAC, 2007. Available on line at http://www.phac-aspc.gc.ca/ccph-cesp/index-eng.php and http://www.phac-aspc.gc.ca/ccph-cesp/index-fra.php.

Ramsden, P. (1992). Learning to teach in higher education. London: Routledge.

- Scardamalia, M., & Bereiter, C. (1994). Computer support for knowledge-building communities. The Journal of the Learning Sciences, 3(3), 265-283.
- Thorpe, M. (2000) Encouraging students to reflect as part of the assignment process; student responses and tutor feedback. Active Learning in Higher Education, vol 1, no. 1, pp. 79-92
- Verma S, Paterson M, Medves J. (2006) Core competencies for health care professionals: what medicine, nursing, occupational therapy and physiotherapy share. J Allied Health 2006 Fall; 35(2): 109-15.
- Wiggins, G. & McTighe, J. (2005, 2nd Edition) Understanding. Association for Supervision and Curriculum Development
- World Health Organization. (2007) A safer future: global public health security in the 21st century. Geneva, CH; WHO