

Article History Received: 28.05.2023

Received in revised form: 28.09.2023

Accepted: 16.11.2023 Article Type: Research Article



International Journal of Contemporary Educational Research (IJCER)

www.ijcer.net

Action Research on Improving Students' Conceptual Understanding in the "Force and Energy" Unit through Semantic Mapping

Azize Betül Dinsever¹, Yusuf Zorlu², Fulya Zorlu³

¹ Ministry of National Education, © 0000-0002-6062-4697 ²Kütahya Dumlupınar University, © 0000-0002-4203-0908 ³Zonguldak Bülent Ecevit University, © 0000-0001-8167-0839

To cite this article:

Dinsever, A. B., Zorlu, Y. & Zorlu, F. (2023). Action research on improving students' conceptual understanding in the "Force and Energy" unit through semantic mapping. *International Journal of Contemporary Educational Research*, 10(4), 875-892. https://10.52380/ijcer.2023.10.4.474

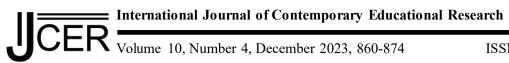
This article may be used for research, teaching, and private study purposes.

According to open access policy of our journal, all readers are permitted to read, download, copy, distribute, print, link and search our article with no charge.

Authors alone are responsible for the contents of their articles. The journal owns the copyright of the articles.

The publisher shall not be liable for any loss, actions, claims, proceedings, demand, or costs or damages whatsoever or howsoever caused arising directly or indirectly in connection with or arising out of the use of the research material.

ISSN: 2148-3868



Action Research on Improving Students' Conceptual Understanding in the "Force and Energy" Unit through Semantic Mapping

Azize Betül Dinsever¹, Yusuf Zorlu^{2*}, Fulva Zorlu³

- ¹ Ministry of National Education ² Kütahya Dumlupınar University
- ³Zonguldak Bülent Ecevit University

Abstract

This study was aimed at eliminating the difficulties in teaching the concepts and the students' conceptual understanding in the "Force and Energy" unit through semantic mapping. The study was conducted using the action research method. This study was conducted in the control group using the existing learning method in the science curriculum, while in the experimental group, homework practices with semantic maps were added. The study sample comprised 49 students studying in the seventh grade of a public middle school affiliated with the Republic of Turkey Ministry of National Education [MoNE] in the 2021-2022 academic year. Data collection tools in this study were administered: the "New Force and Energy Unit Conceptual Understanding Test," the "Semantic Mapping Evaluation Rubric," and the "Implementation Interview Form." The study findings determined that the semantic mapping practice, applied to improve the conceptual understanding of the seventh grade middle school students focused on the concepts within the scope of the "Force and Energy" unit, had positive effects on the students. The results of the structured interview form to obtain the views of the seventh grade students participating in this study on the semantic mapping practice indicate that the students reinforced the subject, demonstrating more effective learning. Another result revealed that students had more fun and were more enthusiastic as they actively participated in the process. Our study results reveal that semantic mapping positively affects student performance and attitudes. From this perspective, the use of semantic mapping in the science education process can be expanded.

Keywords: conceptual understanding, homework, science education, semantic mapping

Introduction

Today, considering the contemporary understanding of education, students' active participation in the education process, the mental structuring of knowledge, and its transfer to daily life are emphasized (Ülküdür, 2016). These high-level actions come to the fore owing to the multidirectional communication that occurs between teachers and students (Erciyeş, 2010). In this context, teachers should come to class prepared (Bilen, 1999), support students' active participation in the process, encourage students individually or in groups according to the content of the activity (Erciyeş, 2010), provide timely feedback in the process (Uysal, 2016), and strengthen the learning environment by treating students with unconditional love. This way, students can achieve more meaningful learning (Büyükbıçakcı, 2018).

In meaningful learning, new concepts are associated with the concepts that exist in the learner's mind (Meydan, 2018), and thus, the process results in more permanent learning (Zorlu & Sezek, 2016, 2020). Accordingly, combining different learning methods and techniques in concept learning with semantic mapping activities in modern education can enable students to concretize concepts and realize meaningful learning (Yavuz, 2006). According to Jillfitzgerald, Elmore, Kung, and Jackson (2017), semantic maps allow students to establish relationships between concepts and accomplish more meaningful learning. Semantic maps—two-dimensional visual tools that show students the names, properties, and meanings of concepts—are important tools in making learning easier and more meaningful for students (Ekici, 2014). Semantic mapping helps students concretize concepts, interpret experiences, and actively engage in the educational process, enhancing student enjoyment and participation (Aktepe, Cepheci, Irmak, & Palaz, 2017; Gürlek & Demirkus, 2020). For this reason,

^{*} Corresponding Author: Yusuf Zorlu, yusuf.zorlu@dpu.edu.tr

researchers have recommended using semantic mapping as a learning tool for students of all ages in science lessons and have noted its positive effect on the structuring of the mind (Aktepe, Cepheci, Irmak, & Palaz, 2017; Badr & Abu-Ayyash, 2019; Demir & Sezek, 2009).

According to Üstünel (2016), the results obtained from studies conducted in the education and training process show that homework is one of the practices that positively affects academic achievement. The results of the process of consciously fulfilling homework requests reveal that homework requests contribute positively to academic achievement (Küçükahmet, 2001). However, for homework to have a positive impact on academic achievement, it should be relevant, and teachers should provide timely feedback and corrections for homework requests (MacBeath & Turner, 1990). In this respect, homework activities not only contribute positively to academic achievement but also affect the acquisition of individual study, self-management, and self-regulation skills (Epstein, 1988). As a matter of fact, studies examining the effects of homework activities in middle school science education lessons found that homework practice positively affects students' academic performance (Aksu & Karaçöp, 2015; Aladağ & Doğu, 2009; Arslan, 2021; Büyükkaynak, Ok & Aslan, 2016; Ersoy & Anagün, 2009; Kaya & Kaya, 2018). Moreover, the process of providing feedback on assignments increases the interaction between teachers and students (Aladağ & Doğu, 2009).

In the related literature, while research based on semantic mapping practices is scant, prior studies have mostly focused on revealing students' academic achievement to which the practice is administered (Evrekli & Balım, 2010; Tuna, 2013). Nonetheless, researchers believe implementing semantic mapping activities in terms of time and cost is possible and that these activities can be used at different levels for different purposes (Gobert & Clement, 1999; Berionni & Oliva Baldon, 2006; Demir & Sezek, 2009; Evrekli & Balım, 2010; Dilek & Yürük, 2012; Tuna, 2013; Fitzgerald, Elmore, Kung & Stenner, 2017; Aktepe, Cepheci, Irmak; Palaz, 2017; Koponen & Nousiainen, 2019; Barut, 2020; Zorlu & Zorlu, 2020; Demirkuş & Gürlek, 2020; Yolcu, Karamustafaoğlu & Karamustafaoğlu, 2021; Södervik, Nousiainen & Koponen, 2021). Additionally, Gürlek and Demirkuş (2020) have emphasized that the methods applied to concepts provide the most efficient use of existing knowledge; therefore, semantic mapping activities are valuable. From this perspective, the semantic mapping method and homework activities were integrated into the research, considering the positive effect of homework practices in the research process, and the study evaluated that realizing semantic mapping activities with homework activities that provide positive advantages in terms of learning effectiveness is important.

Before starting the research, determining the needs in the education process in a realistic way was important, and in this regard, the interview form prepared by the researchers was administered to 36 science teachers working in middle schools affiliated with the Ministry of National Education (MoNE). In the interview form, science teachers stated that they had difficulties teaching concepts and homework practices in the "Force and Energy" unit. Thus, this study included the "Force and Energy" unit. In this context, based on the information obtained as a result of the literature review, the study aimed to eliminate the difficulties in teaching the concepts in the "Force and Energy" unit by using semantic maps, and the research aimed to support the conceptual understanding of students in the "Force and Energy" unit through semantic mapping. Considering the positive effect of the semantic mapping method and homework practices in the research process, these were integrated into the research to improve the conceptual understanding of middle school students within the scope of the "Force and Energy" unit through semantic maps and to answer the following question: Do semantic mapping activities affect the conceptual understanding of middle school students in the "Force and Energy" unit?

Method

The study was conducted using the action research method. The action research method can be defined as the process of studying the actual classroom or school situation to understand and improve the quality of actions and teaching (Hensen, 1996; McTaggart, 1997; Schmuck, 1997, as cited in Johnson, 2015). Within the scope of this study, first, a needs analysis was conducted by administering an interview form to 36 science teachers working in middle schools affiliated with the MoNE in the 2021–2022 academic year. The needs analysis determined that there were difficulties in teaching the concepts in the "Force and Energy" unit and evaluated that integrating semantic mapping practices into the teaching process would provide more effective teaching for the concepts within the scope of the "Force and Energy" unit. Within the scope of the action research conducted in this regard, this study followed a mixed-method research model, using quantitative and qualitative research methods together. This study used a quasi-experimental design with a pretest-posttest control group as a quantitative research method. As a qualitative research method, this study used a case research method and emphasized the participants' views with open-ended questions. By combining quantitative and qualitative methods in the implementation process, this study aimed to increase the validity and reliability of the research and produce more qualified results in understanding and improving the current situation.

The Study Group

The study group was determined through a simple random sampling method. The study sample comprised 49 students studying in the seventh grade of a public middle school affiliated with the Republic of Turkey Ministry of National Education [MoNE] in the 2021–2022 academic year. Two classes were selected from the seventh grade level. One of these two classes was randomly selected as the experimental group and one as the control group using a simple random sampling method. There were 27 students (17 girls and 10 boys) in the experimental group and 22 students (13 girls and 9 boys) in the control group.

Research Design

This study was conducted in the control group using the existing learning method in the science curriculum, while in the experimental group, homework practices with semantic maps were added. Before the implementation, the "New Force and Energy Unit Conceptual Understanding Test" (NFEUCUT) was used as a data collection tool in the experimental and control groups. Additionally, the "Semantic Mapping Evaluation Rubric" (SMER) was used on the experimental group during the implementation. At the end of the implementation, the NFEUCUT was administered to the experimental and control groups, and the "Implementation Interview Form" [IIF] was administered to the experimental groups (Figure 1).

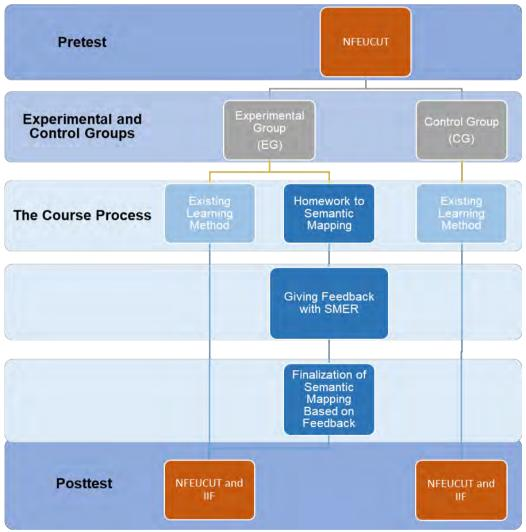


Figure 1. Research design

Data Collection Tools

Before and after the implementation, the students in the experimental and control groups were administered the NFEUCUT, developed by Özden (2019) within the scope of the science curriculum; the SMER, developed by Zorlu and Zorlu (2020); and the IIF, prepared by using the researchers' observations during the research process.

New Force and Energy Unit Conceptual Understanding Test (NFEUCUT)

Özden's (2019) NFEUCUT comprises 17 multiple-choice questions. The Kuder-Richardson 20 (KR-20) reliability coefficient was determined to be 0.81. The questions constitute three stages to identify the existing misconceptions. The first phase evaluates the student's competence based on their answers (P1 score type: This involves evaluating the answer to the first stage of the question by giving 1 and 0 points). The second phase measures the reason for the answers given to the first question (P2 score type: If both questions are answered correctly, 1 point is awarded, while other answers receive 0 points). The third stage measures whether students are confident in their answers (P3 score type: when the correct answer and the certain option are marked in both stages, it is evaluated as 1 point, while other answers are evaluated as 0 points). Within the scope of this study, the KR-20 reliability coefficient of the NFEUCUT was 0.83.

Semantic Mapping Evaluation Rubric (SMER)

Zorlu and Zorlu's (2020) SMER within the scope of their study was organized and developed as five items: "Key Concepts," "Key Groups," "Eligibility of Groups by Key Concepts," "Concepts Other Than Key Concepts," and "Highlighting What is Important From Groups in Creating a Concept Network." Each item was allocated 5 points. On the scale, one item was scored according to the number of concepts, while the other items were scored according to the percentage of concepts (Table 1).

Table 1. Semantic mapping evaluation rubric (SMER)

Items	5 points	4 points	3 points	2 points	1 points
Key Concepts	%100-81	%80-61	%60-41	%40-21	%20-1
Key Groups	%100-81	%80-61	%60-41	%40-21	%20-1
Eligibility of Groups by Key Concepts	%100-81	%80-61	%60-41	%40-21	%20-1
Concepts Other Than Key Concepts	21	20-16	15-11	10-6	5-1
	Concept	Concept	Concept	Concept	Concept
Highlighting What is Important					
From Groups to Creating a Concept Network	%100-81	%80-61	%60-41	%40-21	%20-1

Implementation Interview Form (IIF)

The researchers used the IIF, comprising three open-ended questions, to obtain the opinions of the students participating in the study. The researchers created and used the questions to determine the students' perceptions about the positive and negative aspects, as well as suggestions concerning the semantic mapping activities applied in the teaching of the "Force and Energy" unit.

Implementation Process

Implementation Process in the Experimental Group

The research process started with the application of the form indicating that the students participated in the study voluntarily. At the beginning of the research process, randomly selected experimental group students were administered the NFEUCUT as a pretest before any research-based study occurred to reveal their existing knowledge about the "Force and Energy" unit. The data obtained as a result of the pretest was kept on record. Then, the experimental group students received information about the implementation process and semantic mapping, and sample semantic maps were introduced. After the experimental group students received sufficient knowledge about semantic mapping, the study implementation started. The "Force and Energy" unit comprises three subtopics, and the same study steps were carried out for each subtopic. The first subtopic, "Mass and Weight Relationship," was completed in accordance with the course process. The relationship between mass and weight was examined using a dynamometer and an equal-arm scale. Elaborations were made on the subject by giving examples from daily life, and finally, the process was completed using measurement and evaluation tools. At the end of the topic, teachers asked students to prepare a semantic map within the scope of this subtopic. Students were given sufficient time to prepare their semantic maps and were asked to submit their maps by the deadline. The submitted semantic maps were analyzed and scored with the help of SMER, and then students received feedback. The students finalized their semantic maps by making corrections within the specified time period in line with the feedback given, and the semantic maps were evaluated again using SMER

and their final scores were determined. The data obtained was recorded. The other two subtopics of the "Force and Energy" unit were covered similarly. At the end of the implementation process, the NFEUCUT was administered to the experimental group students as a posttest, and the results were recorded. To reveal the thoughts of the participant experimental group students about the implementation process, the IIF was administered. The results of the IIF were evaluated, and the data were recorded.

Implementation Process in the Control Group

The research process started with the application of the form indicating that the students participated in the study voluntarily. At the beginning of the research process, randomly selected control group students were administered the NFEUCUT as a pretest before any research-based study to reveal their existing knowledge about the "Force and Energy" unit. The data obtained as a result of the pretest was kept on record. The other two subtopics of the "Force and Energy" unit were covered similarly. The "Force and Energy" unit comprises three subtopics, and the lesson processes were conducted in each subtopic in accordance with the science curriculum and achievements. The first subtopic, "Mass and Weight Relationship," was completed in accordance with the course process. The relationship between mass and weight was examined using a dynamometer and an equalarm scale. The teacher elaborated on the subject by giving examples from daily life, and finally, the process was completed using measurement and evaluation tools. The other two subtopics of the "Force and Energy" unit were covered similarly. At the end of the unit, the NFEUCUT was administered as a posttest. After the posttest, students were given information about semantic mapping, and sample concept networks were introduced. After the students learned about semantic mapping, they were asked to create a semantic map related to the "Force and Energy" unit. After collecting the semantic maps, the maps prepared by the students in the control group were evaluated and scored, and the students received feedback accordingly.

Data Analysis

The researchers analyzed the quantitative data obtained in the study with the SPSS program's descriptive and predictive statistical methods. They analyzed the qualitative data obtained through the content analysis method. The research products are the concept networks prepared by 27 students in the experimental group for three subtopics within the "Force and Energy" unit. Each semantic map received feedback, and the semantic maps were re-evaluated based on the feedback given. The evaluation was made using SMER, prepared by paying attention to the general features of the semantic mapping implementation. The quantitative data obtained from the P1 and P3 score types of the NFEUCUT were analyzed using normality tests and descriptive and predictive statistical analyses. The data obtained from the IIF were analyzed using the content analysis method within the scope of qualitative data analysis. The process continued by determining themes and codes. The themes and codes obtained were evaluated in terms of percentage and frequency.

Results

The students in the experimental and control groups were administered the NFEUCUT as a pretest and posttest. As the NFEUCUT comprises a three-stage question type, P1 and P3 scores were used in the study.

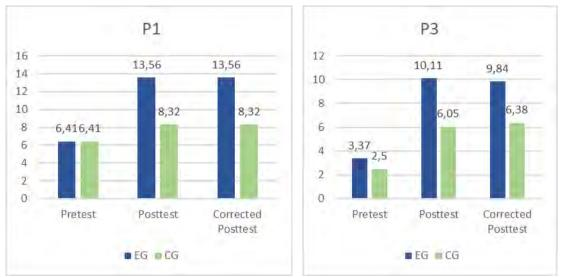
Table 2. Descriptive values and normality table according to NFEUCUT P1 and P3 score types

	Score Types	Groups	×	Median	Mode	Ranj	Skewness	Skewness Standard Error	Kurtosis	Kurtosis Standard Error
P1	Pretest	EG	6.41	6.00	4.00	8.00	0.358	0.448	-0.997	0.872
		CG	6.41	6.50	7.00	6.00	0.176	0.491	-0.298	0.953
	Posttest	EG	13.56	13.00	12.00	7.00	0.348	0.448	-0.235	0.872
		CG	8.32	8.50	10.00	10.00	-0.179	0.491	-0.995	0.953
P3	Pretest	EG	3.37	3.00	2.00	7.00	0.476	0.448	-0.933	0.872
		CG	2.50	2.50	3.00	6.00	0.626	0.491	0.060	0.953
	Posttest	EG	10.11	11.00	11.00	15.00	-0.210	0.448	0.492	0.872
		CG	6.05	5.50	5.00	9.00	0.379	0.491	-0.886	0.953

The skewness and kurtosis values of the pretest and posttest data of the NFEUCUTP1 and P3 score types were between -1 and +1, and the ratio of skewness value/skewness standard error and kurtosis value/kurtosis standard error was between -1.96 and +1.96 (Table 2). Skewness and kurtosis values between -1 and +1

(Morgan, Leech, Gloeciner & Barret, 2004) and skewness value/skewness standard error and kurtosis value/kurtosis standard error ratios between -1.96 and +1.96 (Can, 2014) indicate that the data distribution is normal. Additionally, researchers conducted a Shapiro-Wilk analysis of normality tests. In line with the Shapiro-Wilk analysis, the distribution was normal (p > 0.05).

The scores obtained from the posttests of the NFEUCUT P1 and P3 score types applied to the students in the experimental and control groups were correlated, and analysis of covariance (ANCOVA) was performed to determine whether the differences were statistically significant. Graph 1 and Table 3 present the data obtained as a result of the analysis.



Graph 1. Pretest, posttest, and corrected posttest scores of the experimental and control groups

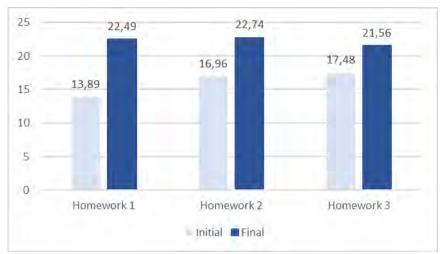
An analysis of Graph 1 suggests that the average posttest scores of the experimental group students are higher than those of the control group students. To understand whether the difference is statistically significant, an ANCOVA analysis was performed on the pretest and posttest results of the NFEUCUTP1 and P3 score types. Table 3 presents the results of the analysis.

Tablo 3. ANCOVA analysis results of NFEUCUT P1 and P3 score type	Tablo 3.	ANCOVA	analysis results	of NFEUCUT P1	and P3 score type	S
--	----------	---------------	------------------	---------------	-------------------	---

Source	Sum of Squares	df	Mean of Squares	F	p	η2	Source
P1	NFEUCUT (Pretest)	22.947	1	22.947	3.536	0.066	0.071
	Method	332.589	1	332.589	51.255	0.000	0.527
	Error	298.492	46	6.489			
	Total	6805.000	49				
P3	NFEUCUT (Pretest)	92.768	1	92.768	12.520	0.001	0.214
	Method	138.521	1	138.521	18.694	0.000	0.289
	Error	340.853	46	7.410			
	Total	3998.000	49				

According to the ANCOVA analysis results in Table 3, there were statistically significant differences between the scores of the students in the experimental and control groups in the NFEUCUT P1 and P3 score types in favor of the experimental group [P1: $F_{(1-49)} = 51.255$, p < .05; P3: $F_{(1-49)} = 18.694$, p < .05]. In line with the applied experimental variable, η2 (eta squared) was found to be 0.527 for the P1 score type and 0.289 for the P3 score type. Approximately 53% of the variance in the posttest scores of the NFEUCUT, which is the dependent variable in the study for the P1 score type, and 29% for the P3 score type, is explained by the implementation process in the experimental and control groups, which are the independent variables.

The three semantic maps prepared by the students in the experimental group were analyzed according to the SMER, and Graph 2 presents the averages of their initial and final scores.



Graph 2. Averages of initial and final scores of semantic mapping homework according to SMER

An examination of Graph 2 reveals that the experimental group students had lower mean scores in the first form of the first semantic map. In the first state of the second and third semantic maps, the mean scores were close to each other and higher than the first semantic map's mean score. The mean scores of the final version of the three semantic maps are close to each other. Table 4 presents the frequency distribution of the initial and final forms of all three semantic maps.

Table 4. Frequency distribution of the initial and final forms of all three semantic maps

	Home	work 1			Home	work 2			Home	work 3		
	Initial		Final		Initial		Final		Initial		Final	
Score Range	f	%	f	%	f	%	f	%	f	%	f	%
0-5	3	11.1	0	0.0	0	0.0	0	0.0	0	0.0	0	0.0
6-10	6	22.2	0	0.0	3	11.1	0	0.0	1	3.7	0	0.0
11-15	6	22.2	0	0.0	6	22.2	1	3.7	2	7.4	0	0.0
16-20	7	25.9	5	18.5	7	25.9	2	7.4	17	63.0	7	25.9
21-25	5	18.6	22	81.5	11	40.8	24	88.9	7	25.9	20	74.1
Total	27	100.0	27	100.0	27	100.0	27	100.0	27	100.0	27	100.0

Table 4 indicates that the experimental group students only had assignments that scored between 0-5 points in the first state of the first semantic map assignment. In the first cases of the semantic mapping assignments, the third assignment (f = 24, 88.9%) was the most common assignment between 16 and 25 points, while the first assignment (f = 12, 44.5%) was the least common assignment. In the final versions of the semantic mapping assignments, there was only one assignment (3.7%) between 0-15 points in the second semantic mapping assignment, while there was no assignment between this score in the other two semantic mapping assignments. According to the observations, 74.1%–88.9% of the final versions of the semantic mapping assignments were between 21–25 points. Sample semantic maps prepared by the students are given in the appendix.

Table 5. Positive aspects of the semantic mapping practice

Positive Aspects	f	%
Reinforcement of the learned subject	14	29.2
Ensuring better learning of the subject	13	27.1
Providing ease of understanding	10	20.8
Making the learning process enjoyable	6	12.5
Ensuring the development of classification skills	4	8.3
Developing a sense of responsibility	1	2.1
Total	48	100.0

According to Table 5, semantic mapping helps teach the subject to be learned more easily and effectively. Permanence increases as the information learned is reinforced. As learners actively participate in the process, a more enthusiastic learning environment is created. The following are some sample student statements.

- I learned the concepts more easily. I learned how to group things, and the concepts I learned became *more permanent in my mind.* (Student EG-10)
- Creating a semantic map was nice and fun. I can keep concepts in mind more easily. (Student EG-12)

- Thanks to semantic mapping, Ireinforced the information I learned better. (Student EG-5)
- *It helps me learn easily. It reveals our sense of responsibility.* (Student EG-22)
- I learned the concepts faster and did not forget them. (Student EG-2)
- *It made the lesson review fun for us.* (Student EG-1)

Table 6. Negative aspects of the semantic mapping practice

Negative Aspects	f	%
No negative aspects	18	47.4
Exhausting preparation process	8	21.1
Time-consuming	7	18.4
Concepts are hard to find	2	5.3
Difficult to establish an order of importance	1	2.6
Responsibility needs to be taken	1	2.6
Does not provide detailed information	1	2.6
Total	38	100.0

According to Table 6, most students who participated in the implementation process had positive opinions about the practice. Negative perceptions about the implementation were that the process was tiring and time-consuming owing to the need to take responsibility. There were comments that semantic mapping did not provide detailed information and that there should be some changes during the implementation. The following are some sample student statements.

- In my opinion, there is no negative aspect of semantic mapping because it helps us learn. (Student EG-26)
- It takes me a lot of time to create a semantic map. (Student EG-8)
- Creating a semantic map is very laborious, and I get tired. (Student EG-22)
- *It is very difficult to find the concepts.* (Student EG-3)
- *Making groups in order of importance is a negative aspect.* (Student EG-9)
- *It is necessary to take responsibility.* (Student EG-5)
- Semantic mapping does not give us much information. (Student EG-6)

Table 7. Recommendations for the semantic mapping implementation

Recommendations	f	%
No suggestion.	17	43.6
There should be no list of key concepts.	6	15.4
The teacher can provide key concepts.	4	10.3
Explanations for concepts can be added.	4	10.3
Areas of use can be expanded.	3	7.7
Evaluation questions can be asked after the implementation.	2	5.1
The order of importance may not be specified.	1	2.6
The list of key concepts can change places with the semantic map.	1	2.6
Key concepts can be written directly without grouping.	1	2.6
Total	39	100.0

According to Table 7, 44% of the students who participated in the implementation found it to be sufficient and did not feel the need for improvement. Suggestions for improvement from other students were that there should not be a step to list concepts at the beginning of the semantic mapping process or that concepts should be given when the teacher finds them. Suggestions such as including the definitions of these concepts instead of using only concepts in semantic maps, not ranking or grouping concepts, and asking end-of-term assessment questions also appeared in the results. The following are some sample student statements.

- After our semantic mapping practice, we should ask each other questions to understand what we have learned. (Student EG-1)
- The step of listing key concepts can be removed from the practice. (Student EG-22)
- We can give the definitions of the concepts we specified in the semantic map. (Student EG-14)
- Our teacher could have prepared the concepts themselves and given them to us. (Student EG-4)
- Everyone should apply it, and its use should be widespread. (Student EG-1)
- It was not important to list the concepts found in the semantic map; instead, we could have written the
 definitions of the concepts by grouping them without considering their degree of importance. (Student
 EG-15)

- It would be better if we prepared the semantic map concepts, wrote them at the top, and then did the next step of creating groups underneath that. (Student EG-10)

Conclusion and Discussion

A modern educational approach is necessary for science education to progress dynamically on the path of science (Öztürk, 2019). In contrast to current teaching, the contemporary teaching approach, which includes various learning models, methods, and techniques in the process, forms the basis of the general objectives of the science curriculum updated in 2018 (MoNE, 2018). Based on the results obtained in the literature on semantic maps, the aim was to develop a conceptual understanding of the seventh grade "Force and Energy" unit through semantic mapping within the study framework. In line with this purpose, the findings section demonstrates the results of the information obtained in this study and their association with the literature.

Research on Semantic Maps for Conceptual Understanding in the Seventh Grade "Force and Energy" Unit

The study findings determined that the semantic mapping practice, applied to improve the conceptual understanding of the seventh grade middle school students focused on the concepts within the scope of the "Force and Energy" unit, had positive effects on the students. The study results are consistent with the results of prior studies in that the experimental groups wherein semantic mapping was applied during the teaching process were academically ahead of the control groups that continued with the current teaching method (Aktepe, Cepheci, Irmak & Palaz, 2017; Badr & Abu-Ayyash, 2019; Barut, 2020; Büyüktokatlı, 2009; Dilek & Yürük, 2013; Engür, 2006; Epstein, 1988; Günhan, 2009; Gürlek & Demirkus, 2020; Jillfitzgerald, Elmore, Kung & Jacson, 2017; MacBeath & Turner, 1990; Reza & Azizah, 2019; Sinan, 2007; Tuna, 2013). Literature reviews indicate that semantic mapping supports current and alternative learning and facilitates effective learning by establishing a relationship between them (Badr & Abu-Ayyash, 2019; Engür, 2006; Heimlich & Pittelman, 1986; Turgut, 1990); moreover, it was observed that the retention of information learned increases in individuals who learn effectively (Zorlu & Sezek, 2016). Students who experience a sense of effective learning have positive attitudes (Erdem, 2019). Active student participation, expressing the desire to learn, fosters increased interaction between teachers and students (Erciyes, 2010), ensuring that the entire subject is covered (Gürlek & Demirkus, 2020).

The difficulties of concept teaching in science are noteworthy. In this regard, using semantic mapping for effective concept teaching is recommended (Barut, 2020; Engür, 2006; Gürlek & Demirkuş, 2020; Heimlich & Pittelman, 1986; McIntosh, 1995; Patrizi, Ice, & Burgess, 2013). The fact that one can use it at different stages of the teaching process is seen as an advantage of semantic mapping. Using semantic mapping as homework in these various teaching processes draws attention (Engür, 2006). Studies in the literature show that desired behaviors are formed as a result of using semantic mapping as a homework activity (Engür, 2006; Erdem, 2019; Gürlek & Demirkuş, 2020; Turgut, 1990). For example, students gain self-regulation skills through feedback and correction (Erdem, 2019) and expand and develop concepts in their minds as a result of associating existing knowledge with alternative knowledge (Gürlek & Demirkuş, 2020); furthermore, they develop a sense of responsibility, a thorough, effective, and planned use of time, and individual study skills (Engür, 2006; Erdem, 2019; Turgut, 1990). Owing to the semantic mapping practice, students actively participate in the process and develop positive attitudes toward learning with an increase in the quality of teaching (Dilek &Yürük, 2013: Ercives, 2010). The preparation of semantic maps is a student-specific, subjective process; therefore, researchers recommend preparing a separate evaluation rubric for each student (Gürlek & Demirkus, 2020). With timely feedback, students will not acquire information incorrectly and will correct their existing mislearning (Uysal, 2016). Our conclusion that the concepts in the "Force and Energy" unit provide meaningful learning by effectively implementing semantic mapping as homework without causing problems in terms of time and cost if the process is planned and maintained from the beginning and by giving individual feedback with the correct evaluation scale is in line with the results of the literature (Bilen, 1999).

Seventh Grade Students' Views on the Semantic Mapping Practice

The results of the structured interview form to obtain the views of the seventh grade students participating in this study on the semantic mapping practice indicate that the students reinforced the subject, demonstrating more effective learning. Another result revealed that students had more fun and were more enthusiastic as they actively participated in the process. The effectiveness of teaching increases with active participation in the learning process, and therefore, the importance of using semantic mapping emerges. Most students who participated in the application stated that they did not have negative perceptions about semantic mapping.

According to the students' opinions, the negative aspect of the semantic mapping practice was that it was timeconsuming and labor-intensive. For this reason, they generally found the implementation adequate and did not make suggestions for improvement. The existing negative thoughts reveal the need for students to develop a sense of responsibility. Suggestions for improving the semantic mapping practice were that teachers should provide and list the concepts to be used, that explanations of the concepts should be added, and that there should not be an indication of importance. These suggestions are desirable because they reduce students' responsibility and are indirectly linked to their negative opinions about semantic mapping. Based on an analysis of the related studies in the literature, previous studies have similar research results, indicating that the subject is learned and reinforced more effectively (Dilek & Yürük, 2013; Ekici, 2014; Günhan, 2009; Jillfitzgerald, Elmore, Kung & Jacson, 2017; Zorlu ve Zorlu, 2020, 2021). The results that semantic maps involve students more actively in the process with the implementation of semantic maps as homework in the experimental group are in parallel with the results in the literature (Aktepe, Cepheci, Irmak, & Palaz, 2017; Badr & Abu-Ayyash, 2019; Demir & Sezek, 2009; Gürlek & Demirkus, 2020). In this regard, the use of semantic mapping is recommended to achieve effective teaching process outcomes. Additionally, suggestions for improving the implementation process, making the method more widespread, and measuring the information learned with evaluation questions at the end of the implementation are similar to the results of this study (Badr & Abu-Ayyash, 2019; Dilek & Yürük, 2013; Ekici, 2014; Günhan, 2009; Gürlek & Demirkus, 2020). Based on the results, the process should be supported with evaluation questions at the end of the semantic mapping implementation, and its use should be expanded to different levels and courses.

Recommendations

- Semantic mapping implementation can be planned and executed at different grade levels to explore the impact of different variables.
- In this study, researchers selected the experimental group using simple sampling methods and reached the results on a limited scale. Future research can be conducted by expanding the sample area or in schools with different characteristics.
- Our study results reveal that semantic mapping positively affects student performance and attitudes. From this perspective, the use of semantic mapping in the science education process can be expanded.
- Our study results show that semantic mapping influences meaningful conceptual learning and, thus, academic achievement. To popularize its use, informative seminars can be given to educators about semantic mapping.

Acknowledgements or Notes

This research was carried out using the master's thesis work of the first author under the supervisor of the second and third authors.

Author (s) Contribution Rate

First Author's Contribution Rate: 40%, Second Author's Contribution Rate: 30%, and Third Author's Contribution Rate: 30%.

Conflicts of Interest

There aren't any potential conflicts of interest.

Ethical Approval (only for necessary papers)

Ethical permission (Meeting Date: 30.12.2021; Number: 2021/10) was obtained from Dumlupinar University institution for this research.

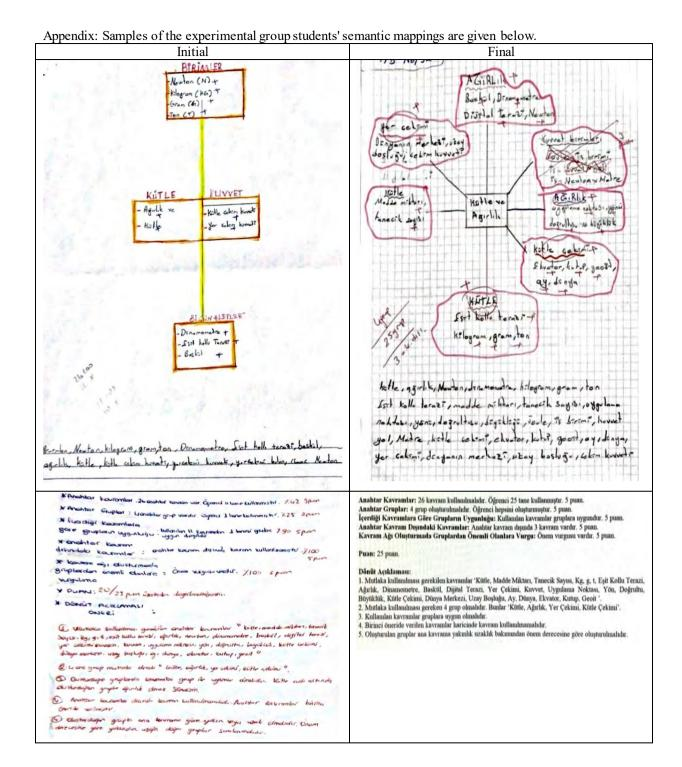
References

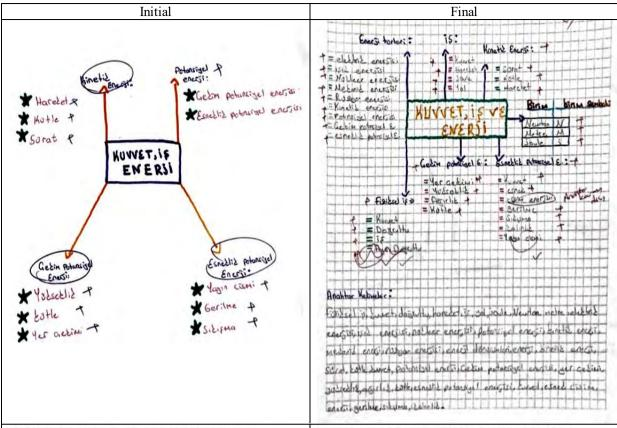
- Aksu, F. F., & Karaçöp, A. (2015). An investigation of the parental involvement in home based science learning activities in terms of some variables. *Journal of Bayburt Education Faculty (BAYEF)*, 10(1), 154-179.
- Aktepe, V., Cepheci, E., Irmak, S., & Palaz, Ş. (2017). Concept teaching in social studies and a theoretical study on techniques suitable in concept teaching. *Journal of International Social Sciences Education*, 3(1), 33-50.
- Aladağ, C. & Doğu, S. (2009). The evaluation of homeworks which are given at secondary school according to students views. *The Journal of Selcuk University Social Sciences Institute*, (21), 15-23.

- Arslan, A. (2021). The effect of science homework with educational games content on the academic achievement of secondary school students and students' opinions on educational game content homeworks (Publication No. 695012) [Master's thesis, Necmettin Erbakan University, Konya]. Databases of National Thesis Center of the Council of Higher Education.
- Badr, H. M., & Abu-Ayyash, E. A. S. (2019). Semantic mapping or rote memorisation: Which strategy is more effective for students' acquisition and memorization of 12 vocabulary? Journal of Education and Learning, 8(3), 158-174.
- Barut, D. B. (2020). The effect of TGA activities supported by concept networks on laboratory attitudes, anxieties and scientific process skills of pre-service science teacher candidates (Publication No. 616350) [Master's thesis, Gazi University, Ankara]. Databases of National Thesis Center of the Council of Higher Education.
- Berionni, A., & Oliva Baldón, M., (2006). Models of social constructivism, laboratory teaching and concept maps to build scientific knowledge and organize concept network-teaching experiences in first level education in Italian schools. Proceedings from CMC 2004: First International Conference on Concept
- Bilen, M. (1999). Plandan uygulamaya öğretim (5th ed.). Ankara: Anı Yayıncılık.
- Büyükbıcakcı, E. (2018). Investigation of the effect of project based learning method on academic success for computerized accounting applications course in higher education. Journal of Accounting and Taxation Studies, 378-393. https://doi.org/10.29067/muvu.340785
- Büyükkaynak, E., Ok, Z., & Aslan, O. (2016). Science teachers' views on out-of-school learning environments in science education. Kafkas University Journal of the Institute of Social Sciences, 43-60. https://doi.org/10.9775/kausbed.2016.032
- Büyüktokatlı, N. (2009). The investigate of elementary teacher views on homework practices (Publication No. 234842) [Master's thesis, Selçuk University, Konya]. Databases of National Thesis Center of the Council of Higher Education.
- Can, A. (2014). Spss ile bilimsel araştırma sürecinde nicel veri analizi. Ankara: Pegem Akademi.
- Demir, A., & Sezek, F. (2009). İlköğretim sekizinci sınıf fen ve teknoloji dersi genetik ünitesindeki kavram yanılgılarının giderilmesinde grafik materyallerin etkisi. Journal of Uludag University Faculty of Education, 22(2), 573-587.
- Dilek, Y., & Yürük, N. (2013). Using semantic mapping technique in vocabulary teaching at pre-intermediate level. Procedia-Social and Behavioral Sciences, 70, 1531-1544.
- Ekici, D. İ. (2014). The perceptions and views about problem solving process of preservice science teachers. Procedia-Social and Behavioral Sciences, 141, 308-312.
- Engür, F. (2006). The effect of the method of the concept map on learning levels for teaching of physics (Publication No. 241813) [Master's thesis, Yeditepe University, İstanbul]. Databases of National Thesis Center of the Council of Higher Education.
- Epstein, J. L. (1988). Homework practices, achievements, and behaviors of elementary school students. Report No. 26. Retrieved from https://eric.ed.gov/?id=ED301322.
- Erciyes, G. (2010). Öğretim yöntem ve teknikleri. Ş. Tan (Edit.) Öğretim İlke ve Yöntemleri içinde (ss. 253-374). Ankara: Pegem Akademi.
- Erdem, Y. S. (2019). Teaching and learning at tertiary-level vocational education: A phenomenological inquiry into teachers', students' and administrators' perceptions and experiences (Publication No. 566256) [Doctoral dissertation, Orta Doğu Teknik University, Ankara]. Databases of National Thesis Center of the Council of Higher Education.
- Ersoy, A., & Anagün, Ş. S. (2009). Elementary teachers' views about homework process in science and technology course. Necatibey Faculty of Education Electronic Journal of Science and Mathematics Education, 3(1), 58-79.
- Evrekli, E., & Balım, A. G. (2010). The effect of use of mind mapping and concept cartoons in science and technology education on students' academic achievements and inquiry learning skill perceptions. The Western Anatolia Journal of Educational Sciences (WAJES), 1(2), 76-98.
- Fitzgerald, W. J., Elmore, J., Kung, M., & Stenner, A. J. (2017). The conceptual complexity of vocabulary in elementary-grades core science program textbooks. Reading Research Quarterly, 52(4), 417-442. https://doi.org/10.1002/Rrg.184
- Gobert, J. D., & Clement, J. J. (1999). Effects of student-generated diagrams versus student-generated summaries on conceptual understanding of causal and dynamic knowledge in plate tectonics. Journal Of Research in Science Teaching: The Official Journal of the National Association for Research in *Science Teaching*, *36*(1), 39-53.
- Günhan, F. O. (2009). The effect of concept mapping on learner success: A meta-analytic study (Publication No. 231794) [Doctoral dissertation, Marmara University, İstanbul]. Databases of National Thesis Center of the Council of Higher Education.

- Gürlek, M., & Demirkuş, N. (2020). Application of concept analysis tables, concept networks and concept maps in high school botanical education. YYU Journal of Education Faculty, 17(1), 1391-1414. https://doi.org/10.33711/yyuefd.838442
- Heimlich, J. E., & Pittelman, S. D. (1986). Semantic mapping: Classroom applications. Newark, DE: IRA Publications.
- Johnson, A. P. (2015). Eylem araştırması el kitabı (2. Ed.). [A short guide to action research.] (Çeviri Edit ör Y. Uzuner ve M. Özten-Anay) Ankara: Anı. (Orijinal yayın tarihi, 2012).
- Karamustafaoğlu, O. (2009). Main trends on science and technology education. Kastamonu Education Journal, 17(1), 87-102.
- Kaya, V. H., & Kaya, E. (2018). Are homework and extra lessons necessary for increasing science achievement?. Anatolian Journal of Teacher, 2(1), 48-62.
- Koponen, I. T., & Nousiainen, M. (2019). Pre-service teachers' knowledge of relational structure of physics concepts: finding key concepts of electricity and magnetism. Education Sciences, 9(1), 1-25.
- Kücükahmet, L. (2001). Öğretim ilke ve vöntemleri. Ankara: Nobel Akademik Yayıncılık.
- Macbeath, J. & Turner, M. (1990). Learning out of school: Homework, policy and practice. A Research Study Commissioned by The Scottish Education Department. Sales And Publications, Jordanhill College,
- McIntosh, A. (1995). Conceptual teaching + semantic mapping = discovering connections. Perspectives in Education and Deafness, 14(1), 11-17.
- Meydan, H. (2018). Development of the meaningful learning selfawareness scale. Journal of Values Education, 16(36), 95-118.
- Ministry of National Education [MoNE], (2018). İlköğretim kurumları fen bilimleri dersi öğretim programı [Primary education institutions science course curriculum]. Ankara: Board of Education.
- Morgan, G. A., Leech, N. A., Gloeciner, G. W., & K. C., Barret. (2004). SPSS for introductory statistic, use and interpretation (2th ed.). Mahwah, New Jersey London: Lawrence Erlbaun Associate Publishers.
- Özden, B. (2019). The effect of science teaching based on common knowledge construction model on cognitive, affective and psychomotor learning of seventh grade students. (Publication No. 549379) [Doctoral dissertation, Adnan Menderes University, Aydın]. Databases of National Thesis Center of the Council of Higher Education.
- Öztürk, A. (2019). A study of the professional burnout levels and mobbing perceived by academics to various variables. IBAD Journal of Social Sciences, 314-325. https://doi.org/10.21733/ibad.618393
- Patrizi, C., Ice, P., & Burgess, M. (2013). Semantic mapping of learning assets to align curriculum and evidence learning effectiveness in business education. Business Education & Accreditation, 5(1), 117-228.
- Reza, N. A., & Azizah, N. A. (2019). Semantic mapping strategy on students' vocabulary learning result. Lingua Jurnal Pendidikan Bahasa, 15(2), 27-34. doi:10.34005/lingua.v15i2.357
- Sinan, O. (2007). Prospective science teachers' conceptual level of understanding on enzymes. Necatibey Faculty of Education Electronic Journal of Science and Mathematics Education, 1(1), 1-22.
- Södervik, I., Nousiainen, M., & Koponen, I. T. (2021). First-year life sciencestudents' understanding of the role of plants in theecosystem-a concept network analysis. Education Sciences, 11(8), 369-383. https://doi.org/10.3390/educsci11080369
- Tuna, F. (2013). The impact of concept network method on students' academic achievement in secondary school geography education and students' perceptions of implementation. Kastamonu Education Journal, 21(3), 985-996.
- Turgut, M. F. (1990). Türkiye'de fen ve matematik programlarını yenileme çalışmaları. Hacettepe University Journal of Education, 5(5), 1-14.
- Ülküdür, M. A. (2016). The effect of project based learning and game based learning activities to the achievement, attitude and motivation. (Publication No. 456122) [Masters' thesis, Amasya University, Amasya]. Databases of National Thesis Center of the Council of Higher Education.
- Üstünel, M. (2016). The Impact of homework on academic achievment: A meta analysis study. (Publication No. 421504) [Doctoral dissertation, Akdeniz University, Antalya]. Databases of National Thesis Center of the Council of Higher Education.
- Uysal, Ö. (2016). Harmanlanmış öğrenme ortamında proje tabanlı öğrenmenin gerçekleştirilmesi. Açıköğretim *Uygulamaları ve Araştırmaları Dergisi*, 2(2), 89-113.
- Yavuz, S. (2006). Evaluation of the effect of project-based learning model on chemistry education students environmental knowledge and attitudes towards environment. (Publication No. 182219) [Doctoral dissertation, Hacettepe University, Ankara]. Databases of National Thesis Center of the Council of Higher Education.
- Zorlu, F., & Zorlu, Y. (2020). Improving learning preservice science teachers' concepts of microscope subject. International Journal Society Researches, 15(25), 3582-3600. of https://doi.org/10.26466/opus.647849

- Zorlu, Y., & Sezek, F. (2016). The investigation of effects to learning together method with modeling based learning method on constructivist learning environment. Ekev Akademi Dergisi, 68, 415-430.
- Zorlu, Y., & Sezek, F. (2020). An investigation of the effect of students' academic achievement and science process skills application together with cooperative learning model and the modeling based teaching method in teaching science courses. International Journal of Progressive Education, 16(4), 135-157. https://doi.org/10.29329/ijpe.2020.268.9
- Zorlu, Y., & Zorlu, F. (2021). Investigation of prospective science teachers' understandings on ergastic substances with the semantic mappings. International Journal of Psychology and Educational Studies, 8(1), 86-98. https://doi.org/10.17220/ijpes.2021.8.1.199





Anahtar Kavramlar: 35 kavram kullanılmalidir. Öğrenci 13 tane kullanımıştır. 2 puan.
Anahtar Gruplar: 4 grup oluşturulmalidir. Öğrenci 3 tane oluşturmuştur. 4 puan.
İçerdiği Kavramları Göre Grupların Üygunluğu: Kullanılan kavramlar grupların uygundur. 5 puan.
Anahtar Kavram Dışındak Kavramları. Anahtar kavram dışında kavram yoktur. 5 puan.
Kavram Ağı Oluşturmada Gruplardan Önemli Olanlara Vurgu: Önem vurgusu yoktur. 0 puan.

Puan: 16 puan

Dönüt Açıklaması:

1. Mutlaka kullanılması gerekilen kavramlar 'Fiziksel iş, kuvvet, doğrultu, hareket, iş, yol, joule, Newton, metre, elektrik enerjisi, 1şık enerjisi, nüklere enerji, potansiyel enerji, kinetik enerji, mekamik enerji, nüzgar enerjisi, enerji döngümleri, enerji, kinetik enerji, sürat, külle, kuvvet, potansiyel enerji, çekim potansiyel enerjis, yer çekimi, yükseklik, ağırlık, kütle, esneklik potansiyel enerjisi, kuvvet, eanek cisim, enerji, gerilme, sıkışma, kalınlık'.

2. Mutlata kullanılması gereken 4 grup olmalıdır. Bunlar 'Fiziksel iş, Kinetik Enerji, Çekim Potansiyel Enerjisi, Esneklik Potansiyel Enerjisi'.

3. Kullanılan kavramlar guplara uygan olmalıdır.

4. Birinci öneride verilen kuvramlar haricinde kavram kullanılmamalır.

- ulan gruplar ana kavrama yakınlık uzaklık bakımından önem derecesine göre oluşturulmalıdır

Anahtar Kavramlar; 35 kavram kullanılmalıdır. Öğrenci 35 tanc kullanmıştır. 5 Puan Anahtar Gruplar: 4 grup oluşturulmalıdır. Öğrenci 4 tanc oluşturmuştur. 5 puan. İçerdiği Kavramlara Göre Grupların Üygunluğu: Kullanılan kavramlar gruba uygundur. 5 puan. Anahtar Kavram Dışındaki Kavramlar: Anahtar kavram dışında 1 tanc kavram vardır. 5 puan. Kavram Ağı Oluşturmada Gruplardan Önemli Olanlara Vurgu: Öncm yurgusu vardır. 5 puan.

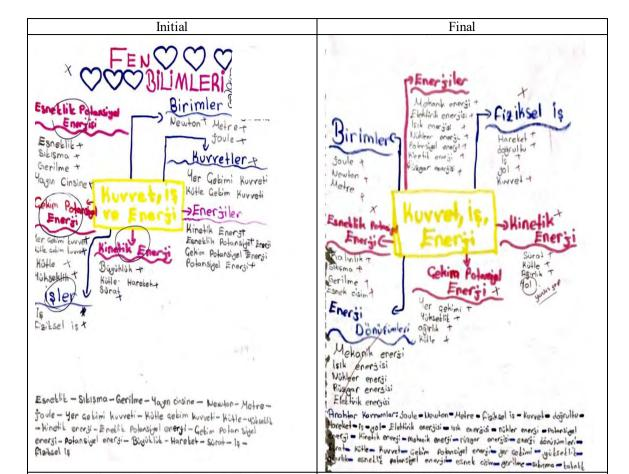
- Dönüt Aşıldaması:

 I. Mutlaka kullanılması gerekilen kavramlar 'Fiziksel iş, kuvvet, doğrultu, hareket, iş, yol, joule, Newton, metre, elektrik enerjis, işak enerjisi, nükler enerji, ipatansiyel enerji, kinetik enerji, mekanik enerji, rüzgir enerjis, enerji dönüşümleri, enerji, kinetik enerji, attat, kutle, kuvvet, potansiyel enerjis, yer çekim, yükseklik, ağırılık, küle, esneklik potansiyel enerjisi, kuvvet, esnek cisim, enerji, gerilme, sıkışma, kalınlık'.

 Z. Mutlaka kullanılması gereken 4 grup olmalıdır. Bunlar 'Fiziksel iş, Kinetik Enerji, Çekim Potansiyel Enerjisi, Esneklik Potansiyel Enerjisi'.

 3. Kullanılma kezengelar genulara uyanı olmalıdır.

- Emerjasi, Esanektir Fotanosyel Emerjasi . 3. Kullanılan kavramlar gruplara uygan olmalıdır. 4. Birinci öneride verilen kavramlar haricinde kavram kullanılmamalıdır. Cisim enerjisi anahtar kavram
- Soluşturulan gruplar ana kavrama yakınlık uzaklık bakımından önem derecesine göre oluşturulmalıdır.



Anahtar Kavramlar: 35 kavram kullanılmalıdır. Öğrenci 20 tanc kullanımıştır. 3 Puan Anahtar Gruplar: 4 grup oluşturulmalıdır. Öğrenci hepsini oluşturmuştur. 5 puan. Içerdiği Kavramlara Göre Grupların Uygunluğu: Kullanılan kavramlar gruplara uygundur. 5 puan. Anahtar Kavram Dışındaki Kavramlar: Anahtar kavram dışında kavram yoktur. 5 puan. Kavram Ağı Oluşturmada Gruplardan Önemli Olanlara Vurgu: Önem vurgusu vardır. 5 puan.

Puan: 23 puan.

- Dönüt Açıklaması:

 1. Mutlaka kullanılması gerekilen kavramlar 'Fiziksel iş, kuvvet, doğrultu, hareket, iş, yol, joule, Newton, metre, elektrik enerjisi, ışık enerjis, nükleer enerji, potansiyel enerji, kinetik enerji, mekanik enerji, rüzglar enerjisi, enerji dönüşümleri, enerji, kinetik enerji, sürat, kütle, kuvvet, potansiyel enerjisi, çekim potansiyel enerjisi, yer çekimi, yükseklik, ağırlık, kütle, esneklik potansiyel enerjisi, kuvvet, esnek cisim,
- enerji, gerlime, sikisma, kalınlık'.

 2. Mutlaka kullanılması gereken 4 grup olmalıdır. Bunlar 'Fiziksel iş, Kinetik Enerji, Çekim Potansiyel Enerjisi, Esneklik Potansiyel Enerjisi'.

- Energisi, Esseksik Fotansiyet Energisi ;

 3. Kullanilan kavramlar gruplara uygun olmalidir.

 4. Birinci öneride verilen kavramlar haricinde kavram kullanılınamalıdır.

 5. Oluşturulan gruplar ana kavrama yaktınlık uzaklık bakımından önem derecesine göre oluşturulmalıdır.

Anahtar Kavramlar: 35 kavram kullanılmalıdır. Öğrenci 30 tane kullanmıştır. 5 Puan Anahtar Gruplar: 4 grup oluşturulmaldır. Öğrenci hepsini oluşturmuştur. 5 puan. İçerdiği Kavramlara Göre Grupların Uygunluğu: Kullanılan kavramlardan 1 tanesi gruba uygun

tkerugi, Naturan degildir. 5 puan. Anahtar Kavram Disindaki Kavramlar: Anahtar kavram disinda kavram yoktur. 5 puan. Kavram Ağı Oluşturmada Gruplardan Önemli Olanlara Vurgu: Önem vurgusu vardır. 5 puan.


Puan: 25 puan

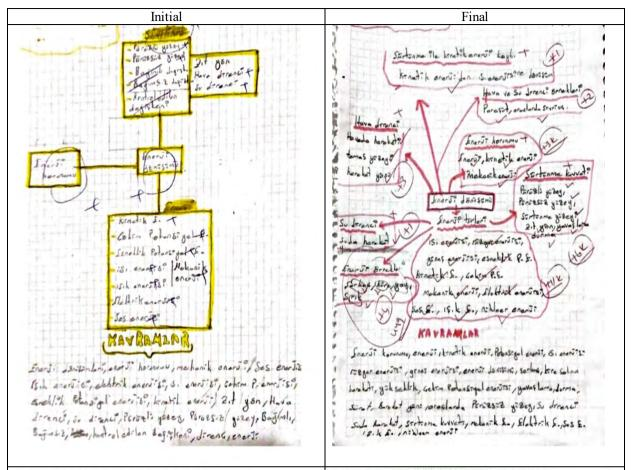
Dönüt Acıklaması:

Doubt vytastimism.

I. Mutlaka kullaniması gerekilen kavramlar 'Fiziksel iş, kuvvet, doğrultu, hareket, iş, yol, joule, Newton, metre, elektrik enerjis, sışık enerjis, nüklerer enerji, potansiyel enerji, kinetik enerji, mekanık enerji, rüzgür enerjisi, enerji donüşulmeri, enerji, kinetik enerji, sırık elik, kuvvet, potansiyel enerji, eckim, potansiyel enerjisi, yek çekimi, yükseklik, ağırlık, kütle, esneklik potansiyel enerjisi, kuvvet, esnek cisim.

- potatistyre telepis, vickima, kaistulik, cenerji, gerilme, sisiyana, kalinluk, 2. Mutlaka kullanılması gereken 4 grup olmalıdır. Bunlar 'Fiziksel iş, Kinetik Enerji, Çekim Potansiyel Enerjisi, Esneklik Potansiyel Enerjisi'. S. Kullanılma karvamlar gruplara uygun olmalıdır. Yol kavramı gruba uygun değildir. 4. Birinci önerde verilen kavramlar haricinde kavram kullanılmamalıdır. 5. Oluşturulan gruplar ana kavrama yakınlık uzaklık bakımındun önem derecesine göre oluşturulmalıdır.





Anabtar Kavramlar: 37 kavram kullanılmalıdır. Öğrenci 15 tane kullanmıştır. 2 puan. Anabtar Gruplar: 4 grup oluşturulmalıdır. Öğrenci 3 tane oluşturmuştur. 4 puan. İçerdiği Kavramlara Göre Grupların Uygunluğu: Kullanılan kavramlardan 3 tanesi gruba uygun

değildir. 2 puan.
Anahtar Kavram Dışımdaki Kavramlar; Anahtar kavram dışında 3 tane kavram vardir. 2 puan.
Kavram Ağı Oluşturmada Gruplardan Önemli Olanlara Vurgu: Önem vurgusu yetersizdir ama vardır. 3 puan.

Puan: 13 puan

Puani: 13 puan.

Dönüt Açıklaması:

1. Mutlaka kullanılması gerekilen kavramlar 'Enerji korunumu, enerji, kinetik enerji, potansiyel enerji, ist enerjisi, rizrgir enerjisi, güneş enerjisi, enerji dönüşümü, sarkaç, küre, salınım hareketi, yükseklik, çekim potansiyel enerjisi, sirint kuvvet, yükseklik, yay, sırık, hareket, esneklik potansiyel enerji, savaşlama, durma, sirar, hareket yönü, ağırık, sürünüme vüzeyi, pürüdü yüzey, pürüdü yüzey, pürüdü yüzey, pürüdü yüzey, pürüdü yüzey, hava direnci, havada hareket, temas yüzeyi, hareket yönü, araşlarda pürüzsüz yüzey, araşlarda sivri uç, su direnci, sada hareket, sürünüme kuvvetü, ''

2. Mutlaka kullanılması gereken 4 grup olmalıdır. Bunlar 'Enerji Korunumu, Enerji Dönüşümü, Sürünme ike kinetik Enerji Kaybu, Hava ve Su Direnci'.

3. Kullanılan kavramlar guplara uygun olmalıdır. Bağımlı, bağımsız, kontrol edilen değişken kavramları gurba uyun değildir.

4. Birinci önerde verilen kavramlar haricinde kavram kullanılmamalıdır. Bağımlı, bağımsız, kontrol edilen değişken kavramları anahtar kavram dışındadır.

5. Oluşturulun gruplar ana kavrama yakınlık uzaklık bakımından önetu derecesine göre oluşturulmalıdır.

Anahtar Kavramlar: 37 kavram kullanılmalıdır. Öğrenci 31 tane kullanımıştır. 5 puan.
Anahtar Gruplar: 4 grup duşturulmalıdır. Öğrenci 4 tane duşturmuştur. 5 puan.
İçerdiği Kavramları Göre Grupların Uygunluğu: Kullanılan kavramlardan 4 tanesi gruba uygun
değildir. 5 puan.
Anahtar Kavram Dışındald Kavramlar: Anahtar kavram dışında kavram yoktur. 5 puan.
Kavram Ağı Oluşturmada Gruplarılan Önemil Olanlara Vargur Önem vugusu vardır. 5 puan.

Dönüt Açıklaması:

1. Mutlaka kullanılmana gerekilen kayramlar 'Enerji korumumu, enerji, kinetik enerii, potarasiyel enerji. sı.

1. Mutlaka kullanılmana gerekilen kayramlar 'Enerji konumumu, enerji, kinetik enerji, potarasiyel enerji. sı.

2. Enerjis, füzde enerjis, sünak kuvvet, vilsekilik, yay, sırık, harveket, esneklik potansiyel enerji, yavışalman, durma, sürat, harveket yönü, galık, sürtümuş kivyet, pürütüly üzey, pürüzüly üzey, pürüzüly üzey, pürüzüly üzey, araçlarda sivri üç, su direnci, havada hareket, itemaş yüzeyi, harveket yönü, araçlarda pürüzsüz yüzey, araçlarda sivri üç, su direnci, sada hareket, itetitüme kivveti'.

2. Mutlaka kullanılman şereken 4 grup olmaladır. Bunlar 'Enerji Korumumu, Enerji Dönüşümü, Sürünme ite Kinetik Enerji köyl, Hava ve Su Direnci'.

3. Kullanılanı kavramlar gruplara uygun olmaladır. Sarkaç, küre, yay, sırık kavramları gruba uygun değildir.

- değildir. 4. Birinci öneride verilen kavranılar haricinde kavram kullanılmanıalıdır. 5. Oluşturulan gruplar ana kavrama yakınlık uzaklık bakınından önem derecesine göre oluşturula