

Epistemological Conceptions in Teacher Education: A Study with Students from Luanda

Eufrásia Corrêa Victor 回 Evora University, Portugal

Maria Conceição Costa 回 Aveiro University, Portugal

Jorge Bonito 回 University of Evora, Portugal

To cite this article:

Victor, E. C., Costa, M. C., & Bonito, J. (2021). Epistemological conceptions in teacher education: A study with students from Luanda. International Journal of Research in Education and Science (IJRES), 7(2), 479-504. https://doi.org/10.46328/ijres.1759

The International Journal of Research in Education and Science (IJRES) is a peer-reviewed scholarly online journal. This article may be used for research, teaching, and private study purposes. Authors alone are responsible for the contents of their articles. The journal owns the copyright of the articles. The publisher shall not be liable for any loss, actions, claims, proceedings, demand, or costs or damages whatsoever or howsoever caused arising directly or indirectly in connection with or arising out of the use of the research material. All authors are requested to disclose any actual or potential conflict of interest including any financial, personal or other relationships with other people or organizations regarding the submitted work.



This work is licensed under a Creative Commons Attribution-NonCommercial-ShareAlike 4.0 International License.



International Journal of Research in Education and Science (IJRES) is affiliated with the International Society for Technology, Education, and Science (ISTES): www.istes.org



https://doi.org/10.46328/ijres.1759

Epistemological Conceptions in Teacher Education: A Study with Students from Luanda

Eufrásia Corrêa Victor, Maria Conceição Costa, Jorge Bonito

Article Info	Abstract
Article History	Epistemology plays an important role in detecting learning difficulties in a given
Received: 23 August 2020 Accepted: 18 March 2021	field of knowledge and in directing strategies to eliminate them. This quantitative study aimed to get to know the perceptions of 624 students, related to the nature of science and science teaching and learning. The cross-sectional survey, based on the Inventory of Teacher's Pedagogical & Scientific Beliefs (INPECIP) questionnaire, was applied to the students who attended the 10th, 11th and 12th grades of teacher training courses, in a school in Luanda. The
Keywords	results reveal a clear majority agreement with the theoretical and conceptual
Epistemological conceptions Science image	frameworks presented, in decreasing manner, from the "didactic model" through
Learning theories	the "learning theory", the "image of Science" and the "teaching methodologies".
Personal didactic model Teaching methodologies	The regression model highlights that the course attended clearly influences the epistemological conceptions of the respondents.

Introduction

Conceptions about conceptions, that is, knowledge about knowledge, are particularly important to favor the transition from simple to complex. Porlán (1993) argues that the degree of complexity of a subject's ideas about the nature of knowledge, its forms of organization and change, and the role they can play in the cognitive system, favor processes of generalization, transfer and integration between partial areas of personal knowledge, both in themselves and in others. Some studies categorically highlight the relationship that exists between the epistemological conceptions that science teachers keep and those that their students develop (Bonito, 2012; Martín del Pozo, 1994; Porlán, 1989; Vazquez, Manassero, García-Carmona, & Montesano, 2016). Teachers' conceptions, particularly those associated with disciplinary epistemology and natural epistemology, play an important role in planning, evaluation and decision-making.

Some studies from the 2000s reveal that students have an absolutist / empirical view of science (Kang, Scharmann, & Nonh, 2005; Kichawen, Swaun, & Monk, 2004). Others, from the same period, point out that the variety of sources of out-of-school information influence the construction of students' conceptions about science, the most important influence being the image transmitted (Dhingra, 2003; Dogan & Abd-El-Khalick, 2008). In this context, cultural factors and socioeconomic and educational levels also seem to have some influence.

Epistemology and the history of science play an important role in detecting learning difficulties in each field of knowledge and in directing strategies to eliminate them (Duschl, 1997; Giordan & Vecchi, 1988), and the identification of epistemological obstacles presents itself as a solution for changing science teaching (Giordan & Vecchi, 1988). Epistemology thus presents itself as a guide for the teaching of science: it assumes an explanatory role on the basic principles adopted by science and on challenging empiricism. Hence, already in the 1980s, Giordan and Vecchi (1988) came to defend that the identification of epistemological obstacles is fundamental for the transformation of science teaching, as they are intrinsic to the knowledge process and constitute themselves as accommodations to what has already been known.

These obstacles can be external or internal in nature and inhibit or hinder scientific development. For Bachelard (1979), it is based on these obstacles that scientific knowledge must be approached, because for learning to happen it is necessary that the student be presented with reasons to evolve. Among the various epistemological obstacles, Bachelard (1977) highlights the tendency to rely on previous knowledge or previous experience, and points out the importance of error.

Recent studies reveal that concrete and targeted didactic interventions promote the progression of students' ideas towards the construction of ideas closer to those desired in science, with the overcoming of several obstacles that result in an erroneous image of science, namely the empiricist, individualistic, immediate idea, absolutist or procedural (Escrivà-Colomar & Rivero-García, 2017). Many works from the 1980s reveal that teachers of basic and secondary education have inadequate conceptions about the nature of science, manifested in a simplified and distorted image, forgetting its historical-philosophical aspects. It is thus expected that this vision will be transferred and will remain with their students.

On the other hand, these teachers' conceptions about science teaching and learning are diverse and influence the way they act in teaching practice. Hashweh's (1996) work already realized that points of view close to constructivism are more likely to use more appropriate approaches to achieve conceptual change and more often use more effective teaching strategies. These teachers tend to positively value these strategies. The aim of this study is to identify the predominant conceptions of students at a teacher training school in Luanda, Angola, related to the nature of science and the teaching and learning of sciences.

Method

Participants

Simple random probabilistic sampling in each class of each course (confidence index = 0.05, sampling error = 5%). 624 students (age = 18.7; STDEV = 3.50, age group 18-22 years). 325 (52,1%) women and 299 (47,8%) man. 164 (18.3%) of History and Geography, 198 (18.6%) of Biology and Chemistry, and 262 (15.2%) of Mathematics and Physics (Table 1).

Courses	Classes	Population	Sample
			$\alpha = 0.05, e = 5\%$
			f (%)
Biology and Chemistry	10^{th}	62 (25.3)	54 (27.3)
	11^{th}	52 (21.1)	46 (23.2)
	12^{th}	131 (53.5)	98 (49.5)
Sub-total		245 (31.2)	198 (31.7)
History and Geography	10^{th}	60 (32.2)	53 (32.3)
	11^{th}	41 (22.0)	41 (25.0)
	12^{th}	85 (45.7)	70 (42.7)
Sub-total		186 (23.7)	164 (26.3)
Mathematics and Physics	10^{th}	184 (52.0)	125 (47.7)
	11^{th}	121 (34,2)	93 (35.5)
	12^{th}	49 (13.8)	44 (16.8)
Sub-total		354 (45.1)	262 (42.0)
TOTAL		785	624

Table 1. Population and Sample for Each Class and Course

Information Collection Instruments

Cross-sectional data collection was carried out by applying a questionnaire adapted from the Inventory of Teacher's Pedagogical & Scientific Beliefs (INPECIP) questionnaire, by Porlán (1989), with four dimensions, each with 14 items: nature of science, learning theories, didactic models and teaching methodologies. The version of INPECIP used resulted from the translation, adaptation, and restructuration of the original matrix to fit the reality of Angola, having been submitted to the appreciation of a panel of expert judges, made up of two university professors in the area of Educational Sciences. The analysis of these judges resulted in the identification of some weaknesses, namely problems of understanding, which contributed to a new wording of some statements. After integrating the suggestions pointed out by the panel of judges, a pilot questionnaire was applied to a teacher from another educational institution, that teaches at the teacher training level. It was noticed that this individual did not reveal any doubts filling the questionnaire. This sequence of procedures resulted in the final version.

The order in which the items in the questionnaire appeared was determined at random, using a table of random numbers. This procedure aimed to avoid groupings by category, to prevent the importance of one statement from being considerably influenced by another. Respondents were asked to express their degree of disagreement and agreement with the statements of INPECIP, using a Likert scale for this purpose: total disagreement, disagreement, do not know / undecided, agreement, total agreement. If we consider the set of 56 items that make up the variable epistemological conceptions, the determined reliability is between moderate to high, with an average value of Cronbach's alfa = 0.812.

Procedure

The first contacts with the school took place in October 2015. The project was presented to the director and his acceptance and agreement for the study in that educational institution was collected. Teachers from classes in the 10th, 11th and 12th grades were contacted. Before the distribution of the questionnaires, the objectives of the study were presented and the importance of the work regarding the improvement of the teaching practices and the consequent gains in student's learning was explained. The questionnaires were applied between June 2, 2016 and January 3, 2017.

In the development of the work, the ethical principles of research in Social Sciences were respected. All respondents signed an informed consent form to participate in the study. Anonymity has been preserved. The collected information was treated and analyzed using descriptive and inferential statistics.

Results and Discussion

Science Image

The results reveal that 78.5% agrees with the items presented regarding the image of science. In this dimension, 11.4% of students expressed their indecision / lack of knowledge. The modal class is "agreement" (see Figure 1).

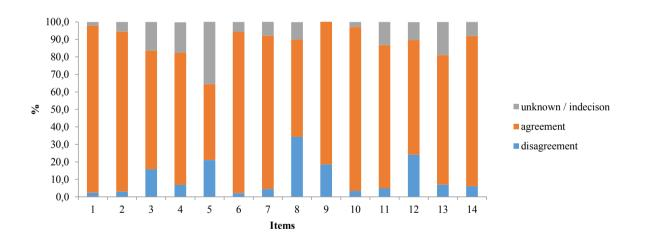


Figure 1. Conceptions about the Image of Science, Conveyed by Students

The three statements that bring together the greatest consensus, at the level of agreement, with 95.5% and 93.7% and 92.3% of choices, respectively, are: item 1 ("All scientific research begins with the systematic observation of the phenomenon being studied"), item 10 ("The researcher tests the truth or falsehood of the working hypothesis through experiment") and item 6 ("The effectiveness and objectivity of scientific work resides in following faithfully the ordered phases of the scientific method: observation, hypothesis, experiment, and construction of theories"). Item 5 ("In the observation of reality, it is impossible to avoid a certain degree of distortion introduced by the observer"), of a rationalist nature, is the only one that brings together a percentage

of agreement below 50% (43.4%). The highest percentage of total agreement response is recorded in item 10 (70.0%), while the maximum value for the simple agreement is attributed to item 11 ("The research process is directed by hypotheses") (44.3%).

Item 8 ("The scientific observer should not act under the influence of previous theories about the problem being studied") is the one that gathers the greatest disagreement choices (55.4%), registering the highest values for the total disagreement option (35.9%) and of simple disagreement (19.5%). All other items receive global disagreements with values below 24.1%. Items 6 and 1 have the lowest rate of disagreement, respectively 2.1% and 2.4%. The highest value for total disagreement is found in item 8. Overall, dimension I ("image of Science") gathered 78.5% agreement and 11.0% disagreement. The average percentage of indecision is 11.4%, higher than the average of disagreement by 0.4 points. Item 5 was the one that created the greatest instability at the time of the decision, gathering 35.6% of undecided answers. Item 1 is the one that is most secure with the least indecision among respondents (2.1%).

The analysis of these results makes it possible to identify the levels of formulation on the image of science that students highlight. These perspectives reveal that to obtain scientific knowledge it is necessary to resort to the scientific method, as a rigid and objective procedure. When it is considered that through experience the researcher proves whether his working hypothesis is true or false (95.5%), an empiricist-experimentalist tendency is revealed. Previous theories are considered important for the observer to base their actions on. The results reveal indecision as to the degree of deformation that the observer introduces, inferring a weakness in the logical rigor of formulating the image of Science.

The results reveal that students and teachers tend to manifest that human knowledge is the product of the interaction between thought and reality, in line with what Bunge teaches (1980), who argues that in scientific knowledge and common knowledge there is an intended rationality and objectivity and that there is a relationship of continuity and discontinuity between them. The importance of establishing hypotheses in the scientific investigation process is recognized, but they tend to disagree that the observer should not act under the influence of previous theories, which agrees with the ideas of Oizerman (1976), when referring that concepts and evidence are debatable.

Personal Didactic Model

The results reveal that 89.3% of the respondents agree with the items presented in relation to the personal didactic model. In this dimension, 6.5% express their indecision / ignorance. The modal class is "full agreement" (see Figure 2).

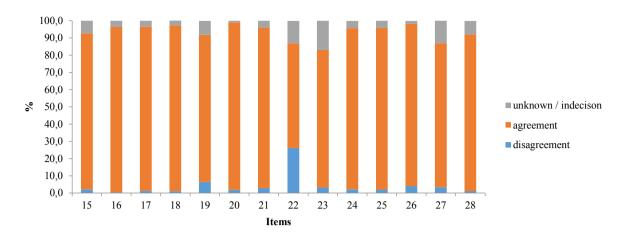


Figure 2. Conceptions about the Personal Didactic Model, Conveyed by Students

Ten items welcomed greater agreement preference, the four largest being, with frequencies greater than 95%, namely: item 20 ("The teacher must plan in full detail the tasks to be done in class by the teacher and the students to avoid improvisation") (97.1%), item 18 ("The basic objective of Didactics is to define the techniques that are most appropriate for quality teaching") (96.3%), item 16 ("Didactics has to define principles and norms to guide and orient educational practice") (95.8%) and item 17 ("The aim of Didactics is to describe and understand the teaching-learning processes that take place in the classroom") (95.2%). The consideration that the teaching-learning processes that take place in every class are complex phenomena involving innumerable factors (item 27) was the item that gathered the greatest consensus of total agreement (47.3%), despite item 20 had gathered the highest percentage of simple agreement (82.5%). Overall, the agreement rate is 56.2% and the total agreement rate is 33.1%.

In this dimension, the average degree of disagreement with the theoretical framework presented is considered low (4.2%), with a maximum value of 26.1% registered in item 22 ("The students should intervene directly in the programming and evaluation of the activities in class") and a minimum value of 0.5% in item 16 ("Didactics has to define principles and norms to guide and orient educational practice").

The greatest lack of knowledge / the greatest indecision is obtained with item 23 ("Organized and hierarchized objectives should constitute the essential instrument guiding educational practice") (17.0%). Few doubts arise related to item 20, about the teacher's mission to plan, in detail, the tasks to be performed in class to avoid improvisation (1.0% ignorance). The dimension's modal value is 5 ("Total agreement"). The recognition of the importance of a detailed planning carried out by the teacher is in line with that advocated by literature, namely by Rosário, Ferreira, and Guimarães (2001).

Learning Theories

The results show that 87.1% of the respondents agree with the items presented in relation to the personal didactic model. In this dimension, 6.7% expressed their indecision / lack of knowledge. The modal class is "full agreement" (see Figure 3).

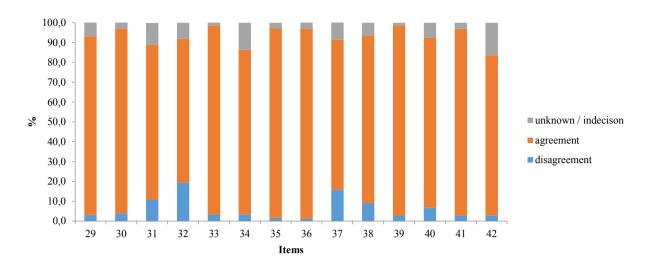


Figure 3. Conceptions about Learning Theories, Conveyed by Students

This dimension registers four items with agreement values greater than 95%: items 36 ("Scientific learning is meaningful when the students find a personal interest in what they are learning") and 39 ("Conceptual errors should be corrected by explaining the correct interpretation as often as the student needs"), *ex aequo* (95.8%); item 35 ("Learning is improved if the students relate the new content to their previous knowledge") (95.5%) and item 33 ("Science learning takes place when the teacher explains a scientific concept with clarity and the student is paying attention") (95.2%). No proposition registers a value below 72.5%, found in item 32, "The students have the capacity to form conceptions about the natural and social world spontaneously, by themselves".

The item that gathered the greatest consensus of total agreement is 34 ("The science learning that is essential for the students to assimilate in school is that which is related to the comprehension of concepts"), with 55.8% of choices, with item 33 gathering the simple agreement of 71.9% of the respondents.

If attention is drawn to disagreements with the theoretical framework, it appears that the maximum value did not exceed 19.4 percentage points, recorded in item 32. The item that generates the least disagreement is that science learning is significant when the student has a personal interest related to what he learns (item 36) (1.2%), relating to item 35, which brought together only 0.2% of total disagreement. The average global disagreement is 6.2%, 5 percentage points lower than ignorance and / or indecision.

The students' personal interest in the contents (item 36) is referred being important for learning in agreement with the literature (Bonito et al., 2009; Porlán, 1989; Rebelo & Marques, 2000). The reference to the relevance of previous concepts for learning also meets the authors studied (Ausubel, Novak, & Hanesian, 1978; Pearson, 1984; Sousa, Silvano, & Lima, 2018). Respondents reveal a line of thought close to a constructivist theory, but a contrast is revealed that argues that the learning processes are related to the transmission-reception binomial, in this perspective learning the appropriation of meanings produced by a subject external to the one who learns.

Teaching Methodologies

The results show that 77.9% of the answer agrees with the items presented in relation to teaching methodologies. In this dimension, 11% express their indecision / lack of knowledge, the highest of the values recorded in the four categories. The modal class is "full agreement" (see Figure 4).

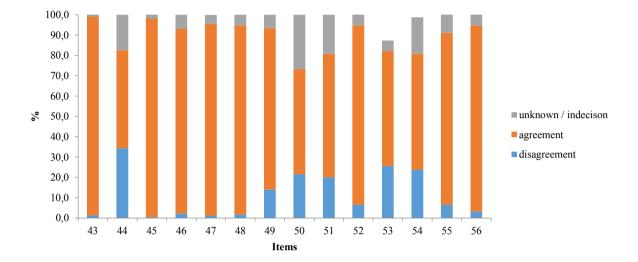


Figure 4. Conceptions about Teaching Methodologies, Conveyed by Students

In this dimension, two propositions register global agreement values above 97%, the item 43, "The students learn scientific concepts correctly when they do practical activities", (97.8%) and the item 45, "To teach science, it is necessary to explain the topics without hurrying, so as to facilitate learning" (97.6%), accompanied by another 4 propositions that have relative frequencies above 90 percentage points. The lowest global agreement is verified with item 44, "Doing problems in class is the best alternative to the traditional master-pupil method of teaching science" (48.2%). If attention is drawn to the agreement and the total agreement in isolation, items 54 ("Science teaching based on spoken explanation of the topics encourages the students' rote learning of the content") (19, 2%) and 53 ("Most science textbooks do not facilitate comprehension and learning") (20.3%) are found.

Item 44 is the one that brings together the greatest global disagreement among respondents (34.3%). About 57% of the items recorded relative frequencies equal to or less than 8.5 percentage points of global disagreement, with the lowest value (0.5%) found in item 45. The average global disagreement is 11.6% in this dimension.

Considering that each of the 4 categories of the questionnaire, related to epistemological conceptions, presents a set of 14 questions, the variables were analyzed in an aggregate way. Items 1-14, 15-28, 29-42 and 43-56 were combined into four new variables (Cat_1; Cat_2; Cat_3; Cat_4), which correspond to the questionnaire categories (see Table 2). Then, normality tests were performed for the aggregated variables (see Table 3).

Variable	n	X (STDEV)*	Ĩ×	Min*	Max*	IQR*
Cat_1	435	4.07 (0.38)	4.07	2.86	5.00	0.43
Cat_2	435	4.43 (0.33)	4.43	3.43	5.00	0.43
Cat_3	435	4.36 (0.38)	4.36	3.00	5.00	0.57
Cat_4	435	3.86 (0.38)	3.86	2.79	5.00	0.43

Table 2. Aggregate Analysis of the New Variables

* \overline{X} (STDEV) – average (standard deviation). \widetilde{X} * – median. Min – minimum. Max – maximum. IQR – interquartile range.

	n	KS te	KS test*		-Wilk test
Variable	n _	Statistic	p-value	Statistic	p-value
Cat_1	435	0.059	0.001	0.991	0.008
Cat_2	435	0.085	0.000	0.977	0.000
Cat_3	435	0.078	0.000	0.968	0.000
Cat_4	435	0.059	0.001	0.993	0.032

Table 3. Normality Tests for Aggregate Variables

KS test*: Kolmogorov-Smirnov test with Lilliefors correction.

All p-values are less than 0.05, leading to the rejection of the null hypothesis, that the variables may come from normal distributions. In a more detailed analysis, we tried to analyze whether there are statistically significant differences (for each of the new variables) depending on the variables "sex", "age", "academic qualifications - course" and "academic qualifications - year". This analysis is explained in detail only for the first factor considered, the sex of the participants. For the remaining variables, namely, "age", "academic qualifications - course" and "academic qualifications - year", only the conclusions are presented in text, the statistical analysis output tables being presented in Annex. Regarding the variable "sex", given the p-values obtained (see Table 4), the Kolmogorov-Smirnov test with Lillifors correction, and the Shapiro-Wilk test, point to the rejection of the null hypothesis of normality (except for male classes for the variables Cat_1 and Cat_4). Therefore, comparisons between classes should be performed in a non-parametric context, using the Mann-Whitney U test (see Table 5). The same conclusion can be drawn by making the analysis excluding pairwise cases.

		5	1		66 6	
Variable	Classes	Classes n		KS test*		-Wilk test
variable Cla	Classes	n _	Statistic	p-value	Statistic	p-value
Cat 1	Male	214	0.074	0.006	0.987	0.052
Cat_1	Female	221	0.096	0.000	0.983	0.008
Cat 2	Male	214	0.095	0.000	0.973	0.000
Cat_2	Female	221	0.085	0.001	0.977	0.001
Cat 2	Male	214	0.075	0.005	0.968	0.000
Cat_3	Female	221	0.089	0.000	0.964	0.000
C-4 A	Male	214	0.066	0.025	0.992	0.286
Cat_4	Female	221	0.079	0.002	0.986	0.029

		•	-			-
Variable	Class	n	Average	Me	Mann-Whitney U	Averages comparison
variable	Class	11	(STDEV)	IVIC	test	t test
Cat 1	Male	251	4.10 (0.40)	4.14	0.009*	0.032*
Cat_1	Female	270	4.02 (0.38)	4.00	0.009	0.032
Cat 2	Male	279	4.41 (0.36)	4.43	0.860	0.881
Cat_2	Female	293	4.41 (0.36)	4.43	0.800	0.881
Cat 2	Male	279	4.31 (0.38)	4.36	0.380	0.518
Cat_3	Female	296	4.33 (0.42)	4.36	0.380	0.518
Cat 1	Male	266	3.86 (0.37)	3.86	0.651	0.608
Cat_4	Female	289	3.84 (0.41)	3.86	0.651	0.608

Table 5. Mann-Whitney U Test for Crossing the "Sex" Variables with the New "Categories"

Although the most appropriate test for performing comparisons between classes is the Mann-Whitney U test, the result of the t test of comparison of means (also show in Table 5) is always in agreement with the first, at the significance level of 0.05. Differences between medians (or averages) between men and women are only considered significant for the variable Cat_1. To test whether the median (or average) of the male class can be considered significantly higher than the median of the female class, one just must divide the bilateral p-value shown in the table by two, since the p-value sought is the one which corresponds to the test whose alternative hypothesis is in accordance with the sample trend. Therefore, since the unilateral p-value obtained is less than 0.05 for both the Mann-Whitney U test and the t test), it can be concluded that the median (or the average) of the male class, with respect to the variable Cat_1.

Regarding the variable "age", according to the p-values obtained for the Shapiro-Wilk test (Table A.1), only comparisons between classes related to the variable Cat_4 can be performed in a parametric context, by performing of an ANOVA. Comparisons between classes for the remaining variables should be performed in a non-parametric context, using the Kruskal-Wallis test. According to the Kolmogorov-Smirnov test with Lilliefors correction, all multiple comparisons must be performed in a non-parametric context (Table A.2). Doing the analysis with the of pairwise exclusion cases, all multiple comparisons must also be performed in a non-parametric context. Although, in the case of the variables Cat_1 and Cat_2, multiple comparisons must be performed in a non-parametric context, the results are consistent for the Kruskal-Wallis test and for the parametric ANOVA parametric (also show in Table A.2). Therefore, it may be considered that, regarding the variables Cat_1 and Cat_2, the differences between the classes of the variable "age" should be significant. Looking at the multiple comparisons, in a non-parametric context, by performing all possible comparisons between pairs with the Mann-Whitney U test (results shown in Table A.3), it can be said that at the 0.05 significance level, there are reasons to consider that:

• For the Cat_1 variable, the median of Class 3 (variable "age") is significantly higher than the median of Class 1 (variable "age");

• For the variable Cat_2, the median of Class 4 (variable "age") is significantly higher than the median of Class 1 (variable "age");

• For the variable Cat_2, the median of Class 4 (variable "age") is significantly higher than the median of Class 2 (variable "age").

Regarding the variable "Academic qualifications – Course", the normality tests are presented in Table. A.4, and according to the result of both tests, all multiple comparisons must be performed in a non-parametric context (Table A.5). Although, for all variables Cat_1, Cat_2, Cat_3 and Cat_4, multiple comparisons must be performed in a nonparametric context, the results are consistent for the Kruskal-Wallis test and for the parametric ANOVA. We can then consider that, for the variables Cat_1, Cat_2 and Cat_3, the differences between the classes of the variable "Academic Qualifications - Course" should be significant. Proceeding to the performance of multiple comparisons, in a non-parametric context, by performing all possible comparisons between pairs with the Mann-Whitney U test (results shown in Table A.6), at the 0.05 significance level, there are reasons to consider:

a) For the Cat_1 variable, the median of Class 3 (variable "academic qualifications - course") is significantly higher than the median of Class 1 (variable "academic qualifications - course");

b) For the variable Cat_2, the median of Class 3 (variable "academic qualifications - course") is significantly higher than the median of Class 1 (variable "academic qualifications - course);

c) For the variable Cat_3, the median of Class 2 (variable "academic qualifications - course") is significantly higher than the median of Class 1 (variable "academic qualifications - course");

d) For the variable Cat_3, the median of Class 2 (variable "academic qualifications - course") is significantly higher than the median of Class 3 (variable "academic qualifications - course").

Normality tests for variable "Academic qualifications – Year" are presented in Table A.7, and, according to these results all multiple comparisons must be performed in a non-parametric context (Table A.8). Although, for all variables Cat_1, Cat_2, Cat_3 and Cat_4, multiple comparisons must be performed in a nonparametric context, the results are consistent for the Kruskal-Wallis test and for the parametric ANOVA. We can then consider that, for all variables Cat_1, Cat_2, Cat_3, Cat_3, Cat_3, and Cat_4, the differences between the classes of the variable "academic qualifications - year" should be significant. Performing all possible comparisons between pairs with the Mann-Whitney U test, in a non-parametric context, (Table A.9), it can be concluded that, at the 0.05 significance level, there are reasons to believe that:

a) For the variable Cat_1, the median of Class 2 (variable "academic qualifications - year") is significantly higher than the median of Class 1 (variable "academic qualifications - year");

b) For the variable Cat_1, the median of Class 2 (variable "academic qualifications - year") is significantly higher than the median of Class 3 (variable "academic qualifications - year");

c) For the variable Cat_2, the median of Class 2 (variable "academic qualifications - year") is significantly higher than the median of Class 1 (variable "academic qualifications - year");

d) For the variable Cat_2, the median of Class 2 (variable "academic qualifications - year") is significantly higher than the median of Class 3 (variable "academic qualifications - year");

e) For the variable Cat_3, the median of Class 1 (variable "academic qualifications - year") is significantly higher than the median of Class 3 (variable "academic qualifications - year");

f) For the variable Cat_4, the median of Class 1 (variable "academic qualifications - year") is significantly

higher than the median of Class 3 (variable "academic qualifications - year");

g) For the variable Cat_4, the median of Class 2 (variable "academic qualifications - year") is significantly higher than the median of Class 3 (variable "academic qualifications - year").

To determine the variables under study ("sex", "academic qualifications - course" and "academic qualifications - year") that prove to be predictors of epistemological conceptions (EC), a logistic regression model was tested. The EC variable was created at the expense of the sum of the variables Cat_1, Cat_2, Cat_3 and Cat_4, with an equal weighting coefficient. Given the high collinearity between the variable EC and all of the variables Cat_1, Cat_2, Cat_3 and Cat_4, none of the later can be included as a predictor variable in this model. The EC variable was transformed in the sense of taking values on a continuous scale as expected according to the classical linear regression model. The output obtained was as follows (Table 6):

Demonsterne	Non-standardi	zed coefficients	Hypothesis Testing		
Parameters	eta	Standard error	Statistics t	p-value	
Constant	2.448	0.013	184.853	< 0.001***	
Factor (sex = 1)	0^{a}	-	-	-	
Factor (sex = 2)	0.003	0.010	0.260	0.795	
Factor (course = 1)	0 ^a	-	-	-	
Factor (course = 2)	0.032	0.013	2.574	0.010*	
Factor (course = 3)	0.009	0.012	0.746	0.456	
Factor (year = 1)	0 ^a	-	-	-	
Factor (year = 2)	0.018	0.012	1.538	0.125	
Factor (year = 3)	-0.028	0.012	-2.457	0.014*	

Table 6. Logistic Regression Model for the Variable "Epistemological Conceptions" (EC)

Dependent variable: EC (Modified). Model: (Intercept), Sex, Course, Year. A - Level 1 of each factor variable is defined as the reference level. Set to zero because this parameter is redundant. * Significant correlation (0.01< p-value< 0.05); ** Very significant correlation (0.001< p-value< 0.01); *** Highly significant correlation (p-value< 0.001).

The determination coefficient and the adjusted determination coefficient were obtained for this model, giving, respectively, $R^2 = 0.047$ and $R^2 = 0.036$, values that can be considered very low and consistent with a low explanatory power of the model. However, all the predictor variables included in the model are categorical in nature, which contributes to greatly reducing the mentioned determination coefficients. Also, the evaluation of the global significance of the regression model by performing an ANOVA results in a p-value = 0.0009233, which means that the model has statistical significance. Regarding the assumptions of the regression model, normality can only be assumed at a significance level of 0.001, according to the Kolmogorov-Smirnov test with Lilliefors correction (p-value = 0.01002) or according with the Shapiro-Wilk test (p-value = 0.001288).

The estimated equation for this model is given by:

EC = 2.448 + 0.003 sex (2) + 0.032 course (2) + 0.009 course (3) + 0.018 year (2) - 0.028 year (3)

Then, the association between the variables Cat_1, Cat_2, Cat_3 and Cat_4 was investigated. Since the variables involved are on a continuous scale (but result from the aggregation of variables that were on an ordinal scale) to test the correlation between them, we can use two measures, both suitable in this situation (and whose associated non-parametric tests are more powerful than the Chi-Square test, valid for testing the existence of correlation between categorical variables). These measures are Kendall's tau b correlation coefficient and Spearman's rho correlation coefficient (see Table 7 and Table 8).

	10010 / 1100	inpurumente e			
		Cat_1	Cat_2	Cat_3	Cat_4
Cat_1	Coefficient	1	0.408	0.297	0.270
	p-value	-	0.001**	0.001**	0.001**
	n	522	493	493	477
Cat_2	Coefficient		1	0.417	0.298
	p-value		-	0.001**	0.001**
	n		573	538	518
Cat_3	Coefficient			1	0.390
	p-value			-	0.001**
	n			576	530
Cat_4	Coefficient				1
	p-value				-
	n				555

Table 7. Nonparametric Correlations (Kendall's tau_b)

* Significant correlation (0.01< p-value< 0.05); ** Very significant correlation (0.001< p-value< 0.01); *** Highly significant correlation (p-value< 0.001).

		-			
		Cat_1	Cat_2	Cat_3	Cat_4
Cat_1	Coefficient	1	0.548	0.407	0.372
	p-value	-	0.001**	0.001**	0.001**
	n	522	493	493	477
Cat_2	Coefficient		1	0.562	0.413
	p-value		-	0.001**	0.001**
	n		573	538	518
Cat_3	Coefficient			1	0.530
	p-value			-	0.001**
	n			576	530
Cat_4	Coefficient				1
	p-value				-
	n				555

Table 8. Nonparametric Correlations (Spearman's rho)

* Significant correlation (0.01< p-value< 0.05); ** Very significant correlation (0.001< p-value< 0.01); *** Highly significant correlation (p-value< 0.001).

Conclusions

The students' image of Science varies between a rationalist and an empiricist view. In a finer analysis, conceptions relate to a model of epistemological relativism, which considers scientific knowledge as a product of the interaction between thought and reality, defending the limitations of rationalism and significantly less those of empiricism. The scientific methodology approach is not adopted in its entirety, fulfilling all its stages. The role of observation is highlighted. The objectivity of the scientific method is considered. The association of knowledge and appropriation of the world, because of reflection-action, is not strengthened. Ordinary knowledge and scientific knowledge are clearly distinguished despite being read with conceptual weaknesses. As for the role of error in science, students associate it with the dynamic character of Science considering that what is accepted at a given moment may stop being sometime later. The error is also understood as a starting point for new theories and, as a result, plays an important role in the advancement of Science.

The results reveal that a personal didactic model approached the state of the art. Didactics is seen as a scientific discipline, which carried out theoretical-practical research, however, above all with a descriptive and normative character. In a finer analysis, Didactics is considered in a different way and tends to be defined as the technique of stimulating, directing, guiding the course of learning in the formation of the individual and as the path that leads the teacher to know various methods that can be used in the process of teaching and learning. The complex character of the class is recognized; therefore, the teacher must plan, in detail, the tasks to be performed, and the lesson plans are recognized as being very important for the teaching-learning processes that take place in the classroom.

Students argue that teachers should make teaching tasks compatible with those of investigation into the processes that take place in their classes; however, the student's role is the subject of divergence. Most believe that students should, in general, intervene directly in the programming and evaluation of the activities in class. The teacher has the guiding role in the teaching and learning processes by resorting to oral questions and dialogue with students. The class should be active and allow students to participate.

Work is carried out in the sense of uniformity, attending to different ethnicities and contributing to the acceptance of diversity. Adaptations are made in language and exercises, contextualizing the environment and students' experiences and transdisciplinary approaches are adopted. Motivation is recognized as a contribution to learning and it is argued that it should be maintained throughout the lesson, as it makes it dynamic and appealing. Theory tends to apply to practice.

The concept of learning is considered as a process by which the student appropriates knowledge under the guidance of the teacher and assimilates it. It is also considered a new pattern and a new way of perceiving, more or less consciously, of thinking and acting. It is the basis of the teaching and learning processes, knowing how to elaborate information, analyzing, comparing, generalizing, synthesizing, abstracting, considering that learning is significant when one is able to apply knowledge in new situations. The role of memory is valued.

It is exposed that the strategies used aim at the active participation of all students. The teacher appears as an advisor who resorts to debates, discussion and dialogue. Differentiated strategies are adopted. Expertise is a process that is not acquired quickly. To develop dexterity, it is necessary for the student to perform many laboratory practices, application exercises using formulas, definitions, and interpretations. It is manifested that social problems, health problems of students, lack of materials and numerous classes hinder the teaching process and expertise.

The importance of monitoring students' individual learning is defended. However, this monitoring is not easy when there is a high number of students per class. The monitoring of students' learning takes place through written tests, oral tests, and group work, using control questions, through daily exercises, tasks and differentiated attention.

Problem solving tends not to be worked on. Several teaching models adopted by teachers are presented, with the constructivist model being the most common.

In summary, there is a clear majority agreement, declared in the questionnaire, with the theoretical and conceptual frameworks presented. The degree of global agreement goes down from the "didactic model" (89.3%), to the "learning theory" (87.1%), the "image of science" (78.5%) and the "methodologies of teaching" (77.9%).

Acknowledgements

This work is supported by the Research Center for Didactics and Technology in the Training of Trainers (CIDTFF) (reference UID/CED/00194/2013) and Research Center for Development in Mathematics and Applications (CIDMA) (references UIDB/04106/2020, UIDP/04106/2020) through the Public Institute of Foundation for Science and Technology of the Portuguese Republic.

References

- Ausubel, D., Novak, J., & Hanesian, H. (1978). *Educational psychology: A cognitive view*. New York, USA: Holt Rinehart and Winston.
- Bachelard, G. (1977). La formation de l'espirit scientifique: contribuition à une psycanalyse de la connaissance objective. Paris, France: Editions Vrin.
- Bachelard, G. (1979). Le nouvel esprit scientifique: Contribuition à une psychanalyse de la connaissance objective. Paris, France: Editions Vrin.
- Bonito, J. (2012). Panoramas atuais acerca do ensino das ciências [Current panoramas about science teaching]. Boa Vista, Brasil: Universidade Federal de Roraima.
- Bonito, J., Pires, H., Cid, M., Saraiva, M., Trindade, V., Saragoça, J., ... Rebelo, R. (2009). Procura de práticas eficazes para um rendimento académico de sucesso: Um Estudo Longitudinal sobre a Perspetiva dos Estudantes dos Ensinos Secundário e Superior [Search for effective practices for successful academic performance: A Longitudinal Study on the Perspective of Secondary and Higher Education Students]. In

J. Bonito (Org.), *Ensino, Qualidade e Formação de Professores [Teaching, Quality and Teacher Training]* (pp. 207-230). Évora, Portugal: Universidade de Évora. Retrieved from http://dspace.uevora.pt/rdpc/handle/10174/7562.

- Bunge, M. (1980). La investigación científica. Su estretegia y su filosofía [Scientific research. Its strategy and philosophy]. Barcelona, España: Ariel.
- Coelho, J. L. M. (2017). Abordagem baseada na resolução de problemas: sua eficácia na aprendizagem de alunos do 2.º ciclo de escolaridade [Problem-based approach: its effectiveness in the learning of students in the 2nd cycle of schooling] [Unpublished Master thesis]. Instituto Politécnico de Lisboa, Lisboa, Portugal. Retrieved from https://repositorio.ipl.pt/handle/10400.21/8388
- Dhingra, K. (2003). Thinking about television science: How students understand the nature of science from different program genres. *Journal of Research in Science Teaching*, 40(2), 234-256. Retrieved from https://doi.org/10.1002/tea.10074
- Dogan, N., & Abd-El-Khalick, F. (2008). Turkish grade 10 students' and science teachers' conceptions of nature of science: A national study. *Journal of Research in Science Teaching*, 45(10), 1083-1112. Retrieved from https://doi.org/10.1002/tea.20243
- Duschl, R. (1997). Renovar la enseñanza de las ciencias. Madrid, España: Narcea.
- Escrivà-Colomar, I., & Rivero-García, A. (2017). Progresión de las ideas de los futuros maestros sobre la construcción del conocimiento científico a través de mapas generados en una secuencia de actividades. *Revista Eureka sobre Enseñanza y Divulgación de las Ciencias, 14*(1), 199-214. Retrieved from https://revistas.uca.es/index.php/eureka/article/view/3019/3031.
- García, S. (2000). Que hacemos habitualmente en las actividades práticas? Como podemos mejoralas? [What do we usually do in practical activities? How can we improve them?] In M. Sequeiro (Org.), *Trabalho* prático e experimental na educação em ciências [Practical and experimental work in science Education] (pp. 43-61). Braga, Portugal: Universidade do Minho.
- Giordan, A., & Vecchi, G. (1988). Los orígenes del saber. De las concepciones personales a los conceptos científicos. Sevilla, España: Díada Editores.
- Hashweh, M. (1996). Effects of science teachers' epistemological beliefs in teaching. Journal of Research in Science Teaching, 33(1), 47-63. Retrieved from https://doi.org/10.1002/(SICI)1098-2736(199601)33:1<47::AID-TEA3>3.0.CO;2-P.
- Kang, S., Scharmann, L.C., & Noh, T. (2005). Examining students' views on the nature of science: Results from Korean 6th, 8th, and 10th graders. *Science Education*, 89(2), 314-334. Retrieved from https://doi.org/10.1002/sce.20053
- Kichawen, P., Swain, J., & Monk, M. (2004). Views on the philosophy of science among undergraduate science students and their tutors at the University of Papua New Guinea: origins, progression, enculturation and destinations. *Research in Science & Technological Education*, 22(1), 81-98. Retrieved from https://doi.org/10.1080/0263514042000187557.
- Martín del Pozo, R. (1994). El Conocimiento del Cambio Químico en la Formación Inicial del Profesorado.
 Estudio de las Concepciones Disciplinares e Didácticas de los Estudiantes de Magisterio [Knowledge of Chemical Change in Initial Teacher Training. Study of the Disciplinary and Didactic Conceptions of the Teaching Students]. [Unpublished doctoral thesis]. University of Sevilla, Sevilla, Spain. Retrieved from

https://idus.us.es/handle/11441/87021?.

- Neto, A. (1998). Resolução de problemas em Física. Conceitos, processos e novas abordagens [Problem solving in Physics. Concepts, processes and new approaches]. Lisboa, Portugal: Instituto de Inovação Educacional.
- Oizerman, T. (1976). Problemas de história de filosofia [Philosophy history problems]. Lisboa, Portugal: Livros Horizonte.
- Pearson, P. D. (1984). Guided Reading: a response to Isabel Beck. In R. C. Anderson, J. Osborn, & R. J. Tierney (Eds.), *Learning to read in american schools* (pp. 21-28). Mahwah, USA: Erlbaum.
- Pereira, M. (2000). Resolução de problemas no ensino da Biologia: Um programa de formação no ano de estágio [Problem solving in the teaching of Biology: A training program in the internship year]. (Unpublished Master thesis). Universidade de Aveiro, Aveiro, Portugal.
- Porlán, R. (1989). Teoría del conocimiento, Teoría de la enseñanza e desarrollo profesional. Las concepciones epistemológicas de los profesores [Theory of knowledge, theory of teaching and professional development. The epistemological conceptions of teachers]. [Unpublished doctoral thesis]. Universidad de Sevilla, Sevilla, España. Retrievied from https://idus.us.es/handle/11441/85207.
- Porlán, R. (1993). Constructivismo en la escuela [Constructivism in the school]. Sevilla, Spain: Díada Ediciones.
- Rebelo, D., & Marques, L. (2000). O trabalho de campo em Geociências na formação de professores: situação exemplificativa para o Cabo Mondego [Fieldwork in Geosciences in teacher education: an exemplary situation for Cabo Mondego]. Aveiro, Portugal: Universidade de Aveiro.
- Rosário, P., Ferreira, I., & Guimarães, C. (2001). Abordagens ao estudo em alunos de alto rendimento. *Sobredotação 2*(2), 121-137. Retrieved from http://repositorium.sdum.uminho.pt/handle/1822/11906.
- Sá-Chaves, I. (2002). A construção de conhecimento pela análise reflexiva da praxis [The construction of knowledge through the reflexive analysis of praxis]. Lisboa, Portugal: Fundação Calouste Gulbenkian.
- Sierra, C. L. (2017). O ensino por resolução de problemas: uma proposta aplicada a estudantes do ensino fundamental da cidade de Araucária [The teaching of sciences by problem-based learning: a proposal applied to students of the elementary school of Araucária] [Unpublished Master thesis]. Universidade Federal Tecnológica do Pará, Curitiba, Brasil. Retrievied from http://repositorio.utfpr.edu.br/jspui/handle/1/2545.
- Sousa, O. M. P. (2013). Aprendizagem com base na resolução de problemas através de recursos educativos digitais [Problem-based learning through digital educational resources] [Unpublished Master's thesis]. Universidade Aberta, Lisboa, Portugal. Retrievied from https://repositorioaberto.uab.pt/bitstream/10400.2/2548/1/Tese%20Final17abril2013.pdf.
- Sousa, C., Silvano, A., & Lima, I. (2018). Teoria da aprendizagem significativa na prática docente [Theory of meaningful learning in teaching practice]. *Revista Espacios*, 39(23). Retrieved from http://www.revistaespacios.com/a18v39n23/a18v39n23p27.pdf.
- Vazquez, A., Manassero, M. A., García-Carmona, A., & Montesano, M. (2016). Diagnosing conceptions about the epistemology of science: Contributions of a quantitative assessment methodology. *Asia-Pacific Forum on Science Learning and Teaching, 17*(1). Retrieved from https://www.eduhk.hk/apfslt/v17 issue1/antonio/page2.htm.

Author Information

Eufrásia Corrêa Victor	Maria Conceição Costa
https://orcid.org/0000-0002-5600-0363	https://orcid.org/0000-0002-4776-6375
Institute for Research and Advanced Training	Research and Development Center in Mathematics
University of Évora	and Applications and Department of Mathematics
Palácio do Vimioso, Largo Marquês de Marialva,	University of Aveiro. Campus Universitário de
Apartado 94, 7002-554 Évora	Santiago, 3810-193 Aveiro
Portugal	Portugal
Contact e-mail: lucia03victor@hotmail.com	
Jorge Bonito	
https://orcid.org/0000-0002-5600-0363	

Research Center in Education and Psychology and School of Social Sciences of University of Évora. Research Center in Didactics and Technology in the Training of Trainers of University of Aveiro. Rua da Barba Rala, 1, PITE, Apartado 94, 7002-554 Évora Portugal

Annex.

Variabla	Classes	n	KS te	est*	Shapiro	-Wilk test
Variable	Classes	n _	Statistic	p-value	Statistic	p-value
	≤17	178	0.098	0.000	0.974	0.002
	18-22	210	0.071	0.011	0.986	0.033
Cat_1	23-27	31	0.124	> 0.200	0.979	0.795
	≥ 28	8	0.272	0.084	0.838	0.072
	≤ 17	178	0.093	0.001	0.978	0.006
Cat_2	18-22	210	0.098	0.000	0.973	0.000
	23-27	31	0.145	0.097	0.934	0.058
	≥ 28	8	0.159	> 0.200	0.979	0.958
	≤17	178	0.087	0.002	0.967	0.000
	18-22	210	0.076	0.005	0.971	0.000
Cat_3	23-27	31	0.144	0.101	0.923	0.029
	≥28	8	0.173	> 0.200	0.897	0.272
	≤17	178	0.074	0.020	0.988	0.139
	18-22	210	0.065	0.029	0.993	0.409
Cat_4	23-27	31	0.083	> 0.200	0.984	0.914
	≥ 28	8	0.225	> 0.200	0.948	0.690

Statistical Analysis Outputs for Group Differences

Table A.2 Kruskal-Wallis Test for Crossing the "Sex" Variables with the New "Categories"

Variable	Class	n	Average (STDEV)	Me	Kruskal-Wallis test	Parametric ANOVA
	≤17		4.05 (0.37)	4.00		
	18-22		4.05 (0.41)	4.07		
Cat_1	23-27	511	4.22 (0.40)	4.21	0.037*	0.034*
	≥ 28		4.21 (0.35)	4.07		
	≤17		4.41 (0.32)	4.43		
	18-22		4.39 (0.39)	4.43		
Cat_2	23-27	557	4.52 (0.36)	4.57	0.013*	0.021*
	≥ 28		4.64 (0.26)	4.64		

Cat_3	≤ 17 18-22 23-27 ≥ 28	560	4.35 (0.36) 4.29 (0.44) 4.42 (0.36) 4.37 (0.38)	4.36 4.29 4.43 4.36	0.201	0.116
Cat_4	≤ 17 18-22 23-27 ≥ 28	542	3.82 (0.36) 3.84 (0.40) 3.94 (0.40) 4.06 (0.50)	3.86 3.86 3.93 3.96	0.242	0.076

Table A.3 Multiple Comparisons in a Non-parametric Context for the Variables Cat_1 and Cat_2

Variable	Comparisons between classes	Bilateral p-value ^a	Unilateral p-value ^b
	1-2	1.000	0.500
	1-3	0.044*	0.022*
	1-4	1.000	0.500
Cat_1	2-3	0.136	0.068
	2-4	1.000	0.500
	3-4	1.000	0.500
	1-2	1.000	0.500
	1-3	0.157	0.079
a + a	1-4	0.074	0.037*
Cat_2	2-3	0.206	0.103
	2-4	0.090	0.045*
	3-4	1.000	0.500

 Bilateral p-value^a: p-value provided by the Mann-Whitney U test, with the Bonferroni correction, for the bilateral median comparison test. Unilateral p-valuel^b: p-value provided by the Mann-Whitney U test, with Bonferroni correction, for the unilateral test whose alternative hypothesis is in accordance with the sample trend (see previous table where the averages and medians of each class are shown). Classes identified with numbers 1, 2, 3 and 4 in Table A.2 correspond to age ranges ≤ 17, 18-22, 23-27 and ≥ 28, respectively.

Table A.4 Normality Tests across Groups of Variables "Academic Qualifications - Course" in the Aggregate

			Variables	;		
Variable	Class	10	KS tes	st*	Shapiro-Wilk test	
variable	Class	n	Statistic	p-value	Statistic	p-value
	HG	125	0.066	> 0.200	0.88	0.355
Cat_1	BCH	122	0.082	0.041	0.978	0.046
	MPH	188	0.067	0.039	0.990	0.234

	HG	125	0.104	0.002	0.968	0.004
Cat 2	BCH	122	0.074	0.096	0.987	0.288
Cat_2	MPH	188	0.105	0.000	0.974	0.002
	HG	125	0.101	0.003	0.965	0.003
Cat 3	BCH	122	0.149	0.000	0.909	0.000
Cat_5	MPH	188	0.079	0.007	0.981	0.011
	HG	125	0.068	> 0.200	0.981	0.080
Cat_4	BCH	122	0.112	0.001	0.970	0.008
	MPH	188	0.074	0.013	0.986	0.053

HG = Class 1 (History and Geography); BCH = Class 2 (Biology and Chemistry) and MPH = Class 3 (Mathematics and Physics).

Table A.5 Kruskal-Wallis Test to Cross the Variables "Academic Qualifications - Course" with the New "Categories"

				0		
Variable	Class	n	Average	Me	Kruskal-Wallis test	Parametric ANOVA
			(STDEV)			
	HG		4.01 (0.43)	4.00		
Cat_1	BCH	522	4.03 (0.37)	4.00	0.043*	0.041*
Cal_1	MPH	522	4.11 (0.38)	4.07	0.045	0.041
	HG		4.33 (0.42)	4.43		
Cat 2	BCH	573	4.42 (0.36)	4.43	0.008*	0.002*
Cat_2	MPH	575	4.46 (0.31)	4.50	0.008	0.002
	HG		4.24 (0.40)	4.29		
Cat_3	BCH	576	4.45 (0.43)	4.57	< 0.001***	< 0.001***
Cal_5	MPH	570	4.31 (0.36)	4.29	< 0.001	< 0.001
	HG		3.82 (0.46)	3.79		
Cat_4	BCH	555	3.88 (0.37)	3.93	0.169	0.355
	MPH		3.84 (0.34)	3.86		

HG = Class 1 (History and Geography); BCH = Class 2 (Biology and Chemistry) and MPH = Class 3 (Mathematics and Physics).

Table A.6 Multiple Comparisons in a Non-parametric Context for the Variables Cat_1, Cat_2 and Cat_3

Variable	Comparisons between	Bilateral p-value ^a	Unilateral p-value ^b
v al laule	classes		

	1-2	1.000	0.500	
0-1-1	1-3	0.082	0.041*	
Cat_1	2-3	0.141	0.071	
	1-2	0.319	0.160	
Cat 2	1-3	0.005*	0.003*	
Cat_2	2-3	0.624	0.312	
	1-2	0.000***	0.000***	
Cat_3	1-3	0.696	0.348	
	2-3	0.000***	0.000***	

Bilateral p-value^a: p-value provided by the Mann-Whitney U test, with Bonferroni correction, for the bilateral median comparison test. Unilateral p-value^b: p-value provided by the Mann-Whitney U test, with Bonferroni correction, for the unilateral test whose alternative hypothesis is in accordance with the sample trend (see previous table where the averages and medians of each class are shown).

Variable	Class	n _	KS te	st*	Shapiro	-Wilk test
variable	Class	11 _	Statistic	p-value	Statistic	p-value
	10^{th}	164	0.106	0.000	0.974	0.004
0-1-1	11^{th}	119	0.062	> 0.200	0.986	0.256
Cat_1	12^{th}	152	0.079	0.021	0.977	0.013
	10 th	164	0.117	0.000	0.964	0.000
0-1.2	11^{th}	119	0.080	0.057	0.975	0.025
Cat_2	12^{th}	152	0.111	0.000	0.967	0.001
	10^{th}	164	0.146	0.000	0.953	0.000
Cat 2	11^{th}	119	0.093	0.014	0.974	0.022
Cat_3	12^{th}	152	0.111	0.000	0.956	0.000
	10^{th}	164	0.109	0.000	0.981	0.022
Cat_4	11^{th}	119	0.057	> 0.200	0.990	0.542
	12^{th}	152	0.070	0.064	0.984	0.080

Table A.7 "Normality Tests across Groups of Variables "Academic Qualifications - Year" in the Aggregate

Table A.8 Crossing of the Variables "Academic Qualifications - Year" with the New "Categories" in a Nonparametric Context

			-			
Variable	Class		Average	Ма	Kruskal-Wallis	Parametric
Variable	Class	n	(STDEV)	Me	test	ANOVA

	r a th					
	10^{th}		4.04 (0.39)	4.00		
	11^{th}	500	4.16 (0.40)	4.14	< 0.001***	- 0 001***
Cat_1	12^{th}	522	3.99 (0.38)	4.00	< 0.001***	< 0.001***
	10 th		4.40 (0.32)	4.43		
	11 th		4.47 (0.38)	4.50		
Cat_2	12^{th}	573	4.38 (0.38)	4.43	0.023*	0.037*
	10^{th}		4.40 (0.36)	4.43		
Cot 2	11^{th}	576	4.30 (0.44)	4.36	0.003*	0.001*
Cat_3	12^{th}	576	4.26 (0.39)	4.29	0.003*	0.001*
	10 th		3.86 (0.36)	3.93		
	11 th		3.91 (0.43)	3.93		
Cat_4	12 th	555		3.79	0.006*	0.010*
	12		3.78 (0.39)	3.17		

Table A.9 Multiple Comparisons in a Non-parametric Context for the Variables Cat_1, Cat_2, Cat_3 and Cat_4

Variable	Comparisons between classes	Bilateral p-value ^a	Unilateral p-value ^b
	1-2	0.005*	0.003*
	1-3	1.000	0.500
Cat_1	2-3	0.001*	0.001**
	1-2	0.051	0.026*
	1-3	1.000	0.500
Cat_2	2-3	0.044*	0.022*
	1-2	0.161	0.081
0-1-2	1-3	0.002*	0.001*
Cat_3	2-3	0.624	0.312
	1-2	0.930	0.465
Cat_4	1-3	0.073	0.037*
	2-3	0.006*	0.003*

Bilateral p-value^a: p-value provided by the Mann-Whitney U test, with the Bonferroni correction, for the bilateral median comparison test. Unilateral p-value unilateral^b: p-value provided by the Mann-Whitney U test, with the Bonferroni correction, for the unilateral test whose alternative hypothesis is in accordance with the sample trend (See previous table where the averages and medians of each class are shown). Classes identified with numbers 1, 2, and 3 in Table A.8 correspond to years 10th, 11th, and 12th, respectively.

Questionnaire

Adapted from the survey originally known as the "Inventory of Teacher's Pedagogical & Scientific Beliefs (INPECIP)", by Porlán (1989).

Category 1: Image of Science	
1	All scientific research begins with the systematic observation of the phenomenon under study.
2	Human knowledge is the fruit of the interaction between thought and reality.
3	The thinking of human beings is conditioned by subjective and emotional aspects.
4	The researcher's activity is conditioned by the intuitively suggested hypothesis about the problem under study.
5	In the observation of reality, it is impossible to avoid a certain degree of distortion introduced by the observer.
6	The effectiveness and objectivity of scientific work resides in following faithfully the ordered phases of the scientific method: observation, hypothesis, experiment, and construction of theories.
7	The scientific method fully ensures objectivity in the study of reality.
8	The scientific observer should not act under the influence of previous theories about the problem being studied.
9	Scientific knowledge is generated by our capacity as human beings to pose ourselves problems and imagine possible solutions for them.
10	The researcher tests the truth or falsehood of the working hypothesis through experiment.
11	The research process is directed by hypotheses.
12	Experiment is used in certain types of scientific research, but not in others.
13	Scientific theories, obtained at the end of a methodologically rigorous process, are a true reflection of reality.
14	Science has evolved historically by the accumulation of true theories.
Cate	egory 2: Personal didactic model
15	Didactics is today regarded as a scientific discipline.
16	Didactics has to define principles and norms to guide and orient educational practice.
17	The aim of Didactics is to describe and understand the teaching-learning processes that take
	place in the classroom.

- 18 The basic objective of Didactics is to define the techniques that are most appropriate for quality teaching.
- 19 A good textbook is an indispensable resource for science teaching.
- 20 The teacher must plan in full detail the tasks to be done in class by the teacher and the students to avoid improvisation.
- 21 Teachers have to make teaching tasks compatible with those of investigation into the processes that take place in their classes.

- 22 The students should intervene directly in the programming and evaluation of the activities in class.
- 23 Organized and hierarchized objectives should constitute the essential instrument guiding educational practice.
- 24 The school's organization must be based on flexible timetables and groupings.
- 25 Classroom work should be organized around the content.
- 26 Evaluation should be centered on measuring the level that the students have reached relative to the expected goals.
- 27 The teaching-learning processes that take place in every class are complex phenomena involving innumerable factors.
- 28 Didactics advances by means of processes of theoretical and practical research.

Category 3: Theory of learning

29 The starting point for scientific learning should be the students' spontaneous ideas.

- 30 Learning will be meaningful if the students are capable of applying it to different situations.
- 31 The students usually involuntarily distort the teacher's spoken explanations and the information in the textbooks.
- 32 The students have the capacity to form conceptions about the natural and social world spontaneously, by themselves.
- 33 Science learning takes place when the teacher explains a scientific concept with clarity and the student is paying attention.
- 34 The science learning that is essential for the students to assimilate in school is that which is related to the comprehension of concepts.
- 35 Learning is improved if the students relate the new content to their previous knowledge.
- 36 Scientific learning is meaningful when the students find a personal interest in what they are learning.
- 37 To learn a scientific concept, the student has to make a mental effort to memorize it.
- 38 The students show that they have learnt by correctly answering the questions that the teacher puts to them.
- 39 Conceptual errors should be corrected by explaining the correct interpretation as often as the student needs.
- 40 Students are more or less clever according to their innate abilities.
- 41 For learning to be meaningful, it is important that the students feel capable of learning by themselves.
- 42 Students' scientific learning must cover the data and concepts of science, and the processes of the scientific method (observation, hypotheses, etc.).

Category 4: Teaching methodology

43 The students learn scientific concepts correctly when they do practical activities.

44 Doing problems in class is the best alternative to the traditional master-pupil method of teaching

science.

- 45 To teach science, it is necessary to explain the topics without hurrying, so as to facilitate learning.
- 46 The library and the classroom bookshelf are indispensable resources for teaching science.
- 47 The teacher must replace the sequential list of topics to be covered by a list of central points of interest that cover the same content.
- 48 Contact with reality and laboratory work are indispensable for scientific learning.
- 49 The teacher constructs his or her own method of teaching science.
- 50 Science teaching methods based on student research do not stimulate the learning of specific content.
- 51 Science learning based on work with the textbook does not motivate the students.
- 52 In the science class it is advisable that the students should work in teams.
- 53 Most science textbooks do not facilitate comprehension and learning.
- 54 Science teaching based on spoken explanation of the topics encourages the students' rote learning of the content.
- 55 The correct way to learn science in primary education is by applying the scientific method in the classroom.
- 56 The teaching method is the form of presenting the scientific content.