Drivers and Barriers of Implementing Sustainability Curricula in Higher Education - Assumptions and Evidence

Marie Weiss¹, Matthias Barth^{1, 2}, Arnim Wiek^{1, 3} & Henrik von Wehrden^{1, 4}

¹ Center for Global Sustainability and Cultural Transformation, Leuphana University of Lüneburg, Lüneburg, Germany, and Arizona State University, Tempe, AZ, USA

² Institute for Sustainable Development and Learning, Leuphana University Lüneburg, Lüneburg, Germany

³ School of Sustainability, Arizona State University, Tempe, AZ, USA

⁴ Institute of Ecology, Faculty of Sustainability, Leuphana University Lüneburg, Germany

Correspondence: Marie Weiss, Center for Global Sustainability and Cultural Transformation, Leuphana University of Lüneburg, Lüneburg, Germany, and Arizona State University, Tempe, AZ, USA. E-mail: marie.weiss@leuphana.de

Received: January 27, 2021	Accepted: February 27, 2021	Online Published: March 12, 2021
doi:10.5539/hes.v11n2p42	URL: https://doi.org/10.5539	9/hes.v11n2p42

Abstract

Progress on the Sustainable Development Goals (SDGs) depends, in part, on the sustainability competencies of professionals in various fields, and thus, on the implementation of sustainability curricula in higher education. While many universities now offer sustainability curricula, and many more aspire to, there is a lack of evidence on what supports or hinders such implementation. This article presents a meta-study on 133 case studies from universities around the world and synthesizes the main drivers and barriers, identifies information gaps, and tests prominent assumptions on implementing sustainability curricula in higher education. The findings confirm that such implementation is associated with strong leadership by the university; incentives and support through professional development; concurrent implementation of sustainability in research, campus operations, and outreach; formal involvement of internal and external stakeholders as well as sustainability champions, among others. Common research protocols for case studies are needed to yield comparable data on these influencing variables and to enhance reliability of cross-case comparisons. Most sustainability programs could utilize the findings for informing their implementation processes.

Keywords: barriers, curriculum change, drivers, education for sustainable development, universities, sustainability, higher education institutions, meta-analysis, sustainability curricula implementation process

1. Introduction

1.1 The Relevance of Higher Education for Sustainability

Pressing sustainability challenges such as climate change, loss of biodiversity, socio-economic injustices, and currently a pandemic call for accelerated progress on the Sustainable Development Goals (SDGs) (United Nations [UN], 2020). Sustainable development is defined as "development that meets the needs of the present without compromising the ability of future generations to meet their own needs" (World Commission on Environment and Development [WCED], 1987, chapter 2, paragraph 1) - and operationalized through the SDGs. Higher education institutions (HEIs) act as an important catalyst to initiate and establish sustainable development (Sachs et al., 2019) as it is primarily in *higher* education that tomorrow's professionals and potential change agents are educated in a variety of disciplines to take on core positions in society (Haigh & Clifford, 2011). Education for sustainable development (ESD) develops students" competencies for supporting and advancing sustainable development (Holdsworth & Thomas, 2020; Shephard, Rieckmann, & Barth, 2019). For a true transformation, innovative teaching and learning approaches - with space for the learner's critical reflection on assumptions and values - are the most promising means to challenge established ontologies and epistemologies (see also Table 1). Yet, ESD is "not just another issue to be added to an overcrowded curriculum, but a gateway to a different view of curriculum, of pedagogy, of organizational change, of policy and particularly of ethos" (Sterling, 2004, p. 50).

Therefore, the most profound approach to ESD in HEIs is anchoring sustainability on the curriculum level (Barth,

2015). In the following we understand *implementation process(es) of sustainability curricula* as "[...] the development and implementation of new approaches to teaching and learning (courses and programs) in the paradigm of education for sustainable development, and at the same time the acknowledgement of sustainability as a cross-cutting theme within the existing curricula" (Barth, 2015, p. 47). In this context, the *implementation process* is understood to be an institutional implementation process with various internal and external drivers and barriers.

A number of HEIs have begun to implement sustainability curricula, using different processes and yielding different outcomes (Lozano et al., 2015; Wals, 2009). Empirical research on implementation has focused on single or a small number of cases. Hence, there is a need for a meta-study to derive general insights on implementing sustainability curricula (Barth & Thomas, 2012; Fien, 2002).

This meta-study analyses 133 case studies worldwide, addressing the following research questions:

- 1. What are the most common drivers and barriers of implementing sustainability curricula in HEIs?
- 2. Do the findings confirm existing assumptions on drivers and barriers of implementing sustainability curricula in HEIs?

Data analysis included: (a) synthesizing the most common drivers and barriers (top-ten list) (frequency analysis); (b) rating the level of implementation (case survey coding process); and (c) linking drivers and barriers to the implementation levels (chi-square tests).

The findings could be used to enhance the institutional anchoring of existing sustainability programs as well as guide universities that aspire to implement a sustainability curriculum in the future.

1.2 State of Research on Implementing Sustainability Curricula

Sustainability curricula can be implemented to different degrees or levels in HEIs. One of the most established concepts for describing the types of educational responses to sustainability in higher education is provided by Sterling and Thomas (2006) (Table 1), ranging from denial (no change), "bolt-on" (education about sustainability), "build-in" (education for sustainability), and redesign (education as sustainability). Full implementation (redesign) anchors sustainability at the core of the HEI, extending beyond education into all domains of the institution. This change is transformative, affects university leadership, faculty, students, and staff. A redesign of curricula is also linked to innovative and transformative teaching and learning approaches. To change epistemological assumptions a shift needs to take place moving from first-order learning to third-order learning (Mochizuki & Yarime, 2016).

Level		Type of ESD	Description	Pedagogical Approach
high/ very strong	redesign	education as sustainability	-holistic change and paradigm shift that places sustainability principles, ethics, and values at the core of the curriculum requiring the engagement of the whole person and institution -ESD is integrated into common core requirements and/or the vision of the HEI	emancipatory & transformative (third-order learning)
middle/ strong	"build-in"	education <i>for</i> sustainability	-significant changes to the curriculum by including a coherent coverage of content, values, and skills associated with sustainable development and a critical questioning of assumptions -sustainability is addressed in (interdisciplinary) programs/courses focusing on integrating sustainability issues -first linkages from ESD modules to other HEI areas such as operations/campus	
low/ weak	"bolt-on"	education <i>about</i> sustainability	-leaves current paradigm change unchallenged -sustainability concepts are added to specific disciplinary existing courses or programs (content based sustainability literacy) -minimal effort from the institution	instrumental & simplistic (first-order learning)
very weak	denial	no change	/	

Table 1. Levels of imp	plementing	sustainability	curricula in	HEIs

Adapted from Sterling (2001), Sterling and Thomas (2006)

HEIs, however, are often resistant to change (N. Evans & Henrichsen, 2008). Numerous stakeholders with different interests, values, and attitudes are required for curriculum changes (Blanco-Portela, Benayas, Pertierra, & Lozano, 2017; Cortese, 2003), which makes implementing sustainability curricula challenging (Thomas, 2016).

Building upon broader curriculum change research (Barnett, Parry, & Coate, 2001; Geschwind, 2019; Keesing-Styles, Nash, & Ayres, 2014; Lattuca & Stark, 2009), a number of studies have been conducted on implementing sustainability curricula in HEIs (Barth, Michelsen, Rieckmann, & Thomas, 2016; Weiss & Barth, 2019). In particular supporting and hindering factors have been studied through literature reviews (Velazquez, Munguia, Platt, & Taddei, 2006), individual case studies (Cebrián, 2017), comparative small-N case studies (Ralph & Stubbs, 2014), theoretical models (Barth, 2015), and a large survey focused on barriers (Ávila et al., 2017).

A logic model of curriculum change (Barth, 2015) links various elements: At the center are faculty's willingness to advance their competence in teaching sustainability, students" interest in sustainability, and leadership's (presidential level) support of the implementation. External factors include laws, accreditation, public funding, employers" expectations, and public recognition. Pressure from external actors or internal changes in leadership opens windows of opportunity to advance implementation of sustainability curricula. Within the HEI, priority setting in vision and mission (strategic planning), available resources, teaching and learning culture, (inter)disciplinary structure, and institutional routines such as communication flows and a competitive or collaborative environment play important roles for the implementation process.

Below, we present prominent assumptions on drivers and barriers extracted from previous studies.

The Role of Incentives and Professional Development

Incentives and professional development are identified as either important preconditions or drivers of change in higher education in general (Geschwind, 2019), and implementing sustainability curricula in particular (Lidgren, Rodhe, & Huisingh, 2006; Ralph & Stubbs, 2014). Examples of incentives include awards for innovative teaching approaches, workload reduction for curriculum redesign, financial incentives or promotion incentives (Ferrer-Balas et al., 2008). Professional development includes faculty trainings or individual coaching that

motivate and support faculty to implement sustainability across the curriculum (Barth & Rieckmann, 2012). From this review, we derive:

Assumption 1 - The more incentives and professional development opportunities are offered, the more likely is a more comprehensive implementation of sustainability curricula.

The Role of Integration of Sustainability across Education, Research, Campus Operations, and Outreach

Implementing innovations in a curriculum is influenced by overall strategies of the HEI. Synergies between teaching and research (Griffiths, 2004), learning and community partnerships (Buys & Bursnall, 2007), and the campus used as a living lab (J. Evans, Jones, Karvonen, Millard, & Wendler, 2015) are examples that apply to all disciplines.

Accordingly, the sustainability strategy of an HEI influences curriculum changes (Sterling, 2004). Implementation of sustainability curricula is associated with efforts of integrating sustainability into research, campus operations, and outreach activities (Gramatakos & Lavau, 2019; Vargas, Lawthom, Prowse, Randles, & Tzoulas, 2019; Yarime et al., 2012). For example, outreach activities with businesses, communities, or NGOs can advance implementing sustainability curricula because these partnerships call for students being able to engage with a variety of real-world projects to co-develop sustainable solutions (Trencher, Yarime, McCormick, Doll, & Kraines, 2014; Wiek, Xiong, Brundiers, & van der Leeuw, 2014). From this review, we derive:

Assumption 2 - The more sustainability is integrated in research, campus operations, and outreach, the more likely is a more comprehensive implementation of sustainability curricula.

The Role of Leadership

Leadership strongly mediates to what extent curriculum changes in general take place (Fumasoli & Stensaker, 2013). Leadership for implementing sustainability curricula can unfold in different settings. Internally, the HEI's vision, commitment, strategic planning, and communication can all absorb sustainability on the leadership level (Bauer, Bormann, Kummer, Niedlich, & Rieckmann, 2018), which then can demand or allow for implementing sustainability curricula. However, other stakeholders (e.g., faculty as sustainability champions) are essential for a successful implementation as top-down and bottom-up initiatives often go hand-in-hand (Ferrer-Balas et al., 2008; Ralph & Stubbs, 2014). From this review, we derive:

Assumption 3 - The more leadership support is offered, the more likely is a more comprehensive implementation of sustainability curricula.

The Role of Faculty and Students

Curriculum changes require active involvement of all internal stakeholders - not just to overcome apprehension, but to capitalize on collective knowledge and experience (Turan, Cetinkaya, & Ustun, 2016). Faculty's perception of sustainability, links to their discipline, resistance to change, and take on academic freedom are important influencing factors (Cotton, Bailey, Warren, & Bissell, 2009; Reid & Petocz, 2006). Complementarily, students" attitude for sustainability topics (Borges, 2019) and their demand puts pressure on universities to develop sustainability curricula early in the implementation process while their acceptance and choices are vital to advance the implementation and establish sustainability courses and programs in the long term (Barth, 2013). From this review, we derive:

Assumption 4 - The more internal stakeholders (faculty, students) are actively involved, the more likely is a more comprehensive implementation of sustainability curricula.

The Role of Sustainability Champions

Organizational changes and curriculum innovations in general require early adopters or champions (Brint et al., 2011). Sustainability champions, in this context, can be described as early adopters that pioneer implementation of sustainability curricula (Ferrer-Balas et al., 2008; Purcell, Henriksen, & Spengler, 2019). These actors are vital for getting the implementation process off the ground by putting effort and time into it without any formal incentives. They can be individuals or (small) collectives from any stakeholder group: students who set up their own sustainability course; a faculty member who develops a sustainability certificate program; or a new university president who brings a strong sustainability vision to an HEI. Most often, individual faculty members pioneer sustainability education at their HEI (Barth, 2015). From this review, we derive:

Assumption 5 - The more the process is pioneered by sustainability champions, the more likely is a more comprehensive implementation of sustainability curricula.

The Role of External Stakeholders

State and federal laws and public funding determines the extent to which implementation of curriculum change is specified or supported. Furthermore, the call of employers and professional associations for employability and new competencies like the need for sustainability skills influence curriculum changes. Also, recognition of sustainability by society at large can lead to a call for new programs. Finally, NGOs can act as supporting stakeholders, too. These influences have been investigated for general organizational change in higher education (Gornitzka, 1999; Teichler, 1999; Välimaa & Hoffman, 2008), and in several case studies on sustainability curriculum implementation (Ferrer-Balas et al., 2008; Juárez-Nájera, Dieleman, & Turpin-Marion, 2006). From this review, we derive:

Assumption 6 - The more external stakeholders are actively involved, the more likely is a more comprehensive implementation of sustainability curricula.

2. Research Design

We analyze case studies on sustainability curricula implementation processes around the globe through the case survey method, a meta-analytical technique that allows "to systematically and rigorously synthesize previous case-based research [...], allowing for a much wider generalization than from single cases" (Newig & Fritsch, 2009).

The study was conducted in five steps:

1. Sampling: A case is defined as a sustainability curricula implementation process in a higher education institution. The sample includes case studies from different cultural contexts, employing different concepts of sustainability and of ESD. Case studies were selected based on the following criteria: Case studies of higher education institutions that describe the implementation process of sustainability curricula (including supporting and hindering factors) to some extent, published in English, in peer-reviewed journals and books, between 1990 and 2018. Case studies were identified through the review of abstracts: (1) from the six journals most relevant for HESD; (2) from three databases (Web of Science, Scopus, ERIC) using the search string (TITLE-ABS-KEY (("higher education" OR universit* OR college OR "tertiary education" OR "post-secondary education" OR facult*) AND (curricul* OR course OR program OR degree) AND ("education for sustainable development" OR "education for sustainability" OR "sustainability education")); (3) and from two relevant book series. The case sample was reviewed by ten experts worldwide. Excluding duplicates, the case universe included 230 case studies and 270 publications. For this study, we selected 133 case studies in which at least one publication focused (more than a paragraph) on the implementation process of sustainability curricula (see appendix Table B1 for a full list of the sample). Information from the respective websites of the HEIs supplemented the data set. Full description of the study design and the sample can be found in supplementary materials (Weiss & Barth, 2019, 2020a, 2020b, 2020c). The sample is structured as follows (Figure 1): 30% of cases come from the U.S. or from Germany, 23% from Asia and fewer cases from Australia and Oceania, Latin America and the Caribbean, and Africa. Most HEIs are medium-sized (41%) or large (31%), with 75% offering a diversity of disciplines (humanities, social sciences, natural sciences, life sciences, engineering), and 32% with a sustainability faculty/department/center/chair. 16% cases were at the redesign level, 56% used the build-in approach, and 27% the bolt-on approach. Only 59% of all case studies provide empirical data. The number of publications that constitute a case study varied from 1 (63%) to 2 (20%) and more (17%) with 11 publications as the highest input. 59% of case refer to implementation in curricula across the university (general studies approach), the remaining cases refer to implementation in curricula at a department or in an individual curriculum.

2. *Coding scheme development*: A coding scheme with 111 standardized variables and detailed definition, operationalization, and measurement was designed to translate qualitative data from the case studies into quantitative data (Weiss & Barth, 2020c). The coding scheme is based on previous research on drivers and barriers associated with sustainability curriculum change, complemented with insights from the case studies.

Variables were predominantly classified as: (a) barrier (lack of/weak), (b) medium (described, but with unclear/ambivalent impact), (c) driver (high/strong), (d) other (if no category matched the description), or (e) not described (missing information). To rate the variable *sustainability curricula implementation*, we used the 4-item scale presented above (Sterling and Thomas, 2006).

3. Case coding: A database of quantitative data and a supplementary factsheet providing in-depth qualitative data for each case were produced. Coding was conducted by 5 trained coders using a protocol, with inter-rater agreement of 94% tested for 10 % of the cases.

4. Cross-case analysis: We analyzed the quantitative data by performing frequency analysis to examine which

drivers and barriers are described most often. Detailed statistics for all 111 variables can be found in (Weiss & Barth, 2020a).

5. *Testing assumptions from the literature*: The assumptions were tested based on Pearson's chi-square tests with a sample of 132 case studies (1 case was excluded as it comprised an own category with too little comparable data). Additionally, standardized residuals provide information which cells contribute to a significant chi-square value (if the cell is beyond +/- 2, then the cell can be considered a major contributor) (Sharpe, 2015). To indicate the strength of the association, Cramer's V was used (>0.3 is generally considered a strong association). Thereby, Fisher's exact test (Howell, 2012) and Monte Carlo simulation (Larntz, 1978) were used to take into account fewer frequencies for some cell sizes (Fienberg, 1979). Descriptive frequency plots of all variables that went into the assumptions are included in the appendix (Figure A1).

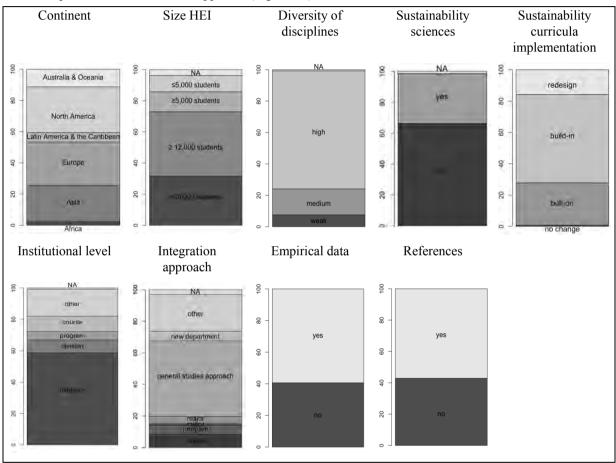


Figure 1. Sample description

Note. N=133 case studies; y-axis shows count in percent.

3. Findings

3.1 Most common Drivers and Barriers of the Implementation

The most common drivers and barriers are listed in Figure 2, where strong coordination (63 cases = 47%) features as the most common driver, and a lack of interdisciplinary competence of faculty, (39 cases = 29%) as the most common barrier. Some of the top-10 drivers and barriers are directly corresponding, which emphasizes their importance for the implementation process. For example, in 33% of cases, the HEI's vision including sustainability fostered the implementation process, while a lack of sustainability in the HEI's vision was a barrier in 28% of cases. Similarly, strong leadership in sustainability education was a driver in 34% of cases, while weak leadership was a barrier in 10% of cases.

Other common drivers are: a strategic plan for implementation, a communication strategy to reach various stakeholders, involvement of internal and external stakeholders like the government and sustainability champions, and a window of opportunity.

Other common barriers are: the lack of incentives to engage faculty in sustainability curricula development; the organizational structure of the HEI (bureaucracy, guidelines, etc.); the structure of curricula which inhibited introduction of sustainability topics; lack of time and personnel; and a lack of collaboration within the institution to share resources and knowledge.



Figure 2. Most common drivers and barriers for implementing sustainability curricula at HEIs *Note.* N=133 case studies; values indicate frequency of cases identifying driver/barrier.

3.2 Alignment of Assumptions on Drivers and Barriers from Literature vs. this Meta-study

Assumption 1 - The more incentives and professional development opportunities are offered, the more likely is a more comprehensive implementation of sustainability curricula.

To test for the assumed linkage between support and the level of sustainability curricula implementation, we ran two separate chi-square tests (*incentives* and *professional development opportunities*). The two variables that operationalize support show an overall significant linkage (Fisher's p<0.001) based on a significance level of 0.05 (this applies to all of the following hypotheses) with a rather strong association based on Cramer's V (for detailed statistics please see Figure 3).

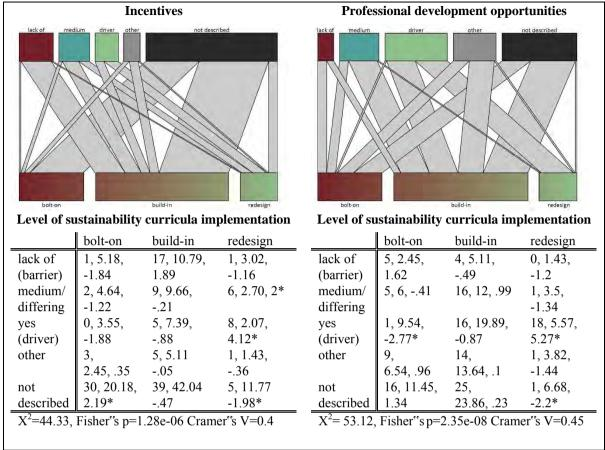


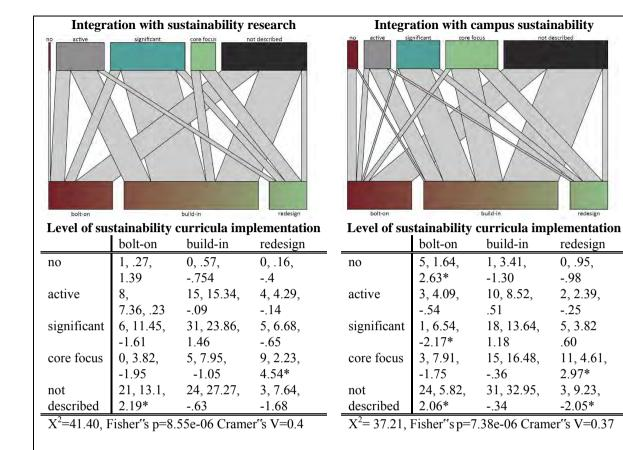
Figure 3. Linkages between support and sustainability curricula implementation in HEIs

Note. N=132 case studies; calculations are based on Pearson's Chi-squared test with simulated p-value (based on 2000 replicates); the values in each cell depict the count, the expected values, and standardized residuals; *significant at +/-1.96.

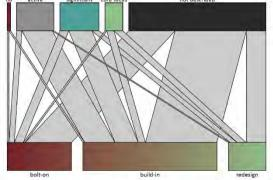
If support was in place significantly more cases than expected comprehensively implemented sustainability curricula. Nearly 70% of all cases with curriculum redesign had incentives in place, whereas just 5% of the cases with a bolt-on approach had incentives in place. Over 90% of all cases with full redesign offered professional development opportunities (85% described it as a driver), whereas only 3% of the cases with a bolt-on approach provided such offerings. Based on this data, we confirm assumption 1 (We are aware that a chi-square test cannot indicate a direction of correlation. However, as barriers and drivers are described, and complementary qualitative data underpin the direction, this link seems both logical and supported by evidence. This also applies to all of the following hypotheses).

Assumption 2 - The more sustainability is integrated in research, campus operations, and outreach, the more likely is a more comprehensive implementation of sustainability curricula.

To test for the assumed linkage, we ran four separate chi-square tests, which show significant linkages (research, campus operations, synergies: Fisher's p<0.001; outreach activities: Fisher's p<0.05) with a rather strong association (except for outreach activities) based on Cramer's V (for detailed statistics please see Figure 4).



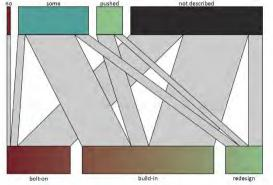
Integration with sustainability outreach activities



Level of sustainability curricula implementation

	bolt-on	build-in	redesign
no	1, .54,	1, 1.14,	0, .32,
	0.61	13	56
active	3, 5.73,	17, 11.93,	1, 3.34,
	-1.14	1.47	-1.28
significant	5, 6,41	13,	4, 3.5, .27
		12.5, .14	
core focus	1, 2.73,	4, 5.68,	5, 1.59,
	-1.05	71	2.70*
not	26, 21,	40, 43.75,	11, 12.25,
described	1.09	57	36
X ² = 16.6, Fisher's p=0.04 Cramer's V=0.25			

Integration with synergies among the former



Level of sustainability curricula implementation

	bolt-on	build-in	redesign
no	2, .54,	0, 1.14,	0, .32,56
	1.97*	-1.07	
some	4, 10.91,	28, 22.73,	8, 6.36, .65
	-2.09*	1.11	
pushed	0, 4.09,	10, 8.52,	5, 2.39,
	-2.02*	.51	1.69
not	30, .45,	37, 42.61,	8, 11.93,
described	2.11*	86	-1.14
X ² = 25.05, Fisher"s p=7.65e-05 Cramer"s V=0.31			

Figure 4. Linkages between the integration of sustainability in research, campus operations, outreach, plus synergies, and sustainability curricula implementation in HEIs

Note. N=132 case studies; calculations are based on Pearson's Chi-squared test with simulated p-value (based on 2000 replicates); the values in each cell depict the count, the expected values, and standardized residuals; *significant at +/- 1.96.

If sustainability is implemented as a core focus in research, campus operations, and outreach activities significantly more cases than expected fully implemented sustainability curricula (redesign). In addition, if sustainability synergies between these areas were seized, significantly fewer cases than expected showed a low level of sustainability curricula implementation; and if no synergies were seized, more cases than expected had a bolt-on approach. Based on this data, we confirm assumption 2.

Assumption 3 - The more leadership support is offered, the more likely is a more comprehensive implementation of sustainability curricula.

The chi-square test shows an overall significant linkage between the level of leadership and the type of sustainability curricula implementation (Fisher's p<0.001) with a rather strong association based on Cramer's V (for detailed statistics please see Figure 5).

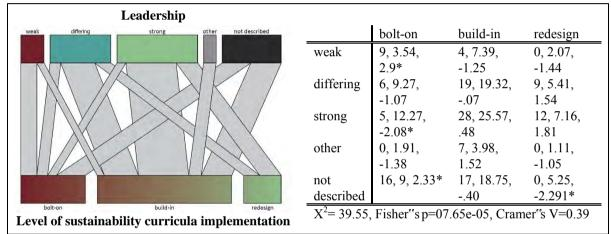


Figure 5. Linkage between leadership and sustainability curricula implementation in HEIs

Note. N=132 case studies; calculations are based on Pearson's Chi-squared test with simulated p-value (based on 2000 replicates); the values in each cell depict the count, the expected values, and standardized residuals; *significant at +/-1.96.

There is a significant effect that no leadership is associated with a low-level (,,bolt-on") of sustainability curricula implementation. Of all cases with curriculum redesign, 57% describe strong leadership (e.g., vision, strategic planning, incentives, coordination), and 43% describe ambivalent leadership (e.g., changing priorities, vision but no strategy). The majority of bolt-on cases do not describe leadership (44%) or mention the lack thereof (25%). Based on this data, we confirm assumption 3.

Assumption 4 - The more internal stakeholders (faculty, students) are actively involved, the more likely is a more comprehensive implementation of sustainability curricula.

To test for the assumed linkage, we ran two separate chi-square tests (*involvement of faculty* and *involvement of students*), which show an overall significant linkage for the involvement of faculty (Fisher's p<0.001), but not for the involvement of students (Fisher's p=0.07). For both, the strength of the association is rather weak based on Cramer's V (for detailed statistics please see Figure 6). However, the standardized residuals indicate a significant linkage between the *formal* involvement (university-led) of students during the sustainability curricula implementation process and full redesign. This also hold true for the formal involvement of faculty.

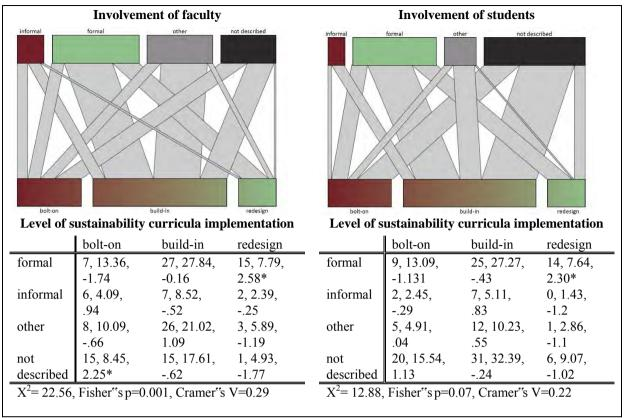


Figure 6. Linkage between involvement of internal stakeholders (faculty, students) and sustainability curricula implementation in HEIs

Note. N=132 case studies; calculations are based on Pearson's Chi-squared test with simulated p-value (based on 2000 replicates); the values in each cell depict the count, the expected values, and standardized residuals; *significant at +/-1.96.

Ca. 67% of all cases with curriculum redesign, 33% of all build-in cases, and nearly 25% of all bolt-on cases describe a formal involvement of students. A formal involvement of faculty was described in 70% of cases with full redesign, 36% of all build-in cases, and ca 20% of all bolt-on cases. If there only was informal (based on personal initiative) involvement of faculty, it was often linked with a lower level of sustainability curricula implementation (,,bolt-on": 40%, ,build-in": 47%). Based on this data, we *partially* confirm assumption 4 for the involvement of faculty, but not for the involvement of students. However, there is supportive evidence for the linkage between *formal* involvement of students and a high level of sustainability curricula implementation.

Assumption 5 - The more the process is pioneered by sustainability champions, the more likely is a more comprehensive implementation of sustainability curricula.

The chi-square test shows an overall significant linkage between sustainability champions and the level of sustainability curricula implementation (Fisher's p<0.05) (for detailed statistics please see Figure 7). Based on the standardized residuals, a significant linkage exists between cases of full redesign and sustainability champions. In ca. 67% of cases with curriculum redesign, 40% of build-in cases, and ca. 20% of bolt-on cases, sustainability champions figured as drivers. Based on this data, we confirm assumption 5.

Sustainability champions				
medium lack of driver other not described		bolt-on	build-in	redesign
lack of aniver other hot described	lack of	1, 0.54,	1, 1.14,	0, .32,56
	(barrier)	.61	13	
	medium	3, 1.64,	2, 3.41,	1, .95, .05
		1.07	76	
	yes	7, 13.91,	30, 28.98,	14, 8.11,
	(driver)	-1.85	.19	2.07*
	other	1, .82, .2	2, 1.7, .23	0, 0.47,
				69
	not	24, 19.09,	40, 39.77,	6, 11.14,
bolt-on build-in redesign	described	1.12	.04	-1.54
Level of sustainability curricula implementation	X ² =14.37,	Fisher's p=0.0	2, Cramer''s V	/=0.23

Figure 7. Linkage between sustainability champions and sustainability curricula implementation in HEIs

Note. N=132 case studies; calculations are based on Pearson's Chi-squared test with simulated p-value (based on 2000 replicates); the values in each cell depict the count, the expected values, and standardized residuals; *significant at +/-1.96.

Assumption 6 - The more external stakeholders are actively involved, the more likely is a more comprehensive implementation of sustainability curricula

The chi-square test shows an overall significant linkage between involvement of external stakeholders and level of sustainability curricula implementation (Fisher's p<0.05) (for detailed statistics please see Figure 8). In ca. 43% of cases with full redesign, 27% of build-in cases, and 11% of bolt-on cases, external stakeholders were formally (university-led) involved. Based on this data, we confirm assumption 6.

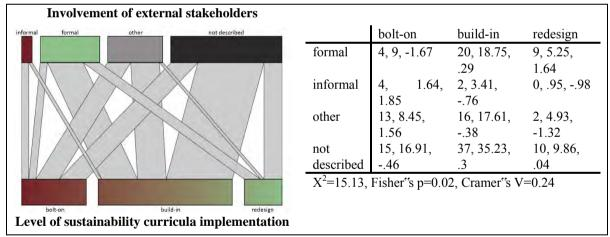


Figure 8. Linkage between involvement of external stakeholders and sustainability curricula implementation in HEIs

Note. N=132 case studies; calculations are based on Pearson's Chi-squared test with simulated p-value (based on 2000 replicates); the values in each cell depict the count, the expected values, and standardized residuals; *significant at +/-1.96.

4. Discussion

4.1 Positioning the Findings in the Literature

The goal of this study was to derive *general* insights on implementing sustainability curricula at HEIs through a meta-study of 133 case studies from around the globe, and to cross-check the findings against prominent assumptions from previous research (theoretical assumptions, small-N studies).

The findings confirm that the following factors (drivers) are linked to a high level of implementation (redesign): offering support; integrate sustainability in research, outreach, and campus operations; a supportive university

leadership; the formal (university-led) involvement of faculty; the engagement of sustainability champions; and the formal involvement of external stakeholders. Formal involvement of students got partially confirmed as a driver. These findings go beyond previous research identifying drivers and barriers without linking them to implementation levels.

Support as driver. Our findings indicate that institutional support such as incentives and professional development positively influence the level of implementation, which is in line with findings from previous empirical studies. The relation between incentives and the level of implementation which Ferrer-Balas et al. (2008) identified in a comparative study on seven cases can be confirmed for the broader sample here. Other studies point to the lack of professional development support as main barrier (Ralph & Stubbs, 2014; Thomas & Nicita, 2002). As our results showed, professional development opportunities are implemented in 90% of all redesign cases, whereas only 3% of the bolt-on cases described such support. It seems that offering professional development opportunities is a *key* leverage point towards a redesign of curricula.

Sustainability integration as driver. We found supportive evidence for the link between the broad integration of sustainability in research, campus operations, outreach, plus synergies and a high level of sustainability curricula implementation. Similar findings stem from previous small N comparative studies, in which integration among the former areas were found to be drivers (Purcell et al., 2019; Ralph & Stubbs, 2014; Shawe, Horan, Moles, & O'Regan, 2019; Thomas & Nicita, 2002; Trencher et al., 2014). A majority of all redesign cases integrate campus sustainability (50%) or sustainability research (40%) at the core, whereas few of the bolt-on cases integrate campus sustainability (8%) and no sustainability research at the core. Outreach activities and synergies are not often described, but ca. 20% of redesign cases and almost none of bolt-on cases integrate these at the core. This suggests that especially the integration in campus operations and research can lead to a more comprehensive implementation (redesign). Based on a survey of 80 HEIs, Velazquez et al. (2006) propose a strategy how to achieve integration in all university areas.

Leadership as driver. We found that leadership through strategic plans, a vision and support provision advances sustainability curricula implementation, confirming earlier studies with smaller samples (Ferrer-Balas et al., 2008; Ralph & Stubbs, 2014). However, we acknowledge some interdependency in linking the redesign level with leadership support as we defined that redesign cases *require* leadership support. Nevertheless, we also found significant linkages in the other groups ("bolt-on", "build-in"), and curriculum redesign is also defined by other variables such as the institutional level or integration approach. Our findings suggest that a redesign of curricula is only possible if there is at least medium support of leadership. Ca. 57% of the redesign cases describe strong leadership support and 43% medium or ambivalent support. On the other hand, strong leadership support can, but does not have to lead to redesign. Ca 14% of bolt-on cases, 37% of build-in cases, and 57% redesign cases describe strong university leadership. De La Harpe and Thomas (2009) emphasize that solely mandating change from the top can turn into a barrier. We cannot confirm this assumption, but it seems that leadership support is more often an enabling condition than an active driver.

Faculty and students as drivers. Our study offers an empirical underpinning of the claim that involving faculty and student in the process leads to higher levels of sustainability curricula implementation (Barth, 2013; Purcell et al., 2019). *Formal* involvement of faculty and students is indeed linked with a high level of sustainability curricula implementation. Reid and Petocz (2006) point out that formal faculty involvement can prevent opposition which will be increasingly important when it comes to redesign. In such cases we see a significantly higher formal involvement of faculty (70%) and students (67%), whereas ca. 35% of build-in cases, and ca. 20% of the bolt-on cases formally involve these stakeholders. Apparently, a formal involvement like a university-wide visioning process is a driver for redesign. However, it could be further investigated which specific involvement methods work best as we included interviews, surveys, workshops, visioning process etc. as formal involvement.

Sustainability champions as drivers. Our findings confirm the claims based on theoretical contributions and small sample studies (De La Harpe & Thomas, 2009; Ferrer-Balas et al., 2008), in which champions were recognized as drivers of sustainability curriculum change. In 67% of all redesign cases, 40% of build-in cases, and 20% of bolt-on cases sustainability champions were a driver. These findings suggest that champions serve as drivers and often start the implementation process by using their own scope ("bolt-on" and "build-in"), but also persuading leadership and faculty to reach redesign.

External stakeholders as drivers. We focused on involvement through partnerships with companies, municipalities, and NGOs, and did not account for the impact of laws, guidelines, or societal discourses, which function as external constructs rather than involvement. Only few previous empirical studies acknowledge external stakeholders as a driver (Ferrer-Balas et al., 2008; Juárez-Nájera et al., 2006). These studies often do not

distinguish between formal and informal involvement. However, our data suggest that a distinction between a formal and informal involvement can differentiate between build-in implementation and redesign. Informal engagement of external stakeholders mostly achieves bolt-on (66%) or build-in (33%) implementation. A coordinated university-led involvement mostly leads to "build-in" (60%) or redesign (27%). Involvement of external stakeholders seems to be a driver in any of these cases. However, leadership support or a strategy for formally involving external stakeholders is more conducive to a more comprehensive implementation.

Other drivers and barriers. Coordination, communication, strategic plan, and vision were frequently mentioned internal drivers. This importance of a vision and a strategic plan is in line with previous findings from small-N case studies (De La Harpe & Thomas, 2009; Ferrer-Balas et al., 2008; Purcell et al., 2019; Ralph & Stubbs, 2014). The role of communication and coordination has also been identified in previous comparisons of few cases (De La Harpe & Thomas, 2009; Ferrer-Balas et al., 2008; Trechsel et al., 2018). In addition, a lack of formal settings such as sustainability committees was found to be a barrier (Ávila et al., 2017), while interdisciplinary spaces foster sustainability curricula implementation (Ferrer-Balas et al., 2008). This aligns with our finding that a lack of interdisciplinary spaces is a barrier. Additional external drivers we identified, namely, a window of opportunity and governmental influences have not been subjects of empirical studies, but rather theoretical reviews. However, (Vargas et al., 2019) explore the role of policy integration frameworks on an organizational, national, and international level. Common barriers are lack of interdisciplinary competence (faculty), resources, curriculum flexibility, collaboration, and adequate organizational structure. Lack of collaboration is acknowledged in previous work (AdomBent, Grahl, & Spira, 2019; Trechsel et al., 2018), as is lack of adequate organizational structure, support from administrative staff, and resources (Ávila et al., 2017; De La Harpe & Thomas, 2009), which is in line with our results.

Combination of drivers and barriers. The majority of case studies we analyzed singled out specific drivers or barriers and very few case studies provide a more complete picture by linking multiple influencing factors to specific features of the implementation process. By testing the assumptions we see some nuances in implementing specific variables. In general, a higher or stronger implementation of a driver is linked with a higher level of sustainability curriculum implementation. However, full realization of one driver does not automatically lead to a high level of implementation. This can have several reasons: (a) mostly we are looking at snapshots of an implementation process and, for instance, it could be a starting point; (b) changing curricula is a highly complex process with certain variables involved. This highlights that it takes several variables or drivers working together to steer sustainability curriculum change.

4.2 Limitations

Comparing secondary data poses various limitations as data vary in focus (different drivers and barriers), perspective (leadership, lecturer, sustainability champions, rarely students, or external researchers), and methodology, which make a comparison challenging. The analyzed case studies offered varying levels of details ranging from very few (Tamura et al., 2017) to full accounts of the sustainability curricula implementation (Holmberg, Lundqvist, Svanström, & Arehag, 2012). To run statistical analyses, we considered missing information as not relevant for the specific process. This is obviously not true, but comes with the limitation of analyzing secondary data (vs. primary data). Additionally, much of the case studies are self-reported with the bias leaning towards success stories - which distorts an accurate account of drivers and barriers. And third, published case studies overwhelmingly stem from particular countries and world regions - implying a blind side towards other (Weiss & Barth, 2019).

5. Conclusions

The findings suggest that implementing sustainability curricula in HEIs can benefit from a number of targeted actions ranging from integrating sustainability throughout the HEIs to involvement of all internal and external stakeholders. For comprehensive implementation (redesign), strong university leadership with a vision, a strategic plan, and broad coordination and communication are crucial. Limited resources can get offset through collaboration: internally, faculty and students can co-develop curricula; externally, networks with other HEIs, NGOs or companies can share knowledge on their experiences implementing sustainability topics in their teaching, but also on steering the implementation process in the whole HEI. The creation of interdisciplinary spaces supports such collaboration. Sustainability champions and faculty should be provided with support (e.g. professional development, time resources) to engage in implementing sustainability curricula. Windows of opportunity like a change in leadership, government changes, or societal challenges can be leveraged for starting implementation processes.

A standardized protocol for case studies on implementation processes would facilitate capturing more

comparable details on implementation processes, and yielding a more comprehensive understanding of drivers and barriers. The analytical framework applied here offers a starting point for such a protocol (Weiss & Barth, 2020c). Scholars suggest that organizational sustainability reporting ought to focus more on education, and should support planning for organizational change (Ceulemans, Lozano, & Alonso-Almeida, 2015; Madeira, Carravilla, Oliveira, & Costa, 2011). This could serve as a basis for quality assessment of HEIs and for publishing complete case studies. In addition, intervention research could yield specifics about how drivers and barriers influence particular features of the implementation. Finally, research is needed on the *combination* of drivers and barriers and their influence on the implementation.

Acknowledgements

The authors gratefully acknowledge funding from the Lower Saxony Ministry of Science and Culture and Volkswagen Foundation for the grant "Educating Future Change Agents - Higher Education as a Motor of the Sustainability Transformation" (A115235) through the program "Science for Sustainable Development".

In order to code the cases and also to carry out an inter-rater agreement test, we thank our research assistants Anna Falkenstein, Franziska Steinbrügge, Johanna Kruse, and Lisa Eberhardt for their support. To develop the whole EFCA analytical scheme (code book) we further thank the entire EFCA research team for helpful comments during various phases of its development - especially Jana Timm, Jodie Birdman, and Aaron Redman.

References

- Adomßent, M., Grahl, A., & Spira, F. (2019). Putting sustainable campuses into force. *International Journal of Sustainability in Higher Education*, 20(3), 470-481. https://doi.org/10.1108/IJSHE-02-2019-0072
- Ávila, L. V., Leal Filho, W., Brandli, L., Macgregor, C. J., Molthan-Hill, P., Özuyar, P. G., & Moreira, R. M. (2017). Barriers to innovation and sustainability at universities around the world. *Journal of Cleaner Production, 164*, 1268-1278. https://doi.org/10.1016/j.jclepro.2017.07.025
- Barnett, R., Parry, G., & Coate, K. (2001). Conceptualising Curriculum Change. *Teaching in Higher Education*, 6(4), 435-449. https://doi.org/10.1080/13562510120078009
- Barth, M. (2013). Many roads lead to sustainability: A process-oriented analysis of change in higher education. International Journal of Sustainability in Higher Education, 14(2), 160-175. https://doi.org/10.1108/14676371311312879
- Barth, M. (2015). Implementing sustainability in higher education: Learning in an age of transformation. Routledge studies in sustainable development. London: Routledge. https://doi.org/10.4324/9780203488355
- Barth, M., & Rieckmann, M. (2012). Academic staff development as a catalyst for curriculum change towards education for sustainable development: an output perspective. *Journal of Cleaner Production*, 26, 28-36. https://doi.org/10.1016/j.jclepro.2011.12.011
- Barth, M., & Thomas, I. (2012). Synthesising case-study research ready for the next step? *Environmental Education Research*, 18(6), 751-764. https://doi.org/10.1080/13504622.2012.665849
- Barth, M., Michelsen, G., Rieckmann, M., & Thomas, I. (Eds.). (2016). *Handbook of Higher Education for Sustainable Development*. London: Routledge.
- Bauer, M., Bormann, I., Kummer, B., Niedlich, S., & Rieckmann, M. (2018). Sustainability Governance at Universities: Using a Governance Equalizer as a Research Heuristic. *Higher Education Policy*, 31(4), 491-511. https://doi.org/10.1057/s41307-018-0104-x
- Blanco-Portela, N., Benayas, J., Pertierra, L. R., & Lozano, R. (2017). Towards the integration of sustainability in Higher Eeducation Institutions: A review of drivers of and barriers to organisational change and their comparison against those found of companies. *Journal of Cleaner Production*, 166, 563-578. https://doi.org/10.1016/j.jclepro.2017.07.252
- Borges, F. (2019). Knowledge, Attitudes and Behaviours Concerning Sustainable Development. A Study among Prospective Elementary Teachers. *Higher Education Studies*, 9(2), 22-32, https://doi.org./10.5539/hes.v9n2p22
- Brint, S., Proctor, K., Hanneman, R. A., Mulligan, K., Rotondi, M. B., & Murphy, S. P. (2011). Who are the early adopters of new academic fields? Comparing four perspectives on the institutionalization of degree granting programs in US four-year colleges and Universities, 1970-2005. *Higher Education*, 61(5), 563-585. https://doi.org/10.1007/s10734-010-9349-z
- Buys, N., & Bursnall, S. (2007). Establishing university-community partnerships: Processes and benefits.

Journal of Higher Education Policy and Management, 29(1), 73-86. https://doi.org/10.1080/13600800601175797

- Cebrián, G. (2017). A collaborative action research project towards embedding ESD within the higher education curriculum. *International Journal of Sustainability in Higher Education*, 18(6), 857-876. https://doi.org/10.1108/IJSHE-02-2016-0038
- Ceulemans, K., Lozano, R., & Alonso-Almeida, M. (2015). Sustainability Reporting in Higher Education: Interconnecting the Reporting Process and Organisational Change Management for Sustainability. *Sustainability*, 7(7), 8881-8903. https://doi.org/10.3390/su7078881
- Cortese, A. D. (2003). The Critical Role of Higher Education in Creating a Sustainable Future. *Planning for Higher Education*.
- Cotton, D., Bailey, I., Warren, M., & Bissell, S. (2009). Revolutions and second-best solutions: Education for sustainable development in higher education. *Studies in Higher Education*, 34(7), 719-733. https://doi.org/10.1080/03075070802641552
- De La Harpe, B., & Thomas, I. (2009). Curriculum Change in Universities: Conditions that Facilitate Education for Sustainable Development. *Journal of Education for Sustainable Development*, 3(1), 75-85. https://doi.org/10.1177/097340820900300115
- Evans, J., Jones, R., Karvonen, A., Millard, L., & Wendler, J. (2015). Living labs and co-production: University campuses as platforms for sustainability science. *Current Opinion in Environmental Sustainability*, 16, 1-6. https://doi.org/10.1016/j.cosust.2015.06.005
- Evans, N., & Henrichsen, L. (2008). Long-term Strategic Incrementalism: An Approach and a Model for Bringing About Change in Higher Education. *Innovative Higher Education*, 33(2), 111-124. https://doi.org/10.1007/s10755-008-9067-y
- Ferrer-Balas, Adachi, J., Banas, S., Davidson, C. I., Hoshikoshi, A., Mishra, A., ... Ostwald, M. (2008). An international comparative analysis of sustainability transformation across seven universities. *International Journal of Sustainability in Higher Education*, 9(3), 295-316. https://doi.org/10.1108/14676370810885907
- Fien, J. (2002). Advancing sustainability in higher education: Issues and opportunities for research. *International Journal of Sustainability in Higher Education*, 3(3), 243-253. https://doi.org/10.1108/14676370210434705
- Fienberg, S. E. (1979). The Use of Chi-Squared Statistics for Categorical Data Problems. *Journal of the Royal Statistical Society. Series B (Methodological)*, 41(1), 54-64. https://doi.org/10.1111/j.2517-6161.1979.tb01057.x
- Fumasoli, T., & Stensaker, B. (2013). Organizational Studies in Higher Education: A Reflection on Historical Themes and Prospective Trends. *Higher Education Policy*, 26(4), 479-496. https://doi.org/10.1057/hep.2013.25
- Geschwind, L. (2019). Legitimizing Change in Higher Education: Exploring the Rationales Behind Major Organizational Restructuring. *Higher Education Policy*, 32(3), 381-395. https://doi.org/10.1057/s41307-018-0088-6
- Gornitzka, Å. (1999). Governmental policies and organisational change in higher education. *Higher Education*, 38, 5-31. https://doi.org/10.1023/A:1003703214848
- Gramatakos, A. L., & Lavau, S. (2019). Informal learning for sustainability in higher education institutions. *International Journal of Sustainability in Higher Education*, 20(2), 378-392. https://doi.org/10.1108/IJSHE-10-2018-0177
- Griffiths, R. (2004). Knowledge production and the research-teaching nexus: the case of the built environment disciplines. *Studies in Higher Education*, 29(6), 709-726. https://doi.org/10.1080/0307507042000287212
- Haigh, M., & Clifford, V. A. (2011). Integral vision: a multi-perspective approach to the recognition of graduate attributes. *Higher Education Research & Development*, 30(5), 573-584. https://doi.org/10.1080/07294360.2011.598448
- Holdsworth, S., & Thomas, I. (2020). Competencies or capabilities in the Australian higher education landscape and its implications for the development and delivery of sustainability education. *Higher Education Research & Development*, 1-16. https://doi.org/10.1080/07294360.2020.1830038
- Holmberg, J., Lundqvist, U., Svanström, M., & Arehag, M. (2012). The university and transformation towards

sustainability. *International Journal of Sustainability in Higher Education*, *13*(3), 219-231. https://doi.org/10.1108/14676371211242544

Howell, D. C. (2012). Statistical Methods for Psychology (8th ed.). Belmont: Cengage Learning.

- Juárez-Nájera, M., Dieleman, H., & Turpin-Marion, S. (2006). Sustainability in Mexican Higher Education: towards a new academic and professional culture. *Journal of Cleaner Production*, 14(9-11), 1028-1038. https://doi.org/10.1016/j.jclepro.2005.11.049
- Keesing-Styles, L., Nash, S., & Ayres, R. (2014). Managing curriculum change and "ontological uncertainty" in tertiary education. *Higher Education Research & Development*, 33(3), 496-509. https://doi.org/10.1080/07294360.2013.841655
- Larntz, K. (1978). Small-Sample Comparisons of Exact Levels for Chi-Squared Goodness-of-Fit Statistics. *Journal of the American Statistical Association*, 73(362), 253-263. https://doi.org/10.1080/01621459.1978.10481567
- Lattuca, L. R., & Stark, J. S. (2009). *Shaping the college curriculum: Academic plans in context* (2nd ed.). San Francisco, Calif: Jossey-Bass Publishers.
- Lidgren, A., Rodhe, H., & Huisingh, D. (2006). A systemic approach to incorporate sustainability into university courses and curricula. *Journal of Cleaner Production*, 14(9-11), 797-809. https://doi.org/10.1016/j.jclepro.2005.12.011
- Lozano, R., Ceulemans, K., Alonso-Almeida, M., Huisingh, D., Lozano, F. J., Waas, T., ... Hugé, J. (2015). A review of commitment and implementation of sustainable development in higher education: results from a worldwide survey. *Journal of Cleaner Production*, 108, 1-18. https://doi.org/10.1016/j.jclepro.2014.09.048
- Madeira, A. C., Carravilla, M. A., Oliveira, J. F., & Costa, C. A. V. (2011). A Methodology for Sustainability Evaluation and Reporting in Higher Education Institutions. *Higher Education Policy*, 24(4), 459-479. https://doi.org/10.1057/hep.2011.18
- Mochizuki, Y., & Yarime, M. (2016). Education for sustainable development and sustaiability science: Re-purposing higher education and research. In M. Barth, G. Michelsen, M. Rieckmann & I. Thomas (Eds.), Handbook of Higher Education for Sustainable Development (pp. 11-24). London: Routledge.
- Newig, J., & Fritsch, O. (2009). The case survey method and applications in political science.
- Purcell, W. M., Henriksen, H., & Spengler, J. D. (2019). Universities as the engine of transformational sustainability toward delivering the sustainable development goals: "Living labs" for sustainability. *International Journal of Sustainability in Higher Education*. https://doi.org/10.1108/IJSHE-02-2019-0103
- Ralph, M., & Stubbs, W. (2014). Integrating environmental sustainability into universities. *Higher Education*, 67(1), 71-90. https://doi.org/10.1007/s10734-013-9641-9
- Reid, A., & Petocz, P. (2006). University Lecturers" Understanding of Sustainability. *Higher Education*, 51(1), 105-123. https://doi.org/10.1007/s10734-004-6379-4
- Sachs, J. D., Schmidt-Traub, G., Mazzucato, M., Messner, D., Nakicenovic, N., & Rockström, J. (2019). Six Transformations to achieve the Sustainable Development Goals. *Nature Sustainability*, 2(9), 805-814. https://doi.org/10.1038/s41893-019-0352-9
- Sharpe, D. (2015). Chi-square test is statistically significant: Now what?. *Practical Assessment, Research, and Evaluation, 20*(1), 8. https://doi.org/10.7275/tbfa-x148
- Shawe, R., Horan, W., Moles, R., & O'Regan, B. (2019). Mapping of sustainability policies and initiatives in higher education institutes. *Environmental Science & Policy*, 99, 80-88. https://doi.org/10.1016/j.envsci.2019.04.015
- Shephard, K., Rieckmann, M., & Barth, M. (2019). Seeking sustainability competence and capability in the ESD and HESD literature: an international philosophical hermeneutic analysis. *Environmental Education Research*, 25(4), 532-547. https://doi.org/10.1080/13504622.2018.1490947
- Sterling, S. (2001). Sustainable Education: Re-Visioning Learning and Change. Bristol: Green Books.
- Sterling, S. (2004). Higher Education, Sustainability, and the Role of Systemic Learning. In P. B. Corcoran & A. E. J. Wals (Eds.), *Higher Education and the Challenge of Sustainability: Problematics, Promise, and Practice* (pp. 49-70). Dordrecht: Springer Netherlands.
- Sterling, S., & Thomas, I. (2006). Education for sustainability: The role of capabilities in guiding university

curricula. International Journal of Innovation and Sustainable Development, 1(4), 349-370. https://doi.org/10.1504/IJISD.2006.013735

- Tamura, M., Onuki, M., Sekiyama, M., Hara, K., Uwasu, M., Tsuji, N., ... Mino, T. (2017). Developing joint educational programs in sustainability science across different universities: A case study from Japan. *Sustainability Science*, 8(1), 103. https://doi.org/10.1007/s11625-017-0503-8
- Teichler, U. (1999). Research on the relationships between higher education and the world of work: Past achievements, problems and new challenges. *Higher Education*, 38, 169-190. https://doi.org/10.1023/A:1003761214250
- Thomas, I. (2016). Challenges for implementation od Educaton for Sustainable Development in Higher Education Institutions. In M. Barth, G. Michelsen, M. Rieckmann, & I. Thomas (Eds.), *Handbook of Higher Education for Sustainable Development* (pp. 56-71). London: Routledge.
- Thomas, I., & Nicita, J. (2002). Sustainability Education and Australian Universities. *Environmental Education Research*, 8(4), 475-492. https://doi.org/10.1080/1350462022000026845
- Trechsel, L. J., Zimmermann, A. B., Graf, D., Herweg, K., Lundsgaard-Hansen, L., Rufer, L., ... Wastl-Walter, D. (2018). Mainstreaming Education for Sustainable Development at a Swiss University: Navigating the Traps of Institutionalization. *Higher Education Policy*, 31(4), 471-490. https://doi.org/10.1057/s41307-018-0102-z
- Trencher, G., Yarime, M., McCormick, K. B., Doll, C. N. H., & Kraines, S. B. (2014). Beyond the third mission: Exploring the emerging university function of co-creation for sustainability. *Science and Public Policy*, 41(2), 151-179. https://doi.org/10.1093/scipol/sct044
- Turan, F. K., Cetinkaya, S., & Ustun, C. (2016). A methodological framework to analyze stakeholder preferences and propose strategic pathways for a sustainable university. *Higher Education*, 72(6), 743-760. https://doi.org/10.1007/s10734-015-9973-8
- United Nations. (2020). The Sustainable Development Goals Report 2020. New York.
- Välimaa, J., & Hoffman, D. (2008). Knowledge society discourse and higher education. *Higher Education*, 56(3), 265-285. https://doi.org/10.1007/s10734-008-9123-7
- Vargas, V. R., Lawthom, R., Prowse, A., Randles, S., & Tzoulas, K. (2019). Implications of vertical policy integration for sustainable development implementation in higher education institutions. *Journal of Cleaner Production*, 235, 733-740. https://doi.org/10.1016/j.jclepro.2019.07.022
- Velazquez, L., Munguia, N., Platt, A., & Taddei, J. (2006). Sustainable university: what can be the matter? Journal of Cleaner Production, 14(9-11), 810-819. https://doi.org/10.1016/j.jclepro.2005.12.008
- Wals, A. E. (2009). A Mid-DESD Review. Journal of Education for Sustainable Development, 3(2), 195-204. https://doi.org/10.1177/097340820900300216
- Weiss, M., & Barth, M. (2019). Global research landscape of sustainability curricula implementation in higher education. *International Journal of Sustainability in Higher Education*, 20(4), 570-589. https://doi.org/10.1108/IJSHE-10-2018-0190
- Weiss, M., & Barth, M. (2020a). Comparative analysis of sustainability curricula implementation processes in Higher Education Institutions: A descriptive statistical report of applying the variable based analytical scheme to 133 case studies. Available at https://bit.ly/EFCA-DescriptiveReportOnAnalyticalScheme
- Weiss, M., & Barth, M. (2020b). Comparative analysis of sustainability curricula implementation processes in Higher Education Institutions: A list of case studies that went into the analysis (N=230). Available at https://bit.ly/EFCA-CaseUniverse
- Weiss, M., & Barth, M. (2020c). Comparative analysis of sustainability curricula implementation processes in Higher Education Institutions: A variable based analytical scheme. Working Papers in Higher Education for Sustainable Development. Leuphana University Lüneburg. Center for Global Sustainability and Cultural Transformation, 1. Available at https://bit.ly/EFCA-AnalyticalScheme
- Wiek, A., Xiong, A., Brundiers, K., & van der Leeuw, S. (2014). Integrating problem- and project-based learning into sustainability programs. *International Journal of Sustainability in Higher Education*, 15(4), 431-449. https://doi.org/10.1108/IJSHE-02-2013-0013
- World Commission on Environment and Development. (1987). Brundtland Report: Our common future. Oxford,

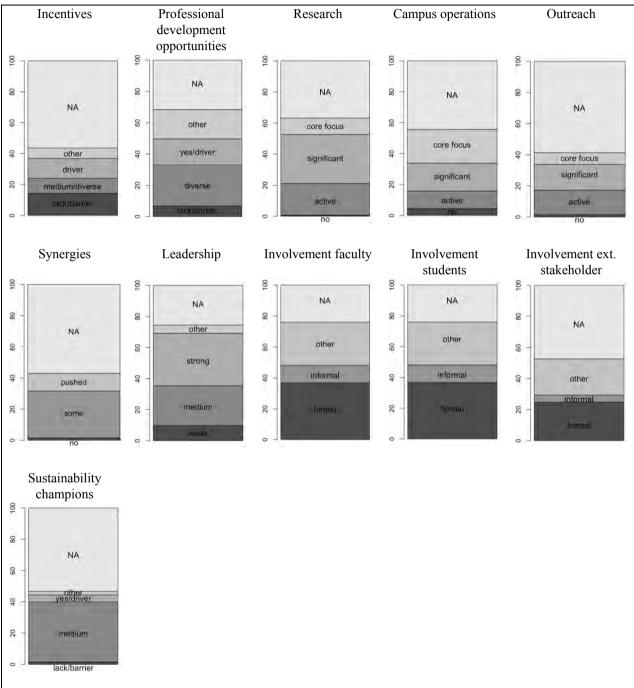
UK: Oxford University Press.

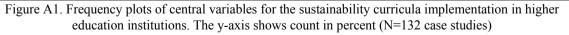
Yarime, M., Trencher, G., Mino, T., Scholz, R. W., Olsson, L., Ness, B., ... Rotmans, J. (2012). Establishing sustainability science in higher education institutions: Towards an integration of academic development, institutionalization, and stakeholder collaborations. *Sustainability Science*, 7(S1), 101-113. https://doi.org/10.1007/s11625-012-0157-5

Appendix

Appendix A

Detailed statistics for describing the distribution of the key variables used for the hypothesis testing





Appendix B

List of case studies that went into the analysis (N = 133)

A full list with all publication is openly available here: Weiss & Barth, 2020b

Table B1. List of case studies that went into the analysis (N = 133)

Continent	Country	Name of the Higher Education Institution	
Africa	Botswana	University of Botswana (UB)	
Africa	South Africa	Rhodes University	
Africa	Tanzania	University of Dar es Salaam	
Asia	China	Beijing Normal University (BNU)	
Asia	China	Tsinghua University	
Asia	India	Anna University	
Asia	India	Indira Gandhi Open National University (IGOU)	
Asia	India	Jadavpur University	
Asia	India	Jammu University	
Asia	India	Symbiosis International University	
Asia	India	TERI University	
Asia	India	University of Hyderabad	
Asia	India	University of Madras	
Asia	India	University of Pune	
Asia	Indonesia	Universitas Gadjah Mada (UGM)	
Asia	Iran	Amirkabir University of Technology (AUT)	
Asia	Japan	Hokkaido University	
Asia	Japan	Ibaraki University	
Asia	Japan	Kobe University	
Asia	Japan	Kyoto University	
Asia	Japan	Osaka University	
Asia	Japan	Shinshu University (SU)	
Asia	Japan	University of Tokyo	
Asia	Malaysia	National University of Malaysia	
Asia	Malaysia	University Sains Malaysia (USM)	
Asia	Oman	Sultan Qaboos University	
Asia	Philippines	Miriam College	
Asia	South Korea	Yonsei University (YU)	
Asia	Thailand	Asian Institute of Technology (AIT)	
Asia	Vietnam	Hanoi National University of Education (HNUE)	
Asia	Vietnam	Ho Chi Minh University of Pedagogy (HCMUP)	
Asia	Vietnam	Hue University of Education (HUEd)	
Asia	Vietnam	Quang Nam University (QNU)	
Asia	Vietnam	University of Da Nang, Danang	
1,51d	vietnam	University of Education (DUEd)	
Europe	Bulgaria	University of Architecture, Civil	
Luiope	Duiguna	Engineering and Geodesy (UACEG)	
Europe	Denmark	Aalborg University	
Europe	Germany	Leuphana University	
Europe	Germany	University of Tübingen	
Europe Europe	Greece		
Europe Europe	Greece	University of Aegean	
Europe Europe	Latvia	University of Thessaloniki Daugavpils University	
-			
Europe	Latvia Latvia	Liepaja University (LiepU)	
Europe	Latvia	Rezekne Higher Education Establishment (RHEE)	
Europe	Latvia	University of Latvia	
Europe	Netherlands	Delft University of Technology (DUT)	
Europe	Netherlands	Eindhoven University	
Europe	Netherlands	Erasmus University of Rotterdam	
Europe	Netherlands	Van Hall Larenstein University of Applied Scienc	

Continent	Country	Name of the Higher Education Institution	
Europe	Spain	Technical University of Catalonia (UPC)	
Europe	Spain	Technical University of Valencia (TUV)	
Europe	Spain	University of Zaragoza	
Europe	Sweden	Chalmers University of Technology	
Europe	Sweden	KTH Royal Institute of Technology	
Europe	Sweden	Linköping University	
Europe	Sweden	Lund University	
Europe	Switzerland	ETH Zurich	
Europe	Switzerland	Zurich University of Applied Sciences	
Europe	UK	Anglia Ruskin University	
Europe	UK	Bournemouth University	
Europe	UK	Cambridge University	
Europe	UK	De Montfort University	
Europe	UK	Newcastle University	
Europe	UK	University of Bristol	
Europe	UK	University of Gloucestershire	
Europe	UK	University of Huddersfield	
Europe	UK	University of Leeds	
Europe	UK	University of Plymouth	
Europe	UK	University of Southampton	
Europe	UK	University of Strathclyde	
Europe	UK	University of the West of England	
Europe	UK	University of Wales Trinity Saint David	
Latin America	Brazil	Methodist University of São Paulo (Universidade	
and the Caribbean		Metodista de São Paulo (UMESP))	
Latin America	Ecuador	Universidad Técnica del Norte	
and the Caribbean			
Latin America	Jamaica	University of the West Indies	
and the Caribbean			
Latin America	Mexico	Metropolitan Autonomous University	
and the Caribbean			
Latin America	Mexico	Monterrey Institute of Technology	
and the Caribbean		and Higher Education	
Latin America	Mexico	National Autonomous University of Mexico	
and the Caribbean			
Latin America	Mexico	Universidad Veracruzana	
and the Caribbean			
Latin America	Mexico	University of Sonora	
and the Caribbean			
North America	Canada	Bishop"'s University	
North America	Canada	British Columbia Institute of Technology	
North America	Canada	Dalhousie University	
North America	Canada	Université de Sherbrooke	
North America	Canada	University of Alberta	
North America	Canada	University of British Columbia (UBC)	
North America	Canada	University of Guelph	
North America	Canada	York University	
North America	USA	Arizona State University (ASU)	
North America	USA	Berea College	
North America	USA	California State University, Northridge (CSUN)	
North America	USA	Carnegie Mellon University	
North America	USA	Emory University	
North America	USA	Ferrum College	
North America	USA	Florida Gulf Coast University	
North America	USA	George Washington University	

Continent	Country	Name of the Higher Education Institution	
North America	USA	Indiana University Bloomington	
North America	USA	Ithaca College	
North America	USA	James Madison University (JMU)	
North America	USA	Johns Hopkins	
North America	USA	Middlebury College	
North America	USA	Northern Arizona University	
North America	USA	Ohio State University (OSU)	
North America	USA	Philadelphia University	
North America	USA	Princeton	
North America	USA	San José State University	
North America	USA	Tulane University	
North America	USA	Unity College	
North America	USA	University of California, Santa Cruz (UCSC)	
North America	USA	University of Colorado Boulder	
North America	USA	University of Hawaii	
North America	USA	University of Minnesota	
North America	USA	University of New Hampshire	
North America	USA	University of New Haven	
North America	USA	University of Northern Iowa	
North America	USA	University of Pennsylvania (Penn)	
North America	USA	University of South Carolina	
North America	USA	University of Utah	
North America	USA	University of Vermont (UVM)	
North America	USA	Yale	
Oceania and Australia	12 Pacific Islands Nation	University of the South Pacific	
Oceania and Australia	Australia	Deakin University	
Oceania and Australia	Australia	Edith Cowan University	
Oceania and Australia	Australia	James Cook University (JCU)	
Oceania and Australia	Australia	La Trobe University	
Oceania and Australia	Australia	Monash University	
Oceania and Australia	Australia	Murdoch University	
Oceania and Australia	Australia	Oceania and Australian Catholic University	
Oceania and Australia	Australia	Oceania and Australian National University (ANU	
Oceania and Australia	Australia	Royal Melbourne Institute of	
		Technology (RMIT) University	
Oceania and Australia	Australia	University of New South Wales	
Oceania and Australia	Australia	University of South Oceania and Australia	
Oceania and Australia	Australia	University of Tasmania	
Oceania and Australia	Australia	University of Technology (UTS)	
Oceania and Australia	Australia	University of Wollongong	

Copyrights

Copyright for this article is retained by the author(s), with first publication rights granted to the journal.

This is an open-access article distributed under the terms and conditions of the Creative Commons Attribution license (http://creativecommons.org/licenses/by/4.0/).