

# Improving Student Behavior in Middle Schools: Results of a Classroom Management Intervention

Journal of Positive Behavior Interventions 2019, Vol. 21(4) 213–227

© Hammill Institute on Disabilities 2019
Article reuse guidelines:
sagepub.com/journals-permissions
DOI: 10.1177/1098300719857185
jpbi.sagepub.com



Howard P. Wills, PhD<sup>1</sup>, Paul Caldarella, PhD<sup>2</sup>, Benjamin A. Mason, PhD<sup>3</sup>, Amanda Lappin, PhD<sup>1</sup>, and Darlene H. Anderson, PhD<sup>2</sup>

#### **Abstract**

Transitioning from elementary to middle school is a time of particular vulnerability for students with behavior problems. This study examined the effects of class-wide function-related intervention teams (CW-FIT) in three middle school classrooms to determine whether this multitiered intervention could help teachers proactively manage student behavior. With a focus on teaching classroom expectations, delivering behavior-specific praise, and providing differential reinforcement within an interdependent group contingency, CW-FIT is designed to teach functional replacement behaviors that support students' academic engagement. Intervention effects were assessed with seventh- and eighth-grade students from diverse backgrounds. Results, evaluated using a single-subject withdrawal (ABAB) design, indicated improved rates of on-task behavior at both class-wide and individual student levels, with corresponding increases in teacher praise and decreases in teacher reprimands. The positive way in which participants viewed CW-FIT implementation and its accompanying effects on student behaviors was consistent with earlier findings in elementary schools. Study limitations and areas for future research are discussed.

#### **Keywords**

middle school, classroom intervention, challenging behavior

Students' problem behaviors top the list of school concerns, with teachers consistently ranking disruptive, defiant, aggressive, and related classroom misconduct as a major barrier to teaching (Bushaw & Lopez, 2010; Harrison, Vannest, Davis, & Reynolds, 2012; Simonsen, Fairbanks, Briesch, Myers, & Sugai, 2008). Despite national awareness of behavior management difficulties, 65% of teachers report receiving little or no training to address students' challenging behaviors (Reinke, Stormont, Herman, Puri, & Goel, 2011). Given the strong link between school behavior and academic achievement, teachers need empirically supported tools to manage challenging classroom behavior if they are to meet academic goals (McIntosh, Flannery, Sugai, Braun, & Cochrane, 2008).

# Middle School Challenges

Middle school is a time of particular vulnerability for students with problem behavior. Transition from elementary to middle school brings the change from having one teacher to having six or seven, with the related challenges of adapting to differential expectations (Bernstein, 2002). Also many students experience decreases in academic motivation and

achievement (Young, Caldarella, Richardson, & Young, 2012). For example, Chung, Elias, and Schneider (1998) studied 99 students moving from elementary to middle school and found increased psychological distress along with decreased academic achievement. Furthermore, Harrison and colleagues (2012) found the most common adolescent behavior problems reported by teachers included distractibility, hyperactivity, and immature behaviors, which can lead to off-task behavior in the classroom.

With limited resources and training, many teachers rely on reactive, punitive responses to classroom problem behaviors, resulting in 3.8 million school suspensions annually, dramatically higher in middle schools (Owen, Wettach, & Hoffman, 2015). School suspensions and expulsions disproportionately

#### **Corresponding Author:**

Howard P. Wills, Juniper Gardens Children's Project, University of Kansas, 444 Minnesota Ave, Kansas City, KS 66101, USA. Email: hpwills@ku.edu

Action Editor: Wendy Oakes

<sup>&</sup>lt;sup>1</sup>University of Kansas, Kansas City, USA

<sup>&</sup>lt;sup>2</sup>Brigham Young University, Provo, UT, USA

<sup>&</sup>lt;sup>3</sup>Purdue University, West Lafayette, IN, USA

target youth of ethnic minorities and students with disabilities (Skiba, Shure, & Williams, 2011). Teachers who use harsh reprimands report higher levels of disruptive student behavior, personal discouragement, and emotional exhaustion than their peers (Jennings & Greenberg, 2009). These practices harm students and teachers, while providing less effective classroom management than more positive strategies (Reinke, Herman, & Stormont, 2013).

Reactive responses to student misbehavior cost teachers and students hundreds of instructional hours each year (Muscott, Mann, & LeBrun, 2008): on average, 20 min of instructional time for each office discipline referral (Scott & Barrett, 2004). Also the disengagement that co-occurs when behavior causes conflicts with teachers increases the risk for later school dropout (Eccles & Midgley, 1989). When early intervention is not provided, misbehaviors frequently become more intense and more resistant (Sprague & Walker, 2000). The importance of identifying and implementing effective middle school classroom management interventions cannot be overstated.

# **Classroom Management Components**

Clear classroom expectations are a cornerstone to effective classroom management (Kehle, Bray, Theodore, Jenson, & Clark, 2000; Sailor, Dunlap, Sugai, & Horner, 2013). To design clear expectations for classroom behaviors, teachers must identify both desired and undesired behaviors; as they reinforce expectations, student engagement in desired behaviors will increase (Epstein, Atkins, Cullinan, Kutash, & Weaver, 2008).

School-wide positive behavioral interventions and supports (SWPBIS) applies a multitiered system school wide to efficiently address the needs of all students. SWPBIS begins by organizing the school environment for effective, efficient, and relevant use of research-based behavioral interventions (Sugai & Horner, 2009). Teaching clear expectations is a first tier of support for all students, with behavior-specific praise recommended for students who meet expectations (Teerlink, Caldarella, Anderson, Richardson, & Guzman, 2017).

When SWPBIS is implemented with fidelity, approximately 80% of students respond to Tier 1 preventive and proactive interventions; 15% of students require a targeted Tier 2 intervention, and fewer than 5% of students require a more intensive individualized Tier 3 application (Sailor et al., 2013). Studies implementing SWPBIS practices in classrooms demonstrate similar results. SWPBIS has been implemented in elementary schools, but secondary schools have been less likely to adopt such practices, particularly at the classroom level (Freeman et al., 2016). Further investigation of this work is warranted in middle school classes (Sailor et al., 2013).

Interdependent group contingencies are behavior management strategies in which positive reinforcement depends

on the behavior of group members (Alberto & Troutman, 2017). Over four decades of research on interventions using group contingencies have shown the practice to be effective in improving students' on-task behavior (Hayes, 1976; Jenson, 1978; Maggin, Johnson, Chafouleas, Ruberto, & Berggren, 2012; Skiba, Casey, & Center, 1985; Stage & Quiroz, 1997; Theodore, Bray, & Kehle, 2004; Trevino-Maack, Kamps, & Wills, 2015). Many researchers recommend group contingencies because they (a) create little disruption to the lesson, (b) simultaneously address multiple behaviors from several students, and (c) require little effort from the teacher (Algozzine, Daunic, & Smith, 2010). A systematic review of group contingencies (Maggin et al., 2012) included 27 single-case design studies with findings indicating "sufficient rigor, evidence, and replication to label the intervention as evidence-based" (p. 625). However, the authors cited gaps in the research base and recommended additional work to (a) provide clearer descriptions of students best suited for the intervention, (b) measure the fidelity of group contingencies, and (c) explore middle school-specific effects.

# Class-Wide Function-Related Intervention Teams (CW-FIT)

CW-FIT was originally developed as an elementary classroom management intervention including multiple research-based components. It incorporates clear classroom expectations reinforced by structured implementation of behavior-specific praise within an interdependent group contingency (Wills et al., 2010; see also Litow & Pumroy, 1975; Skinner, Cashwell, & Dunn, 1996). The Tier 1 teaching component includes positively stated classroom expectations and expectation lessons. After introducing an expectation through a lesson, the teacher begins academic instruction with a quick reminder or precorrect of the expectations. Lessons include a rationale, discussion, student practice, and teacher feedback. In elementary schools, these lessons focus on following directions, gaining the teacher's attention appropriately and ignoring inappropriate peer behavior.

The group contingency component includes (a) dividing the class into teams based on seating or instructional arrangements (Naylor, Kamps, & Wills, 2018), (b) using a unique class reward menu to support differential reinforcement in an interdependent group contingency (Wills, Wehby, Caldarella, Kamps, & Romine, 2018), and (c) providing students with positive, constructive teacher feedback (behavior-specific praise) to recognize and reward desired behavior and eliminate potential reinforcement for problem behaviors (Wills, Kamps, Caldarella, Wehby, & Swinburne Romine, 2018). Teachers set a timer at intervals to remind them to give feedback and score points (Kamps, Conklin, & Wills, 2015).

CW-FIT has demonstrated effectiveness in elementary schools. A study by Wills et al. (2010) implemented Tier 1 and Tier 2 of CW-FIT in more than 35 elementary classrooms with more than 700 students, improving students' on-task behavior on average 21.67%. Students identified as at risk for emotional or behavioral disorders (EBDs) demonstrated a nearly 50% reduction in disruptive behaviors. Most teachers in the study found that implementing CW-FIT helped them stay positive and that the intervention protected teaching time by increasing student engagement, decreasing student disruptions, and avoiding reactive or punitive strategies such as office referrals. Also 85% of students reported they enjoyed CW-FIT, their teacher was more positive, and they liked earning rewards as a team. The program received high social validity from teachers and students along with strong administrative support (Kamps et al., 2015; Wills et al., 2010). Teachers were also able to implement with high fidelity (with 85% or above as benchmark; Kamps et al., 2011).

In another study, Wills, Iwaszuk, Kamps, and Shumate (2014) replicated CW-FIT three times each day under various academic settings in a first-grade classroom in a school that had adopted SWPBIS 3 years prior. Students' on-task behavior at baseline averaged 60% across the three class applications, increasing to an average 94% after implementation. Three target students' on-task behavior also increased significantly. The teachers' praise doubled during CW-FIT implementation, and their reprimands decreased significantly between baseline and intervention phases.

#### **Research Purpose**

off-task behavior?

Although CW-FIT Tier 1 implementation has been effective in elementary schools, research has not yet examined its effectiveness in middle school classrooms. The particular challenges and related behavior problems for middle school students warrant exploring the effects of CW-FIT in middle school (CW-FIT MS) contexts. This is the first study to do this, addressing improvements in classrooms as well as in outcomes for individual students identified as at risk (CW-FIT MS).

Five questions guided this research:

**Research Question 1:** Can middle school teachers implement CW-FIT MS with fidelity?

**Research Question 2:** How does CW-FIT MS impact teacher praise and reprimand frequencies?

**Research Question 3:** How does CW-FIT MS impact students' on-task behavior at the classroom level?

**Research Question 4:** How does CW-FIT MS impact the on-task behavior of individual students nominated by their teacher based on off-task and disruptive behavior? **Research Question 5:** Do teachers and students find CW-FIT MS to be a socially valid intervention to address

#### Method

# Participants and Settings

After informed consent had been obtained, this study was conducted in one classroom at each of three middle schools—all Title 1 schools that had been implementing SWPBIS at various levels with established school expectations and reward/recognition systems. Two at-risk students were targeted in each of these classes for a total of six. Classes ranged from 20 to 28 students. Class 1 in School 1 was a seventh-grade class in a public school in an urban Western U.S. city, serving 845 students, 65% of whom qualified for free or reduced-price lunch. The majority of students identified as Caucasian (54.8%) or Hispanic (37.5%). In their third year of SWPBIS implementation, School 1 did not have a formal assessment available, yet efforts were evident, with expectations posted throughout the school; a team designated to review data, routines, and procedures for teaching; and a schoolwide reward system.

Class 2 in School 2 was an eighth-grade class in a public school in an urban Midwestern U.S. city, serving more than 812 students, 85.1% of whom qualified for a free or reduced-price lunch. A majority of students identified as Caucasian (55.4%); ethnic minority groups identified as African American (16.6%), Hispanic (15.0%), and Asian (5.3%). In its fifth year of implementing SWPBIS, School 2 had a recent overall score of 89% on its School-Wide Evaluation Tool (www.pbis.org). Its Self-Assessment Survey (www.pbis.org) showed 80% of items in place.

At School 3, the study was conducted in a seventh-grade classroom in a public school in an urban Midwestern U.S. city, serving more than 648 students, 83.6% of whom qualified for free and reduced-price lunch. A majority of students identified as Caucasian (49.4%), with others identified as Hispanic (18.1%), African American (15.3%), and Asian (5.6%). School 3 had received state recognition for excellence in SWPBIS implementation and had a recent Tiered Fidelity Inventory (www.pbis.org) score of 96% and Self-Assessment Survey ranking of 90%.

The three participating teachers were all female; Teacher 1 was Hispanic and Teachers 2 and 3 were Caucasian. Teacher 1 (School 1) had more than 29 years of teaching experience, all at the same school. For the study, she selected her last science class of the day, due to off-task and disruptive behavior. Teacher 2 (School 2) had taught for more than 21 years, the last three at the school where the study was conducted. She selected a mid-day math class in which students were frequently off task. Teacher 3 had been at School 3 for all of her 6 years of teaching. She selected the last science class of her day because she noted the students had difficulty focusing. Prior to this study, the classroom teachers had managed problem student behavior using a school currency system

(tickets), verbal reprimands, redirection, loss of privileges, and office discipline referrals.

Target students were nominated by their teacher as at risk for off-task disruptive behavior according to the Systematic Screening for Behavior Disorders (SSBD; Walker & Severson, 1992). The SSBD's standardized normbased multiple-gating assessment procedure includes three stages: (a) teacher screening and ranking of all students in the classroom for internalizing or externalizing behavior criteria, (b) teacher rating of three students most severe on critical events and maladaptive behavior, and (c) direct observation of students exceeding the normative criteria on the standardized teachers' rating. Using SSBD Stage 1, teachers ranked students on externalizing classroom behaviors, and informed parental consent was obtained for them to participate in this study. Stage 2 of the SSBD was not used, as it had not been normed with middle school students. Direct observations were conducted to confirm that students displayed low levels of on-task behavior (below 70%) in a 10-min observation. Teacher 1 identified two seventh-grade students: Student 1, a 12-year-old Hispanic female, and Student 2, a 12-year-old Hispanic male. Teacher 2's selection was two eighth-grade students: Student 3, a 13-year-old African American male, and Student 4, a 13-year-old Middle Eastern male. Teacher 3 targeted two seventh-grade students: Student 5, a 13-year-old Hispanic male, and Student 6, a 13-year-old Hispanic female.

#### **Data Collection Procedures**

Baseline and intervention sessions consisted of one to two 10-min observations per day, depending on instructional activity and class period length. Observations were only collected when the teacher was instructing. If the teacher lectured for part of the class period and then encouraged independent work in two distinct formats for the remainder, two points of data were collected. Class periods varied from 56 to 90 min.

Data were collected for (a) on-task behavior at the classroom level, (b) teacher praise and reprimands, and (c) ontask behavior of the target students identified with challenging behavior. The primary dependent variable was the on-task behavior at the classroom level measured with the group on-task observation form. On-task behavior was defined as students being within the area of instruction, complying with instructions for academic tasks, attending to the teacher and/or appropriate materials, asking and answering questions, reading and/or writing. Teacher praise was defined as a verbal statement indicating approval of behavior beyond an evaluation of adequacy or acknowledgment of a correct response to a question (e.g., "I appreciate that Mark opened his science book when asked and waited for further instructions."). Teacher reprimand was defined as verbally scolding or negatively commenting about behavior, often with the intent to stop misbehavior. This included statements or threats of negative consequences (e.g., "Table 3 needs to stop talking or they will lose end-of-class free time."). Teacher praise and reprimands could be made to an individual student or a group.

Classroom level group on-task behavior was measured using a momentary time sampling measure with paper and pencil. Observers established student groups of three to six based on proximity, such as a row or cluster of desks. Class 1 included five groups, Class 2 had seven groups, and Class 3 worked in six groups. The groups remained consistent throughout the study. On-task behavior and observations were recorded every 30 s for a 10-min period. An on-task score was awarded when every student in a group was on task. Every 30 s, the observer scanned each group and recorded a "+" if all students in the group were on task and a "-" if any student in the group was off task. The scan consistently progressed in the same sequence (e.g., Group 1, Group 2, and so on). Observers would look up at the group, record the "+" or "-" and then proceed to the next group. If a reliability observer was present, the group was quietly announced (e.g., "Group 1") and then each observer recorded the result before the next group was announced.

After recording on-task data for groups in a classroom, observers recorded the on-task behavior of the two individual target students, who were not in the same group. These data followed the same momentary time-sampling procedure of recording every 30 s for 10 min. While these students were first recorded as part of a group, they were recorded individually, usually 15 to 20 s after they were recorded as part of their group. A student could have been off task during the recording of his group's behavior yet on task at the moment he was individually recorded.

At the end of each 10-min observation, on-task behaviors were averaged as a percentage on task per 10-min period (Kamps et al., 2015). Each group had a percentage of intervals recorded as on task. The percentages were then averaged for an overall classroom average. Target students had an individual on-task percentage for the 10-min period simply calculated as the total number of on-task intervals (+) divided by 20 (the total number of intervals).

Throughout the 10-min on-task observation, the observers (research assistants and graduate research assistants) recorded the frequency of the primary teacher's praise and reprimands. Each praise and reprimand statement from the teacher was tallied, whether it was directed to an individual, a group, or the entire class.

Social validity. A social validity survey was given to the teachers and their students immediately following intervention. The teacher survey included seven items: five with a 4-point Likert-type scale, and two as open-ended questions. The Likert-type scale consisted of four options: 1 = not true, 2 = somewhat true, 3 = mostly true, 4 = very true.

The open-ended questions asked the teachers what they considered most helpful in learning to implement the CW-FIT MS program and how they would suggest modifying the program for future use. Scores were averaged across Likert-type items for a total score out of 4.0, with higher scores indicating more positive ratings. The student survey included four items: two with a *yes* or *no* response option and two open-ended questions asking what the students liked most about CW-FIT MS and what, if anything, they did not like about it.

Interobserver agreement. Before the study, all data collectors were trained by taking data with the paper-pencil observation techniques in other classrooms until reaching the criterion of 85% reliability across three sessions. Interobserver agreement was collected on 29% of all paper-pencil observations during baseline, intervention, and withdrawal conditions. A second individual (a graduate research assistant) collected the interobserver agreement data. Across all conditions interobserver agreement was 94% (range = 90%-100%) for class on-task behavior, teacher praise, and teacher reprimand. Interobserver agreement for class on-task behavior averaged 93% during baseline (range = 91%–99%), 97% during intervention (range = 94%-100%), and 90% during reversal (range = 85%-93%). Interobserver agreement for teacher praise averaged 87% during baseline (range = 0%-100%), 95% during intervention (range = 0%-100%), and 84% during reversal (range = 0%-100%). Interobserver agreement for teacher reprimand averaged 80% during baseline (range = 0%-100%), 99% during intervention (range = 88%-100%), and 94% during reversal (range = 50%-100%). On a few occasions an observer recorded a single BSP or reprimand statement that the second observer did not record, resulting in an interobserver agreement score of 0% for that data session. Interobserver agreement for target students' on-task behavior was 95% during baseline (range = 90%–100%), 97% during intervention (range = 90%-100%), and 89% during reversal (range = 80%–97%).

Intervention fidelity. Fidelity of the CW-FIT MS Tier 1 intervention was collected on 100% of the sessions throughout baseline and intervention periods. A nine-item fidelity form was completed by the observer at the end of each baseline and CW-FIT MS observation. Items were recorded as not present (NP) or ranked on a Likert-type scale from 1 to 3 to indicate quality. A percentage was calculated with 27 possible points (nine questions with 3 points possible). Teachers were expected to implement CW-FIT MS with 85% fidelity (Kamps et al., 2011), including procedures such as posting the point goal and reward, setting the timer at appropriate intervals, and achieving a praise to reprimand ratio of 4:1 (a ratio shown to result in positive student behavior;

Trussell, 2008). Observers were in the classroom for the entire period to calculate all aspects of fidelity, including points tallied and rewards delivered. Interobserver agreement for procedural fidelity averaged 98% (range = 89%–100%).

#### Design

To evaluate the effects of the CW-FIT MS Tier 1 intervention, an ABAB withdrawal design (Kazdin, 2011) was used, including baseline, classroom intervention, withdrawal, and a final period of CW-FIT MS. All phase change decision rules were based on the primary dependent variable of class on-task behavior, with a rule of five minimum data points per condition, although target students who were absent or suspended on data collection days had fewer than five data points. Additional data were collected if analysis revealed trending or variable class on-task data.

## CW-FIT MS Intervention

After five observations of baseline, CW-FIT MS was implemented in the classrooms. Teachers were trained on the CW-FIT MS protocol in two 30-min sessions or one hr-long session, depending on the teacher's availability, at the beginning of spring semester. Training consisted of showing video clips of CW-FIT MS in middle school classrooms as well as familiarizing the teachers with a procedural fidelity form offering information on how to precorrect behavior, offer behavior-specific praise/corrections, and reward students. Research assistants and graduate research assistants coached teachers in reaching intervention fidelity and remained in the classroom to provide feedback after the first three intervention periods. Teachers implemented the intervention for 3 months.

### Intervention Procedures

CW-FIT MS was revised from the original elementary version to fit the context of middle schools: (a) lesson structure was revised for more active student participation; (b) only two lessons were taught due to limited time available; (c) the primary lesson taught was on respect; a topic consistent with most SWPBIS expectations; (d) longer intervals were used with fewer points and less praise (timer set at 5 min rather than 3–5); (e) teacher training was abbreviated and coaches did not provide in-class modeling; and (f) teachers received brief feedback at the end of class periods to fit the hurried time between classes.

Following baseline and the initial training session(s), the teachers taught 10-min lessons on two primary CW-FIT MS classroom expectations: a lesson on respect and a lesson of the teacher's choice. On the first day, all teachers delivered a respect lesson; on the second day,

Teachers 1 and 3 chose to teach following directions, and Teacher 2 chose to review the respect lesson. The class worked together to define respect (or follow directions) for their specific classroom. Within their groups, students brainstormed ideas for respectful behavior in the classroom, which the teacher compiled on a large sheet. The teacher worked with the students to condense the ideas into themes so a final bulleted list could be created. Each skill was broken down into steps to show behavioral expectations. The class discussed the rationale for each skill, including its fit with school-wide expectations. Each skill was incompatible with the problem behaviors reported by the teacher: being disrespectful to peers or teacher, talking too loudly, yelling out answers, ignoring directions, becoming distracted by peers, calling out for teacher attention, arguing, engaging in noisy transitions, and making disruptive noises. The expectations were considered reasonable and relevant for middle schoolers, as the students had helped create them. All expectations were posted where students could see them.

To begin implementing CW-FIT MS, teachers emphasized the expectation lessons taught during the first 2 days (respect and teacher's choice) and explained to the class that they would be rewarding students for following the classroom expectations. Each day the intervention was implemented for the entire class period. Every class period began with a brief precorrect, reviewing the expected classroom behaviors and reminding students that demonstrating these behaviors would help them earn points. The teachers assigned students to teams based on groupings of desks and explained that a timer would sound every 5 min. At this signal, the teacher provided behavior-specific praise and awarded points to groups that were on task at that moment. A group with every member on task would receive a point. Teachers used specific praise referring to classroom expectations to describe the on-task behaviors earning points. A group that did not earn points was provided with behaviorspecific feedback. The points were tallied on an  $11 \times 17$ -inch point chart at the front of the room, which included the points for each team, the goal for the day, and the reward for the day. Points were tallied at the end of the period, and groups were rewarded for meeting the point goal set at the beginning of class. Rewards had been announced at the beginning of class, selected from a list of options previously created with class input.

A typical intervention session involves seven steps: (a) the teacher precorrects or prompts expectations, (b) she announces the day's point goal, (c) instruction begins, (d) the teacher sets the timer for 5-min intervals, (e) she provides feedback/points contingent on behavior during the interval, (f) she tallies points at end of the class period, and (g) teams meeting the point goal receive a reward. The teacher calculates the point goal approximating 80% of number of intervals possible (see Nelson et al., 2018). For

**Table 1.** Procedural Fidelity Percentages: Means, Standard Deviations.

	Baseline		Intervention		Reversal		Intervention	
Teacher	М	SD	М	SD	М	SD	М	SD
I	0.7	1.5	95.0	3.3	8.88	6.9	97.0	6.0
2	0.0	0.0	97.0	4.3	40.0	28.8	85.0	3.6
3	0.0	0.0	79.I	16.9	0.0	0.0	95.4	2.8

Note. "High fidelity" defined as 85% or above.

example, during a 50-min class with the timer set for 5-min intervals, 10 opportunities for points would be available, and the goal would be set for 8 points per team.

# **Results**

# Procedural Fidelity of Middle School Teachers

Table 1 displays the teachers' procedural fidelity per phase of the study. Overall fidelity with the intervention averaged 91.3% across the 66 periods, ranging from 77% to 100%. High fidelity was defined as 85% or above. Teacher 1's on-task percentage was 0.7% in baseline, 95% during intervention, 8.88% in reversal, and 97% in the last phase of intervention. Teacher 2 went from an on-task percentage of 0% in baseline to 97% during intervention, 40% in reversal, and 85% in the last phase. Teacher 3 had an ontask percentage of 0% in baseline, 79.1% during intervention, and 0% in reversal, but ended up with 95.4% in the last phase of intervention.

# Impact of CW-FIT MS on Teacher Praise and Reprimand

Figure 1 represents the frequency of teachers' praise and reprimands. During baseline, all three teachers averaged one praise statement per 10-min observation. After the intervention was implemented, frequency of praise more than doubled in all three classes, although a noticeable separation occurred concerning the desired 4:1 ratio. Teacher 1 had an increase in praise during both intervention periods and a decrease in reprimands. She averaged one praise statement per day in baseline, 6.6 praise statements during intervention periods, and 1.6 praise statements per day in reversal. She averaged 2.4 reprimands per day in baseline, 0.6 reprimands per day during intervention periods, and 1.2 reprimands per day in reversal. Teacher 2 increased praise during the first intervention period, but increased reprimands during the reversal and last intervention phases. She averaged 0.8 praise statements per day in baseline, 2.6 praise statements during intervention periods, and 1.6 in reversal. She averaged 1.2 reprimands per day in baseline, 0.9 reprimands per day during intervention, and

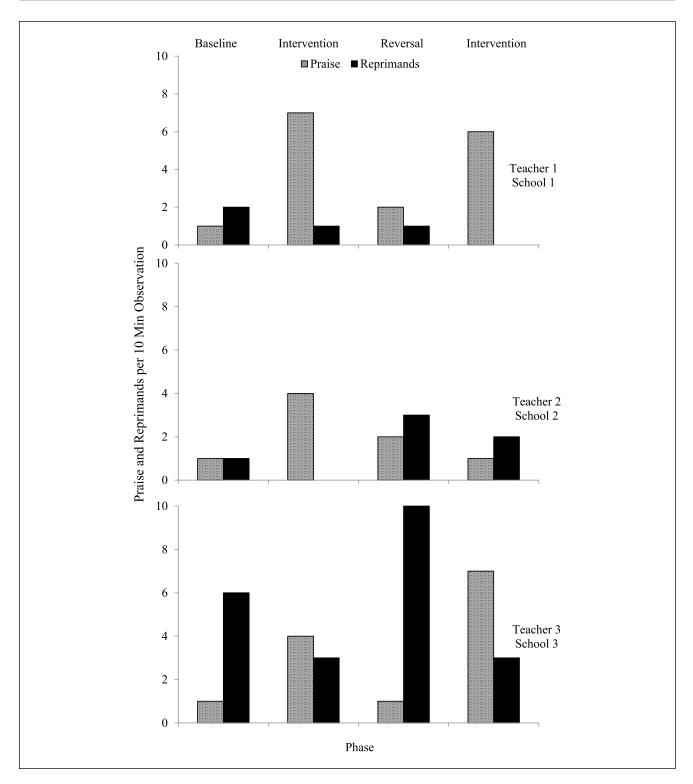
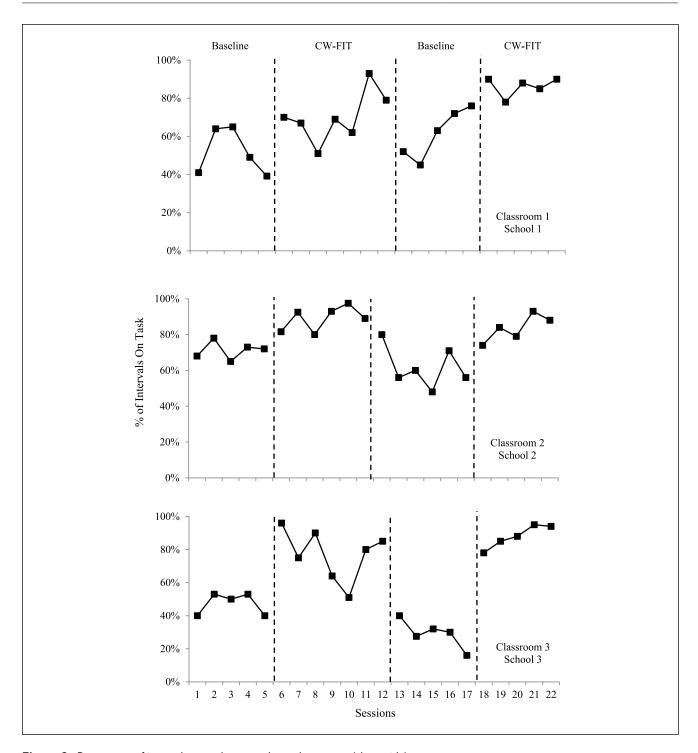


Figure 1. Frequency of teachers' praise and reprimands across three classrooms.

2.6 reprimands per day in reversal. Teacher 3 increased praise and decreased reprimands during both interventions, but had higher reprimand rates during baseline and reversal phases. Teacher 3 averaged one praise statement per day in

baseline, 5.1 praise statements during intervention periods, and 1.2 praise statements per day in reversal. Per day she averaged 6 reprimands in baseline, 2.6 reprimands during interventions, and 10.4 reprimands in reversal.



**Figure 2.** Percentage of intervals on task across three classrooms (class-wide). *Note.* CW-FIT = class-wide function-related intervention teams.

# Impact of CW-FIT MS on Classroom-Level Student Behavior

Figure 2 illustrates the percentage of intervals with students on task across all groups in all three classrooms. For Class

1, mean improvements were made, although overlapping data and an ascending second baseline condition require caution in interpretation of a functional relationship between the CW-FIT MS and improvements in classroom on-task behavior. Baseline on-task behaviors averaged 52% (range

= 39%–75%). Introduction of CW-FIT MS brought on-task behaviors to an average of 70% (range = 51%–93%), and withdrawal of CW-FIT MS decreased on-task behaviors to an average of 61% (range = 45%-76%). When CW-FIT MS was reinstated, on-task behavior increased to 86% (range = 78%–90%). For Class 2, on-task behaviors averaged 71% at baseline (range = 65%-78%), increased to average 89% (range = 81%-97%) with introduction of CW-FIT MS, but decreased to average 62% (range = 56%– 80%) at withdrawal. After CW-FIT MS was reintroduced, average on-task behaviors increased to average 84% (range = 74%–93%). For Class 3, on-task behaviors averaged 47% at baseline (range = 40%–53%), increased to 77% (range = 51%-96%) during intervention, and decreased to average 29% (range = 27%-40%) at withdrawal, finally increasing to average of 88% (range = 78%-95%) at reintroduction. At baseline, a low percentage of on-task behaviors was observed for Classes 1 and 3 and a stable moderate rate for Class 2.

Introduction of the CW-FIT MS intervention increased on-task behavior for two of the three classes; however, Class 1 showed overlapping data and an ascending second baseline, requiring cautionary interpretation of the data. A discernible mean shift was observed in all three classes, with smaller but more stable effects in Class 2 and larger more variable effects in Class 3. Withdrawal of the CW-FIT MS intervention caused an immediate drop in rates of ontask behavior in all three classrooms, with a visible mean shift for Classes 2 and 3. Reintroduction of the intervention brought about a clear mean shift for all three classes and stable high rates of on-task behavior. A functional relationship between CW-FIT MS and higher rates of on-task behavior was supported for Class 2 and Class 3, with weaker support noted for Class 1 due to data variability and the increasing trend noted in the return to baseline condition.

# Impact of CW-FIT MS on Target Student Behavior

Figures 3 and 4 show the on-task behavior of the six target students. With the introduction of CW-FIT MS, all six students increased average on-task behavior from baseline averages of 49%, 65%, 40%, 50%, 50%, and 57%, respectively, to first intervention averages of 62%, 84%, 82%, 77%, 64%, and 92%. Although visual analysis of the individual student data was not used to determine condition changes (the primary dependent variable being class on task), visual analysis of the graphs indicating variability in the data and absence of a clear mean shift for Students 1, 2, and 5 limit confidence in the functional relationship between the intervention and rates of on-task behavior for these participants. Conversely, rates of ontask behavior after introduction of the intervention and

return to baseline do support a functional relationship for Students 3, 4, and 6.

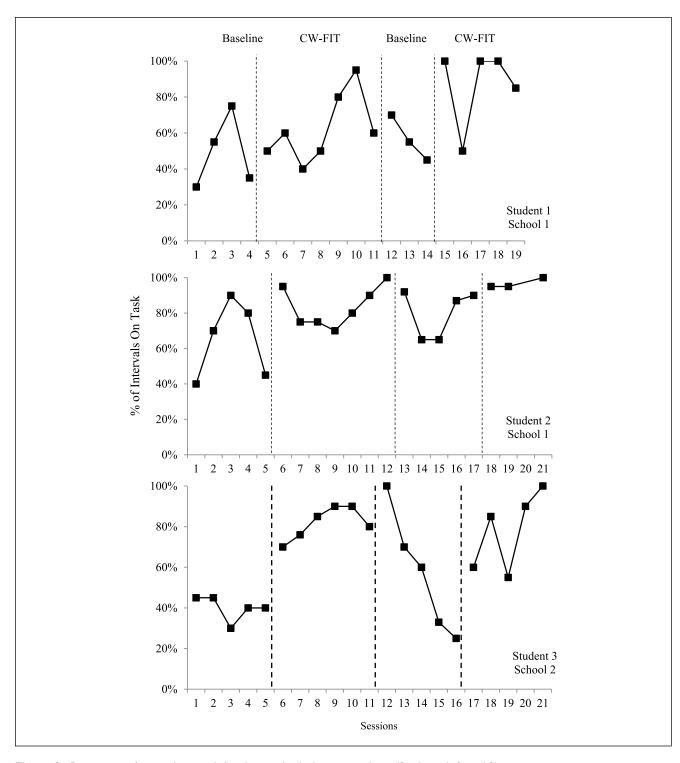
# Social Validity for Teachers and Students

Table 2 provides the social validity results for each teacher. All three teachers reported that they had received adequate training and found the support/feedback from the researchers to be helpful. The teachers also affirmed that they found the use of a procedural fidelity worksheet to be helpful in learning the intervention. They reported that they will continue to use CW-FIT MS moving forward. Teachers also provided feedback through answering openended questions. Responses to the first open-ended question—"What was most helpful to you in learning how to implement the CW-FIT MS program?"—included the following: "Researcher's observations, input and support of the class were very valuable to me as a teacher" and "Practice over multiple days, charts provided, not drastically different from previous training on behavior management." Responses to the second open-ended question—"How would you modify the CW-FIT MS program for future use?"—included the following: "Make the chart bigger, add a monthly reward," "I am trying to continue using CW-FIT MS stretching the time a bit longer," and "I would only occasionally use a timer."

Student satisfaction with the intervention was assessed with all students in the classes (N = 69) completing an anonymous survey with two items scored yes or no and two open-ended items. To the item "I enjoyed CW-FIT MS," 91% of the students responded with yes. The item "Do you think CW-FIT MS could help students get more work done in their classrooms?" also received 91% yes responses. Responses to the open-ended item asking what they liked most about CW-FIT MS fell into four general categories: (a) 46% liked reward/points, (b) 33% felt that students focused and learned more, (c) 10% noted the challenge and team effort, and (d) 11% commented that CW-FIT MS was fun or provided other generic positive responses. The second open-ended item, asking what, if anything, they did not like about CW-FIT MS, drew responses from 17% of the students, with comments such as "people need a reason to behave," "it's hard to be quiet," "not all positivity," as well as mention of problems with competitiveness and with students arguing about whether they should get a point.

#### **Discussion**

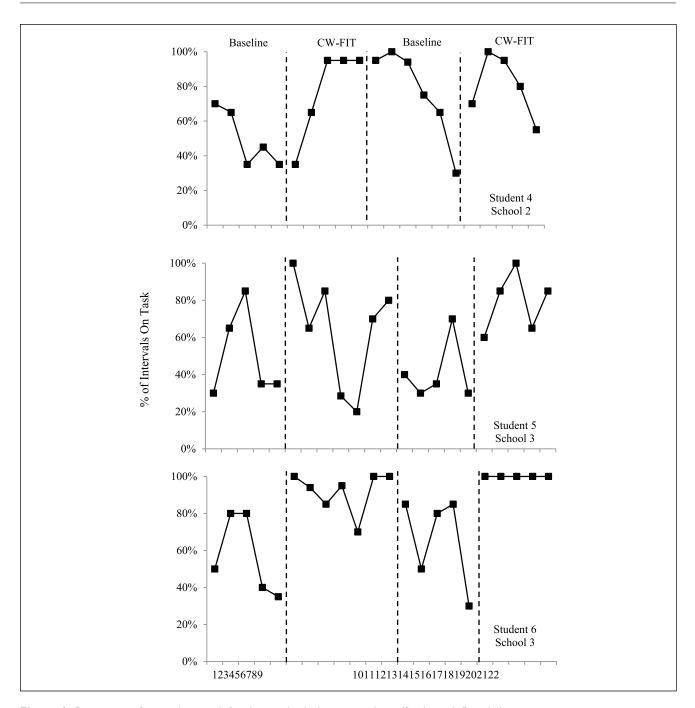
This study evaluated student and teacher responses to implementation of CW-FIT MS in Title 1 seventh- and eighth-grade classrooms. Target classes were science and mathematics, content areas with limited research on



**Figure 3.** Percentage of intervals on task for three individual target students (Students 1, 2, and 3). Note. CW-FIT = class-wide function-related intervention teams.

behavioral issues. Results of this study supported previous findings, extending results achieved at elementary levels. Findings are discussed in terms of the four research questions.

First, with respect to implementation fidelity, data collected in three classrooms during all observation periods yielded an average fidelity score of 91.3% (range = 77%–100%). Correspondingly high fidelity (85% or



**Figure 4.** Percentage of intervals on task for three individual target students (Students 4, 5, and 6). *Note.* CW-FIT = class-wide function-related intervention teams.

Table 2. Social Validity.

Teacher	CW-FIT easy to learn/implement	Received adequate training	Procedural fidelity training effective	Support/feedback helpful	Will continue using CW-FIT
I	4	4	4	4	3
2	4	4	4	4	3
3	3	4	4	4	3

Note. 4-point Likert-type scale (I = not true to 4 = very true). CW-FIT = class-wide function-related intervention teams.

above) had been reported in prior studies assessing the CW-FIT implementation in elementary classrooms (Caldarella, Williams, Hansen, & Wills, 2015; Kamps et al., 2015; Wills, Kamps, Fleming, & Hansen, 2016; Wills et al., 2014).

Second, regarding observed changes in teachers' praise and reprimand frequencies, two of the three teachers demonstrated a marked increase in praise statements during the intervention phases compared with baseline conditions. Considering the concurrent decrease in reprimands, an inverse relationship between praise and reprimand frequencies was noted, results comparing favorably with the longitudinal effects achieved by Kamps, Wills, et al. (2015). The exception was Teacher 2's praise to reprimand ratio during the second intervention phase, with a pattern similar to preintervention conditions. However, despite the teacher's decrease in praise statements and increase in reprimands, students' on-task percentages remained high.

Third, although on-task behavior during CW-FIT MS sessions varied across classrooms, the average improvement was greater than 20%, similar to findings achieved earlier in elementary schools (Kamps et al., 2011; Kamps, Wills, et al., 2015). Data for classroom 1 showed an upward trend during baseline before intervention began, making the results less convincing for this class. The improvements for individual students nominated as particularly at risk for externalizing behaviors was also similar to prior studies of CW-FIT in elementary schools (Weeden, Wills, Kottwitz, & Kamps, 2016; Wills et al., 2016). All of these students improved their on-task behavior, with average improvements ranging from 13% to 42%, although functional changes in results for Students 1, 2, 4, and 5 were less compelling based on variability, data overlap, and, for Student 4, delay in effect upon condition changes along with the downward trend of the final intervention data. These four students might have benefited from Tier 2 supports, which were not the focus of the present study.

Finally, concerning social validity, results of the fiveitem rating scale were positive, indicating that all teachers responded *very true* or *mostly true* to all five questions. These data and responses to the open-ended questions suggested that participating teachers viewed the implementation of CW-FIT MS as a positive experience, which they would consider repeating. Student responses were also positive, with more than 90% indicating they liked participating in CW-FIT MS and thought the intervention helped them complete their assignments. These results corroborate findings of earlier studies conducted in elementary schools (Caldarella et al., 2015; Kamps, Wills, et al., 2015; Wills et al., 2016). For example, Kamps, Wills, et al. (2015) noted that teacher participants liked the training, rated the intervention highly acceptable, and found it helpful in improving student behavior.

# Implications for Practice

Because problem student behaviors continue to rank among the most critical concerns for teachers, practicing educators need training in approaches to effective proactive classroom management. Prior studies suggest that the middle school years (Grades 5-8) involve increased vulnerability for students who manifest challenging behavior with concurrent decline in academic performance. CW-FIT MS is based on the well-validated and highly effective elementary CW-FIT program, and preliminary research suggests that middle school teachers are able to implement it with fidelity after minimal training. As Wills et al. (2010) explained, the intervention consists of multiple research-based components, including a teaching component and a group reinforcement contingency at Tier 1. Preliminary results from the present study suggest that CW-FIT MS Tier 1 shows promise for replicating the effects achieved in the elementary school studies: increased student on-task behavior, increased teacher praise rates, decreased teacher reprimand rates, high consumer satisfaction ratings, and positive implementation fidelity.

# Limitations and Areas for Future Research

Although results of the study appear promising, current findings are preliminary and should be interpreted cautiously as an initial attempt to examine CW-FIT implementation at the middle school level. The population consisted of only three teachers and their classes, although their schools were in diverse geographical locations. In addition, all of the target students nominated by their teachers were from ethnic minorities, though most students in these classes were Caucasian, suggesting the possibility of bias in screening and identification. A related issue is that all teachers in the study had more than 15 years of experience and were considered veteran teachers (Adjei-Boateng & Amapdu, 2018), which may have impacted the results because novice and veteran teachers respond differently to teaching challenges. Future studies including novice teachers, as well as a more diverse sampling of students identified with externalizing and off-task behaviors, would help increase generalizability of the study findings, as replication of single-subject studies in multiple contexts is tantamount to strengthening generalizability (Horner et al., 2005).

Because CW-FIT MS is specifically designed to increase student engagement and maximize instructional time, a second limiting factor of this study is absence of academic assessment. Gathering information such as student grades, number of assignments completed, and subject area test scores would have enabled a more comprehensive view of participant performance to further validate CW-FIT MS implementation in middle schools.

A third limitation of the study relates to the individual target student data which, although encouraging in terms of improved behavioral performance during CW-FIT MS, also discloses a high level of variability across students in baseline and intervention phases. We have yet to learn causes of these differences in individual student performance. Gathering additional demographic, archival, and interview data in future studies of CW-FIT MS might help in identifying underlying reasons for students' differential responses to the intervention and to its specific components. Conducting a functional behavior analysis to determine the purpose of students' offtask or disruptive behavior, including provocation and reinforcement, would likely prove helpful (Sugai et al., 2000).

A fourth study limitation results from the restricted scope of applying the intervention in the three classes. Although CW-FIT MS is intended to be a multitiered positive behavior support intervention with enhancements such as self-management and functional assessment offered at Tiers 2 and 3 (Kamps et al., 2015), the present research examined only Tier 1. Assessing Tier 2 interventions would have been logistically challenging. Nevertheless, current data suggest that target students' percentages of on-task behavior reached criterion levels without supplemental interventions. Past studies conducted in elementary school classrooms have shown the Tier 1 component of CW-FIT MS to effectively decrease disruptive behaviors, increase on-task behavior, and improve teachers' praise and reprimand frequencies (Kamps, Wills, et al., 2015; Weeden et al., 2016; Wills et al., 2010, 2014).

Considering these limitations, future research is needed to further validate and extend current findings. The use of a multitiered model to improve behavioral and academic outcomes for all students has been previously recommended (e.g., Wills et al., 2016). Yet due to the middle school environment and the age group characteristics, many questions remain regarding CW-FIT MS.

# **Conclusion**

Although preliminary, results of the present study are consistent with earlier findings documenting the efficacy of using Tier 1 of the class-wide CW-FIT intervention in elementary schools with a variety of populations, age-groups, and subject areas (Caldarella, Williams, Jolstead, & Wills, 2017; Caldarella et al., 2015; Hansen, Caldarella, Williams, & Wills, 2017; Kamps, Wills, et al., 2015; Weeden et al., 2016). Current findings provide further evidence of CW-FIT generalizability, suggesting that its middle school adaptation can significantly improve behavioral outcomes and learning opportunities for these older students, particularly in math and science general education classes.

#### **Declaration of Conflicting Interests**

The author(s) declared no potential conflicts of interest with respect to the research, authorship, and/or publication of this article.

#### **Funding**

The author(s) disclosed receipt of the following financial support for the research, authorship, and/or publication of this article: The research reported in this article was supported in part by a grant from the Institute of Education Sciences and the U.S. Department of Education (R324A160279) awarded to the University of Kansas in cooperation with Brigham Young University. The opinions presented in this article are those of the authors, and no endorsement by the agency is intended or implied.

#### **ORCID iD**

Paul Caldarella D https://orcid.org/0000-0002-0883-8890

#### References

- Adjei-Boateng, E., & Amapdu, E. (2018). Collaborative learning as a pedagogical tool to improve students' learning. In J. Keengwe (Ed.), Handbook of research on pedagogical models for next-generation teaching and learning (pp. 118–134). Hershey, PA: IGI Global.
- Alberto, P., & Troutman, A. C. (2017). Applied behavior analysis for teachers. Boston, MA: Pearson.
- Algozzine, B., Daunic, A., & Smith, S. (2010). *Preventing problem behavior*. Thousand Oaks, CA: Corwin.
- Bernstein, E. (2002). Middle school and the age of adjustment: A guide for parents. Westport, CT: Bergin & Garvey.
- Bushaw, W. J., & Lopez, S. J. (2010). A time for change: The 42nd annual Phi Delta Kappa/Gallup poll of the public's attitudes toward the public schools. *Phi Delta Kappan*, 92, 9–26.
- Caldarella, P., Williams, L., Hansen, B. D., & Wills, H. (2015). Managing student behavior with class-wide function-related intervention teams: An observational study in early elementary classrooms. *Early Childhood Education Journal*, 43, 357–365. doi:10.1007/s10643-014-0664-3
- Caldarella, P., Williams, L., Jolstead, K. A., & Wills, H. P. (2017).
  Managing student behavior in an elementary school music classroom: A study of class-wide function-related intervention teams. *Update: Applications of Research in Music Education*, 35(3), 23–30. doi:10.1177/8755123315626229
- Chung, H., Elias, M., & Schneider, K. (1998). Patterns of individual adjustment changes during middle school transition. *Journal of School Psychology*, 36, 83–101. doi:10.1016/s0022-4405(97)00051-4
- Eccles, J. S., & Midgley, C. (1989). Stage-environment fit: Developmentally appropriate classrooms for young adolescents. Research on Motivation in Education, 3, 139–186.
- Epstein, M., Atkins, M., Cullinan, D., Kutash, K., & Weaver, R. (2008). *Reducing behavior problems in the elementary school classroom: An IES practice guide*. Washington, DC: Institute of Education Sciences.
- Freeman, J., Simonsen, B., McCoach, D. B., Sugai, G., Lombardi, A., & Horner, R. (2016). Relationship between schoolwide positive behavior interventions and supports and academic, attendance, and behavior outcomes in high school. *Journal of Positive Behavior Interventions*, 18, 41–51. doi:10.1177/1098300715580992
- Hansen, B. D., Caldarella, P., Williams, L., & Wills, H. P. (2017).Managing student behavior in dual immersion classrooms: A

- study of class-wide function-related intervention teams. *Behavior Modification*, 41, 626–646. doi:10.1177/0145445517698418
- Harrison, J. R., Vannest, K., Davis, J., & Reynolds, C. (2012). Common problem behaviors of children and adolescents in general education classrooms in the United States. *Journal of Emotional and Behavioral Disorders*, 20, 55–64. doi:10.1177/1063426611421157
- Hayes, L. (1976). The use of group contingencies for behavioral control: A review. *Psychological Bulletin*, 83, 628–648. doi:10.1037//0033-2909.83.4.628
- Horner, R. H., Carr, E. G., Halle, J., McGee, G., Odom, S., & Wolery, M. (2005). The use of single-subject research to identify evidence-based practice in special education. *Exceptional Children*, 71, 165–179. doi:10.1177/001440290507100203
- Jennings, P. A., & Greenberg, M. T. (2009). The prosocial classroom: Teacher social and emotional competence in relation to student and classroom outcomes. *Review of Educational Research*, 79, 491–525. doi:10.3102/0034654308325693
- Jenson, W. R. (1978). Behavior modification in secondary schools: A review. *Journal of Research and Development in Education*, 11, 53–63.
- Kamps, D., Conklin, C., & Wills, H. (2015). Use of self-management with the CW-FIT group contingency program. *Education and Treatment of Children*, 38, 1–32. doi:10.1353/etc.2015.0003
- Kamps, D., Wills, H. P., Dawson-Bannister, H., Kottwitz, E., Hansen, B., & Fleming, K. (2015). Class-wide functionrelated intervention teams "CW-FIT" efficacy trial outcomes. *Journal of Positive Behavior Interventions*, 17, 134–145. doi:10.1177/1098300714565244
- Kamps, D., Wills, H. P., Heitzman-Powell, L., Laylin, J., Szoke, C., Hobohm, T., & Culey, A. (2011). Class-wide functionrelated intervention teams: Effects of group contingency programs in urban classrooms. *Journal of Positive Behavioral Interventions*, 13, 154–167. doi:10.1177/1098300711398935
- Kazdin, A. E. (2011). Single-case research designs: Methods for clinical and applied settings. New York, NY: Oxford University Press.
- Kehle, T. J., Bray, M. A., Theodore, L. A., Jenson, W. R., & Clark, E. (2000). A multi-component intervention designed to reduce disruptive classroom behavior. *Psychology in the Schools*, 37, 475–481. doi:10.1002/1520-6807(200009)37:5<475::aid-pits7>3.0.co;2-p
- Litow, L., & Pumroy, D. K. (1975). A brief review of classroom group-oriented contingencies. *Journal of Applied Behavioral Analysis*, 8, 341–347. doi:10.1901/jaba.1975.8-341
- Maggin, D. M., Johnson, A. H., Chafouleas, S. M., Ruberto, L. M., & Berggren, M. (2012). A systematic evidence review of school-based group contingency interventions for students with challenging behavior. *Journal of School Psychology*, 50, 625–654. doi:10.1016/j.jsp.2012.06.001
- McIntosh, K., Flannery, K. B., Sugai, G., Braun, D. H., & Cochrane, K. L. (2008). Relationships between academics and problem behavior in the transition from middle school to high school. *Journal of Positive Behavior Interventions*, 10, 243–255. doi:10.1177/1098300708318961
- Muscott, H. S., Mann, E. L., & LeBrun, M. R. (2008). Positive behavioral interventions and supports in New Hampshire effects of large-scale implementation of school wide positive

- behavior support on student discipline and academic achievement. *Journal of Positive Behavior Interventions*, 10, 190–205. doi:10.1177/1098300708316258
- Naylor, A. S., Kamps, D., & Wills, H. (2018). The effects of the CW-FIT group contingency on class-wide and individual behavior in an urban first grade classroom. *Education and Treatment of Children*, 41, 1–30. doi:10.1353/etc.2018.0000
- Nelson, M. A., Caldarella, P., Hansen, B. D., Graham, M. A., Williams, L., & Wills, H. P. (2018). Improving student behavior in art classrooms: An exploratory study of CW-FIT Tier 1. *Journal of Positive Behavior Interventions*, 20, 227–238. doi:10.1177/1098300718762744
- Owen, J., Wettach, J., & Hoffman, K. C. (2015). Instead of suspension: Alternative strategies for effective school discipline. Durham, NC: Duke Center for Child and Family Policy and Duke Law School. Retrieved from https://law.duke.edu/childedlaw/schooldiscipline/downloads/instead\_of suspension.pdf
- Reinke, W. M., Herman, K. C., & Stormont, M. (2013). Classroom-level positive behavior supports in schools implementing SW-PBIS identifying areas for enhancement. *Journal of Positive Behavior Interventions*, 15, 39–50. doi:10.1177/1098300712459079
- Reinke, W. M., Stormont, M., Herman, K. C., Puri, R., & Goel, N. (2011). Supporting children's mental health in schools: Teacher perceptions of needs, roles, and barriers. *School Psychology Quarterly*, 26, 1–13. doi:10.1037/a0022714
- Sailor, W., Dunlap, G., Sugai, G., & Horner, R. (2013). *Handbook of positive behavior support*. New York, NY: Springer.
- Scott, T. M., & Barrett, S. B. (2004). Using staff and student time engaged in disciplinary procedures to evaluate the impact of school-wide PBS. *Journal of Positive Behavior Interventions*, 6, 21–27. doi:10.1177/10983007040060010401
- Simonsen, B., Fairbanks, S., Briesch, A., Myers, D., & Sugai, G. (2008). Evidence-based practices in classroom management: Considerations for research to practice. *Education and Treatment of Children*, 31, 351–380. doi:10.1353/etc.0.0007
- Skiba, R. J., Casey, A., & Center, B. A. (1985). Nonaversive procedures in the treatment of classroom behavior problems. *The Journal of Special Education*, 19, 459–481. doi:10.1177/002246698501900409
- Skiba, R. J, Shure, L., & Williams, N. (2011). What do we know about racial and ethnic disproportionality in school suspension and expulsion? Bloomington: The Equity Project, Indiana University.
- Skinner, C. H., Cashwell, C. S., & Dunn, M. S. (1996). Independent and interdependent group contingencies: Smoothing the rough waters. *Special Services in the Schools*, *12*, 61–78. doi:10.1300/j008v12n01\_04
- Sprague, J., & Walker, H. (2000). Early identification and intervention for youth with antisocial and violent behavior. *Exceptional Children*, 66, 367–379. doi:10.1177/001440290006600307
- Stage, S. A., & Quiroz, D. R. (1997). A meta-analysis of interventions to decrease disruptive classroom behavior in public education settings. *School Psychology Review*, 26, 333–368.
- Sugai, G., & Horner, R. H. (2009). Responsiveness-to-intervention and school-wide positive behavior supports:

Integration of multi-tiered system approaches. *Exceptionality*, 17, 223–237.

- Sugai, G., Horner, R. H., Dunlap, G., Hieneman, M., Lewis, T. J., Nelson, C. M., . . . Ruef, M. (2000). Applying positive behavior support and functional behavior assessment in schools. *Journal* of Positive Behavior Interventions, 2, 131–143. doi:10.1177/ 109830070000200302
- Teerlink, E. A., Caldarella, P., Anderson, D. H., Richardson, M. J., & Guzman, G. (2017). Addressing problem behavior at recess using peer praise notes. *Journal of Positive Behavior Interventions*, 19, 115–126. doi:10.1177/1098300716675733
- Theodore, L. A., Bray, M. A., & Kehle, T. J. (2004). A comparative study of group contingencies and randomized reinforcers to reduce disruptive classroom behavior. *School Psychology Quarterly*, 19, 253–271. doi:10.1521/scpq.19.3.253.40280
- Trevino-Maack, S. I., Kamps, D., & Wills, H. (2015). A group contingency plus self-management intervention targeting atrisk secondary students' class-work and active engagement. *Remedial and Special Education*, 36, 347–360. doi:10.1177/07 41932514561865
- Trussell, R. P. (2008). Classroom universals to prevent problem behaviors. *Intervention in School and Clinic*, 43, 179–185. doi:10.1177/1053451207311678
- Walker, H. M., & Severson, H. H. (1992). Systematic screening for behavior disorders (2nd ed.). Longmont, CO: Sopris West.
- Weeden, M., Wills, H. P., Kottwitz, E., & Kamps, D. (2016). The effects of a class-wide behavior intervention for students with

- emotional and behavioral disorders. *Behavioral Disorders*, 42, 285–293. doi:10.17988/bd-14-12.1
- Wills, H. P., Iwaszuk, W. M., Kamps, D., & Shumate, E. (2014). CW-FIT: Group contingency effects across the day. *Education and Treatment of Children*, 37, 191–210. doi:10.1353/etc.2014.0016.
- Wills, H. P., Kamps, D., Caldarella, P., Wehby, J., & Swinburne Romine, R. (2018). Class-Wide Function-Related Intervention Teams (CW-FIT): Student and teacher outcomes from a multisite randomized replication trial. *The Elementary School Journal*, 119, 29–51. doi:10.1086/698818
- Wills, H. P., Kamps, D., Fleming, K., & Hansen, B. (2016). Student and teacher outcomes of the class-wide function-related intervention team efficacy trial. *Exceptional Children*, 83, 58–76. doi:10.1177/0014402916658658
- Wills, H. P., Kamps, D., Hansen, B., Conklin, C., Bellinger, S., Neaderhiser, J., & Nsubunga, B. (2010). The class-wide function-based intervention team program. *Preventing School Failure*, 54, 164–171. doi:10.1080/104598809034 96230
- Wills, H. P., Wehby, J., Caldarella, P., Kamps, D., & Romine, R. S. (2018). Classroom management that works: A replication trial of the CW-FIT program. *Exceptional Children*, 84, 437–456. doi:10.1177/0014402918771321
- Young, E. L., Caldarella, P., Richardson, M. J., & Young, K. R. (2012). Positive behavior support in secondary schools: A practical guide. New York, NY: Guilford Press.