

WICHE
Student Access Programs:
By the Numbers
2019-20



TABLE OF CONTENTS

| Message from WICHE President and Commission Chair | 1 |
|--|-----|
| Western Undergraduate Exchange (WUE) | 2 |
| WUE Enrollment and Savings, 2015-19 | 2 |
| WUE Enrollment Summary, 2019-20 | 3 |
| Western Regional Graduate Program (WRGP) | ∠ |
| WRGP Enrollment Summary, 2019-20 | ∠ |
| Professional Student Exchange Program (PSEP) | |
| PSEP Enrollment, Support Fees, and State Investment by Profession, 2019-20 | |
| PSEP Enrollment and Support Fees by State, 2019-20 | 5 |
| PSEP Support Fee Revenue by State and Institution, 2019-20 | 6 |
| PSEP Graduate Return Rates, 2007-16 | 10 |
| 2019-20 Student Access Program Data Summaries, by State: | |
| Alaska | 12 |
| Arizona | 13 |
| California | 14 |
| Colorado | 15 |
| Commonwealth of the Northern Mariana Islands | 16 |
| Guam | 17 |
| Hawai'i | 18 |
| Idaho | 19 |
| Montana | 20 |
| Nevada | 21 |
| New Mexico | 22 |
| North Dakota | 23 |
| Oregon | 24 |
| South Dakota | 25 |
| Utah | 26 |
| Washington | 27 |
| Wyoming | 28 |
| AL AND COLE | 0.6 |

© February 2020 Western Interstate Commission for Higher Education Publication Number 3A022120 ALL RIGHTS RESERVED

MESSAGE FROM WICHE PRESIDENT AND COMMISSION CHAIR

Offering programs that promote student access, affordability, and opportunity in higher education has been WICHE's hallmark for nearly seven decades. This important tradition continues during academic year 2019-20, resulting in record levels of tuition savings for students and families.

The largest of WICHE's three Student Access Programs, the Western Undergraduate Exchange (WUE), helps more than 42,500 Western undergraduates save on nonresident tuition – a record enrollment level for this





Demarée Michelau

Camille Preus

important initiative. The Western Regional Graduate Program (WRGP) allows nonresidents to pay resident tuition rates to study in some 900 graduate programs at 59 Western institutions. And the Professional Student Exchange Program (PSEP) provides affordable access to professional health care programs (now in 10 fields) and increases the supply of health care practitioners including physicians, dentists, optometrists, physical therapists, veterinarians and other professionals since the early 1950s.

Collectively, WICHE's Student Access Programs helped students save \$451 million this year. The access programs that policymakers and institutional leaders had the foresight to create years ago continue to bring new students to participating campuses in the West and help states and territories meet the workforce needs of the region, including those in rural areas and in hard-to-staff professional niches.

This report outlines key data elements related to WUE, WRGP, and PSEP for the 2019-20 academic year across a range of categories. You'll find participation and migration statistics for each of WICHE's Student Access Programs, and state-by-state summaries that provide convenient reference for an array of stakeholders in each of WICHE's 16 states and territories, including students and their families, high school counselors and campus advisors, institutional leaders, and policymakers.

Our goal is to continue to anticipate the West's changing conditions and evolve our programs to best serve the region. In that spirit, we regularly welcome additional institutions and programs into WUE, WRGP, and PSEP and strive to make the programs more flexible and responsive to student and institutional needs. We are eager to partner with you in ways that help WICHE's Student Access Programs meet your goals. Thank you for all you do to support affordability, access, and resource-sharing in higher education in the West.

Demarée K. Michelau President, WICHE Camille Preus
Chair, WICHE Commission
Executive Director, Oregon Community
College Association (OCCA)

WESTERN UNDERGRADUATE EXCHANGE (WUE)

The Western Undergraduate Exchange (WUE)—the nation's largest regional tuition-savings program—is celebrating its 32nd year. The program allows students from a WICHE state or territory to enroll in participating two- or four-year public colleges or universities located in another WICHE state or territory and pay up to 150 percent of that school's resident tuition.

Students can choose from 164 WUE-eligible institutions and hundreds of majors. In academic year 2019-20, 42,515 WUE students and their families saved over \$408.6 million in tuition (see chart below). This marks a five percent increase in WUE enrollment from the 2018-19 academic year.

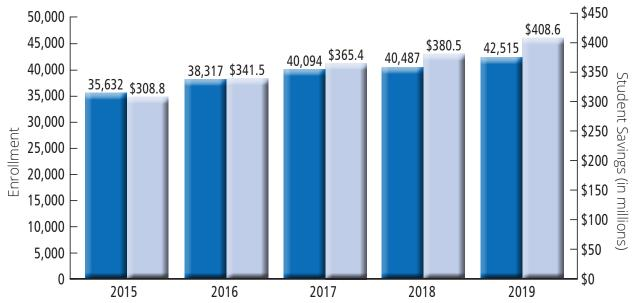


WUE students saved an average of \$9,610 in 2019-20. WUE savings at four-year institutions this year averaged \$9,125, and at two-year institutions the savings averaged \$4,610—but student savings can be as high as \$24,000 per academic year at certain campuses. Since 1988, WUE has provided Western students and families discounts on almost 625,000 annual tuition bills, saving them \$4.3 billion overall.

The significant savings WUE offers Western students is just one benefit of WUE. Some students can gain affordable access to majors not offered in their home state. Occasionally, when varying tuitions and cost-of-living are factored in, WUE makes out-of-state study more affordable than in-state study. Most WUE institutions make all or most majors available at the WUE rate, but some may exclude select high-demand majors. Transfer students can qualify for the WUE rate at most institutions. And though institutions may choose to set more stringent admissions standards for WUE students, most award the WUE rate to all nonresident WICHE-region applicants who would qualify under normal admissions criteria.

Western states also benefit greatly from their public colleges' and universities' participation in WUE. WUE helps these schools meet their recruitment and enrollment goals. WUE is flexible; schools can choose how many discounted seats they will offer, the admission standards required for WUE admission, and the eligible majors. Students apply directly to their preferred WUE institution(s). Some graduates end up staying in the state where they studied, a bonus for states seeking to bolster and diversify their college-educated workforce. For states with more demand for public higher education than supply, WUE is an ideal relief valve, allowing their residents access to a postsecondary education without having to add capacity at home.

WUE Enrollment and Student Savings, 2015 -19





"Thanks to WUE, I was able to choose the major I wanted and still participate in the ROTC program to earn a minor in military science. I will be able to commission as an officer in the military upon graduation."

Joseph, Idaho resident,
 Political Science/International Studies, Utah State University

WESTERN UNDERGRADUATE EXCHANGE (WUE)

WUE Enrollment Summary, 2019-20

| State/Territory | | | | | | | | Sta | te of R | esiden | ce | | | | | | | |
|-------------------|-------|-------|--------|-------|------|------|-------|-------|---------|--------|-----|-----|-------|-----|-----|-------|-------|--------|
| (# Institutions) | AK | AZ | CA | CO | CNMI | Guam | HI | ID | MT | NV | NM | ND | OR | SD | UT | WA | WY | Totals |
| Alaska (3) | _ | 25 | 99 | 36 | 3 | 0 | 19 | 8 | 12 | 9 | 9 | 2 | 31 | 4 | 4 | 104 | 8 | 373 |
| Arizona (26) | 233 | _ | 4,819 | 589 | 2 | 6 | 364 | 95 | 63 | 506 | 357 | 21 | 228 | 22 | 174 | 367 | 34 | 7,880 |
| California (16) | 33 | 104 | _ | 79 | 2 | 0 | 144 | 33 | 11 | 89 | 19 | 0 | 115 | 0 | 25 | 219 | 5 | 878 |
| Colorado (25) | 158 | 471 | 1,820 | _ | 4 | 3 | 322 | 103 | 67 | 194 | 313 | 55 | 191 | 79 | 170 | 345 | 181 | 4,476 |
| CNMI* (1) | 0 | 0 | 0 | 0 | _ | 0 | 0 | 0 | 0 | 0 | 0 | 0 | 0 | 0 | 0 | 0 | 0 | 0 |
| Guam (1) | 0 | 0 | 0 | 0 | 0 | _ | 0 | 0 | 0 | 0 | 0 | 0 | 0 | 0 | 0 | 0 | 0 | 0 |
| Hawai'i (4) | 55 | 94 | 1,594 | 192 | 6 | 44 | _ | 28 | 15 | 55 | 19 | 4 | 93 | 15 | 28 | 306 | 7 | 2,555 |
| Idaho (6) | 124 | 59 | 1,409 | 78 | 25 | 0 | 30 | _ | 103 | 136 | 14 | 6 | 319 | 10 | 52 | 1,271 | 27 | 3,663 |
| Montana (12) | 124 | 50 | 351 | 379 | 0 | 0 | 36 | 330 | _ | 90 | 29 | 46 | 223 | 52 | 68 | 649 | 140 | 2,567 |
| Nevada (7) | 49 | 106 | 2,431 | 84 | 18 | 21 | 584 | 28 | 18 | _ | 23 | 7 | 53 | 5 | 31 | 126 | 19 | 3,603 |
| New Mexico (12) | 18 | 81 | 337 | 38 | 0 | 0 | 14 | 10 | 5 | 19 | _ | 3 | 26 | 7 | 8 | 47 | 7 | 620 |
| North Dakota (11) | 68 | 153 | 535 | 194 | 0 | 1 | 53 | 41 | 110 | 75 | 33 | _ | 36 | 145 | 64 | 194 | 187 | 1,889 |
| Oregon (6) | 141 | 83 | 1,554 | 123 | 38 | 4 | 426 | 100 | 41 | 142 | 17 | 8 | _ | 6 | 31 | 654 | 12 | 3,380 |
| South Dakota (6) | 34 | 101 | 273 | 475 | 0 | 0 | 14 | 17 | 86 | 43 | 14 | 334 | 35 | _ | 25 | 99 | 324 | 1,874 |
| Utah (9) | 47 | 285 | 1,218 | 205 | 1 | 0 | 124 | 360 | 32 | 361 | 41 | 4 | 136 | 2 | _ | 176 | 60 | 3,052 |
| Washington (10) | 206 | 87 | 1,343 | 173 | 2 | 3 | 307 | 814 | 167 | 93 | 28 | 11 | 558 | 6 | 50 | _ | 14 | 3,862 |
| Wyoming (9) | 14 | 31 | 110 | 787 | 0 | 0 | 13 | 84 | 301 | 37 | 12 | 14 | 32 | 160 | 186 | 62 | _ | 1,843 |
| Total (164) | 1,304 | 1,730 | 17,893 | 3,432 | 101 | 82 | 2,450 | 2,051 | 1,031 | 1,849 | 928 | 515 | 2,076 | 513 | 916 | 4,619 | 1,025 | 42,515 |

^{*}CNMI is the Commonwealth of the Northern Mariana Islands.

Note: Data include both new and continuing students. For detailed WUE enrollment, see: wiche.edu/sapreport.

WUE and WRGP Savings Finders

WICHE makes it easy for students to find information about institutions participating in two tuition-savings programs, the Western Undergraduate Exchange (WUE) and the Western Regional Graduate Program (WRGP), via Savings Finders, two online search portals. These streamlined, database-driven interfaces allow students to refine their college searches by major, degree type, online course availability, eligibility requirements, and other filter criteria. The Finders also enhance the ability of admissions, recruitment, and enrollment managers at WICHE partner institutions to inform and connect with students about their institution.

The WUE Savings Finder helps prospective undergraduates find hundreds of eligible degree programs at 164 public colleges and universities in the West. The WRGP Savings Finder allows prospective students to search graduate certificate, master's, and doctoral programs offered at the resident-tuition rate by 59 public universities in the West.



WESTERN REGIONAL GRADUATE PROGRAM (WRGP)

The Western Regional Graduate Program (WRGP) allows graduate certificate, master's, and Ph.D. students who are residents of WICHE states and territories to affordably enroll in hundreds of graduate programs at 59 public institutions in the West.

Through WRGP, students can enroll in participating schools as nonresidents, yet pay resident tuition rates, leading to tuition savings that generally exceed 50 percent—and often far more. In academic year 2019-20, 1,907 students saved an estimated \$27.9 million in tuition through WRGP; students saved an average of \$14,616 in tuition costs. This marks a record 29 percent increase in WRGP enrollment from the 2018-19 academic year. Nonresident applicants apply directly to a participating institution's school of graduate studies to apply for the WRGP discount. Starting in summer/fall 2020, WRGP institutions will have the option of charging new students up to 150 percent of resident tuition. Enrolled students will continue to pay the resident tuition rate. WICHE members and their participating public universities also benefit from WRGP. The program helps attract and incentivize a broader and more diverse pool of students to pursue varied disciplines at their public institutions. WICHE members also help their residents take advantage of niche programs regionwide without them having to pay nonresident tuition premiums. This is particularly advantageous for sparsely populated Western states and territories that may offer fewer graduate programs than others.

WRGP remains a noteworthy option for students pursuing health care credentials (such as audiology, speech language pathology, nursing, public health, and psychology) not offered through WICHE's Professional Student Exchange Program. WRGP-eligible graduate programs include several programs with top-10 national rankings in their discipline, including the University of Arizona's optical sciences and the University of Colorado Boulder's aerospace engineering sciences programs. Some WRGP programs are offered online, enabling place-bound students to grow their educational credentials.

A record number of graduate programs are now available—some 900—and the number continues to grow since WICHE lifted program restrictions that formerly required WRGP-eligible graduate programs to demonstrate "distinctiveness" and serve high-need or health care fields. Participating institutions may choose to enroll WRGP students in any (or all) of their graduate programs. WRGP is destined to grow even more as additional institutions take part. Students throughout the WICHE region can look forward to more graduate study options that fit their professional and intellectual interests, needs, and delivery preferences.

WRGP Enrollment Summary, 2019-20

| State of Attendance | Fall 2019 | | |
|---------------------|-----------|-------|--|
| (# institutions) | Received | Sent | |
| Alaska (2) | 57 | 37 | |
| Arizona (5) | 335 | 86 | |
| California (3) | 19 | 651 | |
| Colorado (10) | 510 | 145 | |
| CNMI (0) | - | 3 | |
| Guam (1) | - | 5 | |
| Hawai'i (1) | 71 | 36 | |
| Idaho (3) | 146 | 101 | |
| Montana (4) | 72 | 83 | |
| Nevada (2) | 9 | 64 | |
| New Mexico (5) | 25 | 84 | |
| North Dakota (3) | 91 | 39 | |
| Oregon (5) | 152 | 118 | |
| South Dakota (5) | 160 | 46 | |
| Utah (4) | 159 | 122 | |
| Washington (5) | 92 | 204 | |
| Wyoming (1) | 9 | 83 | |
| Totals (59) | 1,907 | 1,907 | |

Notes: Data includes both new and continuing students. For detailed WRGP enrollment, see: wiche.edu/sapreport.



"WRGP gave me an affordable and convenient option to pursue a Master's in Toxicology as I prepare to apply for medical school. My military experience as a flight medic in the Wyoming Air National Guard gave me the discipline to maintain the intensity of the master's program and helped shape me into the type of healthcare provider I want to be for my future patients."

— Daphne, Wyoming resident,
 Master's in Toxicology, Colorado State University



"I coordinate a master's/doctoral interdisciplinary biomedical research program. Thanks to WRGP, mentors have more flexible options for funding the students in their labs, without having to pay an out-of-state student's full nonresident tuition. WRGP allows us to accept more students than we could otherwise, resulting in greater diversity of research and ultimately improved healthcare."

— Kate Quinlan, Program Coordinator, Physiological Sciences Graduate Interdisciplinary Program, University of Arizona

PROFESSIONAL STUDENT EXCHANGE PROGRAM (PSEP)

Health professionals are in high demand, especially in underserved rural areas of the West. Educating more of them is crucial, but it doesn't make fiscal sense for less-populous states and territories to create their own programs in every health care field.

With out-of-state tuition for health care programs substantially exceeding resident tuition, this can be daunting for aspiring health professionals. It may saddle them in debt, force them to leave their community for more lucrative opportunities, or discourage them from pursuing their passion to be a health care practitioner.

WICHE collaborates with its members to provide a solution. Through the Professional Student Exchange Program (PSEP), students from Western states and territories can pursue careers in 10 health fields—ranging from optometry to dentistry to veterinary medicine—and may enroll in participating programs across state lines, receiving substantial tuition support from their home state or territory.

Since the early 1950s, WICHE member states have educated more than 15,280 Western residents with affordable access to professional health care degrees. In 2019-20, 10 WICHE states and the Commonwealth of the Northern Mariana Islands invested \$14.6 million to grow their health care workforce by reducing the educational costs of 611 students. Some 130 accredited programs are offered via PSEP at 60 institutions.

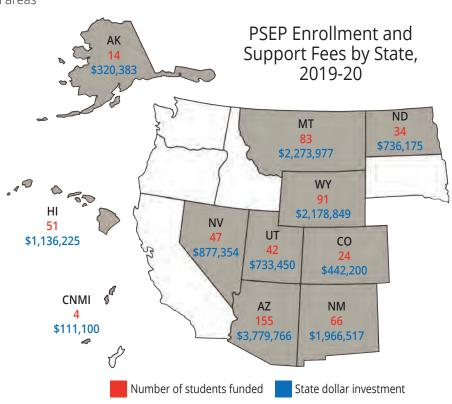
Thanks to PSEP, a student can save between \$32,600 and \$130,600 on tuition over the lifespan of a professional health degree program depending on the field of study—reducing financial pressures and possibly enabling them to afford to work in rural areas that typically have lower salaries compared to urban areas, or to pursue professional options that are less lucrative but sorely needed. And by participating in PSEP, Western states and territories benefit by inspiring and, in some participating states, requiring professionals to return home to practice and bolster their communities' professional health care.

Applicants must meet their home state or territory's residency requirements and be "certified" for PSEP participation by their state or territory's higher education system office. Learn more about eligibility requirements at wiche.edu/psep.

Participating health care programs benefit from the geographic, economic, and ethnic diversity that PSEP students bring to their classrooms. Most states and territories that support PSEP students require graduates to return home and practice for up to four years, ensuring that the state's investment supports the health care professions its residents need most.

PSEP Enrollment, Support Fees, and State Investment by Profession, 2019-20

| Professional Field | Enrollment | Support Fee per Student | State Investment Paid on Behalf of Students |
|----------------------|------------|----------------------------|---|
| Dentistry | 118 | \$26,750 | \$3,163,991 |
| Medicine | 38 | 32,650 | 1,204,211 |
| Occupational Therapy | 27 | 14,000 | 377,997 |
| Optometry | 116 | 18,425 | 2,094,309 |
| Osteopathic Medicine | 60 | 22,900 | 1,316,750 |
| Pharmacy | 17 | 8,150 | 176,588 |
| Physical Therapy | 41 | 15,400 | 631,400 |
| Physician Assistant | 13 | 18,250 | 237,250 |
| Podiatry | 29 | 15,900 | 461,100 |
| Veterinary Medicine | 152 | 32,400 | 4,892,400 |
| Total | 611 | | \$14,555,996 |



PSEP Support Fee Revenue by State and Institution, 2019-20

| Northern Arizona University | Institution/Program | # Students | Support Fees |
|--|------------------------------------|---------------------------------------|---|
| Northern Arizona University | Arizona | | |
| Occupational Therapy | PUBLIC | | |
| Institution Total | Northern Arizona University | | |
| Medicine | Occupational Therapy | 0 | \$0 |
| Medicine | | 0 | \$0 |
| Institution Total | | | |
| Medicine | | | |
| Medicine | | 0 | \$0 |
| Pharmacy | | 2 | ¢65,200 |
| Institution Total | | | |
| Art | | - | |
| AT. Still University Mesa Campus Dentistry Occupational Therapy Osteopathic Medicine Physical Therapy Optional Ther | | | |
| Dentistry | rubiic institution rotai | | \$05,500 |
| Dentistry | PRIVATE | | |
| Dentistry | | S | |
| Occupational Therapy | | | \$214,000 |
| Osteopathic Medicine 5 | | | |
| Physical Therapy | | 5 | 91,600 |
| Physician Assistant | Physical Therapy | 0 | |
| Dentistry | | 0 | 0 |
| Dentistry | | 14 | \$305,600 |
| Occupational Therapy | Midwestern University | | |
| Optometry 47 822,984 Osteopathic Medicine 31 687,000 Pharmacy 2 21,734 Physical Therapy 5 77,000 Physician Assistant 1 18,250 Podiatry 19 302,100 Veterinary Medicine 2 64,800 Institution Total 124 \$2,448,618 Mayo Clinic Alix School of Medicine 2 \$65,300 Institution Total 2 \$65,300 Institution Total 140 \$2,819,518 ARIZONA TOTAL 142 \$2,884,818 California 142 \$2,884,818 California State University, Fresno Physical Therapy 0 \$0 Physical Therapy 0 \$0 \$0 University of California, Davis 0 \$0 Medicine 0 \$0 Veterinary Medicine 11 \$356,400 University of California, Irvine 0 \$0 Medicine 0 \$0 U | Dentistry | * * * | |
| Osteopathic Medicine 31 687,000 | | | |
| Pharmacy | Optometry | | |
| Physical Therapy 5 77,000 Physician Assistant 1 18,250 Podiatry 19 302,100 Veterinary Medicine 2 64,800 Institution Total 124 \$2,448,618 Mayo Clinic Alix School of Medicine Medicine 2 \$65,300 Institution Total 2 \$65,300 Institution Total 140 \$2,819,518 ARIZONA TOTAL 142 \$2,884,818 PUBLIC California State University, Fresno Physical Therapy 0 \$0 University of California, Davis Medicine 0 \$0 University of California, Davis Medicine 0 \$0 University of California, Irvine Medicine 0 \$0 University of California, Los Angeles Dentistry 2 \$53,500 Medicine 0 \$0 University of California, San Diego Medicine 0 \$0 University of California, San Francisco \$53,500 <td></td> <td></td> <td></td> | | | |
| Physician Assistant | | | |
| Podiatry | | | |
| Veterinary Medicine 2 64,800 Institution Total 124 \$2,448,618 Mayo Clinic Alix School of Medicine Medicine 2 \$65,300 Institution Total 2 \$65,300 Institution Total 140 \$2,819,518 ARIZONA TOTAL 142 \$2,884,818 PUBLIC California State University, Fresno Physical Therapy 0 \$0 Institution Total 0 \$0 University of California, Davis Medicine 0 \$0 Veterinary Medicine 11 \$356,400 Institution Total 11 \$356,400 University of California, Irvine Medicine 0 \$0 University of California, Irvine Medicine 0 \$0 University of California, Los Angeles Dentistry 2 \$53,500 University of California, San Diego Medicine 0 \$0 University of California, San Francisco Dentistry 2 \$53,500 University of California, San Francisco Dentistry 2 \$53,500 Medicine 0 \$0 University of California, San Francisco Dentistry 2 \$53,500 Medicine 0 \$0 University of California, San Francisco | | · · · · · · · · · · · · · · · · · · · | |
| Institution Total | Votorinan/ Modicino | | |
| Mayo Clinic Alix School of Medicine 2 \$65,300 Institution Total 2 \$65,300 Private Institution Total 140 \$2,819,518 ARIZONA TOTAL 142 \$2,884,818 Public California California State University, Fresno Physical Therapy 0 \$0 Institution Total 0 \$0 University of California, Davis 0 \$0 Medicine 0 \$0 Institution Total 11 \$356,400 University of California, Irvine 0 \$0 Medicine 0 \$0 University of California, Los Angeles 0 \$0 Dentistry 2 \$53,500 Medicine 0 \$0 Institution Total 0 \$0 University of California, San Diego \$0 Medicine 0 \$0 University of California, San Francisco \$0 University of California, San Francisco \$0 | | _ | |
| Medicine 2 \$65,300 Institution Total 2 \$65,300 Private Institution Total 140 \$2,819,518 ARIZONA TOTAL 142 \$2,884,818 Particular 142 \$2,884,818 Public California California Physical Therapy 0 \$0 Institution Total 0 \$0 University of California, Davis 0 \$0 Medicine 0 \$0 Institution Total 11 \$356,400 University of California, Irvine 0 \$0 Medicine 0 \$0 University of California, Los Angeles 0 \$0 Dentistry 2 \$53,500 Medicine 0 \$0 Institution Total 0 \$0 University of California, San Diego \$0 Institution Total 0 \$0 University of California, San Francisco \$0 \$0 University of California, San Francisco \$0 \$0 <td></td> <td></td> <td>\$2,440,010</td> | | | \$2, 44 0,010 |
| Institution Total 140 \$2,819,518 ARIZONA TOTAL 142 \$2,884,818 California | | | \$65,300 |
| Private Institution Total | Institution Total | | |
| ARIZONA TOTAL 142 \$2,884,818 | Private Institution Total | 140 | |
| ### California ### California State University, Fresno Physical Therapy 0 \$0 Institution Total 0 \$0 University of California, Davis Medicine 0 \$0 Veterinary Medicine 11 \$356,400 Institution Total 11 \$356,400 University of California, Irvine | ARIZONA TOTAL | 142 | |
| PUBLIC California State University, Fresno Physical Therapy 0 \$0 Institution Total 0 \$0 University of California, Davis Medicine 0 \$0 Institution Total 11 \$356,400 Institution Total 11 \$356,400 University of California, Irvine Medicine 0 \$0 Institution Total 0 \$0 University of California, Irvine Medicine 0 \$0 Institution Total 0 \$0 University of California, Los Angeles Dentistry 2 \$53,500 Medicine 0 0 0 Institution Total 2 \$53,500 University of California, San Diego Medicine 0 \$0 Institution Total 0 \$0 University of California, San Diego Medicine 0 \$0 Institution Total 0 \$0 University of California, San Francisco Dentistry 2 \$53,500 University of California, San Francisco Dentistry 2 \$53,500 Medicine 0 \$0 | | | , ,,,,,,,,,,,,,,,,,,,,,,,,,,,,,,,,,,,,, |
| California State University, Fresno Physical Therapy 0 \$0 Institution Total 0 \$0 University of California, Davis Medicine 0 \$0 Veterinary Medicine 11 356,400 Institution Total 11 \$356,400 University of California, Irvine Medicine 0 \$0 Institution Total 0 \$0 University of California, Los Angeles Dentistry 2 \$53,500 Medicine 0 0 \$0 Institution Total 2 \$53,500 University of California, San Diego Medicine 0 \$0 University of California, San Francisco Dentistry 2 \$53,500 University of California, San Francisco Dentistry 2 \$53,500 University of California, San Francisco Dentistry 2 \$53,500 University of California, San Francisco | | | |
| Physical Therapy 0 \$0 Institution Total 0 \$0 University of California, Davis Secondary Secondary Medicine 0 \$0 Veterinary Medicine 11 \$356,400 Institution Total 11 \$356,400 University of California, Irvine 0 \$0 Institution Total 0 \$0 University of California, Los Angeles 0 \$0 Dentistry 2 \$53,500 Medicine 0 \$0 Institution Total 2 \$53,500 Institution Total 0 \$0 Institution Total 0 \$0 University of California, San Francisco 0 \$53,500 Dentistry 2 \$53,500 Medicine 0 \$0 Medicine 0 \$0 | | 20 | |
| Institution Total 0 \$0 University of California, Davis \$0 \$0 Medicine 0 \$0 Veterinary Medicine 11 356,400 Institution Total 11 \$356,400 University of California, Irvine \$0 \$0 Institution Total 0 \$0 University of California, Los Angeles \$0 \$0 Dentistry 2 \$53,500 Medicine 0 0 Institution Total 2 \$53,500 University of California, San Diego \$0 Institution Total 0 \$0 University of California, San Francisco \$0 \$0 Dentistry 2 \$53,500 Medicine 0 \$0 University of California, San Francisco \$0 Dentistry 2 \$53,500 Medicine 0 0 | Physical Therapy | | \$0 |
| University of California, Davis Medicine 0 \$0 Veterinary Medicine 11 356,400 Institution Total 11 \$356,400 University of California, Irvine Medicine 0 \$0 Institution Total 0 \$0 University of California, Los Angeles Dentistry 2 \$53,500 Medicine 0 0 Institution Total 2 \$53,500 Medicine 0 \$0 Institution Total 0 \$0 University of California, San Francisco 0 \$53,500 Dentistry 2 \$53,500 Medicine 0 0 \$0 | Institution Total | | |
| Medicine 0 \$0 Veterinary Medicine 11 356,400 Institution Total 11 \$356,400 University of California, Irvine Medicine 0 \$0 Institution Total 0 \$0 University of California, Los Angeles 0 \$53,500 Medicine 0 0 Institution Total 2 \$53,500 University of California, San Diego \$0 \$0 Institution Total 0 \$0 Institution Total 0 \$0 University of California, San Francisco \$53,500 Dentistry 2 \$53,500 Medicine 0 0 | | | 40 |
| Veterinary Medicine 11 356,400 Institution Total 11 \$356,400 University of California, Irvine Medicine 0 \$0 Institution Total 0 \$0 University of California, Los Angeles Value 2 \$53,500 Medicine 0 0 0 Institution Total 2 \$53,500 Medicine 0 \$0 Institution Total 0 \$0 University of California, San Francisco Value \$53,500 Dentistry 2 \$53,500 Medicine 0 0 | | 0 | \$0 |
| Institution Total 11 \$356,400 University of California, Irvine 0 \$0 Medicine 0 \$0 Institution Total 0 \$0 University of California, Los Angeles Value \$53,500 Medicine 0 0 Institution Total 2 \$53,500 University of California, San Diego \$0 \$0 Institution Total 0 \$0 University of California, San Francisco Value \$53,500 Dentistry 2 \$53,500 Medicine 0 0 | | | |
| University of California, Irvine Medicine 0 \$0 Institution Total 0 \$0 University of California, Los Angeles 2 \$53,500 Dentistry 2 \$53,500 Medicine 0 0 University of California, San Diego \$0 \$0 Institution Total 0 \$0 Institution Total 0 \$0 University of California, San Francisco \$53,500 Dentistry 2 \$53,500 Medicine 0 0 | | | |
| Medicine 0 \$0 Institution Total 0 \$0 University of California, Los Angeles Dentistry 2 \$53,500 Medicine 0 0 Institution Total 2 \$53,500 University of California, San Diego \$0 \$0 Institution Total 0 \$0 University of California, San Francisco \$53,500 Dentistry 2 \$53,500 Medicine 0 0 | | | , |
| University of California, Los Angeles Dentistry 2 \$53,500 Medicine 0 0 Institution Total 2 \$53,500 University of California, San Diego \$0 \$0 Institution Total 0 \$0 University of California, San Francisco \$53,500 Dentistry 2 \$53,500 Medicine 0 0 | | 0 | \$0 |
| Dentistry 2 \$53,500 Medicine 0 0 Institution Total 2 \$53,500 University of California, San Diego Medicine 0 \$0 Institution Total 0 \$0 University of California, San Francisco 0 \$53,500 Dentistry 2 \$53,500 Medicine 0 0 | Institution Total | 0 | \$0 |
| Medicine 0 0 Institution Total 2 \$53,500 University of California, San Diego Some of the control | University of California, Los Ang | eles | |
| Institution Total 2 \$53,500 University of California, San Diego Medicine 0 \$0 Institution Total 0 \$0 University of California, San Francisco Dentistry 2 \$53,500 Medicine 0 0 | | | \$53,500 |
| University of California, San DiegoMedicine0\$0Institution Total0\$0University of California, San FranciscoDentistry2\$53,500Medicine00 | Medicine | | 9 |
| Medicine 0 \$0 Institution Total 0 \$0 University of California, San Francisco San Francisco 2 \$53,500 Medicine 0 0 | | | \$53,500 |
| Institution Total0\$0University of California, San Francisco2\$53,500Dentistry2\$53,500Medicine00 | | | |
| University of California, San FranciscoDentistry2\$53,500Medicine00 | | 0 | |
| Dentistry 2 \$53,500 Medicine 0 0 | | - | \$0 |
| Medicine 0 0 | University of California, San Fran | ncisco | |
| | | | |
| rnarmacy 0 0 | Dentistry | 2 | |
| | Medicine | 2 | 0 |

| Institution/Program | # Students | Support Fees |
|---|---------------------------------------|---------------------------------------|
| University of California, San Franc | isco (cont.) | |
| Physical Therapy (UCSF/SFSU) | 0 | 0 |
| Institution Total | 2 | \$53,500 |
| Public Institution Total | 15 | \$463,400 |
| PRIVATE | | |
| Chapman University | | +15.100 |
| Physical Therapy | 11 | \$15,400 |
| Institution Total | 1 | \$15,400 |
| Loma Linda University | 4 | t26.750 |
| Dentistry | 1 | \$26,750 |
| Medicine | 1 | 32,650 |
| Occupational Therapy | 0 | 0 |
| Physical Therapy | 0 | 0 |
| Physician Assistant | <u>0</u> | ¢50,400 |
| Institution Total Marshall B. Ketchum University | | \$59,400 |
| | 20 | ¢260 E00 |
| Optometry Physician Assistant | 20 | \$368,500 18,250 |
| Institution Total | 21 | \$386,750 |
| | 21 | \$300,730 |
| Mount St. Mary's University Physical Therapy | 0 | \$0 |
| Institution Total | 0 | \$0 \$0 |
| Samuel Merritt University | 0 | 40 |
| Occupational Therapy | 0 | \$0 |
| Physical Therapy | 0 | 0 |
| Physician Assistant | 0 | 0 |
| Podiatry | 7 | 111,300 |
| Institution Total | 7 | \$111,300 |
| Touro University, California | · · · · · · · · · · · · · · · · · · · | 4111,500 |
| Osteopathic Medicine | 0 | \$0 |
| Physician Assistant | 0 | 0 |
| Institution Total | 0 | \$0 |
| University of the Pacific | | · · · · · · · · · · · · · · · · · · · |
| Dentistry | 3 | \$107,001 |
| Pharmacy | 0 | 0 |
| Physical Therapy | 0 | 0 |
| Institution Total | 3 | \$107,001 |
| University of Southern California | | |
| Dentistry | 1 | \$26,750 |
| Medicine | 0 | 0 |
| Occupational Therapy | 2 | 46,666 |
| Pharmacy | 0 | 0 |
| Physical Therapy | 2 | 30,800 |
| Physician Assistant | 0 | 0 |
| Institution Total | 5 | \$104,216 |
| University of St. Augustine | | |
| Physical Therapy | 1 | \$15,400 |
| Institution Total | 1 | \$15,400 |
| Western University of Health Scien | | +00.050 |
| Dentistry | 3 | \$80,250 |
| Optometry Octoopathic Madisipa | 2 | 36,850 |
| Osteopathic Medicine | 7 | 148,850 |
| Pharmacy Physical Thorapy | 0 | 15 400 |
| Physical Therapy | 1 | 15,400 |
| Physician Assistant | <u>0</u> 3 | 47.700 |
| Podiatry Institution Total | | 47,700 |
| Institution Total Private Institution Total | 16 56 | \$329,050 |
| | | \$1,128,517 |
| CALIFORNIA TOTAL | 71 | \$1,591,917 |

PSEP Support Fee Revenue by State and Institution, 2019-20 (cont.)

| Institution/Program | # Students | Support Fees | Institution/Program | # Students | Support Fees |
|--------------------------------|--------------|--------------|------------------------------------|------------|--------------|
| Colorado | | | Nevada | | |
| PUBLIC | | | PUBLIC | | |
| Colorado State University | | | University of Nevada, Las Vegas | | |
| Veterinary Medicine | 65 | \$2,073,600 | Dentistry | 1 | \$26,750 |
| Institution Total | 65 | \$2,073,600 | Physical Therapy | 3 | 46,200 |
| Red Rocks Community College | | | Institution Total | 4 | \$72,950 |
| Physician Assistant | 0 | \$0 | University of Nevada, Reno | | |
| Institution Total | 0 | \$0 | Medicine | 2 | \$61,460 |
| University of Colorado Denver | | | Institution Total | 2 | \$61,460 |
| Dentistry | 20 | \$535,000 | Public Institution Total | 6 | \$134,410 |
| Medicine | 6 | 195,900 | | | |
| Pharmacy | 0 | 0 | PRIVATE | | |
| Physical Therapy | 0 | 0 | Roseman University of Health Scier | | |
| Physician Assistant | 0 | 0 | Dentistry (So. Jordan UT Campus | | \$133,750 |
| Institution Total | 26 | \$730,900 | Pharmacy | 12 | 130,404 |
| Public Institution Total | 91 | \$2,804,500 | Institution Total | 17 | \$264,154 |
| | | | Touro University, Nevada | | |
| PRIVATE | | | Occupational Therapy | 4 | \$60,666 |
| Regis University | | | Osteopathic Medicine | 1 | 22,900 |
| Physical Therapy | 2 | \$30,800 | Physical Therapy | 3 | 46,200 |
| Pharmacy | 0 | 0 | Physician Assistant | 6 | 109,500 |
| Institution Total | 2 | \$30,800 | Institution Total | 14 | \$239,266 |
| Rocky Vista University | 4 | ±04.600 | Private Institution Total | 31 | \$503,420 |
| Osteopathic Medicine | 4 | \$91,600 | NEVADA TOTAL | 37 | \$637,830 |
| Institution Total | 4 | \$91,600 | | | |
| Private Institution Total | 6 | \$122,400 | New Mexico | | |
| COLORADO TOTAL | 97 | \$2,926,900 | | | |
| | | | University of New Mexico Medicine | 0 | \$0 |
| Hawai'i | | | Occupational Therapy | 1 | 0 |
| University of Hawaiʻi at Mānoa | | | Pharmacy | 0 | 0 |
| Medicine | 3 | \$97,950 | Physical Therapy | 3 | 46,200 |
| Institution Total | 3 | \$97,950 | Institution Total | 4 | \$46,200 |
| University of Hawai'i at Hilo | | Ψ37,330 | | 4 | |
| Pharmacy | 1 | \$8,150 | NEW MEXICO TOTAL | 4 | \$46,200 |
| Institution Total | 1 | \$8,150 | Na da Dalara | | |
| HAWAI'I TOTAL | 4 | \$106,100 | North Dakota | | |
| | · · | 4100,100 | North Dakota State University | | |
| Idaho | | | Pharmacy | 0 | \$0 |
| luario | | | Institution Total | 0 | \$0 |
| Idaho State University | | | University of North Dakota | | |
| Occupational Therapy | 1 | \$0 | Medicine | 9 | \$277,525 |
| Pharmacy | 0 | 0 | Occupational Therapy | 8 | 98,000 |
| Physical Therapy | 0 | 0 | Physical Therapy | 6 | 92,400 |
| Physician Assistant | 4 | 73,000 | Physician Assistant | 0 | 0 |
| Institution Total | 5 | \$73,000 | Institution Total | 23 | \$467,925 |
| IDAHO TOTAL | 5 | \$73,000 | NORTH DAKOTA TOTAL | 23 | \$467,925 |
| Montana | | | Oregon | | |
| University of Montana | | | PUBLIC | | |
| Pharmacy | 1 | \$8,150 | Oregon Health & Science University | | |
| Physical Therapy | 1 | 15,400 | Dentistry | 13 | \$347,750 |
| Institution Total | 2 | \$23,550 | Medicine | 9 | 277,526 |
| MONTANA TOTAL | 2 | \$23,550 | Physician Assistant | 0 | 0 |
| | - | , | Institution Total | 22 | \$625,276 |
| | | | Oregon State University | | |
| | | | Pharmacy | 1 | \$8,150 |
| | | | Veterinary Medicine | 13 | 421,200 |
| | | | Institution Total | 14 | \$429,350 |

Public Institution Total

\$1,054,626

PSEP Support Fee Revenue, by State and Institution, 2019-20 (cont.)

| Institution/Program | # Students | Support Fees |
|---------------------------------------|-------------------|----------------------------|
| Oregon (cont.) | | |
| PRIVATE | | |
| George Fox University | | |
| Physical Therapy | 2 | \$30,800 |
| Institution Total | 2 | \$30,800 |
| Pacific University (PACU) | | |
| Occupational Therapy | 4 | \$51,333 |
| Optometry | 39 | 718,575 |
| Pharmacy | 0 | 0 |
| Physical Therapy | 8 | 123,200 |
| Physician Assistant | 0 | 0 |
| Institution Total | 51 | \$893,108 |
| Private Institution Total | 53 | \$923,908 |
| OREGON TOTAL | 89 | \$1,978,534 |
| Courth Dalcota | | |
| South Dakota | | |
| University of South Dakota | <u> </u> | \$0 |
| Occupational Therapy | 0 | |
| Physical Therapy Institution Total | 0 | 0 \$0 |
| | 0 | |
| SOUTH DAKOTA TOTAL | 0 | \$0 |
| Utah | | |
| PUBLIC | | |
| University of Utah | | |
| Dentistry | 10 | \$248,240 |
| Medicine | 4 | 130,600 |
| Occupational Therapy | 0 | 0 |
| Physical Therapy | 1 | 15,400 |
| Physician Assistant | 0 | 0 |
| Public Institution Total | 15 | \$394,240 |
| PRIVATE | | |
| Rocky Mountain University of He | ealth Professions | |
| Physical Therapy | 2 | \$30,800 |
| Private Institution Total | 2 | \$30,800 |
| UTAH TOTAL | 17 | \$425,040 |
| Washington | | |
| PUBLIC Eastern Washington University | | |
| Occupational Therapy | 1 | \$14,000 |
| Physical Therapy | 0 | 0 |
| Institution Total | | \$14,000 |
| University of Washington | | Ψ1-7,000 |
| Dentistry | 6 | \$160,500 |
| Occupational Therapy | 1 | 23,333 |
| Pharmacy | 0 | 23,333 |
| Physical Therapy | 0 | 0 |
| Physician Assistant | 0 1 | 18,250 |
| Institution Total | 8 | \$202,083 |
| Washington State University | U | 4202,003 |
| Pharmacy | 0 | \$0 |
| | 61 | 1,976,400 |
| Veterinary Medicine Institution Total | | |
| | 61 | \$1,976,400 \$2,102,483 |
| Public Institution Total | 70 | \$2,192,483 |

| Institution/Program | # Students | Support Fees |
|--------------------------------------|-----------------|--------------|
| PRIVATE | | |
| Pacific Northwest University of H | lealth Sciences | |
| Osteopathic Medicine | 12 | \$274,800 |
| Institution Total | 12 | \$274,800 |
| University of Puget Sound | | |
| Occupational Therapy | 4 | \$83,999 |
| Physical Therapy | 0 | 0 |
| Institution Total | 4 | \$83,999 |
| Private Institution Total | 16 | \$358,799 |
| WASHINGTON TOTAL | 86 | \$2,551,282 |
| WASHINGTON TOTAL | | 42,331,202 |
| Wyoming | | |
| University of Wyoming | | |
| Pharmacy | 0 | \$0 |
| Institution Total | 0 | \$0 |
| WYOMING TOTAL | 0 | \$0 |
| Out-of-Region* | | |
| PUBLIC | | |
| University of Missouri-Kansas Cit | v (Mo.) | |
| Dentistry | 6 | \$160,500 |
| Institution total | 6 | \$160,500 |
| University of Nebraska Medical C | Center (Neb.) | 1100,000 |
| Dentistry | 2 | \$53,500 |
| Institution Total | 2 | \$53,500 |
| Public Institution Total | 8 | \$214,000 |
| PRIVATE | | |
| Creighton University (Neb.) | | |
| Dentistry | 18 | \$481,500 |
| Institution Total | 18 | \$481,500 |
| Illinois College of Optometry (III.) | | 4 10 1/300 |
| Optometry Optometry | 5 | \$92,125 |
| Institution Total | 5 | \$92,125 |
| Salus University (Penn.) | <u>J</u> | 472,123 |
| Optometry | 2 | \$36,850 |
| Institution Total | 2 | \$36,850 |
| Southern College of Optometry (| | 420,020 |
| | 1 | \$18,425 |
| Optometry Institution Total | 1 | \$18,425 |
| Private Institution Total | | |
| | 26 | \$628,900 |
| | | |
| OUT-OF-REGION TOTAL | 34 | \$842,900 |

*WICHE partners with health care programs located within its Western U.S. region. In the past, when fewer dentistry and optometry programs were available, WICHE agreed to work with a limited number of out-of-region programs in those fields to increase opportunities for Colorado, New Mexico, North Dakota, and Wyoming residents. At the supporting states' request, WICHE continues to administer these legacy arrangements.



PSEP GRADUATE RETURN RATES, 2007-16

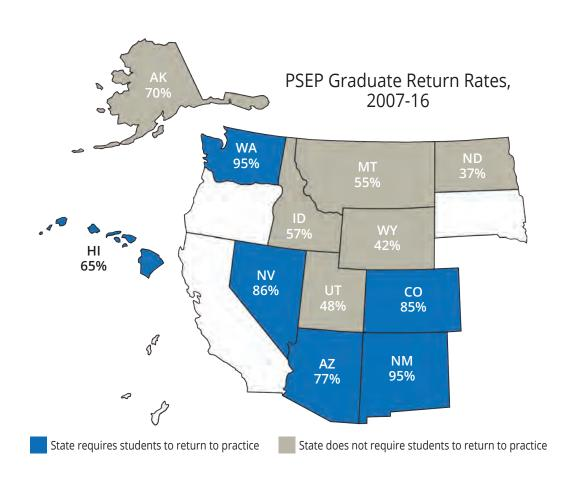
Because states supporting students through PSEP want their investments to bolster their health care workforces, every five years they calculate the percentage of PSEP graduates who return home to serve their communities. Return rates for students who graduated between 2007 and 2016 held relatively steady compared to the prior reporting period. The average student-return rate for PSEP states is now 67 percent (previously, 68 percent).

Seven states supporting PSEP students—Arizona, Colorado, Hawai'i, Nevada, New Mexico, North Dakota, and Wyoming—now require graduates to return home to practice, or reimburse funds plus interest paid by states on their behalf. Hawai'i, North Dakota, and Wyoming recently implemented this requirement, known as "service payback," so they were not included among service-payback states in this cycle's calculations.

WICHE's service-payback states get higher returns on investment from PSEP participation, averaging an 83 percent return rate. Washington required its graduates to return when it was still using the program through 2014, and the Commonwealth of the Northern Mariana Islands will require service payback for its future PSEP graduates.

"Honor-system" states (Alaska, Montana, and Utah) do not contractually require service payback, and their average return rate is 51 percent. Hawai'i, North Dakota, and Wyoming were included in this group for the most recent year statistics, but WICHE anticipates their return rates will improve markedly in future reporting cycles due to their switch to a service-payback model. Idaho was an "honor state" when it was using the program through 2013.

Find detailed return-rate information for each state's PSEP graduates, in each eligible professional health care field, in the table on page 13.



PSEP GRADUATE RETURN RATES, 2007-16**

| State/Field | Total # Graduates | # Returned to State | Percentage Returned |
|----------------------|----------------------|------------------------|------------------------|
| Alaska | | | |
| Dentistry | 14 | 10 | 71 % |
| Occupational Therap | | 4 | 80 |
| Optometry | 5 | 2 | 40 |
| Pharmacy | 17 | 14 | 82 |
| Physical Therapy | 14 | 8 | 57 |
| Physician Assistant | 4 | 3 | 75 |
| Podiatry | 1 | 1 | 100 |
| Alaska Total | 60 | 42 | 70 % |
| Arizona* | | | |
| Dentistry | 135 | 94 | 70% |
| Occupational Therap | | 58 | 85 |
| Optometry | 57 | 47 | 82 |
| Osteopathic Medicine | e** 38 | 20 | 53 |
| Physician Assistant | 82 | 71 | 87 |
| Veterinary Medicine | 135 | 108 | 80 |
| Arizona Total | 515 | 398 | 77 % |
| Colorado* | | | |
| Optometry | 62 | 53 | 85 % |
| Colorado Total | 62 | 53 | 85 % |
| Hawaiʻi | | | |
| Dentistry | 22 | 13 | 59% |
| Occupational Therap | | 17 | 71 |
| Optometry | 23 | 20 | 87 |
| Pharmacy | 41 | 28 | 68 |
| Physical Therapy | 52 | 31 | 60 |
| Veterinary Medicine | 24 | 12 | 50 |
| Hawaiʻi Total | 186 | 121 | 65% |
| Idaho | | | |
| Optometry | 14 | 8 | 57% |
| Idaho Total | 14 | 8 | 57% |
| Montana | | | |
| Dentistry | 19 | 11 | 58% |
| Allopathic Medicine* | * 34 | 10 | 29 |
| Occupational Therap | • | 7 | 78 |
| Optometry | 9 | 5 | 56 |
| Osteopathic Medicine | | 3 | 38 |
| Podiatry | 0 | 0 | 0 |
| Veterinary Medicine | 89 | 56 | 63 |
| Montana Total | 168 | 92 | 55 % |
| Nevada* | | | |
| Dentistry | 5 | 5 | 100% |
| Optometry | 17 | 13 | 76 |
| Pharmacy | 37 | 31 | 84 |
| Physician Assistant | 30 | 25 | 83 |
| Veterinary Medicine | 40 | 37 | 93 |
| Nevada Total | 129 | 111 | 86% |
| New Mexico* | | | |
| Dentistry | 91 | 87 | 96% |
| Optometry | 7 | 7 | 100 |
| Veterinary Medicine | 93 | 87 | 94 |
| New Mexico Total | 191 | 181 | 95% |

| State/Field | Total # Graduates | # Returned to State | Percentage Returned |
|----------------------------------|----------------------|------------------------|------------------------|
| North Dakota | | | |
| Dentistry | 28 | 14 | 50% |
| Optometry | 52 | 16 | 31 |
| Veterinary Medicine | 15 | 5 | 33 |
| North Dakota Total | 95 | 35 | 37% |
| Utah | | | |
| Optometry | 29 | 14 | 48% |
| Podiatry | 13 | 5 | 38 |
| Veterinary Medicine | 43 | 22 | 51 |
| Utah Total | 85 | 41 | 48 % |
| Washington* | | | |
| Optometry | 11 | 11 | 100% |
| Osteopathic Medicine | e** 10 | 9 | 90 |
| Washington Total | 21 | 20 | 95% |
| Wyoming | | | |
| Dentistry | 33 | 19 | 58% |
| Allopathic Medicine* | * 19 | 1 | 5 |
| Occupational Therapy | | 11 | 52 |
| Optometry | 54 | 16 | 30 |
| Osteopathic Medicine | e** 12 | 1 | 8 |
| Physical Therapy | 67 | 34 | 51 |
| Physician Assistant | 34 | 20 | 59 |
| Podiatry | 4 | 0 | 0 |
| Veterinary Medicine | 73 | 31 | 42 |
| Wyoming Total | 317 | 133 | 42 % |
| | | | |
| WICHE Return Rates by | / Field | | |
| Dentistry | 347 | 253 | 73 % |
| Allopathic Medicine* | * 53 | 11 | 21 |
| Occupational Therapy | | 97 | 76 |
| Optometry | 340 | 212 | 62 |
| Osteopathic Medicine | | 33 | 49 |
| Pharmacy | 95 | 73 | 77 |
| Physical Therapy | 133 | 73 | 55 |
| Physician Assistant | 150 | 119 | 79 |
| Podiatry | 18 | 6 | 33 |
| Veterinary Medicine | 512 | 358 | 70 |
| | | | |
| Total for All Reportir | ng | | |
| WICHE PSEP States | 1,843 | 1,235 | 67% |
| Total for Contractua | | 762 | 020/ |
| Payback States | 918 | 763 | 83% |
| Total for Honor System States | 925 | 472 | 51% |

^{*} Contractual payback state for entire reporting period. Hawai'i and Wyoming instituted service payback during the latter part of the reporting period. Therefore, they were counted as "honor states."

** WICHE uses 2007 to 2011 return data for allopathic and osteopathic medical graduates, to allow time for them to return home and serve upon completion of their residency programs.

ALASKA

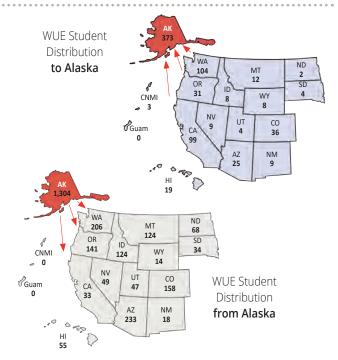
Alaska students saved **\$13.6 million** through WICHE's Student Access Programs in 2019-20



WUE

Western Undergraduate Exchange

- 1,304 Alaska undergraduates saved \$12.9 million paying up to 150% of resident tuition.
- Most popular schools: Northern Arizona U. (166 Alaska residents) and Washington State U. (96 Alaska residents)
- Alaska residents have saved \$245.8 million since 1988.



WRGP

Western Regional Graduate Program

- Alaska universities enrolled 57 WRGP students from other states.
- 37 Alaska graduate students saved \$461,115 paying resident tuition in other Western states.

PSEP

Professional Student Exchange Program

- 14 students paid reduced tuition for health care studies not offered by public institutions in the home state and saved \$320,383. For Alaska residents, PSEP support is adminstered as a loan.
- 70% of Alaska's PSEP graduates (2007-16) returned home to practice. The state does not contractually require them to do so.

| # of Alaska students | Support fees paid |
|-------------------------|----------------------|
| 8 | \$214,000 |
| 1 | 23,333 |
| 2 | 36,850 |
| 3 | 46,200 |
| 14 | \$320,383 |
| | students 8 1 2 3 |

Alaska also supports residents studying as physician assistants and in podiatry.



"With WRGP I am able to continue my education in a Master's program to become a Speech-Language Pathologist. I would like to move back home and provide services there, and with WRGP, that goal is within reach."

Morgan, Alaska resident,
 Master's of Speech-Language Pathology,
 Eastern Washington University

ARIZONA

Arizona residents saved **\$18.4 million** through WICHE's Student Access Programs in 2019-20

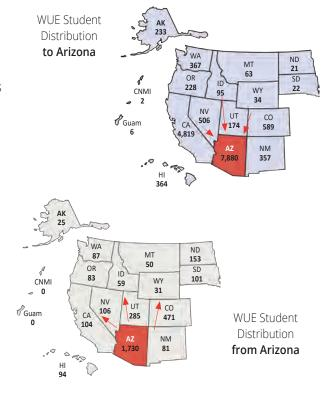


WUE

Western Undergraduate Exchange

- 1,730 Arizona undergraduates saved \$13.4 million paying up to 150% of resident tuition.
- Most popular schools: Utah Valley U. (149 Ariz. residents and Colorado State U. (93 Ariz. residents)
- Arizona residents have saved \$149.3 million since 1998.

| Arizona institutions enrolled 7,880 WUE students from other WICHE states and territories | | |
|--|--|--|
| Arizona State U., Downtown 149 Arizona State U., Poly 304 Arizona State U., West 240 Northern Arizona U 5,592 Northern Arizona U. Yuma | 2-Year (cont.) Eastern Arizona College78 Estrella Mountain College10 Gateway C.C16 Glendale C.C27 Mesa C.C89 Mohave C.C248 | |
| U. of Arizona, South1 2-Year | Northland Pioneer College8 Paradise Valley C.C | |
| Arizona Western College | Pima C.C | |



WRGP

Western Regional Graduate Program

- Arizona universities enrolled 335 WRGP students from other WICHE states.
- 86 Arizona graduate students saved \$1.15 million paying resident tuition in other Western states.

PSEP

Professional Student Exchange Program

- 155 students paid reduced tuition for health care studies not offered by public institutions in Arizona and saved \$3,779,766.
- Arizona institutions and their local economies benefit too.
 This year, 142 PSEP students enrolled in public and private programs located in Arizona. Institutions received \$2.9 million in support fees to reduce the students' tuition costs.
- 77% of Arizona's PSEP graduates (2007-11 for physicians, 2007-16 for all other fields) returned home to practice; students are required to return home to serve.

| Field | # of Arizona students | Support fees paid |
|----------------------|--------------------------|-------------------|
| Dentistry | 41 | \$1,086,407 |
| Optometry | 21 | 362,359 |
| Osteopathic Medicine | 41 | 893,100 |
| Podiatry | 13 | 206,700 |
| Veterinary Medicine | 39 | 1,231,200 |
| TOTAL | 155 | \$3,779,766 |

CALIFORNIA

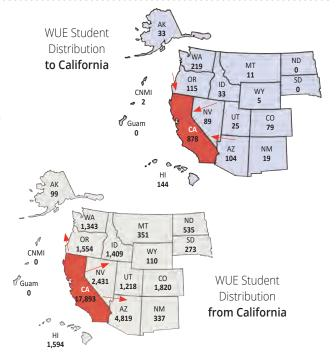
California residents saved **\$196.5 million** through WICHE's Student Access Programs in 2019-20



WUE

Western Undergraduate Exchange

- 17,893 California undergraduates saved \$186.5 million paying up to 150% of resident tuition.
- Most popular schools: Northern Arizona U. (3,620 Calif. residents) and U. of Nevada, Reno (1,509 Calif. residents)
- California residents have saved \$1.54 billion since 1997.



WRGP

Western Regional Graduate Program

- California universities enrolled 19 WRGP students from other WICHE states.
- 651 California graduate students saved \$10 million paying resident tuition in other Western states.

PSEP

Professional Student Exchange Program

- California doesn't use PSEP for its residents because it operates public programs in most PSEP fields, with the exception of osteopathic medicine and podiatry.
- However, California institutions and their local economies still benefit from PSEP. This year, 71 PSEP students enrolled in public and private programs located in California. Institutions received \$1.6 million in support fees to reduce the students' tuition costs.



"College is expensive—there's no denying that. WUE meant that I could look a little farther from home to find the program I was looking for, as well as a school that both my twin sister Shannon and I could attend together."

– Sherri, California resident, Chemistry, Southern Utah University

COLORADO

Colorado residents saved **\$30.8 million** through WICHE's Student Access Programs in 2019-20

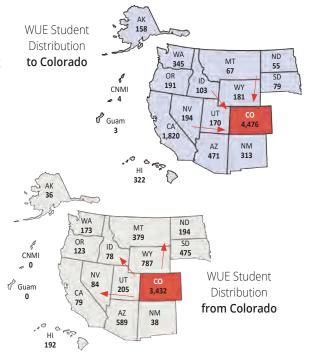


WUE

Western Undergraduate Exchange

- 3,432 Colorado undergraduates saved \$28.2 million paying up to 150% of resident tuition.
- Most popular schools: Northern Arizona U. (441 Colo. residents) and U. of Wyoming (340 Colo. residents)
- Colorado residents have saved \$328.1 million since 1988.

| 4-Year | 2-Year |
|-------------------------------|---|
| Colorado State U Fort Collins | Aims C.C. 31 Arapahoe C.C. 6 Colorado Mountain College 22 Colorado Northwestern C.C. 46 C.C. of Aurora 52 C.C. of Denver 18 Front Range C.C. 47 Lamar C.C. 21 Morgan C.C. 1 Northeastern Jr. College 43 Otero Jr. College 43 Pikes Peak C.C. 10 Pueblo C.C. 5 Red Rocks C.C. 10 |



WRGP

Western Regional Graduate Program

- Colorado universities enrolled 510 WRGP students from other WICHE states.
- 145 Colorado graduate students saved \$2.2 million paying resident tuition in other Western states.

PSEP

Professional Student Exchange Program

- 24 students paid reduced tuition and saved \$442,200 to study optometry in another state because it's not offered by a Colorado public institution.
- Field# of Colorado
studentsSupport fees
paidOptometry24\$442,200TOTAL24\$442,200
- Colorado institutions and their local economies benefit too.
 This year, 97 PSEP students enrolled in public and private programs located in Colorado. Institutions received \$2.9 million in support fees to reduce the students' tuition costs.
- 85% of Colorado's PSEP graduates (2007-16) returned home to practice; students are required to return home to serve.

COMMONWEALTH OF THE NORTHERN MARIANA ISLANDS

CNMI residents saved **\$1.4 million** through WICHE's Student Access Programs in 2019-20

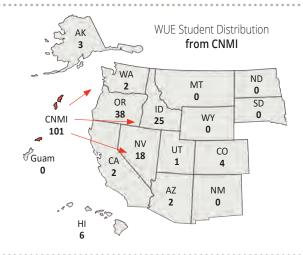


In 2012, the Commonwealth of the Northern Mariana Islands (CNMI) joined WICHE and became the first member of the U.S. Pacific Territories and Freely Associated States membership. Guam joined in 2016. American Samoa, the Republic of the Marshall Islands, the Federated States of Micronesia, and the Republic of Palau are also eligible to join WICHE and participate in its Student Access Programs under the same membership.

WUE

Western Undergraduate Exchange

- 101 CNMI undergraduates saved \$1.2 million paying up to 150% of resident tuition.
- Most popular schools: Boise State U. (25 CNMI residents), Eastern Oregon U. (17 CNMI residents), and U. of Nevada Las Vegas (17 CNMI residents)
- CNMI residents have saved \$3.5 million since 2013.
- Northern Marianas College participates in the WUE network and is eligible to enroll WUE students from other WICHE states at the reduced WUE rate.



WRGP

Western Regional Graduate Program

• 3 CNMI graduate students saved \$46,626 paying resident tuition in other Western states.

PSEP

Professional Student Exchange Program

The CNMI now has four students enrolled through PSEP this academic year. They're saving \$111,100 on tuition for their allopathic and osteopathic medical studies.

The CNMI passed legislation in 2017 that enables its residents to gain access to affordable health care education at some 135 participating programs in the

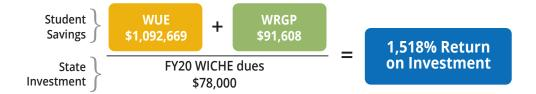
| Field | # of CNMI students | Support fees paid |
|-----------------------|-----------------------|-------------------|
| Medicine (Allopathic) | 2 | \$65,300 |
| Osteopathic Medicine | 2 | 45,800 |
| TOTAL | 4 | \$111,100 |

CNMI residents may also study dentistry, occupational therapy, pharmacy, physician assistant, physical therapy, and veterinary medicine.

Western United States. The CNMI is seeking qualified students to enroll in WICHE's partner programs in the fields of: allopathic medicine, dentistry, occupational therapy, osteopathic medicine, pharmacy, physician assistant, physical therapy, and veterinary medicine.

GUAM

Guam residents saved **\$1.2 million** through WICHE's Student Access Programs in 2019-20

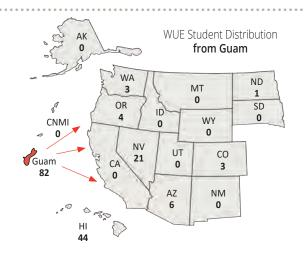


In 2016, Guam joined WICHE and became the second member of the U.S. Pacific Territories and Freely Associated States membership. The Commonwealth of the Northern Mariana Islands (CNMI) joined in 2012. American Samoa, the Republic of the Marshall Islands, the Federated States of Micronesia, and the Republic of Palau are also eligible to join WICHE and participate in its Student Access Programs under the same membership.

WUE

Western Undergraduate Exchange

- 82 Guam undergraduates saved \$1.1 million paying up to 150% of resident tuition.
- Most popular schools: U. of Hawai'i at Mānoa (41 Guam residents) and U. of Nevada, Las Vegas (17 Guam residents)
- Guam residents have saved \$3.4 million since 2016.
- The University of Guam participates in the WUE network and is eligible to enroll WUE students from other WICHE states at a reduced WUE rate.



WRGP

Western Regional Graduate Program

- 5 Guam graduate students saved \$91,608 paying resident tuition in other Western states.
- The University of Guam has joined the WRGP network and is eligible to enroll WRGP students from other WICHE states at the reduced WRGP tuition rate. It currently offers three master's programs in the following disciplines: Micronesian Studies, Public Administration, and Business Administration.



Professional Student Exchange Program

Guam is not currently participating in PSEP, but if its legislature elects to do so, WICHE looks forward to facilitating its participation, with the goal of building Guam's health care workforce.

HAWAI'I

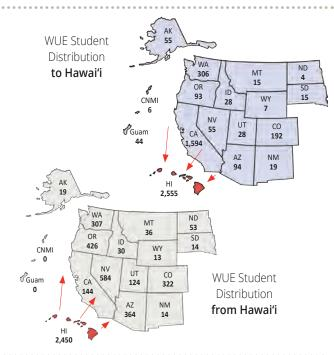
Hawai'i residents saved **\$26 million** through WICHE's Student Access Programs in 2019-20



WUE

Western Undergraduate Exchange

- 2,450 Hawai'i undergraduates saved \$24.4 million paying up to 150% of resident tuition.
- Most popular schools: U. of Nevada, Las Vegas (489 Hawai'i residents) and Northern Arizona U. (283 Hawai'i residents)
- Hawai'i residents have saved \$295.7 million since 1988.



WRGP

Western Regional Graduate Program

- Hawai'i universities enrolled 71 WRGP students from other WICHE states.
- 36 Hawai'i graduate students saved \$471,495 paying resident tuition in other Western states.

PSEP

Professional Student Exchange Program

- 51 students paid reduced tuition for health care studies not offered by public institutions in the home state and saved \$1,136,225.
- Hawai'i institutions and their local economies benefit too.
 This year, 4 PSEP students enrolled in public programs located in Hawai'i. Institutions received \$106,100 in support fees to reduce the students' tuition costs.
- 65% of Hawai'i's PSEP graduates (from 2007-16) returned home to practice; students are required to return home and serve.

| Field | # of Hawaiʻi students | Support fees paid |
|----------------------|--------------------------|-------------------|
| Dentistry | 10 | \$276,417 |
| Occupational Therapy | 3 | 37,333 |
| Optometry | 11 | 202,675 |
| Physical Therapy | 15 | 231,000 |
| Veterinary Medicine | 12 | 388,800 |
| TOTAL | 51 | \$1,136,225 |

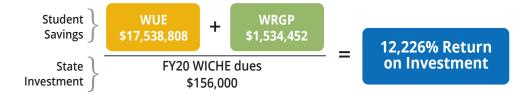


"I went into occupational therapy to offer services to unprivileged communities and tackle barriers to health access. I look forward to providing person-centered and culturally humble care to clients so they can engage in meaningful activities in their daily routine to improve their overall health and well-being. I intend to become a clinician, an advocate, and a confidante for the communities I serve. My home state of Hawai'i's support through WICHE's PSEP has made this career a reality for me."

- Chelsie, Hawai'i resident, Occupational Therapy, Pacific University

IDAHO

Idaho residents saved **\$19.1 million** through WICHE's Student Access Programs in 2019-20

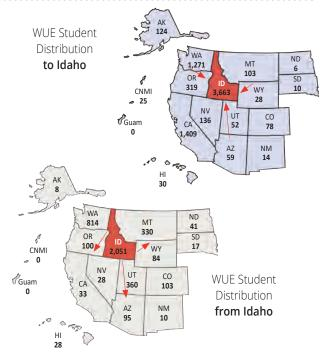


WUE

Western Undergraduate Exchange

- 2,051 Idaho undergraduates saved \$17.5 million paying up to 150% of resident tuition.
- Most popular schools: Spokane C.C. (329 Idaho residents) and Spokane Falls C.C. (217 Idaho residents)
- Idaho residents have saved \$208.4 million since 1988.

| Idaho institutions enrolled 3,663 WUE students from other WICHE states and territories | | |
|--|--|--|
| 4-Year Boise State U | | |



WRGP

Western Regional Graduate Program

- Idaho universities enrolled 146 WRGP students from other WICHE states.
- 101 Idaho graduate students saved \$1.5 million paying resident tuition in other Western states.

PSEP

Professional Student Exchange Program

- Idaho supported students studying optometry until 2013. Idaho has elected not to use PSEP for its residents because it partners directly with neighboring states or operates public programs in most PSEP fields, with the exception of optometry, osteopathic medicine, and podiatry.
- However, Idaho institutions and their local economies still benefit from PSEP. This year, 5 PSEP students enrolled at Idaho State University. The university received \$73,000 in support fees to reduce the students' tuition costs.



"Reduced tuition through WRGP allowed me to devote my time and energy to my studies. Without it, I would have had to work part-time while taking a full-time course load with three young children at home. This program provided tremendous support during what would have otherwise been a very financially stressful time."

Michelle, Idaho resident,
 Communication Sciences and Disorders, Eastern Washington University

MONTANA

Montana residents saved **\$9.8 million** through WICHE's Student Access Programs in 2019-20

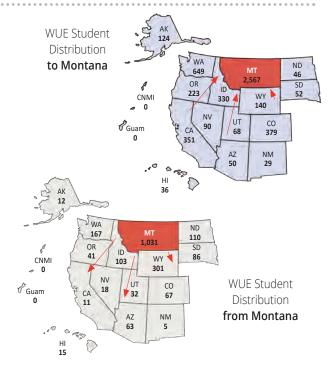


WUE

Western Undergraduate Exchange

- 1,031 Montana undergraduates saved \$6.4 million paying up to 150% of resident tuition.
- Most popular schools: Sheridan College (129 Mont. residents) and Northwest College (94 Mont. residents)
- Montana residents have saved \$130.7 million since 1988.

| Montana institutions enrolled 2,567 WUE students from other WICHE states and territories | | |
|--|---------------------------|--|
| 4-Year | 2-Year | |
| Montana State U. (MSU) | Dawson C.C | |
| Billings 252 | Flathead Valley C.C12 | |
| MSU Bozeman998 | Great Falls College, MSU3 | |
| MSU Northern115 | Helena College of Tech, | |
| | U of Montana13 | |
| U. of Montana, Missoula 706 | Highlands College of | |
| U. of Montana, Western 245 | Montana Tech4 | |
| | Miles C.C | |



WRGP

Western Regional Graduate Program

- Montana universities enrolled 72 WRGP students from other WICHE states.
- 83 Montana graduate students saved \$1.14 million paying resident tuition in other Western states.

Professional Student Exchange Program

- 83 students paid reduced tuition for health care studies not offered by public institutions in the home state and saved \$2.3 million.
- Montana institutions and their local economies benefit too. This year, 2 PSEP students enrolled in public programs located in Montana. Institutions received \$23,550 in support fees to reduce the students' tuition
- 55% of Montana's PSEP graduates (2007-11 for physicians, 2007-16 for all other fields) returned home to practice. Montana does not contractually require them to do so.

| Field | # of Montana students | Support fees paid |
|---|-----------------------|-------------------|
| Dentistry | 14 | \$374,500 |
| Medicine (Allopathic) | 26 | 812,411 |
| Occupational Therapy | 5 | 74,666 |
| Optometry | 6 | 110,550 |
| Osteopathic Medicine | 13 | 286,250 |
| Veterinary Medicine | 19 | 615,600 |
| TOTAL | 83 | \$2,273,977 |
| Montana residents may also study podiatry through PSEP. | | |

NEVADA

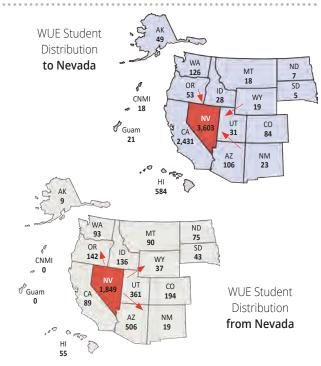
Nevada residents saved **\$18.4 million** through WICHE's Student Access Programs in 2019-20



WUE

Western Undergraduate Exchange

- 1,849 Nevada undergraduates saved \$16.4 million paying up to 150% of resident tuition.
- Most popular schools: Northern Arizona U. (279 Nev. residents) and Southern Utah U. (191 Nev. residents)
- Nevada residents have saved \$174.3 million since 1988.



WRGP

Western Regional Graduate Program

- Nevada universities enrolled 9 WRGP students from other WICHE states.
- 64 Nevada graduate students saved \$1,061,834 paying resident tuition in other Western states.

PSEP

Professional Student Exchange Program

- 47 students paid reduced tuition for health care studies not offered by public institutions in their home state and saved \$877,354.
- Nevada institutions and their local economies benefit too.
 This year, 37 PSEP students enrolled in public and private programs located in Nevada. Institutions received \$637,830 in support fees to reduce the students' tuition costs.
- 86% of Nevada's PSEP graduates (2007-16) returned home to practice; students are contractually required to return and serve.

| Field | # of Nevada students | Support fees paid |
|----------------------|-------------------------|-------------------|
| Occupational Therapy | 5 | \$60,666 |
| Pharmacy | 17 | 176,588 |
| Physical Therapy* | 5 | 77,000 |
| Physician Assistant | 6 | 109,500 |
| Veterinary Medicine | 14 | 453,600 |
| TOTAL | 47 | \$877,354 |

*Although the University of Nevada, Las Vegas offers a doctor of physical therapy program, Nevada educates additional professionals through PSEP because of the state's tremendous workforce need for physical therapists.

NEW MEXICO

New Mexico students saved **\$10.9 million** through WICHE's Student Access Programs in 2019-20

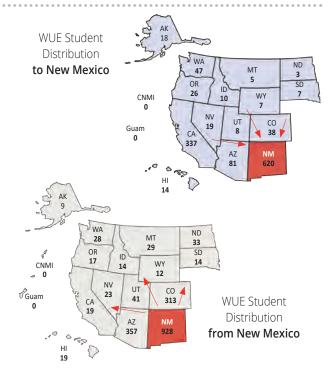


WUE

Western Undergraduate Exchange

- 928 New Mexico undergraduates saved \$7.7 million paying up to 150% of resident tuition.
- Most popular schools: Northern Arizona U. (246 N.M. residents) and Colorado State U. (88 N.M. residents)
- New Mexico residents have saved \$103.8 million since 1988.

| New Mexico institutions enrolled 620 WUE students from other WICHE states and territories | | |
|---|--|--|
| 4-Year | 2-Year | |
| | Eastern New Mexico U Roswell | |
| New Mexico Highlands U13 New Mexico Institute of Mining & Technology9 | New Mexico Junior College 0 New Mexico Military Institute 4 New Mexico State U | |
| New Mexico State U171 Northern New Mexico College 1 U. of New Mexico204 | Alamogordo | |
| Western New Mexico U37 | | |



WRGP

Western Regional Graduate Program

- New Mexico universities enrolled 25 WRGP students from other WICHE states.
- 84 New Mexico graduate students saved \$1.25 million paying resident tuition in other Western states.

PSEP

Professional Student Exchange Program

 New Mexico's \$1.97 million investment enabled 66 students to pay reduced tuition in dentistry and veterinary medicine programs (for which no public New Mexico programs exist) outside the state.

| Field | # of New Mexico students | Support fees paid |
|---------------------|--------------------------|-------------------|
| Dentistry | 32 | \$864,917 |
| Veterinary Medicine | 34 | 1,101,600 |
| TOTAL | 66 | \$1,966,517 |

- New Mexico institutions and their local economies benefit too. This year, 4 PSEP students enrolled in public programs located in New Mexico. Institutions received \$46,200 in support fees to reduce the students' tuition costs.
- 95% of New Mexico's PSEP graduates (2007-16) returned home to practice; New Mexico students are contractually required to do so.



"I am grateful to WICHE and the State of New Mexico for helping me achieve my higher education goals. I used WUE for my undergraduate education at Colorado State University. While I was there, I realized my interests were in veterinary medicine. I'm currently in my third year of the veterinary program at CSU and am excited to return to my home state upon graduation! Attending veterinary school as a WICHE PSEP-funded student has been key, as our profession struggles to address increasing student debt."

—Kelsey, New Mexico resident, Veterinary Medicine, Colorado State University

NORTH DAKOTA

No. Dakota residents saved **\$2.9 million** through WICHE's Student Access Programs in 2019-20

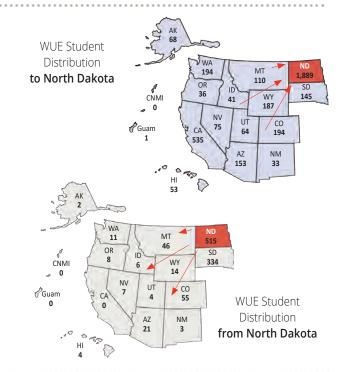


WUE

Western Undergraduate Exchange

- 515 North Dakota undergraduates saved \$1.7 million paying up to 150% of resident tuition.
- Most popular schools: Northern State U. (98 N.D. residents) and South Dakota State U. (70 N.D. residents)
- North Dakota residents have saved \$40.4 million since 1988.

| North Dakota institutions enrolled 1,889 WUE students from other WICHE states and territories | | | |
|---|------------------------|--|--|
| 4-Year 2-Year | | | |
| Mayville State U85 | Bismarck State College | | |
| Minot State U | | | |
| U. of North Dakota 585 Valley City State U 189 | | | |



WRGP

Western Regional Graduate Program

- North Dakota universities enrolled 91 WRGP students from other WICHE states.
- 39 North Dakota graduate students saved \$463,946 paying resident tuition in other Western states.

PSEP

Professional Student Exchange Program

- 34 students paid reduced tuition for health care studies not offered by public institutions in their home state and saved \$736,175.
- North Dakota institutions and their local economies benefit too. This year, 23 PSEP students enrolled in public programs located in North Dakota. Institutions received \$467,925 in support fees to reduce the students' tuition costs.
- Field# of North Dakota studentsSupport fees paidDentistry7\$187,250Optometry22386,925Veterinary Medicine5162,000TOTAL34\$736,175

37% of North Dakota's PSEP graduates (2007-16) returned home to practice.
 North Dakota does not contractually require them to do so.



"Growing up in North Dakota taught me to work hard, appreciate the opportunities presented to me, and to pay those opportunities forward to those less fortunate than myself. WICHE PSEP gave me the opportunity to attend one of the most public health-oriented dental schools in the country. I can't wait to give back to my community."

Kylie, North Dakota resident,
 Dentistry, A.T. Still University

OREGON

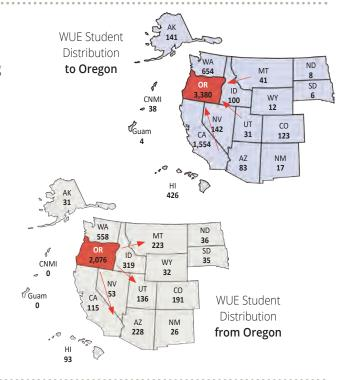
Oregon residents saved **\$23.4 million** through WICHE's Student Access Programs in 2019-20



WUE

Western Undergraduate Exchange

- 2,076 Oregon undergraduates saved \$21.6 million paying up to 150% of resident tuition.
- Most popular schools: Washington State U. (260 Ore. residents) and Northern Arizona U. (167 Ore. residents)
- Oregon residents have saved \$250.3 million since 1989.



WRGP

Western Regional Graduate Program

- Oregon universities enrolled 152 WRGP students from other WICHE states.
- 118 Oregon graduate students saved \$1.8 million paying resident tuition in other Western states.

PSEP

Professional Student Exchange Program

- Oregon doesn't use PSEP for its residents because it operates public programs in most PSEP fields, with the exception of occupational therapy, optometry, osteopathic medicine, and podiatry.
- However, Oregon institutions and their local economies still benefit from PSEP. This year, 89 PSEP students enrolled
 in public and private programs located in Oregon. Institutions received \$1.98 million in support fees to reduce the
 students' tuition costs.

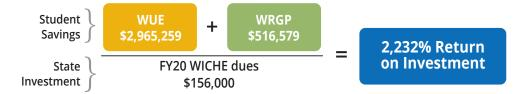


"The WICHE PSEP program has completely changed my life. Without it, I wouldn't have been able to consider a career in veterinary medicine. I am so grateful and excited for this opportunity and look forward to bringing my knowledge and passion for animals back to Wyoming in four short years."

Salene, Wyoming resident,
 Veterinary Medicine, Oregon State University

SOUTH DAKOTA So. Dakota residents saved \$3.5 million through WICHE'S Student Access Programs in 2019-20

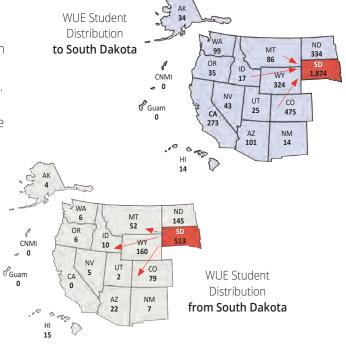
WICHE's Student Access Programs in 2019-20



Western Undergraduate Exchange

- 513 South Dakota undergraduates saved \$2.96 million paying 150% or less of resident tuition.
- Most popular schools: North Dakota State U. (132 S.D. residents) and Casper College (42 S.D. residents)
- South Dakota residents have saved \$90.4 million since

| South Dakota institutions enrolled 1,87 WUE students from other WICHE states and territories | |
|--|-----|
| Black Hills State U. Dakota State U. | 196 |
| Northern State U South Dakota School of Mines and Technology | |
| South Dakota State U. U. of South Dakota | 266 |



WRGP

Western Regional Graduate Program

- South Dakota universities enrolled 160 WRGP students from other WICHE states.
- 46 South Dakota graduate students saved \$516,579 paying resident tuition in other Western states.

Professional Student Exchange Program

- South Dakota doesn't use PSEP for its residents because they typically enroll in the state's public programs for several PSEP fields, or have agreements with neighboring states for programs not offered by their public institutions.
- South Dakota institutions and their local economies can benefit from PSEP. For example, the U. of South Dakota's physical therapy and occupational therapy doctorate programs enroll students from other WICHE states. The institution receives a support fee paid by the student's home states to reduce their tuition costs.

"WUE has helped me save a lot of money. As an education major, I won't be making much, so WUE has taken some of the stress off my shoulders."

- Jordan, South Dakota resident, Blended Early Childhood Education, Idaho State University

UTAH

Utah residents saved **\$8.7 million** through WICHE's Student Access Programs in 2019-20



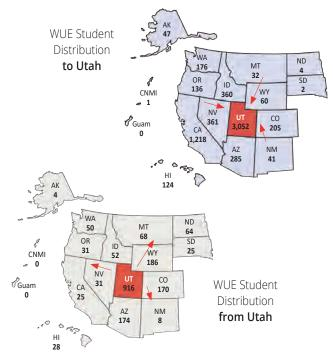
WUE

Western Undergraduate Exchange

- 916 Utah undergraduates saved \$6.2 million paying 150% or less of resident tuition.
- Most popular schools: Western Wyoming C.C. (100 Utah residents) and Mohave C.C. (86 Utah residents)
- Utah residents have saved \$93 million since 1988.

Utah institutions enrolled 3,052 WUE students from other WICHE states and territories

| 4-Year | 2-Year |
|---------------------|------------------------|
| Dixie State U | |
| Southern Utah U 445 | Snow College84 |
| U. of Utah511 | Utah State Ü. Eastern0 |
| Utah State U571 | |
| Utah Valley U 894 | |
| Weber State U126 | |



WRGP

Western Regional Graduate Program

- Utah universities enrolled 159 WRGP students from other WICHE states.
- 122 Utah graduate students saved \$1.8 million paying resident tuition in other Western states.

PSEP

Professional Student Exchange Program

- 42 students paid reduced tuition for health care studies not offered by public institutions in the home state and saved \$733,450.
- Utah institutions and their local economies benefit too.
 This year, 17 PSEP students enrolled in public and private programs located in Utah. Institutions received \$425,040 in support fees to reduce the students' tuition costs.
- 48% of Utah's PSEP graduates (2007-16) returned home to practice. Utah does not contractually require them to do so.

| Field | # of Utah students | Support fees paid |
|-----------|-----------------------|-------------------|
| Optometry | 26 | \$479,050 |
| Podiatry | 16 | 254,400 |
| TOTAL | 42 | \$733,450 |

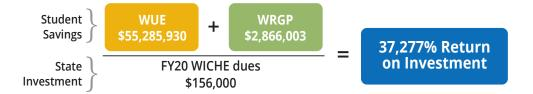


"For the last decade I've had to make my own course toward the goal of becoming a doctor. Every step and stumble on my journey is taken in stride with the hope that I can one day return to my small town community in rural Utah to practice medicine. WICHE's PSEP has provided a pathway for me to achieve my goal. Now I just have to maintain my pace and I know I can reach my destination."

Arthur, Utah resident,
 Podiatry, Midwestern University

WASHINGTON

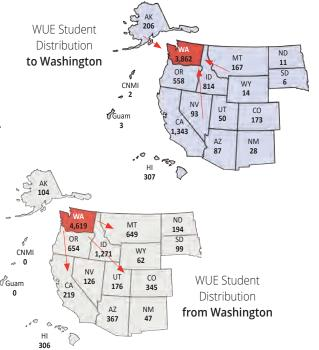
Washington residents saved **\$58.1 million** through WICHE's Student Access Programs in 2019-20



WUE

Western Undergraduate Exchange

- 4,619 Washington undergraduates saved \$55.3 million paying 150% or less of resident tuition.
- Most popular schools: Boise State U. (628 Wash. residents) and U. of Idaho (610 Wash. residents)
- Washington residents have saved \$550.8 million since 1997.



WRGP

Western Regional Graduate Program

- Washington universities enrolled 92 WRGP students from other WICHE states.
- 204 Washington graduate students saved \$2.9 million paying resident tuition in other Western states.

PSEP

Professional Student Exchange Program

- Washington supported students studying optometry and osteopathic medicine until 2013. Washington has elected
 not to use PSEP for its residents because it operates public programs in most PSEP fields, with the exception of
 optometry, osteopathic medicine, and podiatry.
- However, Washington institutions and their local economies still benefit from PSEP. This year, 86 PSEP students
 enrolled in public and private programs located in Washington. Institutions received \$2.5 million in support fees to
 reduce the students' tuition costs.



"I earned my Associate's transfer degree at a community college in my home state. With little money to further my college education, my life was at a stand-still. Then I learned about University of Idaho's Natural Resource Conservation program. When I learned I qualified for WUE, enrolling was a no-brainer. I'll graduate with very little debt; WUE has saved me thousands!"

– Natalie, Washington resident, Natural Resource Conservation, University of Idaho

^{*} New WUE institution, Fall 2019

WYOMING

Wyoming residents saved **\$8.2 million** through WICHE's Student Access Programs in 2019-20

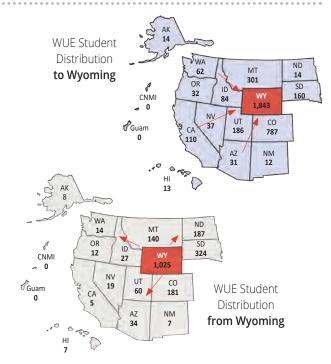


WUE

Western Undergraduate Exchange

- 1,025 Wyoming undergraduates saved \$5 million paying 150% or less of resident tuition.
- Most popular schools: Black Hills State U. (208 Wyo. residents) and Valley City State U. (77 Wyo. residents)
- Wyoming residents have saved \$140.7 million since 1988.

| Wyoming institutions enrolled 1,843 WUE students from other WICHE states and territories | | | | |
|--|----------------|--|--|--|
| 4-Year | 2-Year | | | |
| U. of Wyoming445 | Casper College | | | |



WRGP

Western Regional Graduate Program

- Wyoming universities enrolled 9 WRGP students from other WICHE states.
- 83 Wyoming graduate students saved \$1,026,756 paying resident tuition in other Western states.

PSEP

Professional Student Exchange Program

- 91 students paid reduced tuition for health care studies not offered by public institutions in the home state and saved \$2.2 million.
- The University of Wyoming and the local economy can benefit from PSEP; its doctor of pharmacy program can enroll students from other WICHE states. The institution receives a support fee paid by the students' home states to reduce their tuition costs.
- 42% of Wyoming's PSEP graduates (2007-11 for physicians, 2007-16 for all other fields) returned home to practice.
 Wyoming now requires students (enrolling as of Fall 2013 or later) to return home and practice upon graduation.
 Students studying veterinary medicine are currently exempt.

| Field | # of Wyoming students | Support fees paid | | |
|---|-----------------------|-------------------|--|--|
| Dentistry | 6 | \$160,500 | | |
| Medicine (Allopathic) | 10 | 326,500 | | |
| Occupational Therapy | 13 | 181,999 | | |
| Optometry | 4 | 73,700 | | |
| Osteopathic Medicine | 4 | 91,600 | | |
| Physical Therapy | 18 | 277,200 | | |
| Physician Assistant | 7 | 127,750 | | |
| Veterinary Medicine | 29 | 939,600 | | |
| TOTAL | 91 | \$2,178,849 | | |
| Wyoming residents may also study podiatry through PSEP. | | | | |

ABOUT WICHE

For more than 65 years, the Western Interstate Commission for Higher Education (WICHE) has been strengthening higher education, workforce development, and behavioral health throughout the region. As an interstate compact, WICHE partners with states, territories, and postsecondary institutions to share knowledge, create resources, and develop innovative solutions that address some of our society's most pressing needs. From promoting high-quality, affordable postsecondary education to helping states get the most from their technology investments and addressing behavioral health challenges, WICHE improves lives across the West through innovation, cooperation, resource sharing, and sound public policy.

PARTICIPATE IN WICHE'S STUDENT ACCESS PROGRAMS

If you're a WICHE-region stakeholder, we welcome your participation in our programs. Reach out to us to learn how you can become part of WUE, WRGP, or PSEP. Or check out our WICHE Savings Finder databases for WUE (wuesavingsfinder.wiche.edu) and WRGP (wrgpsavingsfinder.wiche.edu) for detail on participating colleges, universities and programs, and how much students can save.

Jere Mock, Vice President of Programs and Services, jmock@wiche.edu

Margo Colalancia, Director of Student Access Programs, mcolalancia@wiche.edu

Kay Hulstrom, Manager, Institution Services, khulstrom@wiche.edu



"Student loans are daunting, but knowing that I have significant financial support from my home state eases my anxiety. The ability to focus on learning and knowing that I am supported by my home state is a great feeling. The WICHE PSEP students at my school have even formed a small community. I can't wait to return and practice medicine in Montana!"

– Ciara, Montana resident, Osteopathic Medicine, Pacific Northwest University of Health Sciences



"WRGP has been enormously helpful in allowing us to recruit top quality students into our Biostatistics PhD, MS, and MPH/AB programs at the University of Colorado Anschutz. In just the last two to three years, around 30 percent of the students entering our programs have taken advantage of WRGP. WRGP has greatly strengthened our programs and has provided education in Biostatistics to many great students. Thank you!"

 — Gary Grunwald, professor, School of Public Health, University of Colorado Anschutz Medical Campus



3035 Center Green Drive, Suite 200 Boulder, CO 80301 wiche.edu



"Financial stress contributes greatly to the mental health struggles facing today's veterinarians. I was able to significantly reduce the amount of student loans I needed, thanks to WICHE support. With reduced financial stress, I can partake in more learning opportunities to advance my career and get the most out of my four years at Colorado State. WICHE PSEP support has also brought about a sense of pride towards my home state of Montana, motivating me to return upon graduation and practice in areas of need."

– Anne, Montana resident, Veterinary Medicine, Colorado State University



"Getting accepted into Physician Assistant school was one of the greatest accomplishments in my life, and WICHE's PSEP has been a game-changer as PA school can be very costly. Being born and raised in Las Vegas, Nevada, I strive to become the best physician assistant possible, so that I can provide medical care in the community in which I was raised."

– Satinderpreet, Nevada resident, Physician Assistant Studies, Marshall B. Ketchum University



"PSEP took a huge weight off my shoulders. I'm attending my dream school without worrying about getting into too much in debt. Besides excelling my classes, I've been able to take advantage of leadership and specialized learning opportunities outside the classroom. I am currently volunteering as the Clinical Translator Director for the Hispanic Dental Student Association (HSDA), as well as taking advantage of many other opportunities."

- Fernanda, Arizona resident, Dentistry, University of California Los Angeles