

Distance Education State Almanac 2017

North Dakota

Julia E. Seaman, Ph.D.

Research Director, Babson Survey Research Group

Jeff Seaman, Ph.D.

Director, Babson Survey Research Group















North Dakota

	State	% of National
Population	757,952	0.2%
18-55 Population	363,817	0.2%
Number of Institutions	20	0.4%



North Dakota has 20 degree-granting higher education institutions, which represent 0.4% of all such institutions in the United States. These institutions enrolled a total of 53,840 students as of fall 2015 (46,574 of which are studying at the undergraduate level and 7,266 at the graduate level). The fall 2015 figure is a decrease of 1,293 students (or -2.3%) from the number enrolled in the fall of 2012.

Among the total student body, 23,736 (20,485 undergraduates and 3,251 graduate students) were taking at least one course at a distance. This is 44.1% of the enrolled student body, which is higher than the national average rate of 29.7%. The number of students taking distance education courses in the state increased by 2,323 (or 10.8%) between fall 2012 and fall 2015. This is lower than the national level of growth of 11.0%.

13,096 students in North Dakota are taking all of their courses at a distance, made up of 10,583 undergraduates and 2,513 graduates. This represents 24.3% of all students enrolled in the state, a rate that is higher than the national average of 14.3%. A total of 8,099 (or 61.8% of these exclusively online students) live in North Dakota, the remainder come from outside of the state. This rate is higher than the national in-state average of 55.1%.

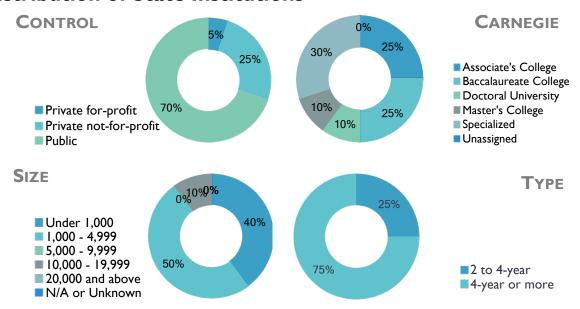
The number of students that take any of their courses on campus, including those who take all of their courses on campus and those who take a mix of on-campus and distance courses, is 40,744, or 75.7% of the total student enrollment in North Dakota. This number represents a decrease in proportion on campus from the four years prior (76.9% from 42,415 students in 2012). The -1.3% rate is a smaller change than the national 1.7% decrease.

Overall and Distance Enrollment - 2015

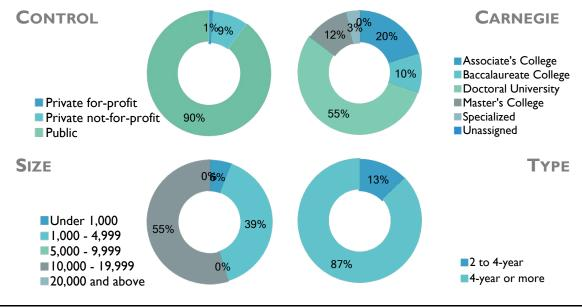
		Total		Undergr	aduate	Grad	uate
			Any		Any		Any
		All Students	Distance	All Students	Distance	All Students	Distance
	Total	53,840	23,736	46,574	20,485	7,266	3,251
	Private for-profit	603	582	603	582	0	0
Control	Private not-for-profit	5,040	1,045	4,083	570	957	475
	Public	48,197	22,109	41,888	19,333	6,309	2,776
Туре	2 to 4-year	6,959	4,970	6,959	4,970	0	0
Турс	4-year or more	46,881	18,766	39,615	15,515	7,266	3,251
	Under 1,000	3,136	1,290	3,116	1,290	20	0
Instutional	1,000 - 4,999	21,237	11,831	19,844	10,957	1,393	874
Enrollment	5,000 - 9,999	0	0	0	0	0	0
Size	10,000 - 19,999	29,467	10,615	23,614	8,238	5,853	2,377
	20,000 and above	0	0	0	0	0	0
	Associate's College	10,849	7,514	10,849	7,514	0	0
	Baccalaureate College	5,457	2,758	5,171	2,588	286	170
Carnegie	Doctoral University	29,467	10,615	23,614	8,238	5,853	2,377
Carriegie	Master's College	6,226	2,584	5,119	1,880	1,107	704
	Specialized	1,841	265	1,821	265	20	0
	Unassigned	0	0	0	0	0	0

North Dakota

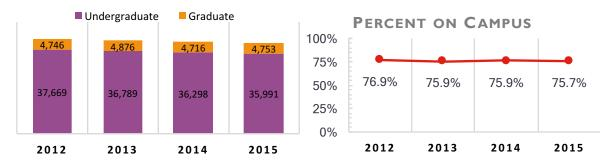
Distribution of State Institutions



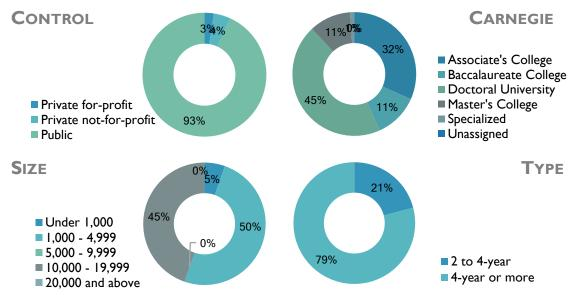
Distribution of Total Student Enrollment



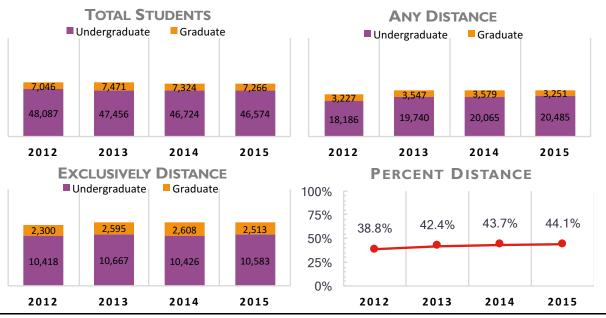
On-Campus Students



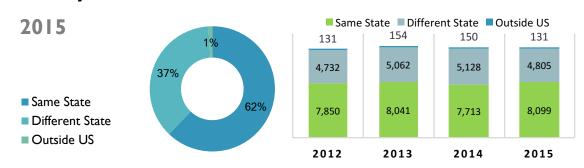
Distribution of Distance Student Enrollment



Enrollment Trends



Exclusively Distance Student Locations



Overall Enrollment in North Dakota

Top 10 Institutions by Total Numbers of Students - 2015

Rank	Institution	Total	Undergrad	Graduate	Control
I	University of North Dakota	14,951	11,577	3,374	Public
2	North Dakota State University-Main Campus	14,516	12,037	2,479	Public
3	Bismarck State College	4,078	4,078	0	Public
4	Minot State University	3,354	3,070	284	Public
5	North Dakota State College of Science	3,123	3,123	0	Public
6	University of Mary	2,872	2,049	823	Private not-for-profit
7	Lake Region State College	1,918	1,918	0	Public
8	Valley City State University	1,422	1,278	144	Public
9	Dickinson State University	1,317	1,310	7	Public
10	Mayville State University	1,110	1,091	19	Public

Top 10 Institutions by Enrollment Growth 2012-2015

Rank	Institution	2012	2015	Change	Control
I	Williston State College	808	1,038	230	Public
2	Mayville State University	1,018	1,110	92	Public
3	North Dakota State University-Main Campus	14,443	14,516	73	Public
4	Valley City State University	1,362	1,422	60	Public
5	North Dakota State College of Science	3,066	3,123	57	Public
6	University of Jamestown	949	1,005	56	Private not-for-profit
7	Nueta Hidatsa Sahnish College	205	229	24	Public
8	Turtle Mountain Community College	532	555	23	Private not-for-profit
9					
10					

Distance Enrollment in North Dakota

Top 10 Institutions by Distance Enrollment - 2015

Rank	Institution	Total	Undergrad	Graduate	Control
I	North Dakota State University-Main Campus	5,355	4,693	662	Public
2	University of North Dakota	5,260	3,545	1,715	Public
3	Bismarck State College	2,576	2,576	0	Public
4	North Dakota State College of Science	1,945	1,945	0	Public
5	Lake Region State College	1,668	1,668	0	Public
6	Minot State University	1,637	1,408	229	Public
7	Valley City State University	989	845	144	Public
8	University of Mary	947	472	475	Private not-for-profit
9	Williston State College	882	882	0	Public
10	Mayville State University	631	612	19	Public

Top 10 Institutions by Distance Enrollment Growth 2012-2015

Rank	Institution	2012	2015	Change	Control
1	North Dakota State University-Main Campus	3,853	5,355	1,502	Public
2	University of North Dakota	4,546	5,260	714	Public
3	Williston State College	541	882	341	Public
4	North Dakota State College of Science	1,774	1,945	171	Public
5	Mayville State University	469	631	162	Public
6	Bismarck State College	2,417	2,576	159	Public
7	Cankdeska Cikana Community College	0	32	32	Public
8	Nueta Hidatsa Sahnish College	60	90	30	Public
9	Minot State University	1,611	1,637	26	Public
10	Trinity Bible College	0	13	13	Private not-for-profit

North Dakota 4