

Distance Education State Almanac 2017

Oregon

Julia E. Seaman, Ph.D.

Research Director, Babson Survey Research Group

Jeff Seaman, Ph.D.

Director, Babson Survey Research Group















Oregon

		State	% of National
Рор	ulation	4,093,465	1.3%
18-55 Pop	ulation	1,923,929	1.3%
Number of Insti	tutions	65	1.3%



Oregon has 65 degree-granting higher education institutions, which represent 1.3% of all such institutions in the United States. These institutions enrolled a total of 241,043 students as of fall 2015 (207,261 of which are studying at the undergraduate level and 33,782 at the graduate level). The fall 2015 figure is a decrease of 14,000 students (or -5.5%) from the number enrolled in the fall of 2012.

Among the total student body, 70,424 (59,408 undergraduates and 11,016 graduate students) were taking at least one course at a distance. This is 29.2% of the enrolled student body, which is lower than the national average rate of 29.7%. The number of students taking distance education courses in the state increased by 12,681 (or 22.0%) between fall 2012 and fall 2015. This is higher than the national level of growth of 11.0%.

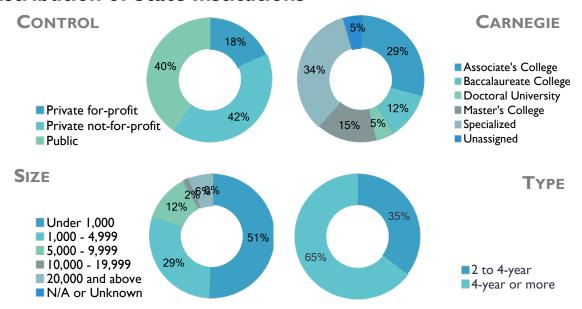
30,321 students in Oregon are taking all of their courses at a distance, made up of 21,699 undergraduates and 8,622 graduates. This represents 12.6% of all students enrolled in the state, a rate that is lower than the national average of 14.3%. A total of 18,062 (or 59.6% of these exclusively online students) live in Oregon, the remainder come from outside of the state. This rate is higher than the national in-state average of 55.1%.

The number of students that take any of their courses on campus, including those who take all of their courses on campus and those who take a mix of on-campus and distance courses, is 210,722, or 87.4% of the total student enrollment in Oregon. This number represents a decrease in proportion on campus from the four years prior (90.8% from 231,555 students in 2012). The -3.4% rate is a larger change than the national 1.7% decrease.

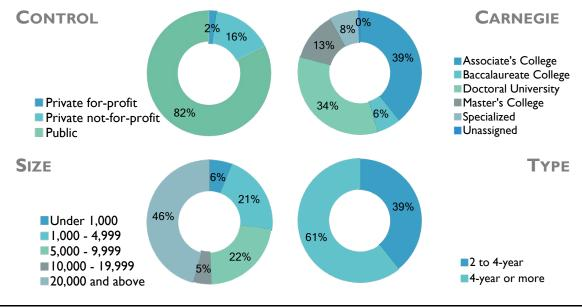
Overall and Distance Enrollment - 2015

		Tot	Total Undergraduate		Graduate		
			Any		Any		Any
	•	All Students	Distance	All Students	Distance	All Students	Distance
	Total	241,043	70,424	207,261	59,408	33,782	11,016
	Private for-profit	5,165	1,308	4,920	1,073	245	235
Control	Private not-for-profit	37,930	10,010	22,306	2,514	15,624	7,496
	Public	197,948	59,106	180,035	55,821	17,913	3,285
Туре	2 to 4-year	94,681	32,379	94,681	32,379	0	0
Турс	4-year or more	146,362	38,045	112,580	27,029	33,782	11,016
	Under 1,000	14,539	5,066	10,595	3,546	3,944	1,520
Instutional	1,000 - 4,999	50,694	12,035	42,126	10,646	8,568	1,389
Enrollment	5,000 - 9,999	54,257	19,117	46,953	13,219	7,304	5,898
Size	10,000 - 19,999	11,454	3,760	11,454	3,760	0	0
	20,000 and above	110,099	30,446	96,133	28,237	13,966	2,209
	Associate's College	94,424	32,437	94,424	32,437	0	0
	Baccalaureate College	15,362	2,001	13,293	1,933	2,069	68
Carnegie	Doctoral University	81,096	19,597	67,130	17,388	13,966	2,209
Carriegie	Master's College	30,737	7,674	24,344	5,833	6,393	1,841
	Specialized	18,314	8,529	7,119	1,633	11,195	6,896
	Unassigned	1,110	186	951	184	159	2

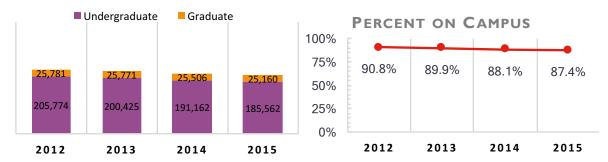
Distribution of State Institutions



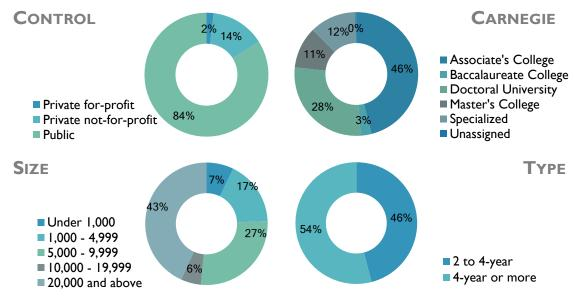
Distribution of Total Student Enrollment



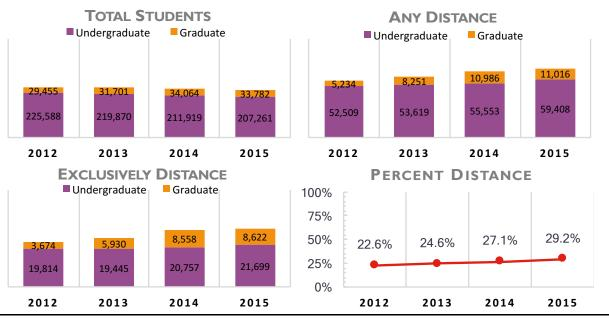
On-Campus Students



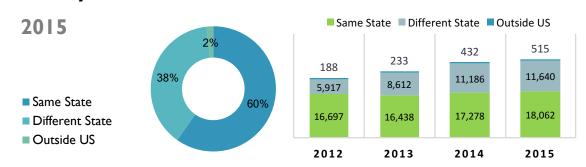
Distribution of Distance Student Enrollment



Enrollment Trends



Exclusively Distance Student Locations



Overall Enrollment in Oregon

Top 10 Institutions by Total Numbers of Students - 2015

Rank	Institution	Total	Undergrad	Graduate	Control
1	Oregon State University	29,576	24,612	4,964	Public
2	Portland Community College	29,003	29,003	0	Public
3	Portland State University	27,488	21,980	5,508	Public
4	University of Oregon	24,032	20,538	3,494	Public
5	Chemeketa Community College	11,454	11,454	0	Public
6	Mt Hood Community College	8,758	8,758	0	Public
7	Lane Community College	8,583	8,583	0	Public
8	Concordia University-Portland	7,182	1,182	6,000	Private not-for-profit
9	Clackamas Community College	6,407	6,407	0	Public
10	Southern Oregon University	6,088	5,421	667	Public

Top 10 Institutions by Enrollment Growth 2012-2015

		- /			
Rank	Institution	2012	2015	Change	Control
I	Concordia University-Portland	3,111	7,182	4,071	Private not-for-profit
2	Oregon State University	26,363	29,576	3,213	Public
3	Oregon Institute of Technology	3,991	4,777	786	Public
4	George Fox University	3,484	3,925	441	Private not-for-profit
5	Pacific University	3,417	3,810	393	Private not-for-profit
6	University of Portland	3,981	4,338	357	Private not-for-profit
7	American College of Healthcare Sciences	389	689	300	Private for-profit
8	University of Western States	589	839	250	Private not-for-profit
9	Oregon State University-Cascades Campus	798	1,016	218	Public
10	Southwestern Oregon Community College	2,122	2,338	216	Public

Distance Enrollment in Oregon

Top 10 Institutions by Distance Enrollment - 2015

Rank	Institution	Total	Undergrad	Graduate	Control
I	Portland Community College	10,849	10,849	0	Public
2	Oregon State University	10,148	8,987	1,161	Public
3	Portland State University	6,520	5,684	836	Public
4	Concordia University-Portland	5,938	447	5,491	Private not-for-profit
5	Chemeketa Community College	3,760	3,760	0	Public
6	Lane Community College	3,475	3,475	0	Public
7	University of Oregon	2,929	2,717	212	Public
8	Clackamas Community College	2,528	2,528	0	Public
9	Eastern Oregon University	2,175	1,943	232	Public
10	Mt Hood Community College	2,068	2,068	0	Public

Top 10 Institutions by Distance Enrollment Growth 2012-2015

Top to institutions by Distance Enrollment Growth 2012-2013						
Rank	Institution	2012	2015	Change	Control	
1	Concordia University-Portland	1,374	5,938	4,564	Private not-for-profit	
2	Oregon State University	6,351	10,148	3,797	Public	
3	Portland State University	3,904	6,520	2,616	Public	
4	University of Oregon	1,957	2,929	972	Public	
5	Klamath Community College	0	821	821	Public	
6	Western Oregon University	1,055	1,671	616	Public	
7	Clackamas Community College	2,030	2,528	498	Public	
8	Central Oregon Community College	789	1,236	447	Public	
9	American College of Healthcare Sciences	389	689	300	Private for-profit	
10	Oregon Institute of Technology	964	1,247	283	Public	