2009 State Teacher Policy Yearbook

Michigan

OVERALL GRADA



National Council on Teacher Quality

Acknowledgments

STATES

State education agencies remain our most important partners in this effort, and their extensive experience has helped to ensure the factual accuracy of the final product. Every state formally received a draft of the *Yearbook* in July 2009 for comment and correction; states also received a final draft of their reports a month prior to release. All states graciously reviewed and responded to our drafts. While states do not always agree with our recommendations, the willingness of most states to acknowledge the imperfections of their teacher policies is an important first step toward reform.

We also thank the many state pension boards that reviewed our drafts and responded to our inquiries.

FUNDERS

The primary funders for the 2009 Yearbook were:

- Bill and Melinda Gates Foundation
- Daniels Fund
- Fisher Family Foundation
- Gleason Family Foundation
- George Gund Foundation
- Houston Endowment
- The Joyce Foundation

The National Council on Teacher Quality does not accept any direct funding from the federal government.

STAFF

Sandi Jacobs, *Project Director* Sarah Brody, *Project Assistant*

Kelli M. Rosen, Lead Researcher

Trisha M. Madden, Stephanie T. Maltz and Tracey L. Myers-Preston, Researchers

Thank you to Bryan Gunning and the team at CPS Inc. for their design of the 2009 *Yearbook*. Thanks also to Colleen Hale at Summerhouse Studios for the original *Yearbook* design and to Jeff Hale for technical support.

Executive Summary

Welcome to the Michigan edition of the National Council on Teacher Quality's 2009 State Teacher Policy Yearbook. This analysis is our third annual look at state policies impacting the teaching profession. We hope that this report will help focus attention on areas where state policymakers can make changes that will have a positive impact on teacher quality and student achievement.

The 2009 Yearbook presents a comprehensive analysis of state teacher policies. Our evaluation is organized in five areas encompassing 33 goals. Broadly, these goals examine the impact of state policy on 1) delivering well-prepared teachers, 2) expanding the teaching pool, 3) identifying effective teachers, 4) retaining those deemed effective and 5) exiting those deemed ineffective.

Michigan at a Glance

Overall 2009 Yearbook Grade: D-

AREA GRADES:

Area 1 Delivering Well Prepared Teachers	D
Area 2 Expanding the Teaching Pool	F
Area 3 Identifying Effective Teachers	D-
Area 4 Retaining Effective Teachers	C-
Area 5 Exiting Ineffective Teachers	D

GOAL BREAKDOWN:

Fully meets	0
Nearly meets	3
Partially meets	7
Only meets a small part	8
O Does not meet	15

MAJOR POLICY STRENGTHS:

Requires induction for all new teachers

MAJOR POLICY WEAKNESSES:

- Awards tenure virtually automatically
- · Fails to make evidence of student learning the preponderant criterion in teacher evaluations
- · Lacks an efficient termination process for ineffective teachers
- · Allows middle school teachers to teach on a K-8 generalist license
- · Offers a disingenuous alternate route

How is Michigan Faring?

Area 1: D

Delivering Well Prepared Teachers

Michigan's policies supporting the delivery of well-prepared teachers are in need of improvement. The state does not require teacher candidates to pass a basic skills test prior to program admission. However, it is on the right track when it comes to ensuring that elementary teachers are provided with a broad liberal arts education. Elementary teacher preparation programs are required to address the science of reading, but they are not required to provide mathematics content specifically geared to the needs of elementary teachers. The state does not require elementary candidates to pass a test of the science of reading or a rigorous mathematics assessment. Michigan also does not sufficiently prepare middle school teachers to teach appropriate grade-level content, and it allows middle school teachers to teach on a generalist K-8 license. The state also does not ensure that special education teachers are adequately prepared to teach content-area subject matter. Michigan does not require new teachers to pass a pedagogy test to attain licensure. However, its efforts to hold preparation programs accountable for the quality of teachers they produce are commendable. Unfortunately, Michigan has not retained full authority over its program approval process, and the state lacks any policy that ensures efficient preparation of teacher candidates in terms of the professional coursework that may be required.

Area 2: F

Expanding the Pool of Teachers

Michigan does not currently provide a genuine alternate route into the teaching profession. The state's alternate route is not sufficiently selective and lacks flexibility for nontraditional candidates. In addition, Michigan does not offer streamlined preparation that meets the immediate needs of new teachers and limits the usage and providers of its alternate route. The state collects little objective data to hold alternate route programs accountable for the performance of the teachers they prepare. Finally, Michigan's policies targeting licensure reciprocity create unnecessary obstacles for out-of-state teachers.

Area 3: D-

Identifying Effective Teachers

Michigan's efforts to identify teacher effectiveness often fall short. The state only has two of the three necessary elements for the development of a student- and teacher-level longitudinal data system, and although Michigan requires classroom observations as part of teacher evaluations, it fails to require evidence of student learning through objective measures such as standardized test scores. Unfortunately, Michigan also fails to require multiple evaluations for new teachers or annual evaluations for nonprobationary teachers. In addition, the probationary period for new teachers in Michigan is a reasonable four years, but the state lacks any meaningful process to evaluate cumulative effectiveness in the classroom before tenure is awarded. Further, the state's licensure requirements are not based on evidence of teacher effectiveness, and it does not report any school-level data that can help support the equitable distribution of teacher talent.

Area 4: C-

Retaining Effective Teachers

Michigan requires that all new teachers receive mentoring. Michigan gives districts authority for how teachers are paid, and the state supports performance pay, but its other policies regarding teacher compensation need improvement. Michigan does not support retention bonuses, compensation for relevant prior work experience or differential pay for teachers working in high-needs schools or shortage subject areas. Commendably, Michigan's pension system for teachers is currently financially sustainable. However, the state only provides a defined benefit pension plan for teachers, and its pension policies are not portable, flexible or fair to all workers (e.g., teachers must have 10 years of service to vest). Further, retirement benefits are determined by a formula that is not neutral, meaning that pension wealth does not accumulate uniformly for each year a teacher works.

Area 5: D

Exiting Ineffective Teachers

Michigan issues renewable emergency licenses, allowing new teachers who have not passed licensing tests to remain in the classroom for more than one year. Although it requires an improvement plan for teachers receiving unsatisfactory evaluations, the state does not address whether subsequent negative evaluations would make a teacher eligible for dismissal. Regrettably, Michigan allows tenured teachers who are terminated for poor performance to appeal multiple times, and it fails to distinguish due process rights for teachers dismissed for ineffective performance from those facing license revocation for dereliction of duty or felony and/or morality violations.

About the 2009 Yearbook

The 2009 edition of the *State Teacher Policy Yearbook* is the National Council on Teacher Quality's third annual review of state laws, rules and regulations that govern the teaching profession. This year's report is a comprehensive analysis of the full range of each state's teacher policies, measured against a realistic blueprint for reform.

The release of the 2009 *Yearbook* comes at a particularly opportune time. Race to the Top, the \$4.5 billion federal discretionary grant competition, has put unprecedented focus on education reform in general, and teacher quality in particular. In many respects, the *Yearbook* provides a road map to the Race to the Top, addressing key policy areas such as teacher preparation, evaluation, alternative certification and compensation. Our analysis makes clear that states have a great deal of work to do in order to ensure that every child has an effective teacher.

The 2009 Yearbook revisits most of the goals from our first two editions, with a few new goals added for good measure. With ongoing feedback from state officials, practitioners, policy groups and other education organizations, as well as NCTQ's own nationally respected advisory group, we have continued to refine and develop our policy goals. Consequently, many of the goals and related indicators have changed from previous reviews. We therefore have not published comparisons with prior ratings, but look forward to tracking state progress in future editions.

Our goals meet NCTQ's five criteria for an effective reform framework:

- 1. They are supported by a strong rationale, grounded in the best research available.

 (A full list of the citations supporting each goal can be found at www.nctq.org/stpy.)
- 2. They offer practical, rather than pie-in-the-sky, solutions for improving teacher quality.
- 3. They take on the teaching profession's most pressing needs, including making the profession more responsive to the current labor market.
- 4. They are for the most part relatively cost neutral.
- 5. They respect the legitimate constraints that some states face so that the goals can work in all 50 states.

As is now our practice, in addition to a national summary report, we have customized the *Yearbook* so that each state has its own report, with its own analyses and data. Users can download any of our 51 state reports (including the District of Columbia) from our website at www.nctq.org/stpy. Since some national perspective is always helpful, each state report contains charts and graphs showing how the state performed compared to all other states. We also point to states that offer a "Best Practice" for other states to emulate.

We hope the *Yearbook* continues to serve as an important resource for state school chiefs, school boards, legislatures and the many advocates who press hard for reform. In turn, we maintain our commitment to listen and learn.

Sincerely,

Kate Walsh, President

Goals

AREA 1: DELIVERING WELL PREPARED TEACHERS	page
1-A: Admission into Preparation Programs	7
The state should require undergraduate teacher preparation programs to administer a basic skills test as a criterion for admission.	
1-B: Elementary Teacher Preparation	10
The state should ensure that its teacher preparation programs provide elementary teachers with a broad liberal arts education.	
1-C: Teacher Preparation in Reading Instruction	17
The state should ensure that new elementary teachers know the science of reading instruction.	
1-D: Teacher Preparation in Mathematics	21
The state should ensure that new elementary teachers have sufficient knowledge of mathematics content.	
1-E: Middle School Teacher Preparation	24
The state should ensure that middle school teachers are sufficiently prepared to teach appropriate grade-level content.	
1-F: Special Education Teacher Preparation	28
The state should ensure that special education teachers are prepared to teach content-area subject matter.	
1-G: Assessing Professional Knowledge	32
The state should use a licensing test to verify that all new teachers meet its professional standards.	32
1-H: Teacher Preparation Program Accountability	35
The state's approval process for teacher preparation programs should hold programs accountable for the quality of the teachers they produce.	
1-I: State Authority for Program Approval	38
The state should retain full authority over its process for approving teacher preparation programs.	
1-J: Balancing Professional Coursework	41
The state should ensure that teacher preparation programs provide an efficient and balanced program of study.	
AREA 2: EXPANDING THE POOL OF TEACHERS	
2-A: Alternate Route Eligibility	45
The state should require alternate route programs to exceed the admission requirements of traditional preparation programs while also being flexible to the needs of nontraditional candidates.	
2-B: Alternate Route Preparation	49
The state should ensure that its alternate routes provide streamlined preparation that is relevant to the immediate needs of new teachers.	
2-C: Alternate Route Usage and Providers	53
The state should provide an alternate route that is free from regulatory obstacles that inappropriately limit its usage and providers.	
2-D: Alternate Route Program Accountability	59
The state should ensure that its approval process for alternate route programs holds them accountable for the performance of their teachers.	
2-E: Licensure Reciprocity	62
The state should help to make teacher licenses fully portable among states, with appropriate safeguards.	

Goals

AREA 3: IDENTIFYING EFFECTIVE TEACHERS	page
3-A: State Data Systems	67
The state should develop a data system that contributes some of the evidence needed to assess teacher effectiveness.	
3-B: Evaluation of Effectiveness	70
The state should require instructional effectiveness to be the preponderant criterion of any teacher evaluation.	
3-C: Frequency of Evaluations	74
The state should require annual evaluations of all teachers and multiple evaluations of all new teachers.	
3-D:Tenure	78
The state should require that tenure decisions be meaningful.	70
3-E: Licensure Advancement	81
The state should ensure that licensure advancement is based on evidence of effectiveness.	01
	O.F.
3-F: Equitable Distribution The state should contribute to the equitable distribution of teacher talent among schools in its districts by means of	85
good reporting.	
AREA 4: RETAINING EFFECTIVE TEACHERS	
4-A: Induction	89
The state should require effective induction for all new teachers, with special emphasis on teachers in high-needs schools.	
4-B: Pay Scales	92
The state should give local districts full authority for pay scales, eliminating potential barriers such as state salary	
schedules and other regulations that control how districts pay teachers.	
4-C: Retention Pay	96
The state should support retention pay, such as significant boosts in salary after tenure is awarded, for effective teachers.	
4-D: Compensation for Prior Work Experience	98
The state should encourage districts to provide compensation for related prior subject-area work experience.	
4-E: Differential Pay	101
The state should support differential pay for effective teaching in shortage and high-needs areas.	
4-F: Performance Pay	104
The state should support performance pay, but in a manner that recognizes its infancy, appropriate uses and limitations.	
4-G: Pension Sustainability	107
The state should ensure that excessive resources are not committed to funding teachers' pension systems.	
4-H: Pension Flexibility	114
The state should ensure that pension systems are portable, flexible and fair to all teachers.	
4-I: Pension Neutrality	122
The state should ensure that pension systems are neutral, uniformly increasing pension wealth with each additional	
year of work.	
ADEA E. EVITING INTERFECTIVE TEACHEDS	
AREA 5: EXITING INEFFECTIVE TEACHERS 5-A: Licensure Loopholes	125
The state should close loopholes that allow teachers who have not met licensure requirements to continue teaching.	123
	120
5-B: Unsatisfactory Evaluations The state about distinct the consequences for teachers with unsatisfactory evaluations including specificing that	128
The state should articulate consequences for teachers with unsatisfactory evaluations, including specifying that teachers with multiple unsatisfactory evaluations are eligible for dismissal.	
5-C: Dismissal for Poor Performance The state should ensure that the process for terminating ineffective teachers is expedient and fair to all parties.	131
The state should ensure that the process for terminating ineffective teachers is expedient and fair to all parties.	
APPENDIX	135

Goal A – Admission into Preparation Programs

The state should require undergraduate teacher preparation programs to administer a basic skills test as a criterion for admission.

Goal Components

(The factors considered in determining the states' rating for the goal.)

1. The state should require teacher candidates to pass a basic skills test that assesses reading, writing and mathematics as a criterion for admission to teacher preparation programs. All preparation programs in a state should use a common test to facilitate program comparison. The state, not teacher preparation programs, should set the score needed to pass this test. Programs should have the option of exempting from this test candidates who submit comparable SAT/ACT scores at a level set by the state.

Rationale

- See appendix for detailed rationale.
- The most appropriate time for assessing basic skills is at program entry.
- Screening candidates at program entry protects the public's investment.

SUPPORTING RESEARCH

 Research citations to support this goal are available at www.nctq.org/stpy/citations.

Figure 1 How States are Faring in Admission Requirements **Best Practice States** States Meet Goal Connecticut, Louisiana, Mississippi, North Carolina, South Carolina, Tennessee West Virginia States Nearly Meet Goal Arkansas, Illinois, Missouri, Nebraska, Texas Washington, Wisconsin State Partly Meets Goal lowa States Meet a Small Part of Goal California, Florida, Kentucky, Oklahoma, Virginia 31 States Do Not Meet Goal Alabama, Alaska, Arizona, Colorado Delaware, District of Columbia, Georgia Hawaii, Idaho, Indiana, Kansas, Maine, Maryland, Massachusetts, MICHIGAN, Minnesota, Montana, Nevada, New Hampshire, New Jersey, New Mexico, New York, North Dakota, Ohio, Oregon, Pennsylvania, Rhode Island, South Dakota, Utah, Vermont, Wyoming

Area 1: Goal A Michigan Analysis



State Does Not Meet Goal

ANALYSIS

Michigan does not require aspiring teachers to pass a basic skills test as a criterion for admission to teacher education programs, instead delaying the requirement until teacher candidates are ready to begin student teaching.

SUPPORTING RESEARCH

State Board of Education Teacher Certification Code R 390.1122 http://www.michigan.gov/documents/ AdministrativeRules_4_09_61718_7.pdf

RECOMMENDATION

Michigan does not meet this goal. The state should consider requiring that its approved teacher preparation programs only accept applicants who have first passed a basic skills test or demonstrated equivalent performance on a college entrance exam. Furthermore, the test, the minimum passing score and the equivalent college entrance exam score should be determined by the state.

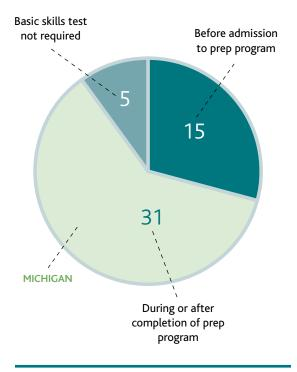
MICHIGAN RESPONSE TO ANALYSIS

Michigan recognized the factual accuracy of our analysis.



number of states--Connecticut, Louisiana, Mississippi, North Carolina, South Carolina, Tennessee and West Virginia -- require candidates to pass a basic skills test as a condition of admission to a teacher preparation program. These states set a minimum passing score for the test and also eliminate unnecessary testing by allowing candidates to opt out of the basic skills test by demonstrating a sufficiently high score on the SAT or ACT.

Figure 2 When do states test teacher candidates' basic skills?



- Figure 3 1 California requires teacher candidates to take, but not pass, a basic skills test prior to admission.
- 2 Programs in Florida may accept up to 10 percent of an entering class who have not passed a basic skills test.
- ${\bf 3}$ Programs in Virginia may accept candidates who have not met the required passing score.

		,	1
Figure 3		Duning or after completion	Basic skills test not required
When do states test	.0	holet	/mb _a _
teacher candidates'	ion t	1,00,4	, not
basic skills?	fmiss am	afte 28rar	, test
	orogi Drog	1080	/ skillis
	Berbon 2	of pre	Sasic /
Alabama			
Alaska			
Arizona			
Arkansas			
California ¹			
Colorado			
Connecticut			
Delaware			
District of Columbia Florida ²			
Florida			
Georgia Hawaii			
Idaho			
Illinois			
Indiana	Before admission to		
lowa			
Kansas			
Kentucky			
Louisiana			
Maine			
Maryland			
Massachusetts			
MICHIGAN			
Minnesota			
Mississippi Missouri			
Montana			
Nebraska			
Nevada			
New Hampshire			
New Jersey	-		
New Mexico			
New York			
North Carolina			
North Dakota			
Ohio			
Oklahoma			
Oregon			
Pennsylvania			
Rhode Island South Carolina			
South Carolina South Dakota			
Tennessee			
Texas			
Utah			
Vermont			
Virginia ³			
Washington			
West Virginia			
Wisconsin			
Wyoming			
	15	31	5

Goal B – Elementary Teacher Preparation

The state should ensure that its teacher preparation programs provide elementary teachers with a broad liberal arts education.

Figure 4 How States are Faring in the Preparation of **Elementary Teachers Best Practice States** States Meet Goal States Nearly Meet Goal California, Massachusetts, MICHIGAN, New Hampshire, Oregon, Texas Washington 12 States Partly Meet Goal Arizona, Colorado, Florida, Georgia Illinois, Kansas, Louisiana, New Mexico, New York, Oklahoma, Tennessee, Virginia 17 States Meet a Small Part of Goal Alabama, Arkansas, Connecticut, Indiana Iowa, Minnesota, Mississippi, Missouri Nebraska, New Jersey, North Carolina North Dakota, Pennsylvania, Utah Vermont, West Virginia, Wisconsin 15 States Do Not Meet Goal Alaska, Delaware, District of Columbia Hawaii, Idaho, Kentucky, Maine, Maryland Montana, Nevada, Ohio, Rhode Island South Carolina, South Dakota, Wyoming

Goal Components

(The factors considered in determining the states' rating for the goal.)

- 1. The state should require that its approved teacher preparation programs deliver a comprehensive program of study in broad liberal arts coursework. An adequate curriculum is likely to require approximately 36 credit hours to ensure appropriate depth in the core subject areas of English, science, social studies and fine arts. (Mathematics preparation for elementary teachers is discussed in Goal 1-D.) An appropriate elementary teacher preparation program should be something like:
 - three credit hours (or standards to justify) of a survey of American literature;
 - three credit hours (or standards to justify) of the technical aspects of good writing and grammar;
 - three credit hours (or standards to justify) of a survey of children's literature;
 - six credit hours (or standards to justify) of general science, covering basic topics in earth science, biology, physics, and chemistry;
 - six credit hours (or standards to justify)
 of a survey of U.S. history and/or U.S.
 government;
 - six credit hours (or standards to justify) of a survey of world history, including ancient history;
 - three credit hours (or standards to justify) of world cultures and religion, including geography;
 - three credit hours (or standards to justify) of a survey of music appreciation; and
 - three credit hours (or standards to justify) of a survey of art history.

Goal Components cont.

- The state should require elementary teacher candidates to complete a content specialization in an academic subject area. In addition to enhancing content knowledge, this requirement also ensures that prospective teachers have taken higher level academic coursework.
- 3. Arts and sciences faculty, rather than education faculty, should teach liberal arts coursework to teacher candidates.
- 4. The state should allow elementary teacher candidates to test out of specific coursework requirements, provided the test that is limited to a single particular subject area.

Rationale

- See appendix for detailed rationale.
- Elementary teachers need liberal arts coursework that is relevant to the PK through 6 classroom.
- An academic concentration enhances content knowledge and ensures that prospective elementary teachers take higher level academic coursework.
- Standards-based programs can work when verified by testing.
- Mere alignment with student learning standards is not sufficient.
- Subject-area coursework should be taught by arts and sciences faculty.
- Teacher candidates need to be able to "test out" of coursework requirements.

SUPPORTING RESEARCH

 Research citations to support this goal are available at www.nctq.org/stpy/citations.

Area 1: Goal B Michigan Analysis



State Nearly Meets Goal

ANALYSIS

Michigan relies on its coursework, standards and testing requirements for teacher preparation programs as the basis for articulating the subject-matter knowledge that elementary teacher candidates must have across all areas.

All teacher candidates in Michigan must complete an approved program of general or liberal education, including English, literature, humanities, social sciences, natural or physical sciences, and the arts. These are sensible requirements, but they are too ambiguous to guarantee that the courses used to meet them will be relevant to the topics taught in the PK-6 classroom. Elementary teacher candidates in Michigan are also required to complete one of the following sets of coursework: a major of not less than 30 semester hours or a group major of 36 semester hours along with a planned program minor of 20 semester hours in "other substantive fields deemed appropriate to elementary education," or three minors of not less than 20 semester hours each with two being in substantive fields that may include a group minor of 24 semester hours and the third being a minor of 20 semester hours or a group minor of 24 semester hours in a content area appropriate to elementary education. There appears to be no guarantee that arts and sciences faculty will teach liberal arts classes to teacher candidates or that a test-out option is available for candidates who may already have a strong background in one or more content areas.

The state also articulates new teaching standards that its approved teacher preparation programs must use to frame instruction in elementary content. They include detailed descriptions of the knowledge teachers must have in important areas such as life, earth and space science; history, geography, political science and economics; and visual and performing arts. Although these standards are better than those found in most states, they could benefit from additional specificity to ensure that teachers have acquired the basic knowledge in areas such as British literature and art history.

Michigan also requires that teacher preparation programs prepare elementary teacher candidates to teach to the state's elementary student standards. While an important expectation for the state to articulate, it is quite hard to monitor or enforce, absent a licensing test that 1) is directly aligned to state student learning standards; and 2) reports teacher performance in each subject area, so that teachers cannot fail a subject area or two and still pass the test.

Finally, all new elementary teachers in Michigan must pass a general subject-matter test, the Michigan Test for Teacher Certification (MTTC). Objectives for the test require sensible fields of study including U.S. history and geography; life, physical and earth sciences; and art and music. However, they do not make specific mention of important subject areas such as world history and British and American literature. Also, while this policy puts the state in technical compliance with NCLB, it does not report teacher performance in each subject area, such as language arts, science, social studies and the arts. Therefore, it may be possible to pass the test and still fail some subject areas.

SUPPORTING RESEARCH

SOAHR Administrative Code Teacher Certification Code R 390.1122; R 390.1123; R 390.1126

www.mi.gov/documents/mde/Elementary_Standards_ JAN2008_231066_7.pdf

http://www.mttc.nesinc.com/

RECOMMENDATION

Michigan nearly meets this goal. Although the state is commended for its efforts to provide elementary teacher candidates with a broad liberal arts education, Michigan should consider additional specificity regarding its standards and structure its licensing test so that it reports passing scores. It should also take steps to guarantee that arts and sciences faculty teach this coursework, and that teacher candidates are allowed to test out of core coursework requirements so that qualified candidates may pursue other course selections and are not forced to retake survey courses they may have already had in high school.

MICHIGAN RESPONSE TO ANALYSIS

Michigan was helpful in providing NCTQ with facts that enhanced our analysis. The state added that its new standards are more rigorous and that all institutions must submit revised elementary programs for review and approval by 2011. A new elementary test is also being developed based on these new standards.



Although no state meets this goal, two have articulated noteworthy policies. Massachusetts's testing requirements, which are based on the state's curriculum, ensure that elementary teachers are provided with a broad liberal arts education. Texas articulates detailed standards in which preparation programs must frame instruction for elementary teachers. Both states also require that arts and sciences faculty teach liberal arts courses to teacher candidates. Neither state requires separate passing scores for each subject area on general curriculum tests, but both utilize licensing assessments based on their own standards.

Figure 5
What subjects does **Michigan** expect elementary teachers to know?



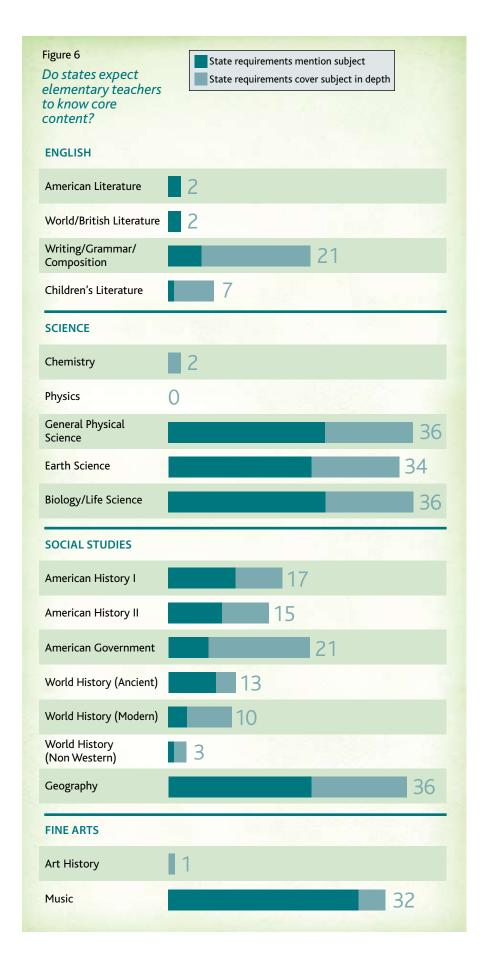
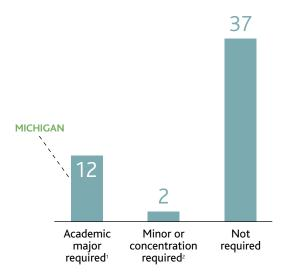


Figure 7

Do states expect elementary teachers to complete an academic concentration?



- 1 California, Colorado, Connecticut, Iowa³, Massachusetts, Michigan⁴, New Jersey, New Mexico, Tennessee, Texas, Vermont, Virginia.
- 2 Mississippi, New Hampshire. Mississippi requires two content concentrations.
- 3 Although lowa requires a subject-area major, it consists mostly of education courses.
- 4 Michigan also allows a group major with a minor, or three minors.

Goal C – Teacher Preparation in Reading Instruction

The state should ensure that new elementary teachers know the science of reading instruction.

Goal Components

(The factors considered in determining the states' rating for the goal.)

- To ensure that teacher preparation programs adequately prepare candidates in the science of reading, the state should require that these programs train teachers in the five instructional components shown by scientifically based reading research to be essential to teaching children to read.
- 2. The most flexible and effective way of achieving this crucial goal is by requiring that new teachers pass a rigorous test of reading instruction in order to attain licensure. Most current tests of pedagogy and reading instruction allow teachers to pass without knowing the science of reading instruction. If a state elects to test knowledge of reading instruction on a general test of pedagogy or elementary content, it should require that the testing company report a subscore clearly revealing the candidates' knowledge in the science of reading. Elementary teachers who do not possess the minimum knowledge needed should not be eligible for a teaching license.

Rationale

- ▶ See appendix for detailed rationale.
- Reading science has identified five components of effective instruction.
- Most current reading tests do not offer assurance that teachers know the science of reading.

SUPPORTING RESEARCH

 Research citations to support this goal are available at www.nctq.org/stpy/citations.

Figure 8 How States are Faring in Preparing Teachers to Teach Reading 3 **Best Practice States** Connecticut, Massachusetts, Virginia States Meet Goal Oklahoma, Tennessee States Nearly Meet Goal California, Florida, Georgia, Idaho, Oregon, 14 States Partly Meet Goal Alabama, Arkansas, Colorado, Louisiana, Maryland, MICHIGAN, Minnesota, Mississippi, Missouri, Ohio, Pennsylvania, Vermont, Washington, West Virginia States Meet a Small Part of Goal Arizona, New York () **24** States Do Not Meet Goal Alaska, Delaware, District of Columbia, Hawaii, Illinois, Indiana, Iowa, Kansas, Kentucky, Maine, Montana, Nebraska, Nevada, New Hampshire, New Jersey, New Mexico, North Carolina, North Dakota, Rhode Island, South Carolina, South Dakota, Utah, Wisconsin, Wyoming

Area 1: Goal C Michigan Analysis



State Partly Meets Goal

ANALYSIS

In its coursework requirements for teacher preparation programs, Michigan requires all programs to address the science of reading. Elementary teacher candidates must take six credit hours in reading; secondary teachers are required to take three credit hours. Programs must provide training in the five instructional components of scientifically based reading instruction: phonemic awareness, phonics, fluency, vocabulary and comprehension.

However, Michigan does not require teacher candidates to pass a reading assessment prior to certification or at any point thereafter to verify that they have been effectively trained in the science of reading instruction.

SUPPORTING RESEARCH

Teacher Certification Code R 390.1126, -27 Revised School Code 1976 PA 451, Section 1531(4) http://www.michigan.gov/mde/0,1607,7-140-6530_5683_6368-146967--,00.html

RECOMMENDATION

Michigan meets this goal in part. Although the state is commended for requiring teacher preparation programs to address the science of reading, Michigan should also utilize a rigorous assessment tool to ensure that its elementary teacher candidates are adequately prepared before entering the classroom. The state's assessment should clearly test knowledge and skills related to the science of reading, similar to the assessment adopted by Massachusetts, and if it is combined with an assessment that also tests general pedagogy or elementary content, it should report a subscore for the science of reading specifically. Elementary teachers who do not possess the minimum knowledge in this area should not be eligible for licensure.

MICHIGAN RESPONSE TO ANALYSIS

Michigan recognized the factual accuracy of our analysis.

Figure 9				/		
Do states ensure		PREPAR <i>A</i> REQUIRE			TEST REQUIRE	
know the science of	Fully address	Partially address	Do not address] \(\tag{4\rho}\top\inj\tag{4\rho}\tag{6\rho}\tag{4\rho}	Inadequate tex	No reading test
know the science of	Scie	Science A	Scie	Tate	/aţe	ling t
reading?	1/2/20 1/2/20 1/2/20	rtiali ding	Join S ding	0,00	769p	, read
	7.69	\ \ \ \ \ \ \ \ \ \ \ \ \ \ \ \ \ \ \	7 2 %	4 d	/ <i>eu</i> ,	/ %
Alabama						
Alaska						
Arizona						
Arkansas						
California		Ц				
Colorado						
Connecticut						
Delaware						
District of Columbia						
Florida						
Georgia						
Hawaii						
Idaho Illinois						
Indiana						
lowa						
Kansas						
Kentucky Louisiana						
Maine						
Maryland						
Massachusetts						
MICHIGAN						
Minnesota						
Mississippi						
Missouri						
Montana	_					
Nebraska	Н					
Nevada	П					
New Hampshire			_		- H	
New Jersey	П	Ä				
New Mexico						
New York		- i				
North Carolina						
North Dakota						
Ohio						
Oklahoma						
Oregon						
Pennsylvania						
Rhode Island						
South Carolina						
South Dakota						
Tennessee						
Texas						
Utah						
Vermont						
Virginia						
Washington						
West Virginia						
Wisconsin						
Wyoming						
	25	1	25	5	10	36



Connecticut, Massachusetts and Virginia presently require preparation programs for elementary teacher candidates to address the science of reading. All three states also require candidates to pass comprehensive assessments that specifically test the five elements of instruction: phonemic awareness, phonics, fluency, vocabulary and comprehension.

Figure 10

Do states require preparation for elementary teachers in the science of reading?

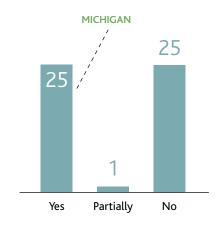
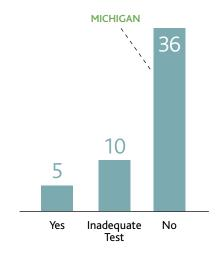


Figure 11
Do states measure new teachers' knowledge of the science of reading?



Goal D – Teacher Preparation in Mathematics

The state should ensure that new elementary teachers have sufficient knowledge of mathematics content.

Goal Components

(The factors considered in determining the states' rating for the goal.)

- The state should require teacher preparation programs to deliver mathematics content of appropriate breadth and depth to elementary teacher candidates. This content should be specific to the needs of the elementary teacher (i.e., foundations, algebra and geometry, with some statistics).
- 2. The state should require elementary teacher candidates to pass a rigorous test of mathematics content in order to attain licensure. Such test can also be used to test out of content requirements. Elementary teachers who do not possess the minimum knowledge needed should not be eligible for a teaching license.

Rationale

- See appendix for detailed rationale.
- Required math coursework should be tailored in both design and delivery to the unique needs of the elementary teacher.
- Most state tests offer no assurance that teachers are prepared to teach mathematics.

SUPPORTING RESEARCH

 Research citations to support this goal are available at www.nctq.org/stpy/citations.

Figure 12 How States are Faring in Preparing Teachers to Teach Math **Best Practice State** Massachusetts States Meet Goal States Nearly Meet Goal States Partly Meet Goal California, Florida, New Mexico 33 States Meet a Small Part of Goal Alabama, Alaska, Arizona, Delaware, District of Columbia, Georgia, Hawaii, Idaho, Illinois, Indiana, Kansas, Kentucky, MICHIGAN, Minnesota, Mississippi, Missouri, Montana, New Hampshire, New York, North Dakota, Oklahoma, Oregon, Pennsylvania, Rhode Island, South Carolina, South Dakota, Tennessee, Texas, Utah, Vermont, Virginia, Washington, Wyoming 14 States Do Not Meet Goal Arkansas, Colorado, Connecticut, Iowa, Louisiana, Maine, Maryland, Nebraska, Nevada, New Jersey, North Carolina, Ohio, West Virginia, Wisconsin

Area 1: Goal D Michigan Analysis



State Meets a Small Part of Goal

ANALYSIS

Michigan relies on both coursework and its subjectmatter testing requirements as the basis for articulating its requirements for the mathematics content knowledge of elementary teacher candidates.

All teacher candidates in Michigan must complete an approved program of general or liberal education that includes mathematics. However, the state specifies neither the requisite content of these classes nor that they must meet the needs of elementary teachers.

The state also requires that teacher preparation programs prepare elementary teacher candidates to teach to the state's elementary student curriculum. As discussed in Goal 1-B, this requirement is difficult for a state to monitor or enforce.

Finally, Michigan requires that all new elementary teachers pass a general subject-matter test, the Michigan Test for Teacher Certification (MTTC). The test's standards appropriately address content in mathematics foundations, but although they outline areas such as algebra, geometry and data analysis, the standards are not specifically geared to meet the needs of elementary teachers. In addition, Michigan posts only a limited number of sample items, and a review of this material calls the rigor of its test into question; the test items representing elementary school content assess understanding at too superficial a level. Further, the state's test lacks a specific passing score for mathematics: it may be possible to fail the mathematics portion and still pass the test.

SUPPORTING RESEARCH

SOAHR Administrative Code, Teacher Certification Code, R 390.1122 and R 390.1123

http://www.mttc.nesinc.com/

RECOMMENDATION

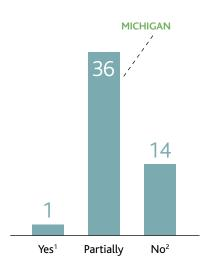
Michigan meets only a small part of this goal. Although the state's subject-matter test standards require some knowledge of algebra, geometry and data analysis, Michigan should require teacher preparation programs to provide mathematics content that is specifically geared to the needs of elementary teachers. This includes coursework in foundations, algebra and geometry, with some statistics. Michigan should also test requisite mathematics content with a rigorous assessment tool that provides a passing score in mathematics. Such test could also be used to allow candidates to test out of coursework requirements. Teacher candidates who lack minimum mathematics knowledge should not be eligible for licensure.

MICHIGAN RESPONSE TO ANALYSIS

Michigan recognized the factual accuracy of our analysis.

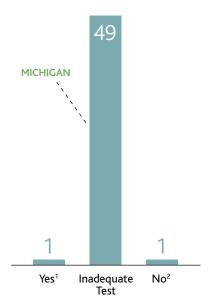
Figure 13

Do states require appropriate mathematics preparation for elementary teachers?



- 1 Massachusetts
- 2 Arkansas, Colorado, Connecticut, Iowa, Louisiana, Maine, Maryland, Nebraska, Nevada, New Jersey, North Carolina, Ohio, West Virginia, Wisconsin

Figure 14
Do states measure new elementary teachers' knowledge of math?



- 1 Massachusetts
- 2 Montana



Massachusetts ensures that its elementary teachers have sufficient knowledge of mathematics content. As part of its general curriculum test, the state utilizes a separately scored mathematics subtest that covers topics specifically geared to the needs of elementary teachers.

Goal E – Middle School Teacher Preparation

The state should ensure that middle school teachers are sufficiently prepared to teach appropriate grade-level content.

Figure 15

How States are Faring in Preparing Middle School Teachers



- 1 Best Practice State Georgia
- 5 States Meet Goal Connecticut, Kentucky, Louisiana, Mississippi, New Jersey
- States Nearly Meet Goal Alabama, Arkansas, District of Columbia, Florida, Indiana, Kansas, New York, Ohio, Pennsylvania, South Carolina, Tennessee, Virginia
- 14 States Partly Meet Goal
 Delaware, Hawaii, Iowa, Maryland,
 Massachusetts, Missouri, Nebraska,
 North Carolina, Rhode Island,
 South Dakota, Texas, Vermont,
 West Virginia, Wyoming
- 9 States Meet a Small Part of Goal Arizona, MICHIGAN, Montana, Nevada, New Hampshire, New Mexico, North Dakota, Oklahoma, Utah
- O 10 States Do Not Meet Goal Alaska, California, Colorado, Idaho, Illinois, Maine, Minnesota, Oregon, Washington, Wisconsin

Goal Components

(The factors considered in determining the states' rating for the goal.)

- 1. The state should encourage middle school candidates who intend to teach multiple subjects to earn two minors in two core academic areas rather than a single major. Middle school candidates intending to teach a single subject area should earn a major in that area.
- The state should not permit middle school teachers to teach on a generalist license, which does not differentiate between the preparation of middle school teachers and that of elementary teachers.
- 3. The state should require that new middle school teachers pass a test in every core academic area they intend to teach.

Rationale

- See appendix for detailed rationale.
- States must differentiate middle school teacher preparation from that of elementary teachers.
- Approved programs should prepare middle school teacher candidates to be qualified to teach two subject areas.

SUPPORTING RESEARCH

 Research citations to support this goal are available at www.nctq.org/stpy/citations.

Area 1: Goal E Michigan Analysis



State Meets a Small Part of Goal

ANALYSIS

Michigan allows middle school teachers to teach on a generalist K-8 license. Candidates are required to complete a major of not less than 30 semester hours or a group major of 36 semester hours, plus a "planned program" of 20 semester hours in "other fields deemed appropriate to elementary education." The state also allows teachers with secondary certificates to teach single subjects in middle school. Candidates must also complete a major of not less than 30 semester hours or a group major of 36 semester hours, plus a minor of 20 semester hours or a group minor of 24 semester hours.

All new middle school teachers in Michigan must also pass a subject-matter test, the Michigan Test for Teacher Certification (MTTC). Although secondary teacher candidates must pass a subject-specific test, those teaching middle grades on a generalist license need only pass the general subject-matter test for elementary education. Therefore, there is no assurance that these middle school teachers will have sufficient knowledge in each subject they teach.

SUPPORTING RESEARCH

SOAHR Administrative Code Teacher Certification Code R 390.1122, -26, -27

http://www.mttc.nesinc.com/MI_viewFW_opener.asp

RECOMMENDATION

Michigan meets only a small part of this goal. The state should not allow middle school teachers to teach on a generalist license that does not differentiate between the preparation of middle school teachers and that of elementary teachers. These teachers are less likely to be adequately prepared in core academic areas because they are not required to complete secondary preparation requirements or pass a subject-matter test in each subject they teach. Adopting middle school teacher preparation policies, however, will help ensure that students

in grades 7 and 8 have teachers who are more deeply prepared in content than elementary generalist teachers.

The state should also encourage middle school teachers who plan to teach multiple subjects to earn two minors in two core academic areas, rather than a single major. However, the state should retain its requirement for a subject-area major for middle school candidates who intend to teach a single subject.

Finally, Michigan should require subject-matter testing for all middle school teacher candidates in every core academic area they intend to teach, as a condition of initial licensure.

MICHIGAN RESPONSE TO ANALYSIS

Michigan asserted that NCTQ's analysis does not include necessary details about the state's certification process. Older certificates allowed elementary teachers to teach all subjects in grades K-8; however, these certificates were no longer issued after September 1, 1988. "Elementary certificates issued after that date authorize teachers to teach all subjects in grades K-5, all subjects in a self-contained classroom in grades K-8, or in subject-area endorsements in grades 6-8." The state added that in accordance with NCLB, all teachers are required to demonstrate competence as a highly qualified teacher in core content in grades 6-12.

LAST WORD

Allowing elementary teachers to teach all subjects in self-contained classrooms in grades K-8 is the equivalent of a generalist license. If a license demonstrates that a teacher has a requisite set of knowledge and skills, it is highly problematic that teachers of grades 7 and 8 may teach on the same license as a kindergarten or 1st grade teacher.



Georgia ensures that all middle school teachers are sufficiently prepared to teach middle school-level content. It requires teachers to earn two minors and pass the state's own single-subject content test. Other notables include Louisiana, Mississippi and New Jersey. These states require either two minors or a major for those teaching one content area, as well as a passing score on a single-subject content test.

Figure 16 Do states allow middle school teachers to teach on a K-8 generalist license? Š S Alabama П Alaska Arizona П П Arkansas California Colorado Connecticut Delaware District of Columbia Florida Georgia Hawaii Idaho Illinois² Indiana lowa Kansas Kentucky Louisiana П Maine Maryland П Massachusetts **MICHIGAN** Minnesota¹ Mississippi П Missouri Montana Nebraska¹ Nevada New Hampshire New Jersey New Mexico New York North Carolina North Dakota П Ohio П Oklahoma³ Oregon Pennsylvania Rhode Island¹ South Carolina П South Dakota Tennessee Texas Utah³ П Vermont Virginia П Washington West Virginia Wisconsin Wyoming 16 5 30

Figure 16

¹ May teach grades 7 and 8 on generalist license if in self-contained classroom

² Generalist license is K-9

³ With the exception of mathematics

Figure 17		/	/		/	/ *
What academic				/		No requiement of content
preparation do states		Major or two mir.	\$ /	/ /	1 Loose requirem	25 / 25
• •	Major or more			Less than a majo.		nent lor
require for a middle school	,000	the state of	Two minors	797	quire	"ilien
endorsement or license?	.0,0	0,0) mir.	l tha	\ Se re	70,00
	Z/O	\ \x\\ \\\\\\\\\\\\\\\\\\\\\\\\\\\\\\\	N. Y.	, ses	007	≥ E
Alabama						
Alaska						
Arizona						
Arkansas						
California						
Colorado						
Connecticut						
Delaware						
District of Columbia						
Florida						
Georgia						
Hawaii						
Idaho						
Illinois						
Indiana						
lowa						
Kansas						
Kentucky ¹						
Louisiana						
Maine						
Maryland Massachusetts ¹			-			
MICHIGAN						
Minnesota						
Mississippi						
Missouri	П					
Montana						
Nebraska ¹		П				
Nevada			$\overline{}$		- i	
New Hampshire			П		П	
New Jersey			- i		- i	- i
New Mexico						
New York						
North Carolina						
North Dakota						
Ohio						
Oklahoma						
Oregon						
Pennsylvania						
Rhode Island						
South Carolina						
South Dakota						
Tennessee						
Texas						
Utah						
Vermont						
Virginia						
Washington						
West Virginia ² Wisconsin						
Wyoming						
wyoning						
	14	2	9	7	5	14

Figure 17 1 State does not explicitly require two minors, but has equivalent requirements.

² West Virginia elementary candidates need only one minor to teach middle grades.

Goal F — Special Education Teacher Preparation

The state should ensure that special education teachers are prepared to teach content-area subject matter.

Figure 18 How States are Faring in Preparing Special Education Teachers **Best Practice States** States Meet Goal States Nearly Meet Goal 12 States Partly Meet Goal Arkansas, California, Idaho, Illinois, Iowa, Kansas, Louisiana, Massachusetts, New Mexico, New York, North Dakota, Oregon 10 States Meet a Small Part of Goal Alabama, Georgia, Nebraska, New Jersey, Rhode Island, South Dakota, Utah, Virginia, West Virginia, Wisconsin 29 States Do Not Meet Goal Alaska, Arizona, Colorado, Connecticut, Delaware, District of Columbia, Florida, Hawaii, Indiana, Kentucky, Maine, Maryland, MICHIGAN, Minnesota, Mississippi, Missouri, Montana, Nevada, New Hampshire, North Carolina, Ohio, Oklahoma, Pennsylvania, South Carolina, Tennessee, Texas, Vermont, Washington, Wyoming

Goal Components

(The factors considered in determining the states' rating for the goal.)

- The state should require that teacher preparation programs provide a broad liberal arts program of study to elementary special education candidates. All elementary special education candidates should have preparation in the content areas of math, science, English, social studies and fine arts and should be required to pass a subject-matter test for licensure.
- 2. The state should require that teacher preparation programs graduate secondary special education teacher candidates who are "highly qualified" in at least two subjects. The most efficient route for these candidates to become adequately prepared to teach multiple subjects may be to earn the equivalent of two subject-area minors and pass tests in those areas.
- The state should customize a "HOUSSE" route for new secondary special education teachers to help them achieve highly qualified status in all the subjects they teach.

Rationale

- See appendix for detailed rationale.
- All teachers, including special education teachers, teach content and therefore need relevant coursework.
- HQT requirements place unique challenges on secondary special education teachers.
- Secondary special education teachers need to graduate highly qualified in two subject areas.
- A customized HOUSSE route is needed to meet the needs of new special education teachers to earn highly qualified status.

SUPPORTING RESEARCH

► Research citations to support this goal are available at www.nctq.org/stpy/citations.

Area 1: Goal F Michigan Analysis



State Does Not Meet Goal

ANALYSIS

Michigan's requirements do not ensure that special education teachers are prepared to teach contentarea subject matter.

Teacher preparation programs in Michigan are not required to provide a broad liberal arts program to teacher candidates for elementary special education. The state does not require these candidates to receive any preparation in elementary subject areas. In addition, Michigan requires that elementary special education teachers pass only the state's specialty tests that pertain to special education and not the general subject-area test taken by other elementary candidates.

Michigan also does not ensure that teacher candidates for secondary special education are "highly qualified" in at least two subject areas. In fact, candidates are not even required to complete a subjectmatter major or pass a subject-matter test. The state additionally does not require dual certification (in which special education teachers must attain licensure in both special education and a specific subject area), so there is no assurance that secondary special education teachers have sufficient preparation in any of the content they may need to teach.

Finally, Michigan does not have a unique HOUSSE route for new secondary special education teachers. The state has not yet phased out the use of its HOUSSE route for certain veteran teachers and allows all special education teachers to use its HOUSSE route to gain highly qualified status in multiple subjects.

SUPPORTING RESEARCH

Michigan Administrative Code R340.1782 http://www.mttc.nesinc.com/MI_viewFW_opener.asp http://www.michigan.gov/mde/0,1607,7-140-6530_5683_14795-165860--,00.html

http://www.michigan.gov/documents/mde/Special_Ed_ HQT_Q_and_A_1-08_222199_7.pdf

RECOMMENDATION

in those areas.

Michigan does not meet this goal. The state should require that all teacher candidates for elementary special education be well trained in relevant academic subject matter to ensure that special education students, who deserve the opportunity to learn grade-level content, are not shortchanged. These candidates should also be required to pass the same subject-area tests as other elementary teachers. Michigan should also ensure that teacher candidates for secondary special education are adequately prepared to teach multiple subjects. The most efficient way to accomplish this is to require that these candidates earn the equivalent of two subject-area minors and pass tests

Finally, the state should create a HOUSSE route specifically for new secondary special education teachers. Although ideally these teachers will have graduated with highly qualified status in two core areas, the state should provide a practical and meaningful way for these teachers to achieve highly qualified status in all remaining core subjects once they are in the classroom. Michigan should also phase out its use of HOUSSE for veteran teachers.

MICHIGAN RESPONSE TO ANALYSIS

Michigan had no comment on this goal.



Unfortunately, NCTQ cannot highlight any state's policy in this area. Preparation of special education teachers is a topic in critical need of states' attention.

Figure 19				
Do states require subject	-	* /	* /	/ ta
matter preparation	бемо		,	rest rest
for elementary special	200	, / 8 4		tion,
education teachers?	late,	Quate Part	/ Fma	para,
education teachers?	Adequate coursewer	Inadequate course	Subject-matter.	1831 Vo preparation required
Alabama				
Alaska				
Arizona				
Arkansas				
California				
Colorado				
Connecticut				
Delaware				
District of Columbia Florida				
Georgia Hawaii				
Idaho				
Illinois				
Indiana				
lowa				
Kansas				
Kentucky				
Louisiana				
Maine				
Maryland				
Massachusetts				
MICHIGAN				
Minnesota				
Mississippi				
Missouri				
Montana				
Nebraska				
Nevada				
New Hampshire				
New Jersey				
New Mexico				
New York				
North Carolina				
North Dakota				
Ohio				
Oklahoma				
Oregon				
Pennsylvania				
Rhode Island				
South Carolina				
South Dakota				
Tennessee				
Texas Utah				
Vermont				
Virginia				
Washington				
West Virginia				
Wisconsin				
Wyoming				
,8				
	6	15	14	26

Figure 20	fequired to be highly qualified		Mot required to be highly academic areas
Do states require subjec	t-	/ 6	shiy nic at
	ighly areas	lishly.	be hij
matter preparation	be h	be t	of to
for secondary special	ed to	ed to	quire d'in à
education teachers?	Require two	Required to be highly on	Not re malifie
Alabama			
Alaska			
Arizona			
Arkansas			
California			
Colorado			
Connecticut			
Delaware			
District of Columbia			
Florida			
Georgia			
Hawaii			
Idaho			
Illinois			
Indiana			
lowa			
Kansas			
Kentucky			
Louisiana			
Maine			
Maryland			
Massachusetts			
MICHIGAN			
Minnesota			
Mississippi			
Missouri			
Montana			
Nebraska			
Nevada			
New Hampshire			
New Jersey			
New Mexico			
New York			
North Carolina			
North Dakota			
Ohio			
Oklahoma			
Oregon			
Pennsylvania			
Rhode Island			
South Carolina			
South Dakota			
Tennessee			
Texas			
Utah			
Vermont			
Virginia			
Washington			
West Virginia			
Wisconsin			
Wyoming			
			-
	0	16	35

Goal G – Assessing Professional Knowledge

The state should use a licensing test to verify that all new teachers meet its professional standards.

Figure 21

How States are Faring in Assessing Professional Knowledge



0 Best Practice States



23 States Meet Goal

Arizona, Arkansas, California, Florida, Hawaii, Illinois, Kansas, Kentucky, Louisiana, Maine, Minnesota, Mississippi, Nevada, New Mexico, New York, North Dakota, Ohio, Oklahoma, South Carolina, South Dakota, Tennessee, Texas, West Virginia

- 2 States Nearly Meet Goal Maryland, Rhode Island
- 4 States Partly Meet Goal
 District of Columbia, Idaho,
 North Carolina, Utah
- States Meet a Small Part of Goal Connecticut, Indiana, Missouri, Pennsylvania, Wyoming
- 17 States Do Not Meet Goal Alabama, Alaska, Colorado, Delaware, Georgia, Iowa, Massachusetts, MICHIGAN, Montana, Nebraska, New Hampshire, New Jersey, Oregon, Vermont, Virginia, Washington, Wisconsin

Goal Components

(The factors considered in determining the states' rating for the goal.)

 The state should assess new teachers' knowledge of teaching and learning by means of a pedagogy test aligned to the state's professional standards.

Rationale

- See appendix for detailed rationale.
- A good pedagogy test puts teeth in states' professional standards.

SUPPORTING RESEARCH

► Research citations to support this goal are available at www.nctq.org/stpy/citations.

Area 1: Goal G Michigan Analysis

State Does Not Meet Goal

ANALYSIS

Michigan does not currently require new teachers to pass a pedagogy test in order to attain licensure.

RECOMMENDATION

Michigan does not meet this goal. The state should require that all new teachers pass a pedagogy test to verify that they meet professional standards.

MICHIGAN RESPONSE TO ANALYSIS

Michigan recognized the factual accuracy of our analysis.



Twenty-three states meet this goal, and although NCTQ has not singled out one state's policies for "best practice" honors, it additionally commends the eight states (Arizona, California, Florida, Illinois, New Mexico, New York, Oklahoma, Texas) that utilize their own assessments to measure pedagogical knowledge and skills.

Alabama	Figure 22		1.5	/ sers	45/	/
Alaska	Do states measure ne	w	Stess Scher	ytest tead	25. 25. 25. 25. 25. 25. 25. 25. 25. 25.	Mau a
Alaska		of A	\$ \ \ \ \ \ \ \ \ \ \ \ \ \ \ \ \ \ \ \		Wood Age	som t
Alaska		12		ome some		5 / the state of t
Alaska	teaching and tearning	, son	Mos som	There's	"merc	
Alaska		State equir	State Pduir			/o/be
Alaska	Alahama	, E	/ ·/w	/ · · · ·	~ .¥	/ <
Arkansas						
California Colorado Connecticut Delaware District of Columbia Florida Georgia Hawaii Idaho Illinois Indiana Iowa Kansas Kentucky Louisiana Maine Maryland Massachusetts MICHIGAN Minnesota Mississippi Missouri Montana Nebraska Nevada New Hampshire New Jersey New Mexico New York North Carolina North Dakota Ohio Oklahoma Oregon Pennsylvania Rhode Island South Dakota Tennessee ITexas Utah¹ Vermont Virginia Wisconsin Wyoming						
Colorado	Arkansas					
Connecticut						
Delaware						
District of Columbia						
Florida						
Georgia						
Hawaii						
Illinois						
Indiana	Idaho					
Iowa	Illinois					
Kansas Kentucky Louisiana Maine Maryland Massachusetts MICHIGAN Minnesota Mississispi Missouri Montana Nebraska Nevada New Hampshire New Jersey New Wexico New York North Carolina North Dakota Ohio Oklahoma Oregon Pennsylvania Rhode Island South Carolina South Dakota Tennessee Texas Utah¹ Vermont Virginia Washington West Virginia Wisconsin Wyoming						
Kentucky <						
Louisiana						
Maine						
Maryland						
MICHIGAN		П		-		
Minnesota						
Mississippi	MICHIGAN					
Missouri	Minnesota					
Montana Nebraska Nevada New Hampshire New Jersey New Mexico New York North Carolina North Dakota Ohio Oklahoma Oregon Pennsylvania Rhode Island South Carolina South Dakota Tennessee Texas Utah¹ Vermont Virginia West Virginia Wisconsin Wyoming						
Nebraska						
Nevada						
New Hampshire						
New Jersey		П				
New Mexico						
North Carolina	-					
North Dakota	New York					
Ohio						
Oklahoma						
Oregon						
Pennsylvania						
Rhode Island						
South Dakota	-					
Tennessee	South Carolina					
Texas	South Dakota					
Utah¹						
Vermont						
Virginia						
Washington						
West Virginia						
Wisconsin						
	-					
8 0 18 8 17	Wyoming					
		8	0	18	8	17

¹ Not required until teacher advances from Level One to Level Two license.

Area 1: Delivering Well Prepared Teachers

Goal H - Teacher Preparation Program Accountability

The state's approval process for teacher preparation programs should hold programs accountable for the quality of the teachers they produce.

Goal Components

(The factors considered in determining the states' rating for the goal.)

- The state should collect meaningful data about candidate pass rates on state licensing tests. This means collecting data beyond the pass rate of program completers. The state should require programs to report the percentage of teacher candidates who entered student teaching and who were able to pass state licensing tests.
- 2. In addition to better pass rate information, the state should create a more comprehensive index of program performance by collecting some or all of the following data:
 - Average raw scores of graduates on licensing tests, including basic skills, subject matter and professional knowledge tests;
 - Satisfaction ratings by school principals and teacher supervisors of programs' student teachers, using a standardized form to permit program comparison;
 - Evaluation results from the first and/or second year of teaching;
 - Academic achievement gains of graduates' students averaged over the first three years of teaching; and
 - Five-year retention rates of graduates in the teaching profession.
- The state should also establish the minimum standard
 of performance for each of these categories of data.
 Programs must be held accountable for meeting these
 standards, and the state, after due process, should shut
 down programs that do not do so.
- 4. The state should produce and publish on its website an annual report card that shows all the data that the state collects on individual teacher preparation programs.

Figure 23 How States are Faring in Holding Preparation Programs Accountable **Best Practice States** States Meet Goal States Nearly Meet Goal Alabama, Florida, Louisiana, MICHIGAN, Tennessee, Texas States Partly Meet Goal Kentucky, Missouri, Nevada, New Jersey, North Carolina, Rhode Island, South Carolina 14 States Meet a Small Part of Goal Arizona, Iowa, Kansas, Massachusetts, Mississippi, Montana, New York, Ohio, Oklahoma, Oregon, Pennsylvania, Vermont, Virginia, West Virginia () 24 States Do Not Meet Goal Alaska, Arkansas, California, Colorado, Connecticut, Delaware, District of Columbia, Georgia, Hawaii, Idaho, Illinois, Indiana, Maine, Maryland, Minnesota, Nebraska, New Hampshire, New Mexico, North Dakota, South Dakota, Utah, Washington, Wisconsin, Wyoming

Rationale

- See appendix for detailed rationale.
- States need to hold programs accountable for the quality of their graduates.

SUPPORTING RESEARCH

 Research citations to support this goal are available at www.nctq.org/stpy/citations.

Area 1: Goal H Michigan Analysis



State Nearly Meets Goal

ANALYSIS

Michigan relies on some objective, meaningful data to measure the performance of teacher preparation programs. The state utilizes a "Teacher Preparation Performance Score," which consists of test pass rates (30 points), program review (10 points), program completion (10 points), survey of candidates and supervisors (10 points), institutional responsiveness to state need (10 points), and teaching success rate (points to be determined).

Michigan also appears to apply transparent, measurable criteria for conferring program approval. A program that scores 52-55 points is deemed "at-risk"; one that scores below 52 points is "low performing." Low-performing programs have two years to improve before penalties are imposed.

In addition, Michigan makes its findings available by posting the data and program grades on its website.

SUPPORTING RESEARCH

Standards, Requirements and Procedures for the Review of **Teacher Preparation Institutions** http://www.michigan.gov/mde/ 0,1607,7-140-6530_5683_6368---,00.html http://www.michigan.gov/mde/ 0,1607,7-140-6530_5683_6368-146335--,00.html http://www.michigan.gov/documents/mde/ Performance_Scores_Approved_10_07_217100_7.pdf

RECOMMENDATION

Michigan nearly meets this goal. The state should further expand its use of meaningful, objective data, including ensuring that programs are reporting pass rates for individuals entering student teaching, not program completers, for the former is now the requirement under the 2008 reauthorization of the Higher Education Act. It is also a method that will not mask the number of individuals the program was unable to properly prepare. Additionally, Michigan should consider collecting specific objective data to create a more comprehensive index of program performance. NCTQ recommends the utilization of academic achievement gains of students taught by the programs' graduates, averaged over the first three years of teaching, and five-year retention rates of graduates in the teaching profession.

MICHIGAN RESPONSE TO ANALYSIS

Michigan recognized the factual accuracy of our analysis. However, the state asserted that its test pass rates are not just reported for program completers but also for first-time test takers. "All candidates who have taken the MTTC including those who failed are reported and that information is then used in calculating the performance score."

Figure 24		State sets minimum standards for performance	
Do states hold teacher	. &	Juco /	Mich
	Ject, data	la familia de la	a pul
preparation programs	ts of scific	ninir,	web web
accountable?	Colle n-sp	sets, ds fc	Make on the one
	State collects object	tate anda,	State makes data pub.
Alabama	ς / -	~ ½ /	2,4
Alaska			
Arizona			
Arkansas			
California			
Colorado			
Connecticut			
Delaware			
District of Columbia			
Florida			
Georgia			
Hawaii Idaho			
Illinois			
Indiana			
Iowa			
Kansas			
Kentucky			
Louisiana			
Maine			
Maryland			
Massachusetts			
MICHIGAN			
Minnesota Mississippi			
Missouri			
Montana			
Nebraska			
Nevada			
New Hampshire			
New Jersey			
New Mexico			
New York			
North Carolina			
North Dakota Ohio			
Oklahoma			-
Oregon			
Pennsylvania			
Rhode Island			
South Carolina			
South Dakota			
Tennessee			
Texas			
Utah			
Vermont			
Virginia Washington			
West Virginia			
Wisconsin			
Wyoming			
	21	5	17



Although no state meets this goal, Alabama, Florida, Louisiana and Michigan rely on some objective, meaningful data to measure the performance of teacher preparation programs, and they also all apply transparent measurable criteria for conferring program approval. Additionally, these four states post program report cards on their websites.

Figure 25

Which states collect meaningful data?

AVERAGE RAW SCORES ON LICENSING TESTS

Alabama, Louisiana, MICHIGAN, New Jersey, Tennessee

SATISFACTION RATING FROM SCHOOLS

Alabama, Florida, Kentucky, MICHIGAN, Mississippi, Missouri, Nevada, Texas, Virginia

EVALUATION RESULTS FOR PROGRAM GRADUATES

Florida, Rhode Island, South Carolina, Tennessee, Vermont

STUDENT LEARNING GAINS¹

New Jersey, Tennessee, Texas

TEACHER RETENTION RATES

Missouri, New Jersey, Oregon, Texas

¹ Louisiana is piloting the use of value-added data that connects student achievement to teacher preparation programs, but not yet using the results for accountability purposes.

Area 1: Delivering Well Prepared Teachers

Goal I – State Authority for Program Approval

The state should retain full authority over its process for approving teacher preparation programs.

Figure 26

How States are Faring in Maintaining Authority for Program Approval



O Best Practice States



31 States Meet Goal
Alabama, California, Colorado,
District of Columbia, Florida, Idaho,
Indiana, Iowa, Kansas, Kentucky, Maine,
Massachusetts, Minnesota, Mississippi,
Missouri, Montana, Nebraska,
New Hampshire, New Mexico,
North Dakota, Oklahoma, Oregon,
Pennsylvania, Rhode Island, South Dakota,
Tennessee, Texas, Vermont, Virginia,
Washington, Wisconsin



7 States Partly Meet Goal Connecticut, Georgia, Hawaii, Illinois, Louisiana, Nevada, South Carolina

States Meet a Small Part of Goal Maryland, West Virginia, Wyoming

10 States Do Not Meet Goal Alaska, Arizona, Arkansas, Delaware, MICHIGAN, New Jersey, New York, North Carolina, Ohio, Utah

Goal Components

(The factors considered in determining the states' rating for the goal.)

- 1. The state should not allow its teacher preparation programs to substitute national accreditation for state program approval.
- 2. The state should not require its teacher preparation programs to attain national accreditation in order to receive state approval.

Rationale

- ▶ See appendix for detailed rationale.
- States should not cede oversight authority over their teacher preparation programs to accreditors.

SUPPORTING RESEARCH

 Research citations to support this goal are available at www.nctq.org/stpy/citations.

Area 1: Goal I Michigan Analysis



State Does Not Meet Goal

ANALYSIS

Michigan does not require its teacher preparation programs to attain national accreditation in order to receive state approval. However, the state has delegated its program review to NCATE, and the team assigned to determine program approval is comprised of all NCATE Board of Examiner members. Michigan has, therefore, de facto ceded its authority over the program approval process to NCATE.

SUPPORTING RESEARCH

NCATE State Partnership Features 2009 http://www.ncate.org/documents/stateRelations/ NCATEStatePartFeatures2008.pdf

RECOMMENDATION

Michigan does not meet this goal. The state should articulate its own benchmarks for program approval and make that process distinct from national accreditation.

MICHIGAN RESPONSE TO ANALYSIS

Michigan asserted that it does review all new programs against state-approved standards. The state added that all state institutions are now required to be nationally accredited by 2013. In addition, the Teacher Preparation Performance Score and the review of the Michigan specific priority have replaced the state's Periodic Review process as institutions are held accountable for performance on an annual basis.



Thirty-one states meet this goal, and although NCTQ has not singled out one state's policies for "best practice" honors, it commends all states that retain full authority over their program approval process.

Figure 27
What is the relationship between state program approval and national accreditation?




Figure 28

- 1 Maryland requires programs that enroll 2,000 or more students to attain national accreditation.
- 2 West Virginia public preparation programs are required to attain national accreditation.

Figure 28 What is the relationship between state program approval and national accreditation? Alabama П П Alaska П Arizona Arkansas П California П Colorado Connecticut Delaware District of Columbia Florida Georgia Hawaii Idaho П П П Illinois Indiana П lowa П Kansas Kentucky Louisiana Maine Maryland¹ Massachusetts **MICHIGAN** Minnesota П Mississippi Missouri Montana Nebraska Nevada **New Hampshire** New Jersey New Mexico New York North Carolina North Dakota П П П П Ohio Oklahoma Oregon Pennsylvania П Rhode Island South Carolina South Dakota П Tennessee Texas Utah П Vermont \Box Virginia Washington West Virginia Wisconsin \Box Wyoming 7 1 5 4 3 31

Area 1: Identifying Effective Teachers

Goal J – Balancing Professional Coursework

The state should ensure that teacher preparation programs provide an efficient and balanced program of study.

Goal Components

(The factors considered in determining the states' rating for the goal.)

 The state should adopt policies designed to encourage efficient delivery of the professional sequence, for both its own requirements and those of individual programs.

Rationale

- See appendix for detailed rationale.
- Most states have programs that demand excessive requirements.
- States need to monitor programs' total professional coursework requirements.

SUPPORTING RESEARCH

 Research citations to support this goal are available at www.nctq.org/stpy/citations.



Area 1: Goal J Michigan Analysis



State Does Not Meet Goal

ANALYSIS

Michigan specifies a minimum amount of professional education coursework that teacher candidates must complete to qualify for licensure.

Teacher candidates must take at least 20 credit hours in theoretical and practical knowledge in the following fields: how human beings grow and how they learn; the structure, function and purposes of educational institutions in society; and methods and materials for appropriate instruction. At least six credit hours must be used for student teaching.

Although Michigan sets minimum coursework requirements for its teacher candidates, the state lacks any policy that monitors the number of credit hours that preparation programs actually require.

Regrettably, some of Michigan's teacher preparation programs are indeed requiring excessive amounts of coursework. For example, elementary teacher candidates at Rochester College must complete as many as 67 credit hours in education and related professional coursework. In addition, special education teacher candidates at Calvin College are required to complete 66 professional credit hours.

SUPPORTING RESEARCH

SOAHR Administrative Code, Teacher Certification Code, R 390,1123

http://www.rc.edu/pages/bs-with-elementaryeducation-certification-recommendation/

http://www.calvin.edu/academic/education/programs/ guidebook/pdf.sections/sped.pdf

RECOMMENDATION

Michigan does not meet this goal. The state should adopt a policy that targets the tendency of preparation programs to require increasing amounts of professional coursework; policy that addresses only the minimum coursework requirements does nothing to check this tendency. The state should encourage efficient delivery of content to teacher candidates and ensure that programs focus on preparation that will make teachers ultimately more effective in the classroom. Excessive coursework requirements do not leave room for electives or, in some cases, adequate subject-matter preparation. They may also discourage talented individuals from pursuing teaching careers.

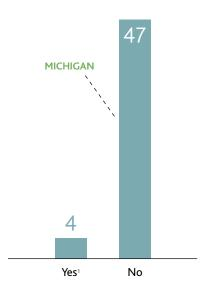
Michigan should also review these coursework requirements on a regular basis to weigh their benefits and eliminate any requirements that are not relevant to teacher effectiveness. If the state chooses not to limit the amount of professional coursework required by its teacher preparation programs, it should mandate that programs with excessive requirements show measurably superior results over programs with fewer.

MICHIGAN RESPONSE TO ANALYSIS

Michigan recognized the factual accuracy of our analysis.

Figure 30

Do states cap the amount of professional coursework programs can require?



- 1 California, New Jersey², Tennessee, Virginia.
- 2 Although not technically a cap, New Jersey requires a minimum of 90 credit hours distributed among general education and an academic major.

Figure 31

Coursework that supports teacher effectiveness

In monitoring the amount of professional coursework required by teacher preparation programs, states also need to consider whether professional requirements support teacher effectiveness in the classroom. States should ensure that the following key areas are addressed:

- Methods for teaching subject matter
- Child or adolescent development, with emphasis on cognitive psychology
- Classroom management
- Assessment
- Special education
- Contemporary issues in education, particularly the achievement gap

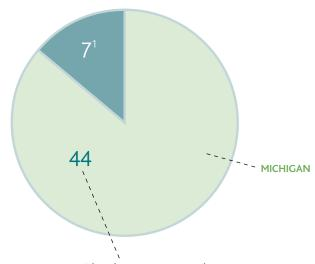


Examples of Best Practice

Although no state was awarded "best practice" honors, **Virginia** and **Tennessee** are notables because both keep a check on the amount of professional studies that preparation programs may require.

Figure 32

Are states controlling program excesses?



States with at least one approved program that requires 60 or more credit hours in professional coursework

1 California, Connecticut, Massachusetts, New Hampshire, New Jersey, Tennessee, Virginia

Area 2: Expanding the Pool of Teachers

Goal A – Alternate Route Eligibility

The state should require alternate route programs to exceed the admission requirements of traditional preparation programs while also being flexible to the needs of nontraditional candidates.

Goal Components

(The factors considered in determining the states' rating for the goal.)

- With some accommodation for work experience, alternate route programs should screen candidates for academic ability, such as requiring a minimum 2.75 overall college GPA.
- All alternate route candidates, including elementary candidates and those having a major in their intended subject area, should be required to pass a subject-matter test.
- Alternate route candidates lacking a major in the intended subject area should be able to demonstrate subject-matter knowledge by passing a test of sufficient rigor.

Rationale

- See appendix for detailed rationale.
- Alternate route teachers need the advantage of a strong academic background.
- Academic requirements for admission to alternate routes should exceed the requirements for traditional programs.
- Multiple ways for assessing subject-matter competency are needed to accommodate nontraditional candidates.

SUPPORTING RESEARCH

 Research citations to support this goal are available at www.nctq.org/stpy/citations.

Figure 33 How States are Faring in Alternate Route Eligibility **Best Practice State** Connecticut States Meet Goal 12 States Nearly Meet Goal Arizona, Arkansas, Illinois, Louisiana, Maryland, Massachusetts, New Jersey, New York, Oklahoma, Pennsylvania, Rhode Island, Tennessee 16 States Partly Meet Goal Alabama, Alaska, Delaware, District of Columbia, Florida, Georgia, Indiana, Kentucky, Mississippi, North Carolina, Ohio, South Dakota, Texas, Virginia, Washington, West Virginia 16 States Meet a Small Part of Goal California, Colorado, Hawaii, Idaho, Iowa, Kansas, Minnesota, Missouri, Montana, Nevada, New Hampshire, New Mexico, Oregon, South Carolina, Vermont, Wyoming States Do Not Meet Goal Maine, MICHIGAN, Nebraska, North Dakota, Utah, Wisconsin

Area 2: Goal A Michigan Analysis



State Does Not Meet Goal

ANALYSIS

The admission requirements for Michigan's alternate route do not exceed those of traditional preparation programs and lack flexibility for nontraditional candidates.

Michigan's Alternative Route to Teacher Certification (MARTC) does not require candidates to demonstrate prior academic performance, such as a minimum GPA. Candidates must have a major or graduate degree in the field in which they plan to teach. There is no requirement for a subject-matter test, nor can such a test be used to fulfill the major requirement.

SUPPORTING RESEARCH

http://www.michigan.gov/documents/ definition of highly qualified teachers_63281_7.pdf

RECOMMENDATION

Michigan does not meet this goal. The state should require that alternate route candidates provide some evidence of good academic performance. The standard should be higher than what is required of traditional teacher candidates, such as a 2.75 GPA. The original concept behind the alternate route into teaching is that the nontraditional candidate is able to concentrate on acquiring professional knowledge and skills because he or she has demonstrated strong subject-area knowledge and/or an above-average academic background. The state can make accommodations for mid-career candidates.

Michigan should require all alternate route candidates to pass a subject-matter test. The concept behind the alternate route into teaching is that the nontraditional candidate is able to concentrate on acquiring professional knowledge and skills because he or she has strong subject-area knowledge. This must be demonstrated in advance of entering the classroom.

The state should also consider allowing all candidates to use the subject-matter exam to test out of coursework requirements. Provided the state sets an appropriately high passing score, the test allows the state to uphold its standards while also offering nontraditional candidates important flexibility in how they demonstrate their subject-matter knowledge. Rigid coursework requirements can dissuade talented individuals who lack precisely the right courses from pursuing a career in teaching.

MICHIGAN RESPONSE TO ANALYSIS

Michigan contended that its Alternative Route to Teacher Certification is no longer used in Michigan. The state is in the process of developing a new alternate route process.

LAST WORD

This analysis is based on the MARTC program, as it is the current state policy. NCTQ looks forward to reviewing the state's progress in future editions of the Yearbook.



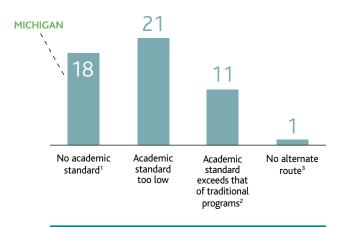
Connecticut meets three admission criteria for a quality alternate route: 1) a requirement that candidates have a GPA higher than what is generally expected in a traditional preparation program, 2) a requirement that all candidates pass a subject-area test and 3) flexibility built into its policy that respects nontraditional candidates' diverse backgrounds.

Figure 34		£ /	/	1
Are states' alternate	Academic standard E.	Subject matter test page	No major required or test Coursework in or of the course or or the course or	to to
routes selective yet	46	000	to te	rents
flexible?	andar.	onal,	quire, u of n	No alternate route
Jiexibie?	nic st tradii	matte.	yor re	nate,
	ceed,	bje _{Ct} ,	Vome useo) alter
AL I	4 %	24	~ ~ ~ ~ / - ~ 1	~
Alabama Alaska				
Arizona				
Arkansas		-		
California				
Colorado				
Connecticut				
Delaware				
District of Columbia				
Florida				
Georgia				
Hawaii				
Idaho				
Illinois				
Indiana Iowa				
Kansas				
Kentucky				
Louisiana				
Maine	П			
Maryland				
Massachusetts				
MICHIGAN				
Minnesota				
Mississippi				
Missouri				
Montana				
Nebraska				
Nevada	Ц			
New Hampshire				
New Jersey New Mexico				
New York				
North Carolina				
North Dakota	n		$\overline{\Box}$	
Ohio				
Oklahoma				
Oregon				
Pennsylvania				
Rhode Island				
South Carolina				
South Dakota				
Tennessee				
Texas Utah				
Vermont				
Virginia				
Washington				
West Virginia				
Wisconsin				
Wyoming				
	11	28	19	1
		20	- 1	

Figure 34

Figure 35

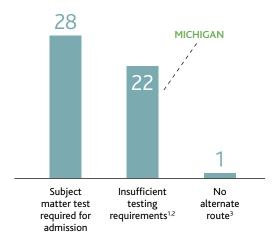
Do states require alternate routes to be selective?



- 1 California, Colorado, Delaware, Hawaii, Maine, Massachusetts, Michigan, Nebraska, Nevada, New Hampshire, New Mexico, Oregon, South Carolina, Utah, Vermont, Virginia, Washington, Wisconsin
- 2 Arizona, Connecticut, District of Columbia, Illinois, Indiana, Maryland, New Jersey, New York, Pennsylvania, Rhode Island, Tennessee
- 3 North Dakota

Figure 36

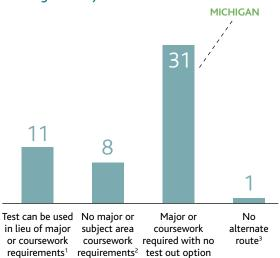
Do states ensure that alternate route teachers have subject matter knowledge?



- 1 State does not require subject test at all; exempts some candidates; or does not require candidate to pass test until program completion.
- 2 Alaska, Delaware, District of Columbia, Georgia, Hawaii, Indiana, Iowa, Kansas, Maine, Michigan, Minnesota, Missouri, Montana, Nebraska, North Carolina, Oregon, South Dakota, Tennessee, Texas, Utah, Wisconsin, Wyoming
- 3 North Dakota

Figure 37

Do states accommodate the nontraditional background of alternate route candidates?



- 1 Alabama⁴, Alaska, Connecticut, Georgia, Hawaii, North Carolina, Oklahoma, Oregon, Tennessee, Texas, Virginia
- 2 Arkansas, District of Columbia, Florida, Illinois, Louisiana, Massachusetts, Mississippi, Washington
- 3 North Dakota
- 4 For elementary candidates only

Area 2: Expanding the Pool of Teachers

Goal B – Alternate Route Preparation

The state should ensure that its alternate routes provide streamlined preparation that is relevant to the immediate needs of new teachers.

Goal Components

(The factors considered in determining the states' rating for the goal.)

- 1. The state should ensure that the number of credit hours it either requires or allows is manageable for the new teacher. Anything exceeding 12 credit hours of coursework (for which the teacher is required to physically attend a lecture or seminar) in the first year may be counterproductive, placing too great a burden on the teacher. This calculation is premised on no more than 6 credit hours in the summer, 3 in the fall and 3 in the spring.
- 2. The state should ensure that alternate route programs offer accelerated study not to exceed six courses (exclusive of any credit for mentoring) over the duration of the program. Programs should be no longer than two years, at which time the new teacher should be eligible for a standard certificate.
- 3. Any coursework requirements should target the *immediate* needs of the new teacher (e.g., seminars with other grade-level teachers, training in a particular curriculum, reading instruction and classroom management techniques).
- 4. The state should ensure that candidates have an opportunity to practice teach in a summer training program. Alternatively, the state can provide an intensive mentoring experience, beginning with a trained mentor assigned full-time to the new teacher for the first critical weeks of school and gradually reducing the amount of time. The state should support only induction strategies that can be effective even in a poorly managed school: intensive mentoring, seminars appropriate to grade level or subject area, a reduced teaching load and frequent release time to observe other teachers.

Rationale

- See appendix for detailed rationale.
- The program must provide practical, meaningful preparation that is sensitive to a new teacher's stress level.

Figure 38 How States are Faring in Alternate Route Preparation **Best Practice States** States Meet Goal Arkansas, Connecticut, Georgia, New Jersey States Nearly Meet Goal Alabama, Florida, Mississippi, Virginia 14 States Partly Meet Goal Alaska, California, Colorado, Delaware, Iowa, Kentucky, Maryland, Massachusetts, New York, South Carolina, South Dakota, Texas, Utah, West Virginia 17 States Meet a Small Part of Goal Arizona, District of Columbia, Idaho, Illinois, Indiana, Louisiana, Missouri, Montana, Nevada, New Mexico, Ohio, Oklahoma, Pennsylvania, Rhode Island, Tennessee, Washington, Wyoming 12 States Do Not Meet Goal Hawaii, Kansas, Maine, MICHIGAN, Minnesota, Nebraska, New Hampshire, North Carolina, North Dakota, Oregon, Vermont, Wisconsin

 Induction support is especially important for alternate route teachers.

SUPPORTING RESEARCH

 Research citations to support this goal are available at www.nctq.org/stpy/citations.

Area 2: Goal B Michigan Analysis



State Does Not Meet Goal

ANALYSIS

Michigan does not ensure that its alternate route candidates will receive streamlined preparation that meets the immediate needs of new teachers.

Michigan provides no specific guidelines about the nature or quantity of coursework for its alternate route. There is no limit on the amount of coursework that can be required overall, nor on the amount of coursework a candidate can be required to take while also teaching.

The state requires candidates to receive supervision that consists of structured guidance and regular ongoing support for teachers or a teacher mentoring program. No practice teaching is required.

Candidates can receive the Michigan Provisional teaching certificate upon program completion in three years.

SUPPORTING RESEARCH

http://www.michigan.gov/documents/ definition of highly qualified teachers_63281_7.pdf SOAHR Administrative Code, Teacher Certification Code, R 390.1123-24

RECOMMENDATION

Michigan does not meet this goal. Michigan should articulate guidelines regarding the nature and amount of coursework required of candidates. Requirements should be manageable and contribute to the immediate needs of new teachers. Appropriate coursework should include grade-level or subject-level seminars, methodology in the content area, classroom management, assessment and scientifically based early reading instruction. Programs should not be permitted to overburden the new teacher by requiring multiple courses to be taken simultaneously during the school year. The state should also ensure that the program can be completed within two years.

The state should also offer a highly structured, wellsupervised induction program for all alternate route candidates. Effective strategies include practice teaching prior to starting to teach in the classroom, intensive mentoring with full classroom support in the first few weeks or months of school, a reduced teaching load and relief time to allow new teachers to observe experienced teachers during each school day.

MICHIGAN RESPONSE TO ANALYSIS

Michigan contended that its Alternative Route to Teacher Certification is no longer used in Michigan. The state is in the process of developing a new alternate route process.

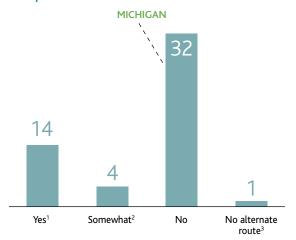
LAST WORD

This analysis is based on the MARTC program, as it is the current state policy. NCTQ looks forward to reviewing the state's progress in future editions of the Yearbook.

ovide streamlined reparation that meets		S / 18		te / .j	Ø / ¿	oute
e immediate needs o	f Pe	/ Og	/ July	/ <i>Seg.</i> /	das	ate,
ew teachers?	tes Streamlined Com.	Relevant Coursa.	Aeasonable prom	Piectice teaching		No altemate route
Alabama	<i>₹</i>	/ & 	/ & □	/ &	/ <u>«</u>	/ %
Alaska						
Arizona						
Arkansas						
California						
Colorado						
Connecticut						
Delaware						
District of Columbia						
Florida						
Georgia						
Hawaii						
Idaho						
Illinois Indiana						
lowa						
Kansas						
Kentucky						
Louisiana						
Maine						
Maryland				- i		
Massachusetts						
MICHIGAN						
Minnesota						
Mississippi						
Missouri						
Montana						
Nebraska						
Nevada						
New Hampshire						
New Jersey						
New Mexico						
New York						
North Carolina						
North Dakota Ohio						
Oklahoma						
Oregon						
Pennsylvania	Ä			- i	- i	
Rhode Island						
South Carolina						
South Dakota						
Tennessee						
Texas						
Utah						
Vermont						
Virginia						
Washington						
West Virginia						
Wisconsin						
Wyoming						

Figure 40

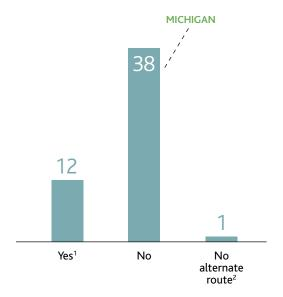
Do states curb excessive coursework requirements?



- 1 Alabama, Alaska, Arkansas, Colorado, Connecticut, Florida, Georgia, Maryland, Mississippi, New Jersey, Oklahoma, South Carolina, Texas, Virginia
- 2 Indiana, Montana, South Dakota, Wyoming
- 3 North Dakota

Figure 41

Do states require mentoring of high quality and intensity?



¹ Alaska, Arkansas, Connecticut, Delaware, District of Columbia, Georgia, Kentucky, New Jersey, New York, Rhode Island, Utah, West Virginia

2 North Dakota



Examples of Best Practice

Arkansas, Delaware, Georgia and New Jersey ensure that their alternate routes provide streamlined preparation that meets the immediate needs of new teachers. Each state requires a manageable number of credit hours, relevant coursework and intensive mentoring.

Area 2: Expanding the Pool of Teachers

Goal C – Alternate Route Usage and Providers

The state should provide an alternate route that is free from regulatory obstacles that inappropriately limit its usage and providers.

Goal Components

(The factors considered in determining the states' rating for the goal.)

- 1. The state should not treat the alternate route as a program of last resort or restrict the availability of alternate routes to certain geographic areas, grades or subject areas.
- 2. The state should allow districts and nonprofit organizations other than institutions of higher education to operate alternate route programs.
- 3. The state should ensure that its alternate route has no requirements that would be difficult to meet for a provider that is not an institution of higher education. Such requirements include an approval process based on institutional accreditation or raining requirements articulated in only credit hours and not clock hours.

Rationale

- See appendix for detailed rationale.
- Alternate routes should be structured to do more than just address shortages; they should provide an alternative pipeline for talented individuals to enter the profession.

SUPPORTING RESEARCH

 Research citations to support this goal are available at www.nctq.org/stpy/citations.

Figure 42 How States are Faring in Alternate Route Usage and Providers **Best Practice States** 20 States Meet Goal Arkansas, California, Colorado, Delaware, District of Columbia, Florida, Georgia, Kentucky, Louisiana, Maryland, Massachusetts, New Hampshire, North Carolina, Rhode Island, South Dakota, Tennessee, Texas, Utah. Virginia, Wisconsin States Nearly Meet Goal New Jersey, New York, Pennsylvania, West Virginia 10 States Partly Meet Goal Alaska, Arizona, Connecticut, Illinois, Indiana, Minnesota, Mississippi, New Mexico, Oklahoma, Washington States Meet a Small Part of Goal South Carolina, Vermont 15 States Do Not Meet Goal Alabama, Hawaii, Idaho, Iowa, Kansas, Maine, MICHIGAN, Missouri, Montana, Nebraska, Nevada, North Dakota, Ohio, Oregon, Wyoming

Area 2: Goal C Michigan Analysis



State Does Not Meet Goal

ANALYSIS

Michigan limits the usage and providers of its alternate route.

Michigan's alternate route can only be used to address shortages in specific grade levels and in subject areas or geographic areas. Alternate route candidates can only be certified in grades 9-12 in the areas of computer science, foreign languages, mathematics, biology, chemistry, engineering, physics and robotics.

The state only permits institutions of higher education to provide alternate route programs.

SUPPORTING RESEARCH

http://www.michigan.gov/documents/mde/ MDE_Background_177571_7.pdf

RECOMMENDATION

Michigan does not meet this goal. Michigan should reconsider the subject-area and grade-level restrictions on its alternate route. The state should allow new teachers to work across all grades, subjects and geographic areas.

The state should also encourage a diversity of providers, allowing school districts and nonprofit organizations, in addition to institutions of higher education, to operate programs.

MICHIGAN RESPONSE TO ANALYSIS

Michigan asserted that its Alternative Route to Teacher Certification is no longer used. The state is currently developing a new alternate route process.

LAST WORD

This analysis is based on the MARTC program, as it is the current state policy. NCTQ looks forward to reviewing the state's progress in future editions of the Yearbook.



Twenty states meet this goal, and although NCTQ has not singled out one state's policies for "best practice" honors, it commends all states that permit both broad usage and a diversity of providers for their alternate routes.

Figure 43	t	j. # /	/
Are states' alternate	Hose spens	Diversity of providers	
routes free from	ross		/ ite
limitations?	86 ac	Pro] \tag{A} \tag
unnitations:	esn,	1.50	leu _a
	obos gales	ivers,	o alt
	7 68	9	/ <
Alabama Alaska			
Alaska Arizona		_	
Arkansas			
California	-	-	
Colorado			
Connecticut			
Delaware			
District of Columbia			
Florida			
Georgia			
Hawaii			
Idaho			
Illinois			
Indiana			
lowa			
Kansas			
Kentucky			
Louisiana			
Maine			
Maryland			
Massachusetts			
MICHIGAN			
Minnesota			
Mississippi			
Missouri			
Montana			
Nebraska			
Nevada			
New Hampshire			
New Jersey New Mexico			
New York	-		
North Carolina			
North Dakota			
Ohio			
Oklahoma			
Oregon			
Pennsylvania			
Rhode Island			
South Carolina			
South Dakota			
Tennessee			
Texas			
Utah			
Vermont			
Virginia			
Washington			
West Virginia			
Wisconsin			
Wyoming			
	28	26	1

Figure 44

Can alternate route teachers teach any subject or grade anywhere in the state?

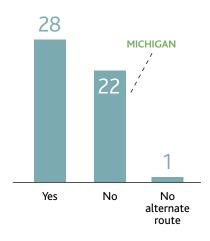


Figure 45
Are providers other than colleges or universities permitted?

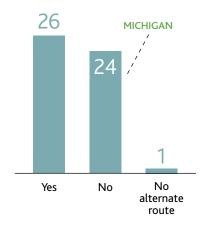
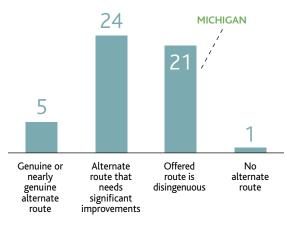




Figure 47

Do states provide real alternative pathways?



What are the haracteristics of tates' alternate outes? Alabama Alaska	Perequisite of strong	Perfication of suh;	No major required or	Streamlined course	Relevant Coursewood	Reasonable Proces	am length	400	/ 5	ç
haracteristics of tates' alternate outes? Alabama	erequisite of strong	tion of subject	Dass Palinba.	of majo	lonjac /	ž / ;	alule /	40	1	?
tates' alternate outes? Alabama	erequisite of st	tion of su	e duire	1 10		2 / 1	0 / 0	2 /	/ .0	
outes? Alabama	erequisite c	ition	0.0		/ (0	/ 6	6 / S	2 /	10	
Alabama	erequi; demic	1 XI.DA	1 50	βρο	/ mo	le pr	hers	86	of pr	
	- 10	erifica owled	lo majo used ir	reamlin	levant c	^{asonab} ,	New teacher suns	Broad usage	Diversity of Provider	
Δlaska		/ 	/ <%	/ ॐ ■	/ & 	/ & 	/ ~	/ &	/ ä	
Arizona										
Arkansas										
California										
Colorado										
Connecticut										
Delaware										
District of Columbia										
Florida										
Georgia										
Hawaii										
Idaho										
Illinois										
Indiana										
Iowa										
Kansas										
Kentucky										
Louisiana										
Maine										
Maryland										
Massachusetts										
MICHIGAN										
Minnesota										
Mississippi										
Missouri										
Montana										
Nebraska										
Nevada										
New Hampshire										
New Jersey										
New Mexico										
New York										
North Carolina										
North Dakota										
Ohio										
Oklahoma										
Oregon										
Pennsylvania Rhode Island										
South Carolina										
South Dakota										
Tennessee										
Texas										
Utah										
Vermont										
Virginia										
Washington										
West Virginia										
Wisconsin										
Wyoming										
	11	28	19	14	9	24	12	28	26	

Area 2: Expanding the Pool of Teachers

Goal D – Alternate Route Program Accountability

The state should ensure that its approval process for alternate route programs holds them accountable for the performance of their teachers.

Goal Components

(The factors considered in determining the states' rating for the goal.)

- The state should collect some or all of the following data to create a more comprehensive index of program performance to hold alternate route programs accountable:
 - Average raw scores of graduates on licensing tests, including subject matter and professional knowledge tests;
 - Satisfaction ratings by school principals and teacher supervisors of programs' student teachers, using a standardized form to permit program comparison;
 - Evaluation results from the first and/or second year of teaching;
 - Academic achievement gains of graduates' students averaged over the first three years of teaching; and
 - Five-year retention rates of graduates in the teaching profession.
- The state should also establish the minimum standard of performance for each of these categories of data. Programs must be held accountable for meeting these standards, and the state, after due process, should shut down programs that do not do so.
- The state should produce and publish on its website an annual report card that shows all the data that the state collects on individual teacher preparation programs.

Rationale

- See appendix for detailed rationale.
- Alternate route programs should show they consistently produce effective teachers.

SUPPORTING RESEARCH

 Research citations to support this goal are available at www.nctq.org/stpy/citations.

Figure 49 How States are Faring in Alternate Route Program Accountability **Best Practice States** States Meet Goal States Nearly Meet Goal Florida, Louisiana, Texas States Partly Meet Goal Alabama, Delaware, Kentucky, Maryland, Tennessee States Meet a Small Part of Goal Arizona, Arkansas, Georgia, Iowa, Massachusetts, MICHIGAN, Vermont, Washington 35 States Do Not Meet Goal Alaska, California, Colorado, Connecticut, District of Columbia, Hawaii, Idaho, Illinois, Indiana, Kansas, Maine, Minnesota, Mississippi, Missouri, Montana, Nebraska, Nevada, New Hampshire, New Jersey, New Mexico, New York, North Carolina, North Dakota, Ohio, Oklahoma, Oregon, Pennsylvania, Rhode Island, South Carolina, South Dakota, Utah, Virginia, West Virginia, Wisconsin, Wyoming

Area 2: Goal D Michigan Analysis



State Meets a Small Part of Goal

ANALYSIS

Michigan relies on some objective, meaningful data to measure the performance of its alternate route programs. The state requires programs to report how many teachers were certified under each program and how long participating teachers served in the classroom and to compare the evaluations of participating teachers and teachers with traditional certification. A report is published on the state's website, but the published data relate primarily to enrollment.

SUPPORTING RESEARCH

Public Act 212 of 2008 Section 503 http://www.michigan.gov/documents/mde/ CMU-WSU_ARC_Report_2009_270920_7.pdf

RECOMMENDATION

Michigan meets only a small part of this goal. The state should consider collecting more specific, objective data to create a more comprehensive index of the performance of alternate route programs. NCTO recommends the use of 1) graduates' average raw scores on licensing tests (including subject-matter and professional knowledge tests); 2) satisfaction ratings (by principals and teacher supervisors) of programs' student teachers, using a standardized form to permit program comparison; 3) evaluation results from the first and/or second year of teaching; 4) academic achievement gains of students taught by the programs' graduates, averaged over the first three years of teaching; and 5) five-year retention rates of graduates in the teaching profession. To hold these programs accountable, the state should then establish a minimum standard of performance for each of these categories of data. Programs that do not meet the standard, after due process, should be shut down.

Michigan should also post an annual report card on its website that details the data it collects for all programs, both alternate route and traditional, as well as the criteria used for program approval. This report card should also identify the programs that fail to meet these criteria and cite the reasons they failed.

MICHIGAN RESPONSE TO ANALYSIS

Michigan asserted that its Alternative Route to Teacher Certification is no longer used and that the state is in the process of developing a new alternate route process.

LAST WORD

The analysis is based on the program requirements currently authorized in Michigan policy. NCTQ looks forward to reviewing the state's progress in future editions of the Yearbook.

Figure 50		State sets minimum	/	
Do states hold altern	ate 😤 "		ance blicty)
route programs	State collects objective		ate makes data publi	
accountable?	ctso	Minii 7. pe	se da	
accountable:	Colle	sets rds fr	mak ile or	
	tate 087a,	tate anda	tate ailat	
A1-L	~ ₹ /	~ <i>ts</i>	1 1	
Alabama Alaska				
Arizona				
Arkansas				
California				
Colorado	- i			
Connecticut				
Delaware			2	
District of Columbia				
Florida			1	
Georgia				
Hawaii				
Idaho				
Illinois				
Indiana				
lowa				
Kansas	Ш			
Kentucky			1	
Louisiana				
Maine				
Maryland Massachusetts				
MICHIGAN				
Minnesota				
Mississippi				
Missouri				
Montana	- i	- i		
Nebraska				
Nevada				
New Hampshire				
New Jersey				
New Mexico				
New York				
North Carolina				
North Dakota ³				
Ohio				
Oklahoma				
Oregon				
Pennsylvania				
Rhode Island				
South Carolina				
South Dakota			2	
Tennessee Texas				
Utah				
Vermont				
Virginia				
Washington				
West Virginia				
Wisconsin				
Wyoming				
	10		7	
	16	1	7	



While no state earns a "best practice" designation for this goal, Louisiana comes the closest. Louisiana uses objective, meaningful data to measure the performance of its alternate route programs and posts this data annually on the state's website. Louisiana is also well ahead of other states in setting standards for program performance and measuring each program according to those standards. Program scores are determined on the basis of a relatively complex rating formula. The state provides a system to reward programs that attain performance scores each year at an Exemplary or High Performing level. Teacher preparation programs that are rated as being At Risk for four years or that are designated as Low Performing and do not become Satisfactory within two years lose their state approval.

Figure 51 Which states collect meaningful data?

AVERAGE RAW SCORES ON LICENSING TESTS

Tennessee

SATISFACTION RATING FROM SCHOOLS

Alabama, Florida, Kentucky, Maryland, Texas, Vermont, Washington

EVALUATION RESULTS FOR PROGRAM GRADUATES

Alabama, Delaware, MICHIGAN, Tennessee

STUDENT LEARNING GAINS¹

Florida, Tennessee, Texas

TEACHER RETENTION RATES

Arkansas, Delaware, Florida, Texas

1 Louisiana is piloting the use of value-added data that connects student achievement to teacher preparation programs, but not yet using the results for accountability purposes.

Figure 50

- 1 The posted data do not allow the public to review and compare alternate route program performance because institutional data are not dissaggregated.
- 2 The posted data do not allow the public to review and compare program performance because data are not disaggregated by individual program provider.
- 3 North Dakota does not have an alternate route to certification.

Area 2: Expanding the Pool of Teachers

Goal E – Licensure Reciprocity

The state should help to make teacher licenses fully portable among states, with appropriate safeguards.

Figure 52 How States are Faring in Licensure Reciprocity



- Best Practice State
 Alabama
- 1 State Meets Goal Texas
- 3 States Nearly Meet Goal Delaware, North Carolina, West Virginia
- 5 States Partly Meet Goal Idaho, New York, Rhode Island, Washington, Wyoming
- 31 States Meet a Small Part of Goal Alaska, Arizona, Arkansas, Colorado, District of Columbia, Florida, Georgia, Indiana, Louisiana, Maine, Maryland, Massachusetts, MICHIGAN, Minnesota, Mississippi, Missouri, New Hampshire, New Jersey, New Mexico, North Dakota, Ohio, Oklahoma, Oregon, Pennsylvania, South Carolina, South Dakota, Tennessee, Utah, Vermont, Virginia, Wisconsin
- O 10 States Do Not Meet Goal California, Connecticut, Hawaii, Illinois, Iowa, Kansas, Kentucky, Montana, Nebraska, Nevada

Goal Components

(The factors considered in determining the states' rating for the goal.)

- The state should offer fully certified teachers moving from other states standard licenses, without using transcript analysis or recency requirements as a means of judging eligibility. The state can and should require evidence of good standing in previous employment.
- The state should uphold its standards for all teachers by insisting that certified teachers coming from other states meet the incoming state's testing requirements.
- The state should accord the same license to teachers from other states who completed an approved alternate route program as it accords teachers prepared in a traditional preparation program.

Rationale

- See appendix for detailed rationale.
- Using transcripts to judge teacher competency provides little value.
- Testing requirements should be upheld, not waived.
- Signing on to the NASDTEC Interstate Agreement at least signals a state's willingness to consider portability.
- States licensing out-of-state teachers should not differentiate between experienced teachers prepared in alternate routes and those prepared in traditional programs.

SUPPORTING RESEARCH

 Research citations to support this goal are available at www.nctq.org/stpy/citations.

Area 2: Goal E Michigan Analysis



State Meets a Small Part of Goal

ANALYSIS

Teachers with valid, out-of-state certificates are eligible for Michigan's professional certificate.

In addition to three years of teaching experience, applicants who completed a teacher preparation program outside the state of Michigan must meet the state's reading requirement with six semester credit hours of reading methods for an elementary level certificate, or three such hours for a secondary level certificate. They must also have completed 18 semester credit hours in an approved master's program after issuance of the initial license or hold an approved outof-state master's or higher degree.

Also, transcripts are required for all out-of-state teachers. It is not clear whether the state analyzes transcripts to determine whether a teacher was prepared through a traditional or alternate route, or whether additional coursework will be required.

Regrettably, Michigan grants a waiver for its licensing tests to any out-of-state teacher with three years of experience who also satisfies the reading and higher education coursework requirements.

While Michigan has signed on to a provision in the NASDTEC (National Association of State Directors of Teacher Education and Certification) Interstate Agreement designed to facilitate licensure reciprocity for alternate route teachers with more than three years of experience, it has not signed on to an agreement recognizing less than three years of experience. The state has, however, indicated its willingness to support the portability of teacher licenses by signing other provisions of the Interstate Agreement. While signing this agreement does not ensure that a state will provide unconditional reciprocity, it is, at the very least, symbolically important.

SUPPORTING RESEARCH

Michigan Revised School Code 380.1531 http://www.michigan.gov/documents/ provprofapp_132156_7.pdf www.nasdtec.org

RECOMMENDATION

Michigan meets only a small part of this goal. While the state's reading requirement is reasonable, it should take steps to ensure the coursework focuses on the science of reading instruction (see Goal 1-C) and that it inserts flexibility into its policy by allowing a test-out option. Michigan should reconsider its higher education coursework requirement, as it is unlikely to positively affect a teacher's effectiveness, and such a requirement may deter effective teachers from applying for licensure in the state.

Michigan should also consider discontinuing its requirement for the submission of transcripts. Transcript analysis is likely to result in additional coursework requirements, even for traditionally prepared teachers; alternate route teachers, on the other hand, may have to begin anew, repeating some, most or all of a teacher preparation program in Michigan. Regardless of whether a teacher was prepared through a traditional or alternate route, all certified out-of-state teachers should receive equal treatment.

The state should also uphold its standards for all teachers and insist that out-of-state teachers meet its own testing requirements. The state takes considerable risk by granting a waiver for its licensing tests to any out-of-state teacher who has three years of teaching experience and satisfies the reading and higher education coursework requirements. The state should not provide any waivers of its teacher tests unless an applicant can provide evidence of a passing score under its own standards.

Although state-specific policy does not mention recency requirements, Michigan has agreed to a NASDTEC provision that requires 27 months of experience during the last seven years. The state is commended for signing the Interstate Agreement signaling its willingness to support portability, but Michigan should not create additional obstacles to licensure reciprocity for teachers with valid licenses who may lack recent teaching experience. Furthermore, Michigan should ensure that the requirement of 27 months of experience does not preclude fully certified alternate route teachers who have completed their preparation from obtaining reciprocal licensure. For example, certified Teach For America teachers who have fulfilled their two-year commitment in other states should be eligible for licensure in Michigan.

MICHIGAN RESPONSE TO ANALYSIS

Michigan asserted that it will "continue to require the submission of transcripts as valid documentation of program completion as there are cases of fraud where individuals duplicate certificates and add their own names. Not requiring transcripts might result in an audit finding by state auditors."

LAST WORD

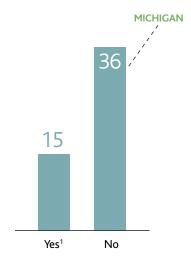
If the state feels that transcripts are the only way to avoid cases of fraud, it should stipulate in regulation that transcripts are only evaluated as evidence of program completion and that course evaluation is not permitted.



Alabama makes teacher licenses fully portable among states by not specifying any additional coursework or recency requirements to determine eligibility for either traditional or alternate route teachers. The state also does not grant any waivers of its testing requirements and appropriately requires all out-of-state teachers to meet Alabama's passing scores on assessments. It has also signed on to the NASDTEC agreement, signaling the state's willingness to consider licensure reciprocity for teachers from other states.

Figure 53

Do states require all out-of-state teachers to pass their licensure tests?



¹ Alabama, Alaska, Idaho, Massachusetts, Minnesota, New Jersey, New York, North Dakota, Ohio, Pennsylvania, South Dakota, Texas, Utah, Washington, Wisconsin



Do states treat out of	ther ther suppression of the sup	State specifies different to the teachers for all a	ate the
Do states treat out-of-steachers the same when	ther	feren freen	State has policies with
they were prepared in a	ner 4	16 (16) (18) (18) (18) (18) (18) (18) (18) (18) (18) (18) (18) (18) (18) (18) (18) (18) (18)	licies Teate
traditional or an alterna	ats t	Pecifi Pents Thers	as po
route program?	te te	ate special strange of the special strange of	ate h entia Item
Toute program:	Stal	13 de 14 de 15 de	St. St.
Alabama			
Alaska			
Arizona			
Arkansas			
California			
Colorado			
Connecticut			
Delaware			
District of Columbia			
Florida			
Georgia			
Hawaii			
Idaho			
Illinois			
Indiana			
Iowa			
Kansas			
Kentucky			
Louisiana			
Maine			
Maryland			
Massachusetts			
MICHIGAN			
Minnesota			
Mississippi			
Missouri			
Montana			
Nebraska			
Nevada			
New Hampshire			
New Jersey			
New Mexico			
New York			
North Carolina			
North Dakota			
Ohio			
Oklahoma			
Oregon			
Pennsylvania			
Rhode Island			
South Carolina			
South Dakota			
Tennessee			
Texas			
Utah			
Vermont			
Virginia			
Washington			
West Virginia			
Wisconsin			
Wyoming			
	6	7	

Area 3: Identifying Effective Teachers

Goal A – State Data Systems

The state should develop a data system that contributes some of the evidence needed to assess teacher effectiveness.

Goal Components

(The factors considered in determining the states' rating for the goal.)

- The state should establish a longitudinal data system with at least the following key components:
 - A unique statewide student identifier number that connects student data across key databases across years;
 - A unique teacher identifier system that can match individual teacher records with individual student records; and
 - An assessment system that can match individual student test records from year to year in order to measure academic growth.
- 2. Value-added data provided through the state's longitudinal data system should be considered among the criteria used to determine teachers' effectiveness.

Rationale

- See appendix for detailed rationale.
- Value-added analysis connects student data to teacher data to measure achievement and performance.
- There are a number of responsible uses for value-added analysis.

SUPPORTING RESEARCH

 Research citations to support this goal are available at www.nctq.org/stpy/citations.

Figure 56 How States are Faring in the Development of Data Systems **Best Practice State** Tennessee States Meet Goal States Nearly Meet Goal Louisiana, Ohio 18 States Partly Meet Goal Alabama, Arkansas, Delaware, Florida, Georgia, Hawaii, Kentucky, Mississippi, Missouri, New Mexico, North Carolina, Oklahoma, Pennsylvania, Rhode Island, South Carolina, Utah, West Virginia, Wyoming 28 States Meet a Small Part of Goal Alaska, Arizona, California, Colorado, Connecticut, District of Columbia, Idaho, Illinois, Indiana, Iowa, Kansas, Maine, Massachusetts, MICHIGAN, Minnesota, Montana, Nebraska, New Hampshire, New Jersey, New York, North Dakota, Oregon, South Dakota, Texas, Vermont, Virginia, Washington, Wisconsin States Do Not Meet Goal Maryland, Nevada

Area 3: Goal A Michigan Analysis



State Meets a Small Part of Goal

ANALYSIS

Michigan does not have a data system that can be used to provide evidence of teacher effectiveness.

However, Michigan does have two of three necessary elements that would allow for the development of a student- and teacher-level longitudinal data system. The state has assigned unique student identifiers that connect student data across key databases across years. It also has the capacity to match student test records from year to year in order to measure student academic growth.

Although Michigan assigns teacher identification numbers, it cannot match individual teacher records with individual student records.

SUPPORTING RESEARCH

www.dataqualitycampaign.org

RECOMMENDATION

Michigan meets only a small part of this goal. The state should be able to use its assigned teacher identifiers to match individual teacher records with individual student records, thus enabling the development of valueadded analysis. The state should also support the use of value-added data to provide part of the evidence of teacher effectiveness, particularly for decisions about granting teachers tenure. Value-added data are also important and necessary for local districts adopting performance pay plans to reliably measure individual teacher and overall school performance.

MICHIGAN RESPONSE TO ANALYSIS

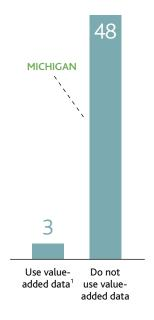
Michigan had no comment on this goal.



Tennessee not only has all three elements of a student- and teacher-level longitudinal data systemunique student identifiers that connect student data across key databases across years, unique teacher identifiers that enable the state to match individual teacher records with individual student records and the capacity to match student test records from year to year so as to measure student academic growth-but it is also the only state that uses this value-added data to measure teacher effectiveness by isolating each teacher's impact on individual students' academic growth. It translates this impact into a "teacher effect" score and then uses it as part of a teacher's evaluation.

Figure 57

Do states use value-added data as a criterion for assessing teacher effectiveness?



¹ Louisiana uses value-added data to assess certain aspects of teacher effectiveness; however, this information is not used to decide tenure. Ohio uses value-added data to improve classroom instruction; however, it is not clear whether this information plays a role in teacher evaluations. Tennessee uses value-added data to measure teacher effectiveness by isolating the impact each teacher has on individual students' academic growth, which can be used as part of a teacher's evaluation.

Figure 58

² New York prohibits the use of student-achievement data in teacher tenure decisions.



¹ Nevada prohibits the use of value-added data in teacher evaluations.

Area 3: Identifying Effective Teachers

Goal B – Evaluation of Effectiveness

The state should require instructional effectiveness to be the preponderant criterion of any teacher evaluation.

Figure 59 How States are Faring in Evaluating Teacher Effectiveness



- 1 Best Practice State Florida
- States Meet Goal South Carolina, Tennessee, Texas
- States Nearly Meet Goal
- 11 States Partly Meet Goal
 Alabama, Connecticut, Delaware, Georgia,
 Iowa, Mississippi, Missouri, New Jersey,
 North Carolina, Oklahoma, Utah
- Alaska, Arizona, California, Colorado, Hawaii, Illinois, Kansas, Kentucky, Louisiana, Maryland, Massachusetts, MICHIGAN, Minnesota, Nebraska, Nevada, New Mexico, Ohio, Pennsylvania, Virginia, Washington, West Virginia, Wisconsin
- States Do Not Meet Goal Arkansas, District of Columbia, Idaho, Indiana, Maine, Montana, New Hampshire, New York, North Dakota, Oregon, Rhode Island, South Dakota, Vermont, Wyoming

Goal Components

(The factors considered in determining the states' rating for the goal.)

- The state should either require a common evaluation instrument in which evidence of student learning is the most significant criterion or should specifically require that student learning be the preponderant consideration in local evaluation processes. Evaluation instruments, whether state or locally developed, should be structured so as to preclude a teacher from receiving a satisfactory rating if found ineffective in the classroom.
- 2. Evaluation instruments should require classroom observations that focus on and document the effectiveness of instruction.
- Teacher evaluations should consider objective evidence of student learning, including not only standardized test scores, but also classroombased artifacts such as tests, quizzes and student work.

Rationale

- See appendix for detailed rationale.
- Teachers should be judged primarily by their impact on students.

SUPPORTING RESEARCH

► Research citations to support this goal are available at www.nctq.org/stpy/citations.

Area 3: Goal B Michigan Analysis



State Meets a Small Part of Goal

ANALYSIS

Michigan does not require instructional effectiveness to be the *preponderant* criterion of any teacher evaluation. Michigan policy requires local districts to conduct teacher evaluations that require at least two classroom observations. For those teachers who previously failed a teacher evaluation and are now operating under an individualized development plan, the evaluation includes an assessment of how well the teacher achieved the goals set out in the plan.

State policy does not articulate the content of the teacher evaluations; there is no mention of basing teacher evaluations on a preponderance of subjective and objective evidence of student learning.

SUPPORTING RESEARCH

Michigan Teacher Tenure Act: MCL 38.83a; MSA 15.1993 http://www.michigan.gov/documents/ teachtenact_12579_7.pdf

RECOMMENDATION

Michigan meets only a small part of this goal. Michigan is commended for requiring classroom observation, but the state should consider being explicit about the content of its teacher evaluations and insist that local districts use evidence of student learning garnered through objective measures such as standardized test results, in addition to subjective measures, as the preponderant criterion of teacher evaluations. The state should also ensure that evaluation instruments do not permit teachers found ineffective in the classroom to receive satisfactory ratings.

MICHIGAN RESPONSE TO ANALYSIS

		/ 4	1
Figure 60	include	includ	e the
Do states consider	in to , 100	uires eraluation Djective measures of tearning	700 0 7 0 0 7 0 0 7 0 0 0
classroom effectivenes	luatic Serva	aluat e me	ride rania rt cri
as part of teacher	S eva,	es ev. ectiv	uires evidence ndeaming to recent criter
evaluations?	Requires evaluation to include	Requir any obj student	Requisited by the student of the stu
Alabama			
Alaska			
Arizona			
Arkansas			
California			
Colorado			
Connecticut Delaware			
Delaware District of Columbia			
Florida			
Georgia			
Hawaii			
Idaho			
Illinois			
Indiana			
lowa			
Kansas			
Kentucky			
Louisiana ¹			
Maine			
Maryland			
Massachusetts			
MICHIGAN			
Minnesota ²			
Mississippi			
Missouri			
Montana Nebraska			
Nevada			
New Hampshire			
New Jersey			
New Mexico			
New York	_		
North Carolina			
North Dakota			
Ohio			
Oklahoma			
Oregon			
Pennsylvania			
Rhode Island			
South Carolina			
South Dakota			
Tennessee			
Texas			
Utah			
Vermont			
Virginia Washington			
West Virginia			
Wisconsin			
Wyoming			
	20	16	
	30	16	4



Florida explicitly requires teacher evaluations to be based primarily on evidence of student learning. The state requires evaluations to rely on classroom observations as well as objective measures of student learning, including state assessment data. South Carolina, Tennessee and Texas also structure their formal evaluations so that teachers cannot get an overall satisfactory rating unless they also get a satisfactory rating on classroom effectiveness

Figure 61

Sources of objective evidence of student learning

Many educators struggle to identify possible sources of objective student data. Here are some examples:

- Standardized test scores
- Periodic diagnostic assessments
- Benchmark assessments that show student growth
- Artifacts of student work connected to specific student learning standards that are randomly selected for review by the principal or senior faculty, scored using rubrics and descriptors
- Examples of typical assignments, assessed for their quality and rigor
- Periodic checks on progress with the curriculum coupled with evidence of student mastery of the curriculum from quizzes, tests and exams

Figure 60

- 1 Louisiana has an optional teacher evaluation system that does make explicit the need to include objective measures of student learning as part of the teacher evaluation.
- 2 Minnesota has implemented an optional teacher evaluation system based on evidence of student learning as measured by classroom observations and objective measures, such as student achievement data.

Figure 62	All districts must use state	Districts must use state by state quivalent ment	50 /	State provides Building 6.	ing /
Do states direct ho	W tets	state	State approves locally	tance	State has no role in institution
teachers should be	st us		to,	selic Fe L	'mer
evaluated?	s mu instru	mus dins	oves	7 Z Z	no ro instru
evaluates.	strict Ded,	lope s	/da	Pot s	has
	4/1 dj.	S. 66. 66. 66. 66. 66. 66. 66. 66. 66. 6	State evelo	Stat foes evelo	State 'alua
Alabama	\ \ \ \ \ \ \ \ \ \ \ \ \ \ \ \ \ \ \	- D	/ ''\ 6 /	/ °6	7 7 6
Alaska					
Arizona					
Arkansas					
California					
Colorado		- H			
Connecticut	П				$\overline{\Box}$
Delaware					
District of Columbia					1
Florida					
Georgia					
Hawaii					
Idaho					
Illinois					
Indiana					
lowa					
Kansas					
Kentucky					
Louisiana					
Maine					
Maryland					
Massachusetts					
MICHIGAN					
Minnesota					
Mississippi Missouri					
Montana					1
Nebraska					
Nevada					
New Hampshire					
New Jersey					
New Mexico					
New York	_				П
North Carolina					
North Dakota					
Ohio					
Oklahoma					
Oregon					
Pennsylvania					
Rhode Island					1
South Carolina					
South Dakota					1
Tennessee					
Texas					
Utah					
Vermont					
Virginia					
Washington					
West Virginia					
Wisconsin					
Wyoming					
	9	3	2	17	20

Figure 62
1 The state has no policy regarding any aspect of teacher evaluations.

Area 3: Identifying Effective Teachers

Goal C – Frequency of Evaluations

The state should require annual evaluations of all teachers and multiple evaluations of all new teachers.

Figure 63 How States are Faring in Frequency of Evaluations 1 Best Practice State Oklahoma

States Meet Goal

- Idaho, Nevada, New Jersey, North Dakota, Washington
- 4 States Nearly Meet Goal Arizona, Arkansas, Pennsylvania, Wyoming
- 14 States Partly Meet Goal
 Alabama, Connecticut, Delaware, Florida,
 Georgia, Kansas, Kentucky, Maryland,
 Nebraska, New Mexico, New York, Ohio,
 South Carolina, West Virginia
- 6 States Meet a Small Part of Goal Indiana, Minnesota, Missouri, North Carolina, Tennessee, Utah
- Alaska, California, Colorado,
 District of Columbia, Hawaii, Illinois,
 Iowa, Louisiana, Maine, Massachusetts,
 MICHIGAN, Mississippi, Montana,
 New Hampshire, Oregon, Rhode Island,
 South Dakota, Texas, Vermont, Virginia,
 Wisconsin

Goal Components

(The factors considered in determining the states' rating for the goal.)

- The state should require that all nonprobationary teachers receive a formal evaluation annually.
- The state should require that all new, nonpermanent teachers receive a minimum of two formal evaluations annually. At least one evaluation should occur during the first half of the school year.

Rationale

- ▶ See appendix for detailed rationale.
- Annual evaluations are standard practice in most professional jobs.
- Evaluations are especially important for new teachers.

SUPPORTING RESEARCH

Research citations to support this goal are available at www.nctq.org/stpy/citations.

Area 3: Goal C Michigan Analysis

State Does Not Meet Goal

ANALYSIS

Michigan requires new teachers to be formally evaluated once a year. Although the state requires that this year-end evaluation be based on at least two classroom observations held at least 60 days apart, the state's policy does not include any guidelines on when these observations should occur.

Tenured teachers in Michigan must be evaluated once every three years.

SUPPORTING RESEARCH

Michigan Statute, MCL 38.83a and 38.93

RECOMMENDATION

Michigan does not meet this goal. The state should require that all new, probationary teachers be formally evaluated at least twice annually and that the first evaluation occur within the first half of their first school year. By doing so, the state will ensure that local districts more efficiently determine whether new teachers are demonstrating appropriate classroom skills. The point of requiring that one evaluation occur early in the year is to be able to immediately offer feedback and support to new teachers, especially if the observation indicates any unsatisfactory performance. That way, the teacher and school or district leadership can implement a plan for improvement, rather than potentially allow an ineffective new teacher to remain in the classroom without any evaluation until late in the year.

Michigan should also require annual formal evaluations for all nonprobationary teachers.

MICHIGAN RESPONSE TO ANALYSIS

Figure 64 Do states require districts to evaluate all veteran teachers each year? Yes No Alabama Alaska1 Arizona Arkansas California Colorado Connecticut Delaware District of Columbia Florida Georgia Hawaii Idaho Illinois Indiana Iowa Kansas Kentucky Louisiana Maine Maryland Massachusetts **MICHIGAN** Minnesota² Mississippi Missouri Montana Nebraska Nevada New Hampshire New Jersey New Mexico **New York** North Carolina³ North Dakota Ohio Oklahoma Oregon Pennsylvania Rhode Island South Carolina South Dakota Tennessee Texas4 Utah Vermont Virginia Washington West Virginia Wisconsin Wyoming 15 36



Oklahoma not only requires that new teachers be evaluated twice a year, but it also articulates that the first evaluation must be completed by November 15. This allows new teacher performance to be assessed early in the year with an unsatisfactory performance addressed by an improvement plan. Oklahoma also requires that nonprobationary teachers are evaluated annually.

Figure 65

Do states require districts to evaluate all veteran teachers each year?

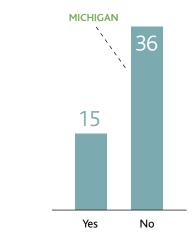


Figure 64 and 65

- 1 Teachers in Alaska who exceed performance standards can waive annual evaluation; they are evaluated every two years.
- 2 Minnesota requires multiple evaluations per year for teachers who participate in the optional QComp program.
- 3 North Carolina allows districts to grant waivers to its annual evaluation requirement.
- 4 Texas's annual evaluation may be waived for teachers rated proficient on most recent evaluation.

Figure 66

How many times do states require districts to evaluate a new teacher during a school year?

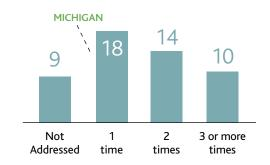
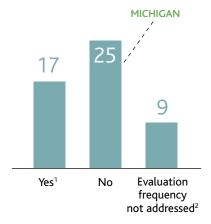


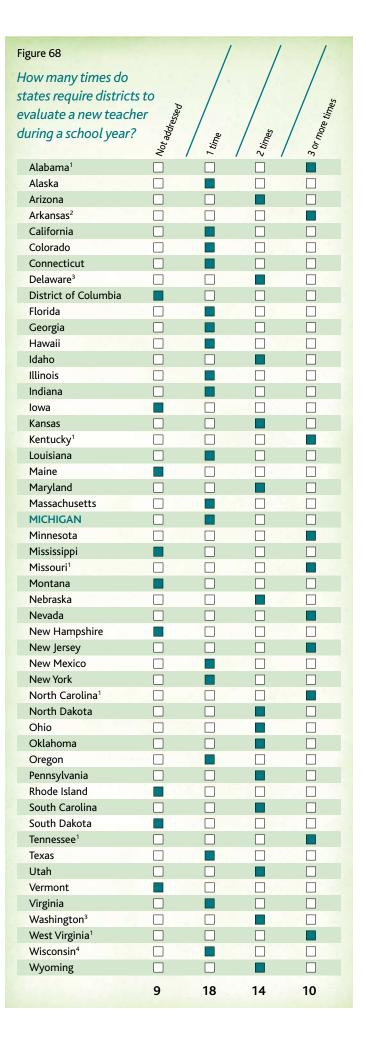
Figure 67
Do states require districts to evaluate new teachers early in the school year?



- 1 Alabama, Arkansas, Delaware, Idaho, Indiana, Kansas, Kentucky, Maryland, Nebraska, Nevada, New Jersey, North Dakota, Ohio, Oklahoma, South Carolina, Washington, West Virginia
- 2 District of Columbia, Iowa, Maine, Mississippi, Montana, New Hampshire, Rhode Island, South Dakota, Vermont

Figure 68

- 1 State requires multiple observations followed by post-observation conferences.
- 2 The state's mentoring program requires multiple observations followed by formative feedback.
- 3 State requires two observations followed by post-observation conferences.
- 4 Only applies to first-year teachers



Area 3: Identifying Effective Teachers

Goal D - Tenure

The state should require that tenure decisions be meaningful.

Figure 69 How States are Faring on Tenure **Best Practice States** States Meet Goal States Nearly Meet Goal States Partly Meet Goal 11 States Meet a Small Part of Goal Connecticut, Illinois, Indiana, Iowa, Kentucky, MICHIGAN, Minnesota, Missouri, New Mexico. North Carolina. Ohio 40 States Do Not Meet Goal Alabama, Alaska, Arizona, Arkansas, California, Colorado, Delaware, District of Columbia, Florida, Georgia, Hawaii, Idaho, Kansas, Louisiana, Maine, Maryland, Massachusetts, Mississippi, Montana, Nebraska, Nevada, New Hampshire, New Jersey, New York, North Dakota, Oklahoma, Oregon, Pennsylvania, Rhode Island, South Carolina, South Dakota, Tennessee, Texas, Utah, Vermont, Virginia, Washington, West Virginia, Wisconsin, Wyoming

Goal Components

(The factors considered in determining the states' rating for the goal.)

- A teacher should be eligible for tenure after a certain number of years of service, but tenure should not be granted automatically at that juncture.
- The state should articulate a process, such as a hearing, that local districts must administer in considering the evidence and deciding whether a teacher should receive tenure.
- 3. Evidence of effectiveness should be the preponderant criterion in tenure decisions.
- 4. The minimum years of service needed to achieve tenure should allow sufficient data to be accumulated on which to base tenure decisions; five years is the ideal minimum.

Rationale

- ▶ See appendix for detailed rationale.
- Tenure should be a significant and consequential milestone in a teacher's career.

SUPPORTING RESEARCH

► Research citations to support this goal are available at www.nctq.org/stpy/citations.

Area 3: Goal D Michigan Analysis



State Meets a Small Part of Goal

ANALYSIS

Michigan does not require any process to ensure that tenure decisions are meaningful.

Michigan has a four-year probationary period for new teachers. Also, teacher tenure is not automatically portable from one school district to another. There is no indication that at the conclusion of this period any additional process evaluating cumulative evidence of teacher effectiveness is required for tenure. The awarding of tenure appears to be virtually automatic. A tenured teacher who moves from one local district to another is returned to probationary status for a maximum of two years unless the district waives this stipulation.

SUPPORTING RESEARCH

Teacher Tenure Act, Articles II and III http://www. michigan.gov/documents/teachtenact_12579_7.pdf

RECOMMENDATION

Michigan meets only a small part of this goal. The awarding of tenure is a milestone in every teacher's career and should be afforded the consideration it deserves, regardless of whether the state is bestowing a lifetime or limited-term position. The current requirement of a four-year probationary period is a reasonable amount of time to lay the groundwork for the collection of data, but the state should consider extending the minimum probationary period for tenure to five years, allowing the accumulation of sufficient data to support more meaningful decisions. Michigan is commended for its policy preventing automatic portability of tenure, which provides districts with greater discretion over new hires.

However, although it is appropriate for teachers to achieve tenure after a certain number of years, tenure should not automatically be granted at this juncture. To justify this leap in professional standing, most notably a tremendous advantage in due process, the state should identify a process, such as a hearing, that local districts would be required to administer, where the cumulative evidence of teacher effectiveness would be considered for each teacher and a determination made of whether to award tenure. Teacher effectiveness in the classroom, rather than years of experience, should be the *preponderant* criterion in tenure decisions.

MICHIGAN RESPONSE TO ANALYSIS

Michigan had no comment on this goal.

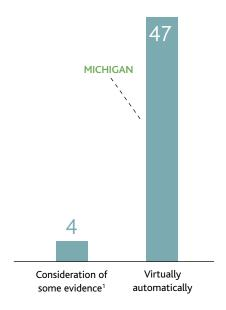




Unfortunately, NCTQ cannot highlight any state's policy in this area. All states need to improve how tenure is awarded, but four states have policies that are initial steps in the right direction. Iowa and New Mexico require the consideration of some evidence of teacher performance when making tenure decisions, although it is not the preponderant criterion. Minnesota requires local school boards to consult with peer review committees that evaluate probationary teachers, but there is no requirement that teacher effectiveness must be considered. New policy in North Carolina requires teachers to achieve a minimum "proficient" rating on all five of the state's professional teaching standards on their annual evaluations in order to be recommended for tenure. Regrettably, evidence of student learning is not the preponderant criterion in the evaluation.

Figure 71

How are tenure decisions made?



1 lowa, New Mexico and North Carolina require some evidence of teacher performance, although evidence of student learning is not the preponderant criterion. Minnesota requires a peer review process, but does not specify that the review include classroom effectiveness.

Figure 70

- 1 The probationary period must not exceed two years.
- 2 New teachers with three consecutive satisfactory evaluations may qualify for tenure after one year.

Area 3: Identifying Effective Teachers

Goal E – Licensure Advancement

The state should ensure that licensure advancement is based on evidence of effectiveness.

Goal Components

(The factors considered in determining the states' rating for the goal.)

- 1. The state should base advancement from a probationary to a nonprobationary license on evidence of classroom effectiveness.
- The state should not require teachers to fulfill general, nonspecific coursework requirements to advance from a probationary to a nonprobationary license.
- 3. The state should not require teachers to have an advanced degree as a condition of professional licensure.

Rationale

- See appendix for detailed rationale.
- The reason for probationary licensure should be to determine teacher effectiveness.
- Most state requirements for achieving permanent certification have not been shown to impact teacher effectiveness.

SUPPORTING RESEARCH

 Research citations to support this goal are available at www.nctq.org/stpy/citations.

Figure 72 How States are Faring on Licensure Advancement Best Practice State New Mexico States Meet Goal States Nearly Meet Goal 14 States Partly Meet Goal Arkansas, California, Indiana, Iowa, Kansas, Louisiana, North Carolina, Ohio, South Carolina, Tennessee, Utah, Vermont, Washington, Wisconsin 13 States Meet a Small Part of Goal Arizona, Colorado, Florida, Georgia, Illinois, Kentucky, Maine, Massachusetts, Nebraska, New Hampshire, New Jersey, Oklahoma, Rhode Island 23 States Do Not Meet Goal Alabama, Alaska, Connecticut Delaware, District of Columbia, Hawaii, Idaho, Maryland, MICHIGAN, Minnesota, Mississippi, Missouri, Montana, Nevada, New York, North Dakota, Oregon, Pennsylvania, South Dakota, Texas, Virginia, West Virginia, Wyoming

Area 3: Goal E Michigan Analysis



State Does Not Meet Goal

ANALYSIS

Michigan's requirements for moving from a probationary to a nonprobationary license include factors that have not been shown to advance teacher effectiveness.

To advance from a Provisional Certificate to a Professional Education Certificate, teachers are required to complete 18 semester hours in a planned course of study after the issuance of the Provisional Certificate, complete Michigan's reading requirement (six semester hours of teaching reading for elementary teachers or three semester hours for secondary teachers) and have three years of successful teaching experience.

SUPPORTING RESEARCH

MI ADC R. 390.1132

RECOMMENDATION

Michigan does not meet this goal. The state's licensure requirements are not based on factors that measure or advance teacher effectiveness. While targeted requirements such as Michigan's reading requirement may potentially expand teacher knowledge and improve teacher practice, general, nonspecific coursework requirements merely call for teachers to complete a certain amount of seat time. These vague requirements clearly do not correlate with teacher effectiveness and should be clarified for specificity. The state should require evidence of effectiveness to be a factor in determining whether teachers advance to the next licensure level.

MICHIGAN RESPONSE TO ANALYSIS

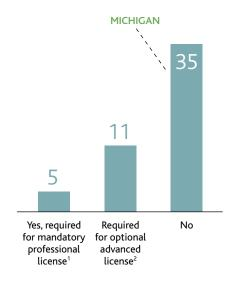
Figure 73	o ness serios	× /	. /
Do states require teachers t	0	Some evidence of test	Proponderant evidence of
	0	fecti of te	/den/
show evidence of effectiver	iess		s et s
before conferring profession	naı ş	Pevig	nder:
licensure?	,0 eV.	Some	
Alabama	< .	/ '\ / 	7 60
Alaska			
Arizona			
Arkansas			
California			
Colorado			
Connecticut			
Delaware			
District of Columbia			
Florida Georgia			
Hawaii			
Idaho			
Illinois			
Indiana			
lowa			
Kansas			
Kentucky			
Louisiana			
Maine			
Maryland Massachusetts			
MICHIGAN			
Minnesota			
Mississippi			
Missouri			
Montana			
Nebraska			
Nevada			
New Hampshire			
New Jersey New Mexico			
New York			-
North Carolina			
North Dakota			
Ohio			
Oklahoma			
Oregon			
Pennsylvania			
Rhode Island South Carolina			
South Carolina South Dakota			
Tennessee			
Texas			
Utah			
Vermont			
Virginia			
Washington			
West Virginia			
Wisconsin			
Wyoming			
	35	15	1



In addition to three years' teaching experience and completing the mentoring requirement, **New Mexico** requires new teachers to submit a professional development dossier to advance from the probationary to the nonprobationary certificate. The dossier is divided into five strands, including evidence of teacher effectiveness and evidence of student learning, and teachers must meet or exceed the standards in all strands to advance.

Figure 74

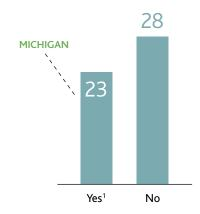
Do states require teachers to earn advanced degrees before conferring professional licensure?



- 1 Connecticut, Kentucky, Maryland, New York, Oregon all require a master's degree or coursework equivalent to a master's degree.
- 2 Alabama, Indiana, Iowa, Louisiana, Mississippi, Montana, Nebraska, New Mexico, South Carolina, Virginia, West Virginia

Figure 75

Do states require teachers to take additional, nonspecific coursework before conferring professional licensure?



1 Alabama, Alaska, Connecticut, District of Columbia, Idaho, Kentucky, Maryland, Michigan, Minnesota, Mississippi, Missouri, Montana, Nevada, New York, North Dakota, Oregon, Pennsylvania, South Dakota, Texas, Vermont, Virginia, West Virginia, Wyoming

Area 3: Identifying Effective Teachers

Goal F – Equitable Distribution

The state should contribute to the equitable distribution of teacher talent among schools in its districts by means of good reporting.

Goal Components

(The factors considered in determining the states' rating for the goal.)

The state should make the following data publicly available:

- 1. An index for each school that includes factors associated with teacher quality, such as:
 - teachers' average SAT or ACT scores;
 - the percentage of teachers failing basic skills licensure test at least once;
 - the percentage of teachers on emergency credentials;
 - average selectivity of teachers' undergraduate colleges; and
 - the percentage of new teachers;
- The percentage of highly qualified teachers, disaggregated both by individual school and by teaching area;
- The annual teacher absenteeism rate reported for the previous three years, disaggregated by individual school;
- 4. The average teacher turnover rate for the previous three years, disaggregated by individual school, by district and by reasons that teachers leave.

Rationale

- ▶ See appendix for detailed rationale.
- Distribution data should show more than just teachers' years of experience and highly qualified status.
- States need to report data at the level of the individual school.

SUPPORTING RESEARCH

 Research citations to support this goal are available at www.nctq.org/stpy/citations.

Figure 76 How States are Faring on Equitable Distribution **Best Practice States** States Meet Goal States Nearly Meet Goal States Partly Meet Goal Connecticut, New Jersey, New York, North Carolina, Rhode Island, South Carolina 34 States Meet a Small Part of Goal Alabama, Alaska, Arkansas, California, Colorado, Delaware, District of Columbia, Florida, Georgia, Hawaii, Illinois, Indiana, Kansas, Kentucky, Louisiana, Maine, Maryland, Massachusetts, Minnesota, Mississippi, Missouri, Montana, Nebraska, Nevada, New Mexico, Ohio, Oregon, South Dakota, Tennessee, Texas, Virginia, Washington, West Virginia, Wisconsin 11 States Do Not Meet Goal Arizona, Idaho, Iowa, MICHIGAN, New Hampshire, North Dakota, Oklahoma, Pennsylvania, Utah, Vermont, Wyoming

Area 3: Goal F Michigan Analysis



State Does Not Meet Goal

ANALYSIS

Comprehensive reporting may be the state's most important role for ensuring the equitable distribution of teachers among schools. Michigan does not report school-level data that can help support the equitable distribution of teacher talent.

Michigan does not collect or publicly report the data recommended by NCTQ. The state does not provide a school-level teacher quality index that demonstrates the academic background of a school's teachers and the ratio of new to veteran teachers. Michigan also does not report on teacher absenteeism or turnover rates.

Michigan does report on the percentage of highly qualified teachers. However, these data are only reported at the district and not at the school level. The state is commended for comparing the percentage of highly qualified teachers at high- and low-poverty schools statewide.

SUPPORTING RESEARCH

Michigan State Report Card http://www.michigan.gov/ documents/mde/State_Report_Card_ 2007-08_264321_7.pdf EOY 2008 Highly Qualified Teacher Report http://www.michigan.gov/cepi/ 0,1607,7-113-21423_30446---,00.html

RECOMMENDATION

Michigan does not meet this goal. The state should expand its data collection and reporting efforts to include other areas that would shine a light on the distribution of teachers both across and within districts. Individual school report cards should include an index of teacher quality with such data as teachers' average SAT or ACT scores, the percentage of teachers failing basic skills licensure tests at least once, the percentage of teachers on emergency credentials, the selectivity of teachers' undergraduate colleges and the percentage of new teachers. School report cards should also include teacher absenteeism and turnover rates. These data can be used to address issues of staff quality and stability. As Michigan does with highly qualified teachers, providing comparative data for schools with similar poverty and minority populations would yield an even more comprehensive picture of gaps in the equitable distribution of teachers.

MICHIGAN RESPONSE TO ANALYSIS

Michigan asserted that it "has implemented the collection, analysis and public reporting of the equitable distribution of teachers."

SUPPORTING RESEARCH

www.michigan.gov/documents/mde/ ltem_C_276993_7.pdf

LAST WORD

NCTQ acknowledges that Michigan has implemented an annual process for the collection and reporting of teacher distribution data. Unfortunately, the cited report includes only the data described in NCTQ's analysis. Michigan should consider expanding the data collected and analyzed and reporting at the school, not just at the district, level.

Figure 77 Does Michigan publicly report school-level data about teachers?	
An index for each school that includes factors associated with teacher quality	NO
Percentage of teachers on emergency credentials ¹	NO
Percentage of new teachers ¹	NO
Percentage of highly qualified teachers	NO
Annual turnover rate	NO
Teacher absenteeism rate	NO

¹ Ideally, percentage of new teachers and percentage of teachers on emergency credentials would be incorporated into a teacher quality index.

Figure 78 Do states publicly report school-level data about teachers? Alabama	Figure 78			/	/ /		/ /	,
Alaska	Do states publicly	Š	ted that	£ /	/ /5/6	hified		
Alaska	Do states publicly	1,50%	SOCia) 1	ials /	feach,	mb /	ر ا	n rate
Alaska	report school-level	react ore	Tuality /	edent.	new.		teo!	Sist
Alaska	data about teachers?	Jex fo		7 / 8		, mu	abser	
Alaska		Anin Idud It te	ercen,	, cente	srcen rchers	/lenu ₁	acher /	
Alaska	AL I	~ 2	/ 4.8	/ % /		4	/ ~	
Arkansas	Aldudilid							
Arkansas								
California Colorado Connecticut Delaware District of Columbia Florida Georgia Hawaii Ildaho Illinois Indiana Iowa Iowa Iowa Indiana Iowa Indiana Iowa Indiana Iowa Indiana Iowa Indiana Iowa Indiana Iowa Iowa Iowa Iowa Iowa Iowa Iowa Iow						П		
Connecticut								
Delaware	Colorado							
District of Columbia	Connecticut							
Florida								
Georgia								
Hawaii								
Idaho								
Illinois								
Indiana								
Iowa								
Kentucky <						П		
Louisiana	Kansas							
Maine	Kentucky							
Maryland	Louisiana							
MICHIGAN	Maine							
MICHIGAN								
Minnesota								
Mississippi					Щ			
Missouri								
Montana Nebraska Nevada New Hampshire New Jersey New Mexico New York North Carolina North Dakota Ohio Oklahoma Oregon Pennsylvania Rhode Island South Carolina South Dakota Tennessee Texas Utah Vermont Virginia West Virginia Wisconsin	* * * * * * * * * * * * * * * * * * * *							
Nebraska								
New Hampshire						П		
New Jersey								
New Mexico	New Hampshire							
New York <								
North Carolina North Dakota								
North Dakota								
Ohio								
Oklahoma								
Oregon								
Pennsylvania Rhode Island South Carolina South Dakota Tennessee Texas Utah Vermont Virginia Washington West Virginia Wisconsin Wyoming								
Rhode Island South Carolina South Dakota Tennessee Texas Utah Vermont Virginia Washington West Virginia Wisconsin Wyoming						П		
South Dakota								
Tennessee	South Carolina							
Texas	South Dakota							
Utah Vermont Virginia Washington West Virginia Wisconsin Wyoming								
Vermont								
Virginia Washington West Virginia Wisconsin Wyoming								
Washington								
West Virginia								
Wisconsin								
Wyoming	_							
0 10 10 39 / 5		0	10	10	20	7	_	
		U	10	10	צכ	- 1	5	



No state has an outstanding record when it comes to public reporting of teacher data that can help to ameliorate inequities in teacher quality. However, Connecticut, New Jersey, New York, North Carolina, Rhode Island and South Carolina report more school-level data than other states. Each of these states reports four of the five following factors at the school level: the percentage of teachers on emergency credentials, the percentage of new teachers, the percentage of highly qualified teachers, the annual absenteeism rate and the average teacher turnover rate.

¹ Ideally, percentage of new teachers and percentage of teachers on emergency credentials would be incorporated into a teacher quality index.

Area 4: Retaining Effective Teachers

Goal A – Induction

The state should require effective induction for all new teachers, with special emphasis on teachers in high-needs schools.

Goal Components

(The factors considered in determining the states' rating for the goal.)

- 1. The state should require that new teachers receive a high-quality mentoring experience.
- The state should ensure that new teachers receive mentoring of sufficient frequency and duration, especially in the first critical weeks of school.
- Mentors should be carefully selected based on evidence of their own classroom effectiveness and subject-matter expertise. Mentors should be trained, and their performance as mentors should be evaluated.
- 4. Induction programs should include only strategies that can be successfully implemented even in a poorly managed school. Such strategies include intensive mentoring, seminars appropriate to grade level or subject area, a reduced teaching load and frequent release time to observe other teachers.

Rationale

- See appendix for detailed rationale.
- Too many new teachers are left to "sink or swim" when they begin teaching.
- Vague requirements simply to provide mentoring are insufficient.
- New teachers in high-needs schools particularly need quality mentoring.

SUPPORTING RESEARCH

 Research citations to support this goal are available at www.nctq.org/stpy/citations.

Figure 79 How States are Faring on Induction **Best Practice State** South Carolina States Meet Goal Alabama, Arkansas, Indiana, Kentucky, Louisiana, Massachusetts, New Jersey, North Carolina, West Virginia 15 States Nearly Meet Goal California, Colorado, Delaware, Iowa, Kansas, Maine, MICHIGAN, Mississippi, Missouri, Nebraska, New York, Oklahoma, Rhode Island, Utah, Virginia 10 States Partly Meet Goal Alaska, Arizona, Illinois, Maryland, New Mexico, Ohio, Pennsylvania, Tennessee, Washington, Wisconsin States Meet a Small Part of Goal Florida, Hawaii, Idaho, Montana, North Dakota, South Dakota, Texas States Do Not Meet Goal Connecticut, District of Columbia, Georgia, Minnesota, Nevada, New Hampshire, Oregon, Vermont, Wyoming

Area 4: Goal A Michigan Analysis



State Nearly Meets Goal

ANALYSIS

Michigan requires that all new teachers receive mentoring. The state mandates mentors for all beginning teachers throughout the first three years of their employment. New teachers are also required to participate in at least 15 days of professional development as well as regional seminars conducted by master teachers and other mentors.

SUPPORTING RESEARCH

Teacher Induction and Mentoring Program Standards http://www.michigan.gov/documents/TeacherInductio n&MentoringProgramStds_SBE_1_84349_7.13.04.pdf Michigan State Revised School Code Act of 1976: 380.1526 http://www.legislature.mi.gov/documents/ mcl/pdf/mcl-act-451-of-1976.pdf

RECOMMENDATION

Michigan nearly meets this goal. To ensure a quality program, the state should mandate more specific requirements. For example, Michigan should set a timeline in which mentors are assigned to all new teachers throughout the state, soon after the commencing of teaching, to offer support during those critical first weeks of school. Mentors should be required to be trained in a content area or grade level similar to that of the new teachers, and the state should also offer specifics on release time or reducing teaching responsibilities. To attract the most qualified participants to the mentor program, guaranteed compensation is a wise inclusion.

MICHIGAN RESPONSE TO ANALYSIS

Michigan recognized the factual accuracy of our analysis.

Does Michigan policy articulate the elements of an effective induction program?	
Mentoring for all new teachers	YES
Mentoring of sufficient frequency and duration	YES
Mentoring provided at beginning of school year	NO
Careful selection of mentors	NO
Mentors must be trained	YES
Mentors must be evaluated	NO
Mentor is compensated	YES
Use of a variety of effective induction strategies	YES

Figure 80



South Carolina requires that all new teachers, prior to the start of the school year, be assigned mentors for at least one year. Districts carefully select mentors, who must undergo additional training, based on experience and similar certifications and grade levels. Adequate release time is mandated by the state so that mentors and new teachers may observe each other in the classroom, collaborate on effective teaching techniques and develop professional growth plans. Mentor evaluations are mandatory and stipends are recommended.

Figure 81

Do states have policies that articulate the elements of effective induction?

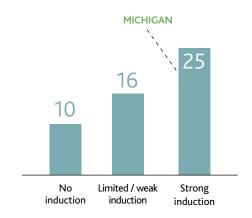


Figure 82		/	/
Do states have policies	that	☐ Limited/weak induction	
articulate the elements		tuctii	
	50)	* in	Ction
effective induction?	uctic	/ We	,indu
	of No induction	, mite	Strong induction
Alabama	~	/ 7 /	<i>δ</i> ′
Alaska			
Arizona			
Arkansas			
California			
Colorado			
Connecticut			
Delaware			
District of Columbia			
Florida			
Georgia Hawaii			
Idaho			
Illinois			
Indiana			
lowa			
Kansas			
Kentucky			
Louisiana			
Maine			
Maryland			
Massachusetts			
MICHIGAN			
Minnesota			
Mississippi Missouri			
Montana			
Nebraska			
Nevada		- i	Ī
New Hampshire			
New Jersey			
New Mexico			
New York			
North Carolina			
North Dakota			
Ohio			
Oklahoma			
Oregon Pennsylvania			
Rhode Island			
South Carolina	\Box	- i	
South Dakota			
Tennessee			
Texas			
Utah			
Vermont			
Virginia			
Washington			
West Virginia Wisconsin			
Wyoming			
vvyonning .		_	
	10	16	25

Area 4: Retaining Effective Teachers

Goal B – Pay Scales

The state should give local districts full authority for pay scales, eliminating potential barriers such as state salary schedules and other regulations that control how districts pay teachers.

Figure 83 How States are Faring in Pay Scales **Best Practice States** States Meet Goal State Nearly Meets Goal Minnesota 30 States Partly Meet Goal Alaska, Arizona, California, Colorado, Connecticut, District of Columbia, Florida, Idaho, Iowa, Kansas, Maine, Maryland, Massachusetts, MICHIGAN, Montana, Nebraska, Nevada, New Hampshire, New Jersey, New Mexico, New York, North Dakota, Oregon, Pennsylvania, South Dakota, Utah, Vermont, Virginia, Wisconsin, Wyoming States Meet a Small Part of Goal Illinois, Rhode Island, Texas 17 States Do Not Meet Goal Alabama, Arkansas, Delaware, Georgia, Hawaii, Indiana, Kentucky, Louisiana, Mississippi, Missouri, North Carolina, Ohio, Oklahoma, South Carolina, Tennessee, Washington, West Virginia

Goal Components

(The factors considered in determining the states' rating for the goal.)

- 1. While the state may articulate teachers' starting salaries, it should not require districts to adhere to a state-dictated salary schedule that sets minimum pay for every level.
- 2. The state should discourage districts from tying additional compensation to advanced degrees. The state should eliminate salary schedules that establish higher minimum salaries or other requirements to pay more to teachers with advanced degrees.
- 3. The state should discourage salary schedules that imply that teachers with the most experience are the most effective. The state should eliminate salary schedules that require that the highest steps on the pay scale be determined solely by seniority.

Rationale

- See appendix for detailed rationale.
- Compensation reform can be accomplished within the context of local control.
- There is an important difference between a state's setting the minimum teacher salary and setting a salary schedule.

SUPPORTING RESEARCH

 Research citations to support this goal are available at www.nctq.org/stpy/citations.

Area 4: Goal B Michigan Analysis



State Partly Meets Goal

ANALYSIS

Michigan does not address salary requirements, seemingly giving local districts the authority for pay scales and eliminating barriers such as state salary schedules and other regulations that control how districts pay teachers.

RECOMMENDATION

Michigan meets this goal in part. Although the state is commended for not requiring districts to adhere to a state-dictated salary schedule, it should articulate policies that definitively discourage districts from tying compensation to advanced degrees or assuming teachers with the most experience are the most effective. Such policies would ensure that the highest steps on the pay scales are not determined solely by seniority.

MICHIGAN RESPONSE TO ANALYSIS





Unfortunately, no state meets this goal. Twenty-five states do not require districts to adhere to salary schedules or minimum salary requirements, giving them full control of teacher pay rate. Although no state has articulated a policy that discourages tying compensation to advanced degrees or basing salary solely on years of experience, Minnesota's Quality Compensation for Teachers program is on the right track. Q Comprequirements prevent participating districts' local salary schedules from tying compensation primarily to factors that do not correlate with teacher effectiveness, while still allowing districts the flexibility to establish their own pay system and policies.

Figure 85
What role does the state play in deciding teacher pay rates?

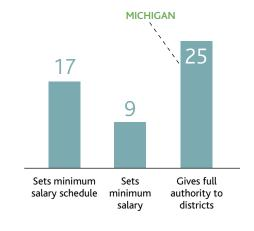


Figure 84 and 85

- 1 Colorado gives districts option of a salary schedule, a performance pay policy or a combination of both.
- 2 Rhode Island requires that local district salary schedules are based on years of service, experience and training.

Figure 86 Do states require districts to pay more to teachers who have earned advanced degrees? Yes No Alabama Alaska Arizona Arkansas California Colorado1 Connecticut Delaware District of Columbia Florida Georgia Hawaii Idaho² Illinois Indiana Iowa Kansas Kentucky Louisiana Maine Maryland Massachusetts **MICHIGAN** Minnesota Mississippi Missouri Montana Nebraska Nevada New Hampshire New Jersey New Mexico New York П North Carolina North Dakota Ohio Oklahoma Oregon Pennsylvania Rhode Island³ South Carolina South Dakota Tennessee Texas Utah Vermont Virginia Washington West Virginia Wisconsin Wyoming 18 33

Figure 86

- 1 If Colorado districts choose to have salary schedules, one variable must be teacher's education.
- 2 Idaho refers to "education index" in district-determined schedules.
- 3 Rhode Island requires local district salary schedules to include teacher "training."

Area 4: Retaining Effective Teachers

Goal C – Retention Pay

The state should support retention pay, such as significant boosts in salary after tenure is awarded, for effective teachers.

Figure 87

How States are Faring on Retention Pay



Best Practice States



States Meet Goal



States Nearly Meet Goal



States Partly Meet Goal



O States Meet a Small Part of Goal



States Do Not Meet Goal
Alabama, Alaska, Arizona, Arkansas, California,
Colorado, Connecticut, Delaware,
District of Columbia, Florida, Georgia,
Hawaii, Idaho, Illinois, Indiana, Iowa, Kansas,
Kentucky, Louisiana, Maine, Maryland,
Massachusetts, MICHIGAN, Minnesota,
Mississippi, Missouri, Montana, Nebraska,
Nevada, New Hampshire, New Jersey,
New Mexico, New York, North Carolina,
North Dakota, Ohio, Oklahoma, Oregon,
Pennsylvania, Rhode Island, South Carolina,
South Dakota, Tennessee, Texas, Utah,
Vermont, Virginia, Washington, West Virginia,
Wisconsin, Wyoming

Goal Components

(The factors considered in determining the states' rating for the goal.)

- 1. The state should encourage districts to provide a significant pay increase to teachers awarded tenure, provided tenure is based on sufficient data to determine effectiveness.
- The state should not support longevity bonuses, which are awarded at the end of teachers' careers and do not provide effective retention strategies.

Rationale

- ► See appendix for detailed rationale.
- Connecting additional compensation to the awarding of tenure would add to its significance and improve teacher retention.

SUPPORTING RESEARCH

 Research citations to support this goal are available at www.nctq.org/stpy/citations.



Examples of Best Practice

Unfortunately, NCTQ cannot highlight any state's policy in this area.

Area 4: Goal C Michigan Analysis

State Does Not Meet Goal

ANALYSIS

Michigan does not support retention pay for effective teachers, such as significant boosts in salary after tenure is awarded. It is up to local districts to determine salary schedules and/or policies.

RECOMMENDATION

Michigan does not meet this goal. The state should encourage local districts to provide a significant pay increase to teachers awarded tenure, provided tenure is based on sufficient data to determine effectiveness. Offering financial incentives for classroom performance is a valuable tool for keeping effective new teachers in the school system, rather than more commonly employed incentives such as longevity bonuses, which are awarded toward the end of teachers' careers and are not connected to teachers' effectiveness.

MICHIGAN RESPONSE TO ANALYSIS

Area 4: Retaining Effective Teachers

Goal D – Compensation for Prior Work Experience

The state should encourage districts to provide compensation for related prior subject-area work experience.

Figure 88

How States are Faring on Compensation for Prior Work Experience



Best Practice State
 North Carolina



1 State Meets Goal California



O States Nearly Meet Goal



States Partly Meet Goal Delaware, Georgia, Texas, Washington



States Meet a Small Part of Goal



Alabama, Alaska, Arizona, Arkansas,
Colorado, Connecticut, District of Columbia,
Florida, Hawaii, Idaho, Illinois, Indiana, Iowa,
Kansas, Kentucky, Louisiana, Maine,
Maryland, Massachusetts, MICHIGAN,
Minnesota, Mississippi, Missouri, Montana,
Nebraska, Nevada, New Hampshire,
New Jersey, New Mexico, New York,
North Dakota, Ohio, Oklahoma,
Oregon, Pennsylvania, Rhode Island,
South Carolina, South Dakota, Tennessee,
Utah, Vermont, Virginia, West Virginia,
Wisconsin, Wyoming

Goal Components

(The factors considered in determining the states' rating for the goal.)

 The state should encourage districts to compensate new teachers with relevant prior work experience through mechanisms such as starting these teachers at an advanced step on the pay scale. Further, the state should not have regulatory language that would block such strategies.

Rationale

- See appendix for detailed rationale.
- Districts should be allowed to pay new teachers with relevant work experience more than other new teachers.

SUPPORTING RESEARCH

 Research citations to support this goal are available at www.nctq.org/stpy/citations.

Area 4: Goal D Michigan Analysis

State Does Not Meet Goal

ANALYSIS

Michigan does not encourage local districts to provide compensation for related prior subject-area work experience. However, the state does not seem to have regulatory language blocking such strategies.

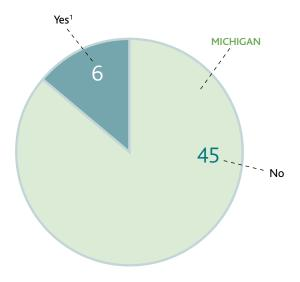
RECOMMENDATION

Michigan does not meet this goal. The state should encourage local school districts to compensate new teachers with relevant prior work experience through mechanisms such as starting these new teachers at an advanced step on the pay scale

MICHIGAN RESPONSE TO ANALYSIS

Figure 89

Do states direct districts to compensate teachers for related prior work experience?



1 California, Delaware, Georgia, North Carolina, Texas and Washington



Examples of Best Practice

North Carolina compensates new teachers with relevant prior-work experience by awarding them one year of experience credit for every year of full-time work, after earning a bachelor's degree, that is related to their area of licensure and work assignment. One year of credit is awarded for every two years of work experience completed prior to earning a bachelor's degree.

Area 4: Retaining Effective Teachers

Goal E - Differential Pay

The state should support differential pay for effective teaching in shortage and high-needs areas.

Goal Components

(The factors considered in determining the states' rating for the goal.)

- 1. The state should support differential pay for effective teaching in shortage subject areas.
- 2. The state should support differential pay for effective teaching in high-needs schools.
- 3. The state should not have regulatory language that would block differential pay

Rationale

- ▶ See appendix for detailed rationale.
- States should take the lead in addressing chronic shortages and needs.

SUPPORTING RESEARCH

 Research citations to support this goal are available at www.nctq.org/stpy/citations.



Area 4: Goal E Michigan Analysis



State Does Not Meet Goal

ANALYSIS

Michigan neither supports differential pay by which a teacher can earn additional compensation by teaching certain subjects nor offers incentives to teach in highneeds schools. However, the state has no regulatory language preventing districts from providing such differential pay.

RECOMMENDATION

Michigan does not meet this goal. The state should implement differential pay initiatives for effective teachers in both shortage-subject areas and high-needs schools to more closely link teacher compensation to district needs and achieve a more equitable distribution of teachers.

MICHIGAN RESPONSE TO ANALYSIS

Michigan recognized the factual accuracy of our analysis.

102: NCTQ STATE TEACHER POLICY YEARBOOK 2009 **MICHIGAN**

Figure 91 Do states provide incentives to teach in high-needs schools or shortage subject areas? Alabama	
incentives to teach in high-needs schools or shortage subject areas? Alabama Alaska Arizona Arkansas California Colorado Connecticut¹ Incentives to teach in high-needs schools or shortage subject areas? Alabama Alaska California Colorado Connecticut¹ Incentives to teach in high-needs schools or shortage subject areas?	
Alaska	
Alaska	
Alaska Arizona Arkansas California Colorado Connecticut ¹	
Alaska Arizona Arkansas California Colorado Connecticut ¹	
Alaska Arizona Arkansas California Colorado Connecticut ¹	
Arizona Arkansas California Colorado Connecticut ¹	
California	
Colorado	
Connecticut ¹	
District of Columbia	
Florida	
Georgia	
Hawaii	
Idaho 🗆 🗖 🔳	
Illinois	
Indiana	
Kansas	
Kentucky	
Louisiana	
Maine	
Maryland ²	
Massachusetts	
MICHIGAN	
Mississippi	
Missouri	
Montana 🗌 🔳 🔲	
Nebraska	
Nevada	
New Hampshire	
New Mexico	
New York	
North Carolina	
North Dakota	
Ohio	
Oklahoma	
Oregon	
Rhode Island	
South Carolina	
South Dakota ³	
Tennessee	
Texas	
Vermont	
Virginia	
Washington	
West Virginia	
Wisconsin	
Wyoming	
21 8 20 9 18	



Georgia supports differential pay by which teachers can earn additional compensation by teaching certain subjects. The state is especially commended for its new compensation strategy for math and science teachers, which moves teachers along the salary schedule rather than just providing a bonus or stipend. The state also supports differential pay initiatives to link compensation more closely with district needs and to achieve a more equitable distribution of teachers. Georgia's efforts to provide incentives for National Board Certification teachers to work in high-needs schools are also noteworthy.

igure 91

- 1 Connecticut offers mortgage assistance and incentives to retired teachers.
- 2 Maryland offers tuition reimbursement for retraining in the areas of mathematics and science, if the teacher agrees to teach in the public school system for at least two years following certification. It also offers a stipend to alternative route candidates who agree to teach math, science or special education in a public school for at least three years.
- 3 South Dakota offers scholarships and signing bonuses.

Area 4: Retaining Effective Teachers

Goal F – Performance Pay

The state should support performance pay, but in a manner that recognizes its infancy, appropriate uses and limitations.

Figure 92

How States are Faring on Performance Pay



Best Practice State Tennessee



10 States Meet Goal Arizona, Arkansas, Florida, Iowa, Minnesota, Ohio, South Carolina, South Dakota, Texas, Utah



States Nearly Meet Goal Alaska, California, Oklahoma



States Partly Meet Goal Kentucky, Louisiana, MICHIGAN, Mississippi, Missouri



States Meet a Small Part of Goal



() 32 States Do Not Meet Goal Alabama, Colorado, Connecticut, Delaware, District of Columbia, Georgia, Hawaii, Idaho, Illinois, Indiana, Kansas, Maine, Maryland, Massachusetts, Montana, Nebraska, Nevada, New Hampshire, New Jersey, New Mexico, New York, North Carolina, North Dakota, Oregon, Pennsylvania, Rhode Island, Vermont, Virginia, Washington, West Virginia, Wisconsin, Wyoming

Goal Components

(The factors considered in determining the states' rating for the goal.)

- 1. The state should support performance pay efforts, rewarding teachers for their effectiveness in the classroom.
- 2. The state should allow districts flexibility to define the criteria for performance pay; however, the state should ensure that districts' criteria are connected to evidence of student achievement.
- 3. Any performance pay plan should allow for the participation of all teachers, not just those with students who take standardized tests.

Rationale

- See appendix for detailed rationale.
- Performance pay is an important retention strategy.
- States should set guidelines for districts to ensure that plans are fair and sound.

SUPPORTING RESEARCH

Research citations to support this goal are available at www.nctq.org/stpy/citations.

Area 4: Goal F Michigan Analysis



State Partly Meets Goal

ANALYSIS

Michigan supports performance pay. The state allows local districts to implement financial incentives based on "job performance and job accomplishments." The amount of the award for effective performance is not addressed.

SUPPORTING RESEARCH

Michigan Revised School Code Act 451 of 1976 Section 380.1250

RECOMMENDATION

Michigan meets this goal in part. Although the state is commended for recognizing performance pay, it should guarantee a connection to student achievement and prevent local districts from basing financial incentives solely on elements not indicative of performance in the classroom.

MICHIGAN RESPONSE TO ANALYSIS



Tennessee requires differentiated pay plans, which may include performance pay. If districts choose to include a performance pay component, it must be based on student achievement gains and be criterion-based so that all teachers meeting the standard, not just those with students who take standardized tests, are eligible for the reward. Although the state does not indicate specific incentive amounts, it requires that the award be significant enough to make a difference to teachers.

Figure 02			/	
Figure 93			/	HARACTERISTICS
Do states support	के		/ a	OF PROGRAM
performance pay?	ance p	/	mang	# \ E
	Supports Performance pay.	Does not support	Comects performance student achieve or and	Open to all reachers
	rts pe	nots	hects to evic	to all
	Suppo	Does Perfor	Cor, Pay 1 Stude,	/ oben
Alabama				
Alaska ¹				
Arizona				
Arkansas	_			
California ² Colorado				
Connecticut		-		
Delaware		_		
District of Columbia				
Florida				
Georgia				
Hawaii				
Idaho				
Illinois Indiana				
lowa				
Kansas				
Kentucky				
Louisiana				
Maine				
Maryland				
Massachusetts				
MICHIGAN Minnesota				
Mississippi				_
Missouri				
Montana				
Nebraska				
Nevada				
New Hampshire				
New Jersey				
New Mexico New York				
North Carolina				
North Dakota				
Ohio ¹				
Oklahoma				
Oregon				
Pennsylvania				
Rhode Island South Carolina				
South Dakota ¹				
Tennessee				
Texas				F-12 - 2-22 - 1
Utah				
Vermont				
Virginia				
Washington				
West Virginia Wisconsin				
Wyoming				
,	19	32	16	14
		JL	10	

Figure 93

¹ Alaska, Ohio and South Dakota fund pilot programs.

² California only offers incentives to teachers in underachieving schools.

Area 4: Retaining Effective Teachers

Goal G – Pension Sustainability

The state should ensure that excessive resources are not committed to funding teachers' pension systems.

Goal Components

(The factors considered in determining the states' rating for the goal.)

- The state should ensure that its pension system is financially sustainable. The system should not have excessive unfunded liabilities or an inappropriately long amortization period.
- Mandatory employee and employer contribution rates should not be unreasonably high.
 Excessively high employee contribution rates reduce teachers' paychecks, while excessive employer contributions commit district resources that could otherwise be spent on salaries or incentives.

Rationale

- See appendix for detailed rationale.
- Many states' pension systems are based on promises they cannot afford to keep.
- Pension plans disadvantage teachers early in their careers by overcommitting employer resources to retirement benefits.

SUPPORTING RESEARCH

► Research citations to support this goal are available at www.nctq.org/stpy/citations.

Figure 94 How States are Faring on Pension Sustainability **Best Practice States** Delaware, New York, Wisconsin States Meet Goal District of Columbia, North Carolina, South Dakota, Tennessee 11 States Nearly Meet Goal Florida, Idaho, Maryland, Nebraska, Oregon, Pennsylvania, Texas, Utah, Vermont, Washington, Wyoming 16 States Partly Meet Goal Alabama, Alaska, Arizona, Arkansas, California, Georgia, Iowa, Kansas, Massachusetts, MICHIGAN, Minnesota, Missouri, Montana, Nevada, New Jersey, Virginia (5 15 States Meet a Small Part of Goal Colorado, Connecticut, Hawaii, Illinois, Kentucky, Louisiana, Maine, Mississippi, New Hampshire, North Dakota, Ohio, Oklahoma, Rhode Island, South Carolina, West Virginia 2 States Do Not Meet Goal Indiana, New Mexico

Area 4: Goal G Michigan Analysis



State Partly Meets Goal

ANALYSIS

As of September 30, 2007, the most recent date for which an actuarial valuation is available, Michigan's pension system for teachers is 88.7 percent funded and has a 28-year amortization period. This means that it would take the state 28 years to pay off its unfunded liabilities. While its funding ratio is less than ideal, Michigan's amortization period meets regulatory requirements, and the state's system is financially sustainable according to actuarial benchmarks.

However, Michigan commits excessive resources toward its teachers' retirement system. The current employer contribution rate of 9.73 percent is too high, in light of the fact that teachers and local districts are also contributing 6.2 percent to Social Security. While this rate allows the state to pay off liabilities relatively quickly, it does so at great cost, precluding Michigan from spending those funds on other, more immediate means to retain talented teachers. The mandatory employee contribution rate to the defined benefit plan of 3.4 percent on income up to \$15,000 and 6.10 percent on all compensation above \$15,000 is reasonable.

SUPPORTING RESEARCH

http://www.michigan.gov/ orsschools/0,1607,7-206-36585-117850--,00.html www.publicfundsurvey.org

RECOMMENDATION

Michigan meets this goal in part. The state should consider decreasing employer contributions to allow the state and local districts to spend those funds on more immediate recruitment and retention strategies. However, it must be careful because the state's funding level is only slightly greater than the conventionally recommended minimum of 80 percent, and that was before the recent market downturn. Michigan would be better off if its system was over 95 percent funded to allow more protection during financial downturns.

MICHIGAN RESPONSE TO ANALYSIS

Michigan was helpful in providing NCTQ with facts that enhanced our analysis.

Figure 95

Pension glossary

Accrued Liability: The value of a pension plan's promised benefits calculated by an actuary (actuarial valuation), taking into account a set of investment and benefit assumptions to a certain date.

Actuarial Valuation: In a pension plan, this is the total amount needed to meet promised benefits. A set of mathematical procedures is used to calculate the value of benefits to be paid, the funds available and the annual contribution required.

Amortization Period: The gradual elimination of a liability, such as a mortgage, in regular payments over a specified period of time.

Benefit Formula: Formula used to calculate the amount teachers will receive each month after retirement. The most common formula used is (years of service x final average salary x benefit multiplier). This amount is divided by 12 to calculate monthly benefits.

Benefit Multiplier: Multiplier used in the benefit formula. It, along with years of service, determines the total percentage of final average salary that a teacher will receive in retirement benefits. In some plans, the multiplier is not constant, but changes depending upon retirement age and/or years of service.

Defined Benefit Plan: Pension plan that promises to pay a specified amount to each person who retires after a set number of years of service. Employees contribute to them in some cases; in others, all contributions are made by the employer.

Defined Contribution Plan: Pension plan in which the level of contributions is fixed at a certain level, while benefits vary depending on the return from the investments. Employees make contributions into a tax-deferred account, and employers may or may not make contributions. Defined contribution pension plans, unlike defined benefit pension plans, give the employee options of where to invest the account, usually among stock, bond and money market accounts.

Lump-sum Withdrawal: Large payment of money received at one time instead of in periodic payments. Teachers leaving a pension plan may receive a lump-sum distribution of the value of their pension.

Normal Cost: The amount necessary to fund retirement benefits for one plan year for an individual or a whole pension plan.

Pension Wealth: The net present value of a teacher's expected lifetime retirement benefits.

Purchasing Time: A teacher may make additional contributions to a pension system to increase service credit. Time may be purchased for a number of reasons, such as professional development leave, previous out-of-state teaching experience, medical leaves of absence or military service.

Service Credit/Years of Service: Accumulated period of time, in years or partial years, for which a teacher earned compensation subject to contributions.

Supplemental Retirement Plan: An optional plan to which teachers may voluntarily make tax-deferred contributions in addition to their mandatory pension plans. Employees are usually able to choose their rate of contribution up to a maximum set by the IRS; some employers also make contributions. These plans are generally in the form of 457 and 403(b) programs.

Vesting: Right an employee gradually acquires by length of service to receive employer-contributed benefits, such as payments from a pension fund.

Sources: Barron's Dictionary of Finance and Investment Terms, Seventh Edition; California State Teachers' Retirement System http://www.calstrs.com/Members/Defined%20Benefit%20Program/glossary.aspx; Economic Research Institute, http://www.eridlc.com/resources/index.cfm?fuseaction=resource.glossary





Examples of Best Practice

Delaware, New York and **Wisconsin** provide financially sustainable pension systems without committing excessive resources. The systems in these states are fully funded, without requiring excessive contributions from teachers or school districts.

Figure 97

Are state pension systems financially sustainable?

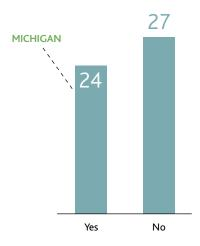


Figure 96

¹ According to the most recent valuations, Ohio and Wyoming are 79 percent funded.

Figure 98 Real Rate of Return

The pension system funding levels presented in Goal 4-G are based on each state's individual actuarial valuation, which use a series of varying assumptions. One of these assumptions concerns rate of return, which greatly affects a system's funding level. If investment returns fall short of assumptions, the fund will have a deficit; if returns are greater than expected, the fund will have a surplus. Higher assumed rates involve more risk, while rates closer to inflation (typically in the 3-5 percent range) are safer.

Most state pension funds assume a rate between 7.5 percent and 8.25 percent. A state using a 7.5 percent rate will report a lower funding level that if it had used 8.25 percent, even though its liabilities remain the same. Many states report that they do meet or exceed an eight percent rate of return over the life of the plan.

However, some economists argue that states' assumed rates of return are too high, and should instead be closer to four percent. They caution that the risk associated with states' higher rates is borne by taxpayers, with the result that tax rates rise to fund pension deficits. A rate closer to four percent would make the vast majority of the nation's pension systems less than 50 percent funded. In light of the current market situation, the debate over the rate of return is particularly timely. With no current consensus by experts or policymakers, NCTQ used states' self-reported numbers rather than recalculate all funding levels based on a standard rate of return. Considering how many states' systems NCTQ found in questionable financial health without using the lower rates some economists prefer, it is clear this is an issue that demands policymakers' attention.

Figure 99				
How well funded are				
state pension systems?		/	1	/
	%	/ \	/ \	/ %
	□ Below 60%	60,79%	80.94%] 95.700%
A1 1	_ &	/ %	/ % /	98
Alabama Alaska				
Arizona				
Arkansas	П			
California				
Colorado				
Connecticut				
Delaware				
District of Columbia				
Florida				
Georgia Hawaii				
Idaho				
Illinois	Н			
Indiana			Ē	- T
lowa				
Kansas				
Kentucky				
Louisiana				
Maine				
Maryland				
Massachusetts MICHIGAN				
Minnesota				
Mississippi	П			
Missouri				
Montana				
Nebraska				
Nevada				
New Hampshire				
New Jersey New Mexico	Ц			
New York				
North Carolina				
North Dakota				
Ohio				
Oklahoma				
Oregon				
Pennsylvania				
Rhode Island				
South Carolina South Dakota				
Tennessee				
Texas				
Utah				
Vermont				
Virginia				
Washington				
West Virginia				
Wisconsin				
Wyoming	Ш			
	5	17	18	11

Figure 100
What is a reasonable rate for pension contributions?

- 4-7 percent each for teachers and districts in states participating in Social Security
- 10-13 percent each for teachers and districts in states not participating in Social Security

Analysts generally agree that workers in their 20's with no previous retirement savings should save, in addition to Social Security contributions, about 10-15 percent of their gross income in order to be able to live during retirement on 80 percent of the salary they were earning when they retired. While the recommended savings rate varies with age and existing retirement savings, NCTQ has used this 10-15 percent benchmark as a reasonable rate for its analyses. To achieve a total savings of 10-15 percent, teacher and employer contributions should each be in the range of 4-7 percent. In states where teachers do not participate in Social Security, the total recommended retirement savings (teacher plus employer contributions) is about 12 percent higher, to compensate for the fact that these teachers will not have Social Security income when they retire. In order to achieve the appropriate level of total savings, teacher and employer contributions in these states should each be in the range of 10-13 percent.

Sources:

http://www.schwab.com/public/schwab/planning/retirement/saving/strategies?cmsid=P-990053&lvl1=planning&lvl2=retirement&

 $\label{lem:https://personal.vanguard.com/us/planningeducation/retirement/PEdRetInvHowMuchToSaveContent. \\ jsp\#early$

Figure 101

- 1 The employer contribution rate includes the contributions of both school districts and state governments, where appropriate.
- 2 Some school districts in Georgia do not contribute to Social Security.
- 3 The employer contribution to the defined benefit plan is 15 percent for employees hired prior to July 1, 2005.



Figure 102

Do states require excessive contributions to their pension systems?

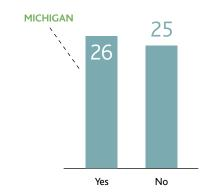




Figure 10

- 1 There is no employee contribution for income equal to and below \$6,000.
- 2 The rate is 3.4 percent of pay up to \$15,000.
- 3 The rate is 3 percent until 10 years of service, after which there is no employee contribution.
- 4 The rate is 4.26 percent for the defined benefit plan. The rate varies for the defined contribution plan with a minimum of 5 percent.

Area 4: Retaining Effective Teachers

Goal H – Pension Flexibility

The state should ensure that pension systems are portable, flexible and fair to all teachers.

Figure 104

How States are Faring on Pension Flexibility



D Best Practice States



States Meet Goal Alaska, South Dakota



4 States Nearly Meet Goal California, Ohio, South Carolina, Virginia



19 States Partly Meet Goal Alabama, Arizona, Colorado, Florida, Idaho, Indiana, Iowa, Kansas, Maine, MICHIGAN, Minnesota, Nebraska, New Jersey, Oregon, Utah, Vermont, Washington, Wisconsin, Wyoming



14 States Meet a Small Part of Goal Connecticut, Delaware, Hawaii, Illinois, Kentucky, Louisiana, Maryland, Mississippi, Missouri, New York, North Dakota, Oklahoma, Pennsylvania, Tennessee



12 States Do Not Meet Goal
Arkansas, District of Columbia, Georgia,
Massachusetts, Montana, Nevada,
New Hampshire, New Mexico,
North Carolina, Rhode Island, Texas,
West Virginia

Goal Components

(The factors considered in determining the states' rating for the goal.)

- 1. Participants in the state's pension system should have the option of a fully portable pension system as their primary pension plan. States may provide this through a defined contribution plan or a defined benefit plan that is formatted similar to a cash balance plan.
- 2. Participants in the state's pension system should be vested no later than the third year of employment.
- 3. Defined benefit plans should offer the option of a lump-sum rollover to a personal retirement account upon employment termination. This option at minimum should include employee contributions and accrued interest at a fair interest rate. In addition, withdrawal options from either defined benefit or defined contribution plans should include funds contributed by the employer.
- 4. Defined benefit plans should allow participants to purchase time for unlimited previous teaching experience at the time of employment. Teachers should also be allowed to purchase time for all official leaves of absence, such as maternity and paternity leave.

Rationale

- See appendix for detailed rationale.
- Anachronistic features of teacher pension plans disadvantage teachers early in their careers.

SUPPORTING RESEARCH

 Research citations to support this goal are available at www.nctq.org/stpy/citations.

Area 4: Goal H Michigan Analysis



State Partly Meets Goal

ANALYSIS

Michigan does not offer a fully portable pension plan, such as a defined contribution plan, as an option for a teacher's mandatory pension plan. The only mandatory plan available to a teacher is a defined benefit plan. However, teachers in Michigan also participate in Social Security, so they must contribute to the state's defined benefit plan in addition to their Social Security contributions. Although retirement savings in addition to Social Security are good and necessary for most individuals, the state's policy results in mandated contributions to two inflexible plans, rather than permitting teachers options for their state-provided savings plans.

Vesting is a key component of defined benefit plans because it guarantees a teacher's eligibility to receive lifetime monthly benefit payments and be fully entitled to all other additional benefits. When vested teachers stop working in a particular system, they may leave their funds in the system and later receive benefits when they reach the defined retirement age, or they may withdraw some or all of the funds according to the plan's guidelines. Nonvested teachers may only withdraw funds; they may not receive retirement benefits. Michigan's defined benefit plan does not vest until year 10. This is a significantly long time to wait to vest and may be a deterrent to teacher retention.

Teachers who withdraw their funds when they stop teaching in Michigan only receive their contributions plus interest. This means that teachers who withdraw their funds accrue no benefits beyond what they might have earned had they simply put their contributions in basic savings accounts. Furthermore, teachers who remain in the field of education but enter another pension plan (such as in another state) will find it difficult to purchase the time equivalent to their prior employment in the new system because they are not entitled to any employer contribution.

The ability to purchase time is important because defined benefit plans' retirement eligibility and benefit payments are often tied to the number of years a teacher has worked. Michigan's plan allows teachers with at least two years of service to purchase credit; however, it will not be credited to members' accounts until they are vested. Teachers may also purchase up to five years for maternity, paternity and child-rearing leave, and they may purchase time for prior out-of-state public teaching experience at the rate of one year for every year of service earned in Michigan, up to 15 years. Additionally, teachers may purchase five years for any reason.

SUPPORTING RESEARCH

http://www.michigan.gov/orsschools http://www.publicfundsurvey.org/publicfundsurvey/ contributionrates.asp

RECOMMENDATION

Michigan meets this goal in part. The state should at least offer teachers the option of a fully portable pension plan, such as a defined contribution plan, especially considering that teachers also participate in Social Security. The portability of such plans is attractive to an increasingly mobile teacher workforce. If it maintains its defined benefit option, Michigan should also consider allowing vesting after year three instead of year 10.

The state's plan does have a generous policy that allows teachers to purchase time early in their careers at a fair rate, but it should also allow for the purchase of unlimited previous teaching experience at the time of employment.

MICHIGAN RESPONSE TO ANALYSIS

Michigan noted that its plan is unique among defined benefit plans in that it is in fact portable. If a member never vests in his/her retirement benefits, he or she can take refund of all employee contributions including interest. This interest rate is a variable market rate of return; in the 2007 fiscal year, the rate was 9.8%. This interest is much more than a basic savings account would earn; in fact, it is comparable to what would be earned in a Defined Contribution account (depending on asset allocations and investment performance). These contributions are made out of pre-tax dollars and can be rolled over into another tax-qualified plan upon termination.

LAST WORD

Michigan is commended for offering a very generous interest rate for its members. However, the state still does not offer any employer match. Its plan would be more fully portable if employees could roll over their contributions, interest and employer contributions into a personal retirement account.

Figure 105		Defined benefit plan with	tion /	Choice of defined benes.	5 /
What type of pensi	on Offer John D	July / July	mq _{un}	1906	lean /
systems do states o	offer &		E /	99,00	ution and
teachers?	efit p	fine fi		efine	utrib
teachers:	, ben	ed by	Hybrid plan	100	Defined contribution
	finec	Pefin Poler	, bind,	fined	efine m or
	9 /	7 8 3	1 1/2 /	\ \ \ \ \ \ \ \ \ \ \ \ \ \ \ \ \ \ \	07/4
Alabama					
Alaska					
Arizona	Ц		Ш		
Arkansas					
California			2		
Colorado					
Connecticut Delaware					
District of Columbia					
Florida					
Georgia					
Hawaii					
Idaho					
Illinois					
Indiana			2		
lowa					
Kansas					
Kentucky					
Louisiana					
Maine					
Maryland					
Massachusetts					
MICHIGAN					
Minnesota					
Mississippi					
Missouri					
Montana					
Nebraska					
Nevada					
New Hampshire					
New Jersey					
New Mexico					
New York					
North Carolina					
North Dakota Ohio				■3	
Oklahoma					
Oregon			2		
Pennsylvania Pennsylvania					
Rhode Island					
South Carolina				2	
South Dakota					
Tennessee				$\overline{\Box}$	
Texas					
Utah					
Vermont					
Virginia					
Washington			4		
West Virginia					
Wisconsin					
Wyoming					
, ,					

¹ A hybrid plan has components of both a defined benefit plan and a defined contribution plan.

² Supplemental defined contribution plan also offered.

³ Ohio also offers the option of a hybrid plan.

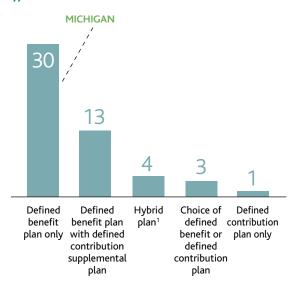
⁴ Washington offers a choice between a defined benefit or hybrid plan.



Examples of Best Practice

Alaska provides a fair and flexible defined contribution pension plan for all teachers. This plan is also highly portable, as teachers are entitled to 100 percent of employer contributions after five years of service. South Dakota's defined benefit plan has some creative provisions, which makes it more like a defined contribution plan. Most notably, teachers are able to withdraw 100 percent of their employer contributions after three years of service. In addition, Florida, Ohio and South Carolina are noteworthy for offering teachers a choice between a defined benefit plan and a defined contribution plan.

Figure 106
What type of pension systems do states offer teachers?



1 A hybrid plan has components of both a defined benefit plan and a defined contribution plan

Figure 107
How many years before teachers vest?

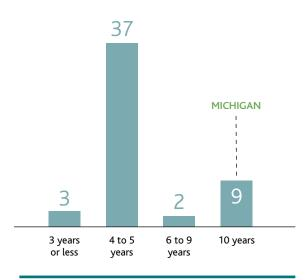


Figure 108

- 1 California offers a hybrid plan in which teachers vest immediately in the defined contribution component and vest in the defined benefit component after five years.
- 2 Florida's defined benefit plan does not vest until year six; teachers vest in the state's defined contribution plan after one year.
- 3 Ohio's defined benefit plan does not vest until year five; teachers vest in the state's defined contribution plan after one year.
- 4 Oregon offers a hybrid plan in which teachers vest immediately in the defined contribution component and vest in the defined benefit component after five years.
- 5 South Carolina's defined benefit plan does not vest until year five; teachers vest immediately in the state's defined contribution plan.
- 6 Based on Washington's Plan 2. The state also offers a hybrid plan in which teachers vest immediately in the defined contribution component and vest in the defined benefit component after 10 years.

Figure 108					
How many years bef					
teachers vest?		s /	/	/	
	0.70	ears /	(ears	/ 5	
	Vears	$\left[\begin{array}{c} t_{os} \\ t_{os} \\ t_{os} \\ t_{os} \end{array}\right]$	5 to greats	10 years	
Alabama	3 Jears or les	\ \ \ \ \ \ \ \ \ \ \ \ \ \ \ \ \ \ \	/ % /	2/	
ALASKA	П				
Arizona					
Arkansas					
California ¹					
Colorado Connecticut					
Delaware					
District of Columbia	П				
Florida ²					
Georgia					
Hawaii					
Idaho		_			
Illinois Indiana					
lowa					
Kansas					
Kentucky					
Louisiana					
Maine					
Maryland Massachusetts					
MICHIGAN					
Minnesota					
Mississippi					
Missouri					
Montana					
Nebraska Nevada					
New Hampshire					
New Jersey					
New Mexico					
New York					
North Carolina					
North Dakota Ohio ³					
Oklahoma					
Oregon ⁴					
Pennsylvania					
Rhode Island					
South Carolina ⁵					
South Dakota					
Tennessee Texas					
Utah					
Vermont					
Virginia					
Washington ⁶					
West Virginia					
Wisconsin Wyoming					
wyoning	_		_		
	3	37	2	9	

Figure 109	ormit	/	ution	_ / _	\$ \$ \ E
What funds do states p	ermit	. /	ntrib _u	ution Butis	interest 1900
teachers to withdraw f	rom 8			ontri	ontri loyer Mus i
their defined benefit p	lans if 👸	0,70	\ \(\int_{\int_{i}}^{\int_{i}}\)		
they leave after five ye	rom signature ars? 1 to the company of the company	Only their own	Their own contribution	Their own Contribution	Their own contribution Their own contribution Contribution policy is.
Alabama					
Alaska ²					
Arizona					
Arkansas					
California					
Colorado					
Connecticut					
Delaware					
District of Columbia					
Florida ³					
Georgia					
Hawaii					
Idaho					
Illinois Indiana ⁴					
lowa					
Kansas					
Kentucky					
Louisiana					
Maine					
Maryland	- i	- H		- H	
Massachusetts	- F	- F		-	
MICHIGAN					
Minnesota					
Mississippi					
Missouri					
Montana					
Nebraska					
Nevada ⁵					
New Hampshire					
New Jersey					
New Mexico					
New York					
North Carolina					
North Dakota Ohio ⁶					
Oklahoma					
Oregon ⁷					
Pennsylvania					
Rhode Island					
South Carolina ⁸				ī	
South Dakota					
Tennessee					
Texas					
Utah ⁹					
Vermont					
Virginia					
Washington ¹⁰					
West Virginia					
Wisconsin					
Wyoming					
	3	5	35	5	2

- 1 States' withdrawal policies may vary depending on teachers' years of service. Year five is used as a common point of comparison.
- 2 As of July 1, 2006, Alaska only offers a defined contribution plan to new members, which allows teachers leaving the system after five years to withdraw 100 percent of the employer contribution.
- 3 Since Florida teachers do not contribute to the defined benefit plan, the only funds participants could withdraw upon leaving are those made for special circumstances such as purchasing time. Florida also has a defined contribution plan, which allows teachers with at least one year of service who are leaving the system to withdraw 100 percent of the employer contribution.
- 4 Indiana teachers transfering to another governmental retirement plan may also withdraw the amount necessary to purchase creditable service in the new plan.
- 5 Most teachers in Nevada fund the system through salary reductions or forgoing pay raises, and thus do not have direct contributions to withdraw. The small minority that are in a contributory system may withdraw their contributions plus interest.
- 6 Ohio has two other pension plans. Ohio's defined contribution plan allows teachers with at least one year of service who are leaving the system to withdraw 100 percent of the employer contribution. Exiting teachers with at least five years of experience in Ohio's combination plan may withdraw their employee-funded defined contribution component, but must wait until age 50 to withdraw funds from the employer-funded defined benefit component.
- 7 Oregon only has a hybrid retirement plan, which allows exiting teachers to withdraw their contributions plus earnings from their defined contribution component; they still receive the employer-funded defined benefit payments at retirement age.
- 8 South Carolina also has a defined contribution plan, which allows exiting teachers to withdraw 100 percent of their contributions and employer contributions, plus interest.
- 9 Since Utah teachers do not contribute to the defined benefit plan, the only funds participants could withdraw upon leaving are those made for special circumstances such as purchasing time.
- 10 Washington also has a hybrid plan, which allows exiting teachers to withdraw their contributions plus earnings from thei defined contribution component; they still receive the employer-funded defined benefit payments at retirement age.

Food For Thought

West Virginia's Cautionary Tale

Education and individual retirement planning advice is a critical aspect of any state's pension plan, as evidenced by the tribulations of West Virginia's teacher pension system. In 1991, facing financial troubles, West Virginia closed its defined benefit Teachers' Retirement System (TRS) to new members and opened the Teachers' Defined Contribution plan (TDC). However, after widespread dissatisfaction with TDC account balances, it was closed to new members in 2005, and TRS was reopened. In 2008, the state legislature gave TDC participants a one-time option to switch their account balances from TDC to TRS in order to receive retirement payments according to the defined benefit formula. Over 78 percent of teachers elected to transfer.

While these events may appear to argue against states' offering defined contribution plans, West Virginia's experience should be viewed as a cautionary tale of the need for proper investment education. The implementation of the defined contribution plan was not handled well. In fact, some teachers believe they were so poorly advised that they have filed suit against the investment firm managing the plan. About three-fourths of teachers invested solely in low-yield, low-risk annuities that performed only slightly better than some savings accounts. For example, the Associated Press found that from May 2005 to May 2008, these annuities provided only their guaranteed 4.5 percent annual return. Over this same time period, the S&P 500 had an average rate of return of over 7 percent per year.

Defined contribution plans provide teachers flexibility in their retirement savings, but such plans are not without risk. States have a responsibility to educate teachers on their financial options and how to invest at different stages in life.

Figure 110

Do states permit teachers to purchase time for previous teaching experience? 1



- 1 Alaska only offers a defined contribution plan; purchase of time does not apply.
- 2 Hawaii, Idaho, Minnesota, New York, Oregon and Tennessee.
- 3 Arizona, California, Indiana, Iowa, Kansas, Louisiana, Maine, Missouri, New Hampshire, North Dakota, South Carolina, South Dakota, Utah and Wisconsin.

Figure 111

Do states permit teachers to purchase time for leaves of absence? 1



- 1 Alaska only offers a defined contribution plan; purchase of time does not apply.
- 2 Arkansas, Colorado, Georgia, Hawaii, Idaho, Kansas, Maine, Mississippi, New Hampshire, New Mexico, New York, Oregon, Pennsylvania, South Dakota, Tennessee, Texas, West Virginia and Wisconsin.
- 3 Alabama, Arizona, Delaware, Illinois, Iowa, Maryland, Minnesota, Missouri, Nebraska, North Dakota, Ohio, South Carolina and Utah.

Area 4: Retaining Effective Teachers

Goal I – Pension Neutrality

The state should ensure that pension systems are neutral, uniformly increasing pension wealth with each additional year of work.

Figure 112 How States are Faring on Pension Neutrality



- 1 Best Practice State Alaska
- 1 State Meets Goal Minnesota
- 7 States Nearly Meet Goal Maine, Ohio, Oregon, South Carolina, Virginia, Washington, Wisconsin
- 29 States Partly Meet Goal
 Alabama, Arkansas, Colorado, Delaware,
 Florida, Georgia, Hawaii, Idaho, Illinois,
 Indiana, Kansas, Louisiana, Maryland,
 MICHIGAN, Montana, Nebraska, Nevada,
 New Hampshire, New Jersey, New Mexico,
 North Carolina, North Dakota, Oklahoma,
 South Dakota, Tennessee, Texas, Utah,
 Vermont, West Virginia
- State Meets a Small Part of Goal Pennsylvania
- 12 States Do Not Meet Goal Arizona, California, Connecticut, District of Columbia, Iowa, Kentucky, Massachusetts, Mississippi, Missouri, New York, Rhode Island, Wyoming

Goal Components

(The factors considered in determining the states' rating for the goal.)

- 1. The formula that determines pension benefits should be neutral to the number of years worked. It should not have a multiplier that increases with years of service or longevity bonuses.
- The formula for determining benefits should preserve incentives for teachers to continue working until conventional retirement ages. Eligibility for retirement benefits should be based on age and not years of service.

Rationale

- ► See appendix for detailed rationale.
- It is unfair to all teachers when pension wealth does not accumulate in a uniform way.
- Pension systems affect when teachers decide to retire as they look to maximize their pension wealth.

SUPPORTING RESEARCH

 Research citations to support this goal are available at www.nctq.org/stpy/citations.

Area 4: Goal I Michigan Analysis



State Partly Meets Goal

ANALYSIS

Michigan's pension system is based on a benefit formula that is not neutral, meaning that each year of work does not accrue pension wealth in a uniform way.

To qualify as neutral, a pension formula must not only utilize a constant benefit multiplier to determine retired teachers' benefits, but it must also rely on an eligibility calendar based on age, rather than years of service. In most defined benefit plans, pension wealth peaks for teachers the year they become eligible for retirement, and then it declines every year they work beyond eligibility. Plans that base retirement on years of service create unnecessary peaks, and plans that allow a low retirement age create incentives to retire early. Therefore, plans that base retirement on an age in line with Social Security are likely to create the most uniform accrual of wealth.

Michigan's pension plan utilizes a constant benefit multiplier of 1.5 percent, regardless of years of service; however, teachers may retire before standard retirement age based on years of service without a reduction in benefits. Teachers with 30 years of service may retire at any age (with a minimum age of 46 if a member purchased universal service credit), while other vested teachers with fewer than 30 years of service may not retire until age 60. Therefore, teachers who begin their careers at age 22 can reach 30 years of service by age 52, entitling them to eight additional years of unreduced retirement benefits beyond what other teachers would receive who may not retire until age 60. Not only are teachers being paid benefits by the state well before Social Security's retirement age, but these provisions, along with the state's early retirement with reduced benefits based on years of service, may encourage effective teachers to retire early. They also fail to treat equally those teachers who enter the system at a later age and give the same amount of service.

SUPPORTING RESEARCH

http://www.michigan.gov/orsschools

RECOMMENDATION

Michigan meets this goal in part. Although the state is commended for using a constant benefit multiplier, it should consider increasing its retirement age to align with Social Security and no longer basing eligibility on years of service. These changes would result in a pension plan that treats all teachers more equitably, regardless of where they are in their careers.

MICHIGAN RESPONSE TO ANALYSIS

Michigan recognized the factual accuracy of our analysis.

Figure 113

Does pension wealth in Michigan accumulate uniformly for all teachers?

Benefit formula is determined by a multiplier that does not change based on years of service

YES

Retirement eligibility is based on age, not years of service1

NO

1 This only refers to determining retirement eligibility, not retirement benefits.

Figure 114

How much do states pay
for each teacher that
retires with unreduced



retires with unreduced	amo ache, ent u	iest in the second seco
benefits at an early age?	Total amo Per teacher Petirement	Earl, teach at age unredu
Alaska ²	_	_
Minnesota ³	\$0	65
Washington	\$0	65
Maine	\$258,357	62
California	\$310,028	62
Indiana	\$317,728	55
New Hampshire	\$321,326	60
Kansas	\$337,385	60
Oregon	\$361,536	58
Wisconsin	\$416,007	57
Rhode Island	\$430,013	59
Texas	\$443,421	60
South Dakota	\$449,151	55
MICHIGAN	\$468,590	52
Tennessee	\$499,973	52
New York	\$517,816	55
Connecticut	\$520,009	57
Vermont	\$520,655	52
New Jersey	\$525,117	55
Virginia	\$531,068	52
lowa	\$551,428	55
Idaho	\$551,743	56
North Dakota	\$551,743	56
Oklahoma	\$551,743	56
Florida	\$557,112	52
Maryland	\$562,308	52
North Carolina	\$568,555	52
Illinois	\$572,010	57
South Carolina	\$577,142	50
Hawaii	\$577,687	55
Nebraska	\$577,687	55
West Virginia	\$577,687	55
Delaware	\$577,927	52
District of Columbia	\$585,737	52
Massachusetts ⁴	\$594,296	57
Montana	\$600,768	47
Mississippi	\$621,861	47
Georgia	\$624,786	52
Utah	\$624,786	52
Alabama	\$625,747	47
Pennsylvania	\$650,011	57
Wyoming	\$655,506	54
Arkansas	\$681,789	50
Ohio ⁵	\$687,265	52
Arizona	\$694,622	51
Colorado	\$722,108	55
New Mexico	\$730,686	47
Louisiana	\$780,983	52
Missouri	\$780,983	52
Kentucky	\$791,679	49
Nevada	\$834,090	52
	+55 1,050	J_



Examples of Best Practice

Alaska offers a defined contribution pension plan that is neutral, with pension wealth accumulating in an equal way for all teachers for each year of work. Minnesota offers a defined benefit plan with a formula multiplier that does not change relative to years of service and does not allow unreduced benefits for retirees below age 65.

Figure 115
What kind of multiplier do states use to calculate retirement benefits?¹

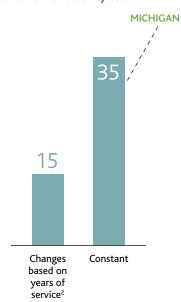


Figure 115

- 1 Alaska has a defined contribution plan, which does not have a benefit multiplier.
- 2 Arizona, California, Connecticut, District of Columbia, Florida, Iowa, Kentucky, Massachusetts, Mississippi, Missouri, New Hampshire, New York, Ohio, Rhode Island and Wyoming.

Figure 114

- 1 All calculations are based on a teacher who starts teaching at age 22, earns a starting salary of \$35,000 that increases 3 percent per year, and retires at the age when he or she is first eligible for unreduced benefits. The calculations use states' current benefit formulas and do not include cost of living increases. The final average salary was calculated as the average of the highest three years of salary, even though a few states may vary from that standard. Age 65 was used as the point of comparison for standard retirement age because it is the miminum eligibility age for unreduced Social Security benefits.
- 2 Does not apply to Alaska's defined contribution plan.
- 3 Minnesota provides unreduced retirement benefits at the age of full Social Security benefits or age 66, whichever comes first.
- 4 Massachusetts's formula has many options for retirement. A teacher with 35 years of experience at age 57 would reach the maximum benefit.
- 5 Applies only to Ohio's defined benefit plan.

Area 5: Exiting Ineffective Teachers

Goal A – Licensure Loopholes

The state should close loopholes that allow teachers who have not met licensure requirements to continue teaching.

Goal Components

(The factors considered in determining the states' rating for the goal.)

- 1. Under no circumstances should a state award a standard license to a teacher who has not passed all required licensing tests.
- If a state finds it necessary to confer conditional or provisional licenses under limited and exceptional circumstances to teachers who have not passed the required tests, the state should ensure that requirements are met within one year.

Rationale

- ▶ See appendix for detailed rationale.
- Teachers who have not passed licensing tests may place students at risk.

SUPPORTING RESEARCH

 Research citations to support this goal are available at www.nctq.org/stpy/citations.



Area 5: Goal A Michigan Analysis



State Meets a Small Part of Goal

ANALYSIS

Michigan allows full-year permits to be issued when a certified teacher is unavailable for a particular assignment. When a permit is requested for a core academic subject, the candidate must either have an academic major in the subject or pass a subject-area test. Permits are renewable with six semester hours of additional credit toward certification if a certified teacher remains unavailable. Candidates with a major must also pass the subject-area test within three years.

Michigan also issues permits in emergency situations, allowing candidates to teach if they hold at least a bachelor's or higher degree in the area to be taught if an otherwise qualified candidate is unavailable. The permit is valid "for a specific period of time under emergency circumstances." These permits are renewable, provided the emergency situation continues and the candidate is enrolled in a teacher preparation program, has completed at least six credit hours toward certification and is assigned a mentor.

SUPPORTING RESEARCH

Teacher Certification Rules, R390.1142 and R390.1145

RECOMMENDATION

Michigan meets only a small part of this goal. Even though the requirements for both permits ensure at least some demonstration of subject-matter knowledge, the state should ensure that all teachers pass all required licensure tests before they enter the classroom. Exceptions place students at risk of having teachers who lack sufficient or appropriate subject-matter knowledge. If, under limited and exceptional circumstances, such conditional or provisional licenses are deemed necessary, the state should allow only one additional year for teachers to meet testing requirements.

MICHIGAN RESPONSE TO ANALYSIS

Michigan stated that, in accordance with the highly qualified provisions of NCLB, emergency permits are only issued in non-core academic subjects. The full-year permits are also issued in accordance with NCLB highly qualified teacher provisions.

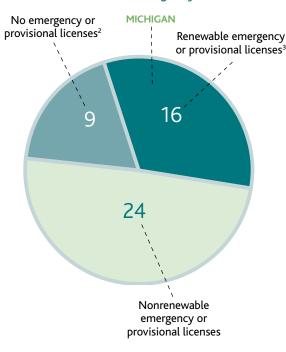


Examples of Best Practice

Colorado, Mississippi and New Jersey require that all new teachers must pass all required subject-matter tests as a condition of initial licensure.

Figure 117

Do states still award emergency licenses?¹



- 1 Not applicable to Montana or Nebraska, which do not require subject-matter testing.
- 2 Arizona, Colorado, Illinois, Mississippi, Nevada, New Jersey, New Mexico, South Carolina, Virginia
- 3 Hawaii, Indiana, Kentucky, Louisiana, Maine, Michigan, Minnesota, Missouri, Ohio, Oklahoma, Pennsylvania, Rhode Island, South Dakota, Tennessee, Texas, Wisconsin

Figure 118

- 1 lowa only requires subject-matter testing for elementary teachers.
- 2 Montana and Nebraska do not currently require licensing tests.
- 3 Nevada has no deferral as of 2010.
- 4 Wyoming only requires subject-matter testing for elementary and social studies teachers.



Area 5: Exiting Ineffective Teachers

Goal B – Unsatisfactory Evaluations

The state should articulate consequences for teachers with unsatisfactory evaluations, including specifying that teachers with multiple unsatisfactory evaluations are eligible for dismissal.

Figure 119

How States are Faring on Consequences for Unsatisfactory Evaluations



- 2 Best Practice States Illinois, Oklahoma
- 6 States Meet Goal Alaska, Colorado, Florida, Louisiana, New Mexico, Washington
- 6 States Nearly Meet Goal
 Delaware, Georgia, Hawaii, North Carolina,
 South Carolina, Texas
- 13 States Partly Meet Goal Alabama, Arkansas, California, Connecticut, Iowa, MICHIGAN, Mississippi, Missouri, New York, Oregon, Pennsylvania, Utah, West Virginia
- 1 State Meets a Small Part of Goal Arizona
- O 23 States Do Not Meet Goal
 District of Columbia, Idaho, Indiana,
 Kansas, Kentucky, Maine, Maryland,
 Massachusetts, Minnesota, Montana,
 Nebraska, Nevada, New Hampshire,
 New Jersey, North Dakota, Ohio,
 Rhode Island, South Dakota, Tennessee,
 Vermont, Virginia, Wisconsin, Wyoming

Goal Components

(The factors considered in determining the states' rating for the goal.)

- 1. The state should require that all teachers who have received a single unsatisfactory evaluation be placed on an improvement plan -- whether or not they have tenure.
- The state should require that all teachers who receive two consecutive unsatisfactory evaluations or two unsatisfactory evaluations within five years be formally eligible for dismissal -whether or not they have tenure.

Rationale

- See appendix for detailed rationale.
- Negative evaluations should have meaningful consequences.
- Employment status should not determine the consequences of a negative evaluation.

SUPPORTING RESEARCH

 Research citations to support this goal are available at www.nctq.org/stpy/citations.

Area 5: Goal B Michigan Analysis



State Partly Meets Goal

ANALYSIS

Michigan requires local districts to put teachers on "individual development plans" if they fail to receive satisfactory or better evaluations. The evaluation immediately following placement on an improvement plan includes an assessment of how well the teacher achieved the goals set out in the plan. However, the state does not articulate consequences for teachers who receive a second unsatisfactory evaluation.

SUPPORTING RESEARCH

MSA 15.1993, Performance Evaluations of Tenured Teacher, Teacher Tenure Act

RECOMMENDATION

Michigan meets this goal in part. The state is commended for requiring that all teachers who receive an unsatisfactory evaluation, regardless of whether they have tenure, be placed on an improvement plan. However, the state should extend its policy to make teachers who receive two consecutive, unsatisfactory evaluations or have two unsatisfactory evaluations within five years formally eligible for dismissal.

MICHIGAN RESPONSE TO ANALYSIS

Michigan recognized the factual accuracy of our analysis.

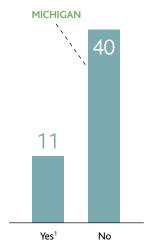
Figure 120	improvement plan after a single unsatisfactory reting	Eligible for dismissal after	No articulated consequences
What are the consequences	ter a	o / jagger	ratij
for teachers who receive	in afi	ssal a	besu besu
•	nt ple sfact	dismi atisfe	000
unsatisfactory evaluations?	eme, nsati	for	.mate
	old,	igiple Iltiple) artii
	4 1 1	III.	<i>∾</i>
Alabama			
Alaska			
Arizona			
Arkansas			
California			
Colorado Connecticut			
Delaware			
District of Columbia			
Florida			
Georgia			
Hawaii ¹			
Idaho			
Illinois			
Indiana			
lowa			
Kansas			
Kentucky ²			
Louisiana			
Maine			
Maryland			
Massachusetts			
MICHIGAN			
Minnesota			
Mississippi ³			
Missouri			
Montana			
Nebraska			
Nevada			
New Hampshire			
New Jersey			
New Mexico			
New York North Carolina⁴			
North Dakota Ohio			
Oklahoma			
Oregon			
Pennsylvania			
Rhode Island			
South Carolina ⁵			
South Dakota			
Tennessee			
Texas			
Utah			
Vermont			
Virginia ⁶			
Washington			
West Virginia			
Wisconsin			
Wyoming			
	25	13	22



Examples of Best Practice

Illinois and Oklahoma both require that teachers who receive unsatisfactory evaluations be placed on improvement plans. Teachers in Illinois are then evaluated three times during a 90-day remediation period and are eligible for dismissal if performance remains unsatisfactory. Oklahoma's improvement plan may not exceed two months, and if performance does not improve during that time, teachers are eligible for dismissal.

Figure 121
Do states specify that all teachers with
multiple unsatisfactory evaluations are eligible
for dismissal?



1 Alaska, Colorado, Delaware, Florida, Hawaii, Illinois, Louisiana, New Mexico, Oklahoma, Pennsylvania, Washington

Figure 120

- 1 Any teacher with an unsatisfactory evaluation is immediately dismissed.
- 2 Kentucky does require multiple observations the year following an unsatisfactory evaluation.
- 3 Improvement plans are only used for teachers in identified "Priority Schools." Those same teachers are also eligible for dismissal for multiple unsatisfactory evaluations.
- 4 Only teachers in low performing schools can be dismissed after just one negative rating.
- 5 Only teachers on annual contracts are eligible for dismissal after unsatisfactory evaluations.
- 6 Only probationary teachers can be dismissed following an unsatisfactory evaluation.

Area 5: Exiting Ineffective Teachers

Goal C – Dismissal for Poor Performance

The state should ensure that the process for terminating ineffective teachers is expedient and fair to all parties.

Goal Components

(The factors considered in determining the states' rating for the goal.)

- A teacher who is terminated for poor performance should have an opportunity to appeal. In the interest of both the teacher and the school district, the state should ensure this appeal occurs within a reasonable time frame.
- 2. The state should distinguish the process and accompanying due process rights for teachers dismissed for classroom ineffectiveness from the process and accompanying due process rights for teachers dismissed or facing license revocation for felony or morality violations or dereliction of duties.

Rationale

- See appendix for detailed rationale.
- States need to be explicit that teacher ineffectiveness is grounds for dismissal.
- Due process must be efficient and expedited.
- Decisions about teachers should be made by those with educational expertise.

SUPPORTING RESEARCH

 Research citations to support this goal are available at www.nctq.org/stpy/citations.

Figure 122 How States are Faring in Dismissal for Poor Performance **Best Practice States** States Meet Goal States Nearly Meet Goal States Partly Meet Goal Florida, New Hampshire, Wisconsin States Meet a Small Part of Goal District of Columbia, Louisiana, New York, North Dakota () 44 States Do Not Meet Goal Alabama, Alaska, Arizona, Arkansas, California, Colorado, Connecticut, Delaware, Georgia, Hawaii, Idaho, Illinois, Indiana, Iowa, Kansas, Kentucky, Maine, Maryland, Massachusetts, MICHIGAN, Minnesota, Mississippi, Missouri, Montana, Nebraska, Nevada, New Jersey, New Mexico, North Carolina, Ohio, Oklahoma, Oregon, Pennsylvania, Rhode Island, South Carolina, South Dakota, Tennessee, Texas, Utah, Vermont, Virginia, Washington, West Virginia, Wyoming

Area 5: Goal C Michigan Analysis



State Does Not Meet Goal

ANALYSIS

In Michigan, tenured teachers who are terminated for poor performance may appeal multiple times. After receiving written notice of dismissal, the teacher has 20 days to file the first appeal with the tenure commission; the hearing must be concluded within 90 days. The teacher may then file an additional appeal with the court of appeals. The state does not specify a time frame for this appeal.

Regrettably, the state also does not distinguish its due process rights for teachers dismissed for ineffective performance from those facing license revocation for dereliction of duty or felony and/or morality violations. The process is the same regardless of the grounds for cancellation, which the state articulates vaguely as "reasonable and just cause."

SUPPORTING RESEARCH

Michigan Teacher Tenure Act 38.104

Michigan does not meet this goal. Although the state should provide tenured teachers an opportunity to appeal district decisions to terminate their contracts, multiple appeals should not be permitted, and such an appeal should not be made in a court of law but before a panel of educators. It is in the best interest of both the teacher and the district that a conclusion be reached in a reasonable time frame. Prolonged appeals tax limited resources and may dissuade districts from attempting to terminate ineffective teachers.

The state should also distinguish the process for dismissing ineffective teachers from dismissal or license revocation for dereliction of duty or felony and/or morality violations. While teachers should have due process for any termination, it is important to differentiate between poor performance and issues with far-reaching consequences that could permanently impact a teacher's right to practice.

MICHIGAN RESPONSE TO ANALYSIS

Michigan recognized the factual accuracy of our analysis.

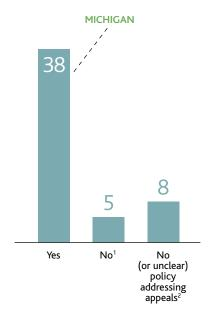
RECOMMENDATION



Examples of Best Practice

Unfortunately, no state has an exemplary policy that NCTQ can highlight as "best practice" in this area. Only Florida, New Hampshire and Wisconsin ensure that their processes for terminating ineffective teachers should be concluded within a reasonable time frame. Regrettably, even these states do not distinguish due process rights for teachers dismissed for ineffective performance from those facing license revocation for dereliction of duties, or felony and/or morality violations.

Figure 123
Do states allow multiple appeals of teacher dismissals?



- 1 District of Columbia, Florida, Louisiana, North Dakota, Wisconsin
- 2 Georgia, Hawaii, Idaho, Indiana, Maine, Nebraska, New Jersey, Utah

Figure 124		/	
Do states distinguish due		/	
process for dismissal for			No policy addressing
classroom ineffectiveness			/ gap
from felony or morality			/ 1/3/8/9/Seg.
violations?	se Se	/ %	No or
Alabama		/ <	/ \bar{b}
Alaska			
Arizona			
Arkansas			
California			
Colorado			
Connecticut			
Delaware District of Columbia			
Florida			
Georgia			
Hawaii			
Idaho			
Illinois			
Indiana			
lowa			
Kansas			
Kentucky Louisiana		_	
Maine	H		
Maryland	П		
Massachusetts			
MICHIGAN			
Minnesota			
Mississippi			
Missouri Montana			
Nebraska			
Nevada			
New Hampshire			
New Jersey			
New Mexico			
New York			
North Carolina North Dakota			
Ohio			
Oklahoma	П		
Oregon			
Pennsylvania			
Rhode Island			
South Carolina			
South Dakota			
Tennessee Texas			
Utah			
Vermont			
Virginia			
Washington			
West Virginia			
Wisconsin			
Wyoming			
	1	47	3

Appendix

Area 1: Goal AAdmission into Preparation Programs

Rationale

The most appropriate time for assessing basic skills is at program entry.

Basic skills tests were not intended to be licensing tests, but rather to be used at the point of admission into a teacher preparation program. These tests generally assess middle school-level skills, and states should use them as a minimal screening mechanism to ensure that teacher preparation programs do not admit anyone who is not prepared to do college-level work. Admitting prospective teachers who have not passed these tests may result in programs devoting limited time to basic skill remediation rather than preparation for the classroom.

Screening candidates at program entry protects the public's investment.

Teacher preparation programs that do not screen candidates, particularly programs at public institutions that are heavily subsidized by the state, invest considerable taxpayer dollars in the preparation of individuals who may not be able to successfully complete the program and pass the licensing tests required to become a teacher. Candidates needing additional support should complete remediation prior to program entry, avoiding the possibility of an unsuccessful investment of significant public tax dollars.

Area 1: Goal B Elementary Teacher Preparation

Rationale

The state should ensure that its teacher preparation programs provide elementary teachers with a broad liberal arts education.

Many states' policies fail to ensure that elementary teacher candidates will complete coursework in topics relevant to common topics in elementary grades, specifically topics found in states' elementary learning standards. Even when states specify liberal arts coursework requirements, the regulatory language can be quite broad, alluding only minimally to conceptual approaches such as "quantitative reasoning" or "historical understanding." Another common but inadequate approach that states take is to specify broad curricular areas like "humanities" or "physical sciences." A humanities course could be a general overview of world literature—an excellent course for a prospective elementary teacher—but it could also be "Introduction to Film Theory." Likewise, a physical science course could be an overview of relevant topics in physics, chemistry, and astronomy, or it could

focus exclusively on astronomy and fail to give a teacher candidate an understanding of the basic concepts of physics. Too few states' requirements distinguish between the value gained from a survey course in American history, such as "From Colonial Times to the Civil War," and an American history course such as "Woody Guthrie and Folk Narrative in the Great Depression."

In addition to the common-sense notion that teachers ought to know the subjects they teach, research supports the benefits to be gained by teachers being broadly educated. Teachers who are more literate--who possess richer vocabularies--are more likely to be effective. In fact, of all the measurable attributes of a teacher, teacher literacy correlates most consistently with student achievement gains. Some states still require that elementary teacher candidates major in elementary education, with no expectation that they be broadly educated. Others have regulatory language that effectively requires the completion of education coursework instead of liberal arts coursework by mandating only teaching methods courses in subject areas without also requiring content-based coursework in the areas themselves.

An academic concentration enhances content knowledge and ensures that prospective elementary teachers take higher level academic coursework.

Few states require prospective elementary teachers to major or minor in an academic subject area. Consequently, in most states these teachers can meet subject-matter requirements without taking any advanced-level coursework. At minimum, states should require a concentration in an academic area. In addition to deepening subject-matter knowledge in a particular area, building this concentration into elementary education programs ensures that prospective teachers complete academic coursework on par with peers earning bachelor's degrees in other areas.

A concentration also provides a fallback for education majors whose programs deem them unready for the classroom. In most education programs, virtually all coursework is completed before candidates begin student teaching. The stakes are high once student teaching begins: if a candidate cannot pass, he or she cannot meet requirements for a major or graduate. This may create a perverse incentive for programs to set low standards for student teaching and/or pass candidates whose clinical experience is unsatisfactory. If they were required to have at least an academic concentration, candidates who failed student teaching could still complete a degree with minimal additional coursework.

Standards-based programs can work when verified by testing.

Many states no longer prescribe specific courses or credit hours as a condition for teacher candidates to qualify for a license. Instead, they require teacher candidates to complete an approved program that meets state-specific standards or standards set forth by accrediting bodies—the National Council for Accreditation of Teacher Education (NCATE) and the Association for Child-

hood Education International (ACEI)--and leave it at that. The advantage of this "standards-based" approach is that it grants greater flexibility to teacher preparation programs regarding program design.

However, a significant disadvantage is that the standards-based approach is far more difficult to monitor or enforce. While some programs respond well to the flexibility, others do not. Though the ACEI/NCATE standards may be beneficial, they are too general for states to rely on in their efforts to ensure adequate subject-matter training. For example, ACEI's standard for social studies requires that elementary teacher candidates be "able to use knowledge, skills and dispositions from social studies to organize and provide integrated instruction in grades K-6 for the study of major themes, concepts, and modes of inquiry drawn from academic fields that address: (1) culture; (2) time, continuity, and change; (3) people, places, and environment; (4) individual development and identity; (5) individuals, groups, and institutions; (6) power, governance, and authority; (7) production, distribution, and consumption; (8) science, technology, and society; (9) global connections; and (10) civic ideals and practices." These broad concepts do very little to articulate the actual knowledge that elementary teacher candidates should possess.

Standards are important but essentially meaningless absent rigorous tests to ensure that teacher candidates have met them. Most states that have chosen the standards-based approach have not implemented such tests. In their absence, verifying that teacher preparation programs are teaching to the standards requires an exhaustive review process of matching every standard with something taught in a course. This approach is neither practical nor efficient. Tests of broad subject matter are also not the solution, given that it is possible to pass without necessarily demonstrating knowledge in each subject area. For instance, on many tests of teacher content knowledge, a passing score is possible while answering every mathematics question incorrectly.

Mere alignment with student learning standards is not sufficient.

Another growing trend in state policy is to require teacher preparation programs to align their instruction with the state's student learning standards. In many states, this alignment exercise is the only factor considered in deciding the content to be delivered to elementary teacher candidates. Alignment of teacher preparation with student learning standards is an important step but by no means the only one. For example, a program should prepare teachers in more than just the content that the state expects of its fourth graders. Also critical is moving past alignment and deciding the broader set of knowledge a teacher needs to have to be able to effectively teach fourth grade. The teacher's perspective must be both broader and deeper than what he or she will actually teach.

Subject-area coursework should be taught by arts and sciences faculty.

Most states do not explicitly require that subject-matter coursework be taught by academics in the field, that is, faculty from a university's college of arts and sciences. While an education professor who specializes in science education, for instance, is well suited to teach effective methodologies in science instruction, a scholar in science should provide the foundation work in the subject itself.

States cannot leave these decisions entirely to teacher preparation programs because sending teacher candidates to the college of arts and sciences to complete coursework can run counter to programs' financial interests.

Teacher candidates need to be able to "test out" of coursework requirements.

Many elementary teacher candidates will have acquired the knowledge needed to teach elementary grades in their high school coursework and other experiences. Someone who earned a score of 3 or higher on an Advanced Placement (AP) exam in American history does not need to take a general survey course in college but should be eligible to take a more advanced American history course focused on a particular topic. States need to have some process that allows teacher candidates to test out of survey requirements.

A legitimate test-out option would require individual subjectmatter tests or at least minimum subscores on a general test. Good policy would also accept equivalent scores from AP and SAT II tests.

Area 1: Goal C Teacher Preparation in Reading Instruction

Rationale

Reading science has identified five components of effective instruction.

Teaching children to read is the most important task teachers undertake. Over the past 60 years, scientists from many fields have worked to determine how people learn to read and why some struggle. This science of reading has led to breakthroughs that can dramatically reduce the number of children destined to become functionally illiterate or barely literate adults. By routinely applying in the classroom the lessons learned from the scientific findings, most reading failure can be avoided. Estimates indicate that the current failure rate of 20 to 30 percent could be reduced to 2 to 10 percent.

Scientific research has shown that there are five essential components of effective reading instruction: explicit and systematic instruction in phonemic awareness, phonics, fluency, vocabulary and comprehension. While elementary teachers need to be well

versed in these components, even secondary teachers need at least some knowledge of this process, particularly if they work in high-poverty schools.

Many states' policies still do not reflect the strong research consensus in reading instruction that has emerged over the last few decades. Many teacher preparation programs, still caught up in the reading wars, resist teaching scientifically based reading instruction. NCTQ's report "What Education Schools Aren't Teaching about Reading and What Elementary Teachers Aren't Learning" found that only 15 percent of teacher preparation programs in a national sample were providing even minimal exposure to the science of reading. Whether through standards or coursework requirements, states must ensure that their preparation programs graduate only teacher candidates who know how to teach children to reads.

Most current reading tests do not offer assurance that teachers know the science of reading.

A few states, such as Massachusetts and Virginia, have developed strong, stand-alone assessments entirely focused on the science of reading. Other states rely on either pedagogy tests or content tests that include items on reading instruction. However, since reading instruction is addressed only in one small part of most of these tests, it is often not necessary to know the science of reading to pass. States need to make sure that a teacher candidate cannot pass a test that purportedly covers reading instruction without knowing the critical material.

Area 1: Goal DTeacher Preparation in Mathematics

Rationale

Required math coursework should be tailored in both design and delivery to the unique needs of the elementary teacher.

Aspiring elementary teachers must begin to acquire a deep conceptual knowledge of the mathematics that they will teach, moving well beyond mere procedural understanding. Their training should focus on the critical areas of numbers and operations; algebra; geometry and measurement; and, to a lesser degree, data analysis and probability.

To ensure that elementary teachers are well trained to teach the essential subject of mathematics, states must require teacher preparation programs to cover these four areas in coursework that it specially designed for prospective elementary teachers. Leading mathematicians and math educators have found that elementary teachers are not well served by courses designed for a general audience and that methods courses also do not provide sufficient preparation. According to Dr. Roger Howe, a mathematician at Yale University: "Future teachers do not need so much to learn more mathematics, as to reshape what they already know."

Most states' policies do not require preparation in mathematics of appropriate breadth and depth and specific to the needs of the elementary teacher. NCTQ's report "No Common Denominator: The Preparation of Elementary Teachers in Mathematics by America's Education Schools" found that only 13 percent of teacher preparation programs in a national sample were providing high quality preparation in mathematics. Whether through standards or coursework requirements, states must ensure that their preparation programs graduate only teacher candidates who are well prepared to teach mathematics.

Most state tests offer no assurance that teachers are prepared to teach mathematics.

Only Massachusetts has developed a rigorous assessment for elementary teachers entirely and solely focused on mathematics. Other states rely on subject-matter tests that include some items (or even a whole section) on mathematics instruction. However, since subject-specific passing scores are not required, one need not know much mathematics in order to pass. In fact, one might answer every mathematics question incorrectly and still pass. States need to ensure that it is not possible to pass a licensure test that purportedly covers mathematics without knowing the critical material.

Area 1: Goal EMiddle School Teacher Preparation

Rationale

States must differentiate middle school teacher preparation from that of elementary teachers.

Middle school grades are critical years of schooling. It is in these years that far too many students fall through the cracks. However, requirements for the preparation and licensure of middle school teachers are among the weakest state policies. Too many states fail to distinguish the knowledge and skills needed by middle school teachers from those needed by an elementary teacher. Whether teaching a single subject in a departmentalized setting or teaching multiple subjects in a self-contained setting, middle school teachers must be able to teach significantly more advanced content than elementary teachers do. The notion that someone should be identically prepared to teach first grade or eighth grade mathematics seems ridiculous, but states that license teachers on a K-8 generalist certificate essentially endorse this idea.

Approved programs should prepare middle school teacher candidates to be qualified to teach two subject areas.

Since No Child Left Behind requires most aspiring middle school teachers to have a major or pass a test in each teaching field, the law would appear to preclude them from teaching more than one subject. However, middle school teacher candidates could

instead earn two subject-area minors, gaining sufficient knowledge to pass state licensing tests and be highly qualified in both subjects. This policy would increase schools' staffing flexibility, especially since teachers seem to show little interest in taking tests to earn highly qualified teaching status in a second subject once they are in the classroom. Research offers little evidence that middle school teachers with a major will be more effective than middle school teachers with a minor, and in fact most middle schools do not require this credential of teachers.

Area 1: Goal FSpecial Education Teacher Preparation

Rationale

All teachers, including special education teachers, teach content and therefore need relevant coursework.

Special education teacher candidates who will teach elementary grades should complete roughly the same core of liberal arts coursework as regular elementary teacher candidates (See Goal 1-B). They will need the same knowledge in the classroom. Moreover, from a practical perspective, it is incumbent on teacher preparation programs to produce special education teachers who are highly qualified in the areas they will teach.

While special educators should be valued for their critical role in working with students with disabilities and special needs, the state identifies them not as "special education assistants" but as "special education teachers," presumably because it expects them to provide instruction. Inclusion models, where special education students receive instruction from a general education teacher paired with a special education teacher to provide instructional support, do not mitigate the need for special education teachers to know content. Providing instruction to children who have special needs requires both knowledge of effective learning strategies and of the subject matter at hand. Failure to ensure that teachers are well trained in content areas deprives special education students of the opportunity to reach their academic potential.

HQT requirements place unique challenges on secondary special education teachers.

No Child Left Behind (NCLB) and the 2004 reauthorization of the Individuals with Disabilities Education Act (IDEA) present conflicting expectations for the subject-matter preparation of new secondary special education teachers. Although the latter, which was passed after NCLB, offers greater flexibility and is more realistic than what NCLB suggests, it may not adequately address teachers' subject-matter knowledge. States can provide some middle ground, while meeting the requirements of both laws.

Under IDEA, states can award "highly qualified teacher" status to new secondary special education teachers who:

- have a major or have passed a subject-matter test in one of three content areas: language arts, mathematics, or science (without explanation, the law excludes social studies); and
- complete a single HOUSSE route for multiple subjects in all other subjects that they are likely to teach during their first two years of teaching.

States need to provide more-specific guidance on this issue. They should require secondary special education teachers to have broad coursework in multiple subjects and to become highly qualified in two core academic areas. This will make teachers more flexible and thus better able to serve schools and students. States can use a combination of testing and coursework to meet this goal.

Secondary special education teachers need to graduate highly qualified in two subject areas.

Given that these teachers will be expected to complete a HOUSSE route in all remaining subject areas during their first two years of teaching, it makes sense for them to complete undergraduate training in two related areas, probably either math and science or English and social studies. That way, the HOUSSE route can focus on related subject areas and candidates can focus on related fields, rather than studying up on English, history, and mathematics, for example, in their first two years of teaching.

A customized HOUSSE route is needed to meet the needs of new special education teachers to earn highly qualified status.

Special education teachers face unique pressures, as they must be competent in both the subject areas they teach and in the strategies for teaching children with a variety of special needs. The 2004 reauthorization of the Individuals with Disabilities Education Act recognized these pressures in its proviso allowing new secondary special education teachers to use states' HOUSSE routes to become "highly qualified," a route normally reserved for veteran teachers.

Whether or not states have discontinued the HOUSSE route for veteran teachers, it is this traditional route that most states make available for secondary special education teachers. However, several problems are common among traditional HOUSSE routes that make them inappropriate for new secondary special education teachers. First, most state plans are weak on teacher content preparation even though the intent of the law was for HOUSSE to address weak subject-matter knowledge. Second, for teachers to achieve highly qualified status, states highly value experience, which, of course, a new teacher does not have. Third, state requirements tend to be inordinately complicated, making

it hard on a new teacher to know how to navigate the system to earn the required credential.

Providing a HOUSSE option to special education teachers was originally seen as a way to streamline the process of achieving HQT status for teachers who instruct in multiple subject areas each day. While it is certainly important that a secondary special education teacher has a basic competency in subjects ranging from mathematics to world history, it is unreasonable to expect him or her to hold multiple college degrees or pass four or five different content examinations to be deemed highly qualified.

States can help new secondary special education teachers become highly qualified in multiple subjects by encouraging them to pursue professional development and coursework that focuses on state student learning standards. Having available adapted subject-matter tests would also add much-needed flexibility.

Structured properly, HOUSSE would offer an efficient means by which a teacher could gain a broad overview of a specific area of content knowledge. One clear option would be for a state to identify focused, content-driven university courses that would give teachers a survey of the information necessary to teach a given subject. A single world history course could provide a sufficient basis in social studies; a single quantitative reasoning course could give a broad review of mathematical concepts. While not providing expertise, such classes could provide the proficiency needed for a teacher to obtain highly qualified teacher status in the subject.

Area 1: Goal GAssessing Professional Knowledge

Rationale

A good pedagogy test puts teeth in states' professional standards.

In order to ensure that the state is licensing only teachers who meet its expectations, all standards must be testable. The state's specifying standards that cannot be assessed in a practical and cost-effective manner has no value. Examples of knowledge that can be tested include the basic elements of good instruction, how to communicate effectively with children, how to use class time efficiently, effective questioning techniques, establishing smooth classroom routines, the importance of feedback, engaging parents, the best methods for teaching reading as well as other subjects, appropriate use of technology, knowledge of testing, and the fundamentals of addressing individual learning challenges.

States use too many tests to measure new teachers' professional knowledge that utterly fail to do so, either because the passing score is set so low that anyone--even those who have not had professional preparation--can pass or because one can discern the "right" answer on an item simply by the way it is written.

Area 1: Goal HTeacher Preparation Program Accountability

Rationale

States need to hold programs accountable for the quality of their graduates.

The state should examine a number of factors when measuring the performance of and approving teacher preparation programs. The quality of both the subject-matter preparation and professional sequence is crucial. However, in addition to consideration of program content, NCTQ recommends measures that can provide the state and the public with meaningful, readily understandable indicators of how well programs are doing in what is most important: preparing teachers to be successful in the classroom.

Average scores on basic skills tests of individuals admitted to programs can help the state know, "Are programs appropriately screening applicants?" Pass rate data on licensing tests can help inform states, "Are programs delivering essential academic and professional knowledge?" Classroom performance data and evaluation ratings can help the state determine, "Are programs producing effective classroom teachers?"

Collecting effective pass rate data on state licensing tests is especially important. At a minimum, the state should ensure that programs are reporting pass rates for individuals entering student teaching, not program completers, because the former is now required under the 2008 reauthorization of the Higher Education Act. It is also a method that will not mask the number of individuals the program was unable to properly prepare.

Area 1: Goal IState Authority for Program Approval

Rationale

States should not cede oversight authority over their teacher preparation programs to accreditors.

The recent growth in the popularity of national accreditation has led some states to adopt policies that blur the line between the public process of state program approval and the private process of national accreditation. The factors considered for accreditation are broader and more formative in nature than the factors that should be considered by the state when approving programs. The state's primary interest is—or should be—narrower, more sharply focused on only those aspects of teacher preparation that directly relate to teacher effectiveness and those measures that can be quantified (see Goals 1-H). While both the state and the accrediting body share the same ultimate goal—quality teachers—the questions that each asks differ.

Furthermore, although there may be a growing consensus as to what teachers should know and be able to do--a consensus that could eventually strengthen the accreditation movement--no solid evidence exists that shows that nationally accredited teacher preparation programs produce better teachers than unaccredited programs.

States may choose to endorse the standards of national accrediting bodies, but these bodies' standards should not be seen as adequate substitutes for state program approval standards. Unfortunately, some states have allowed programs to substitute national accreditation for state program approval. A few states have gone further and required that all teacher preparation programs at public universities attain NCATE accreditation. A few more have required that all in-state programs, public and private, attain national accreditation. These policies are inappropriate, since they require that public funds and institutional resources be spent meeting the standards of a private organization that has yet to be recognized as the undisputed guarantor of minimum quality in its field.

Area 1: Goal JBalancing Professional Coursework

Rationale

Most states have programs that demand excessive requirements.

NCTQ's research shows that most states have teacher preparation programs where teacher candidates are required to complete more than 60 credit hours of professional coursework. These are excessive requirements that leave little room for electives and often leave insufficient room for adequate subject-matter preparation. Though there is no research data to confirm this, it seems likely that such excessive requirements would discourage talented individuals from pursuing teacher preparation and public school teaching.

States need to monitor programs' total professional coursework requirements.

Although some states specify a reasonable amount of minimum professional coursework that new teachers must complete, teacher preparation programs often require far more. Requiring teachers to complete a minimum amount of coursework does nothing to ensure that approved programs will limit themselves to those minimums. It is also not necessarily the case that programs should be limited to those minimums.

Area 2: Goal A Alternate Route Eligibility

Rationale

Alternate route teachers need the advantage of a strong academic background.

The intent of alternate route programs is to provide a route for those who already have strong subject-matter knowledge to enter the profession, allowing them to focus on gaining the professional skills needed for the classroom. This intent is based on the fact that academic caliber has been shown to be a strong predictor of classroom success. Programs that admit candidates with a weak grasp of both subject matter and professional knowledge can put the new teacher in an impossible position, where he or she is much more likely to experience failure and perpetuate high attrition rates.

Academic requirements for admission to alternate routes should exceed the requirements for traditional programs.

Assessing a teacher candidate's college GPA and/or aptitude scores can provide useful and reliable measures of academic caliber, provided that the state does not set the floor too low. A 2.5 minimum GPA is the common choice of many alternate route programs but may be too low. It is about the same as what most teacher preparation programs require of traditional candidates. Some programs address this problem by looking for at least a 2.75 in the last 60 hours of college, as indicative of a candidate's growing seriousness of purpose. GPA measures are especially useful for assessing elementary teacher qualifications, since elementary teaching demands a broader body of knowledge that can be harder to define in terms of specific tests or coursework.

Multiple ways for assessing subject-matter competency are needed to accommodate nontraditional candidates.

Rigid coursework requirements can dissuade talented, qualified individuals who lack precisely the "right" courses from pursuing a career in teaching. States can maintain high standards by using appropriate tests to allow individuals to prove their subject-matter knowledge. For instance, an engineer who wishes to teach physics should face no coursework obstacles as long as he or she can prove sufficient knowledge of physics on a test. A good test with a sufficiently high passing score is certainly as reliable as courses listed on a transcript, if not more so.

Area 2: Goal B Alternate Route Preparation

Rationale

The program must provide practical, meaningful preparation that is sensitive to a new teacher's stress level.

Too many states have policies requiring alternate route programs to "back-load" large amounts of traditional education coursework, thereby preventing the emergence of real alternatives to traditional preparation. This issue is especially important given the large proportion of alternate route teachers who complete this coursework while teaching. Alternate route teachers often have to deal with the stresses of beginning to teach while also completing required coursework in the evenings and on weekends. States need to be careful to require participants only to meet standards or complete coursework that is practical and immediately helpful to a new teacher.

Induction support is especially important for alternate route teachers.

Most new teachers--regardless of their preparation--find themselves overwhelmed upon taking responsibility for their own classrooms. This is especially true for alternate route teachers, who may have had considerably less classroom exposure or pedagogy training than traditionally prepared teachers. While alternate route programs will ideally have provided at least a brief student teaching experience, not all programs can incorporate it into their models. States must ensure that alternate route programs do not leave new teachers to "sink or swim" on their own when they begin teaching.

Area 2: Goal CAlternate Route Usage and Providers

Rationale

Alternate routes should be structured to do more than just address shortages; they should provide an alternative pipeline for talented individuals to enter the profession.

Many states have structured their alternate routes as a streamlined means to certify teachers in shortage subjects, grades or geographic areas. While alternate routes are an important mechanism for addressing shortages, they also serve the wider-reaching and more consequential purpose of providing an alternative pathway for talented individuals to enter the profession. A true alternate route creates a new pipeline of potential teachers by certifying those with valuable knowledge and skills who did not prepare to teach as undergraduates and are disinclined to fulfill the requirements of a new degree.

Some states claim the limitations they place on the use of their alternate routes impose quality control. However, states control who is admitted and who is licensed. With appropriate standards for admission (see Goal 2-A) and program accountability (see Goal 2-D), quality can be safeguarded without casting alternate routes as routes of last resort or branding alternate route teachers "second-class citizens."

Area 2: Goal DAlternate Route Program Accountability

Rationale

Alternate route programs should show they consistently produce effective teachers.

All data that are collected on alternate route programs should focus on the central question of whether they produce effective teachers. Although many components are involved in a good alternate route program, the output of productive teachers is the only true indicator of success. The indicators NCTQ recommends capture a comprehensive vision of teacher effectiveness.

Alternate route programs need to be held as accountable for their results as traditional programs are. While the training and time associated with alternate route programs differ substantially from those of traditional programs, the outputs of student learning and teacher effectiveness should be held to an identical standard.

Area 2: Goal E Licensure Reciprocity

Rationale

Using transcripts to judge teacher competency provides little value.

In an attempt to ensure that teachers have the appropriate professional and subject-matter knowledge base when granting certification, states often review a teacher's college transcript, no matter how many years earlier a bachelor's degree was earned. A state certification specialist reviews the college transcript, looking for course titles that appear to match state requirements. If the right matches are not found, a teacher may be required to complete additional coursework before receiving standard licensure. This practice holds true even for experienced teachers who are trying to transfer from another state, regardless of experience or success level. The application of these oftencomplex state rules results in unnecessary obstacles to hiring talented and experienced teachers. Little evidence indicates that reviewing a person's undergraduate coursework improves the quality of the teaching force or ensures that teachers have adequate knowledge.

Testing requirements should be upheld, not waived.

While many states impose burdensome coursework requirements, they often fail to impose minimum standards on licensure tests. Instead, they offer waivers to veteran teachers transferring from other states, thereby failing to impose minimal standards of professional and subject-matter knowledge. In upholding licensure standards for out-of-state teachers, the state should be flexible in its processes but vigilant in its verification of adequate knowledge. Too many states have policies and practices that reverse these priorities, focusing diligently on comparison of transcripts to state documents while demonstrating little oversight of teachers' knowledge. If a state can verify that a teacher has taught successfully and has the required subject-matter and professional knowledge, its only concern should be ensuring that he or she is familiar with the state's student learning standards.

Signing on to the NASDTEC Interstate Agreement at least signals a state's willingness to consider portability.

Many states have signed onto the Interstate Agreement sponsored by the National Association of State Directors of Teacher Education and Certification (NASDTEC), an organization concerned with facilitating licensure reciprocity. However, the NASDTEC Interstate Agreement does not guarantee full transfer of certification and endorsement. Despite having signed the agreement, many states still require veteran teachers to complete additional coursework to attain full licensure. Neverthelesss by signing this agreement, states are taking a good first step toward achieving nationwide portability.

States licensing out-of-state teachers should not differentiate between experienced teachers prepared in alternate routes and those prepared in traditional programs.

It is understandable that states are wary of accepting alternate route teachers from other states, since programs vary widely in quality. However, the same wide variety in quality can be found in traditional programs. If a teacher comes from another state with a standard license and can pass the state's licensure tests, whether the preparation was traditional or alternative should be irrelevant.

Area 3: Goal A State Data Systems

Rationale

Value-added analysis connects student data to teacher data to measure achievement and performance.

Value-added models are an important tool for measuring student achievement and school effectiveness. These models measure individual students' learning gains, controlling for students' previous knowledge. They can also control for students' background

characteristics. In the area of teacher quality, value-added models offer a fairer and potentially more meaningful way to evaluate a teacher's effectiveness than other methods schools use.

For example, at one time a school might have known only that its fifth-grade teacher, Mrs. Jones, consistently had students who did not score at grade level on standardized assessments of reading. With value-added analysis, the school can learn that Mrs. Jones' students were reading on a third-grade level when they entered her class, and that they were above a fourth-grade performance level at the end of the school year. While not yet reaching appropriate grade level, Mrs. Jones' students had made more than a year's progress in her class. Because of value-added data, the school can see that she is an effective teacher.

The school could not have seen this effectiveness without a data system that connects student and teacher data. Furthermore, multiple years of data are necessary to enable meaningful determinations of teacher effectiveness. Value-added analysis requires both student and teacher identifiers and the ability to match test records over time.

There are a number of responsible uses for value-added analysis.

Assessing Individual Teachers: With three years of good data, value-added analysis can identify the strongest and weakest teachers; however, it is not as useful at distinguishing differences among teachers in the middle range of performance. This is why value-added analysis should be used only to provide part of the evidence of teacher effectiveness.

School Performance: Value-added analysis can accurately assess the learning gains and losses made in a single school with less risk of measurement error. The U.S. Department of Education is working with states to pilot something akin to value-added analysis, known as "student growth" models, to determine schools' Adequate Yearly Progress (AYP). Student growth models are not as effective as value-added models at controlling for factors other than the quality of the teacher. However, these models are still valuable for providing a measure of academic improvement for the school overall, leaving open their potential use for determining school-wide bonuses. A good value-added model is a subset of a student growth model; it can more precisely separate out nonschool effects on learning, making it possible to better distinguish a specific teacher's impact.

Applicability to All Teachers: Many critics of value-added models dismiss them because they can only be used for teachers in tested subjects. While some subjects do not lend themselves to a value-added model, more teachers may be eligible than may be immediately obvious. For example, student reading scores are affected by the quality of social studies and science instruction, not just language arts instruction. Reading comprehension is directly connected to student learning of broad subject matter, including history, geography and science.

High School: A value-added model is theoretically most useful at the high school level, where teachers are typically assigned many more students, making annual results more reliable. Data from an elementary class size of 20 to 30 students can produce relatively unstable results for a single year. A high school teacher, however, will be assigned on average 120 students, which would yield a much more stable, reliable indicator of actual teacher performance. Use at the high school level would require states to adopt reliable pre- and post-tests in core subject areas.

Pilots: States can directly and indirectly encourage districts to implement value-added analysis. By piloting value-added analysis in districts or schools, the states can directly encourage development of this valuable tool for eventual statewide use. Other programs, such as state-sponsored pay-for-performance programs that base bonuses, in part, on teachers' ability to produce student academic gains, can indirectly encourage experimentation with value-added analysis.

Evaluating Teacher-Preparation Programs: Another innovative use for value-added analysis is its inclusion in the evaluation of teacher preparation programs. Value-added analysis that measures the effectiveness of program graduates can provide valuable information that can be used to hold poor teacher preparation programs accountable, as well as identify strong programs that can be models for best practices.

Area 3: Goal B Evaluation of Effectiveness

Rationale

Teachers should be judged primarily by their impact on students.

While many factors should be considered in formally evaluating a teacher, nothing is more important than effectiveness in the classroom. Unfortunately, districts use many evaluation instruments, some mandated by states, that are structured so that teachers can earn a satisfactory rating without any evidence that they are sufficiently advancing student learning in the classroom. It is often enough that teachers just appear to be trying, not necessarily succeeding.

Many evaluation instruments give as much weight, or more, to factors that lack any direct correlation with student performance, for example, taking professional development courses, assuming extra duties such as sponsoring a club or mentoring, and getting along well with colleagues. Some instruments hesitate to hold teachers accountable for student progress. Teacher evaluation instruments should include factors that combine both human judgment and objective measures of student learning.

A teacher evaluation instrument that focuses on student learning could include the following components:

A. Observation

- 1. Ratings should be based on multiple observations by multiple persons, usually the principal and senior faculty, within the same year to produce a more accurate rating than is possible with a single observation. Teacher observers should be trained to use a valid and reliable observation protocol (meaning that it has been tested to ensure that the results are trustworthy and useful). The observers should assign degrees of proficiency to observed behaviors.
- 2. The primary observation component should be the quality of instruction, as measured by student time on task, student grasp or mastery of the lesson objective and efficient use of class time.
- 3. Other factors often considered in the course of an observation can provide useful information, including:
 - questioning techniques and other methods for engaging class;
 - differentiation of instruction;
 - continual student checks for understanding throughout lesson;
 - appropriate lesson structure and pacing;
 - appropriate grouping structures;
 - reinforcement of student effort; and
 - classroom management and use of effective classroom routines.

Other elements commonly found on many instruments, such as "makes appropriate and effective use of technology" and "ties lesson into previous and future learning experiences" may seem important but can be difficult to document reliably in an observation. Having too many elements can distract the observer from the central question: "Are students learning?"

B. Objective Measures of Student Learning

Apart from the observation, the evaluation instrument should provide evidence of work performance. Many districts use portfolios, which create a lot of work for the teacher and may be unreliable indicators of effectiveness. Good and less-cumbersome alternatives to the standard portfolio exist, for example:

- The value that a teacher adds, as measured by standardized test scores;
- Periodic standardized diagnostic assessments;
- Benchmark assessments that show student growth;
- Artifacts of student work connected to specific student learning standards that are randomly selected for review by the principal or senior faculty and scored using rubrics and descriptors;
- Examples of typical assignments, assessed for their quality and rigor; and
- Periodic checks on progress with the curriculum (e.g., progress on textbook) coupled with evidence of student mastery of the curriculum from quizzes, tests, and exams.

Area 3: Goal CFrequency of Evaluations

Rationale

Annual evaluations are standard practice in most professional jobs.

Most states do not mandate annual evaluations of teachers who have reached permanent or tenured status. The lack of regular evaluations is unique to the teaching profession and does little to advance the notion that teachers are professionals.

Further, teacher evaluations are too often treated as mere formalities, rather than as important tools for rewarding good teachers, helping average teachers improve, and holding weak teachers accountable for poor performance. State policy should reflect the importance of evaluations so that teachers and principals alike take their consequences seriously (see Goal 5-B).

Evaluations are especially important for new teachers.

Individuals new to a profession frequently have reduced responsibilities coupled with increased oversight. As competencies are demonstrated, new responsibilities are added and supervision decreases. Such is seldom the case for new teachers, who generally have the same classroom responsibilities as veteran teachers, including responsibility for the academic progress of their students, but may receive limited feedback on their performance. In the absence of good metrics for determining who will be an effective teacher before he or she begins to teach, it is critical that schools and districts closely monitor the performance of new teachers.

States should require that districts formally evaluate new teachers at least twice annually. A formal evaluation results in a rating that becomes part of the teacher's record. Evaluations should not be treated as formalities; they are an important tool for identifying teachers' strengths and areas that need improvement. Although the goal should always be to provide feedback and support that will help teachers address weaknesses, evaluations also serve an important purpose in holding weak teachers accountable for continued poor performance.

The state should specifically require that districts evaluate new teachers early in the school year. This policy would help ensure that new teachers get the support they need early and that supervisors know from the beginning of the school year which new teachers (and which students) may be at risk. Requiring at least one additional evaluation provides important data about the teacher's ability to improve. Data from evaluations from the teacher's early years of teaching can then be used as part of the performance-based evidence to make a decision about tenure.

Area 3: Goal D Tenure

Rationale

Tenure should be a significant and consequential milestone in a teacher's career.

The decision to give teachers tenure (or permanent status) is usually made automatically, with little thought, deliberation or consideration of actual evidence. State policy should reflect the fact that initial certification is temporary and probationary, and that tenure is intended to be a significant reward for teachers who have consistently shown effectiveness and commitment. Tenure and advanced certification are not rights implied by the conferring of an initial teaching certificate. No other profession, including higher education, offers practitioners tenure after only a few years of working in the field.

To make tenure meaningful, states should require a clear process, such as a hearing, for districts to use when considering whether a teacher advances from probationary to permanent status. Such process would ensure that the local district reviews the teacher's performance before making a determination. This also protects the teacher's rights, as he or she knows of the process and has an opportunity to participate.

States should also ensure that evidence of effectiveness is the preponderant (but not the only) criterion for making tenure decisions. Most states confer tenure at a point that is too early for the collection of sufficient and adequate data that reflect teacher performance. Ideally, states would accumulate such data for five years. This robust data set would prevent effective teachers from being unfairly denied tenure based on too little data and ineffective teachers from being granted tenure.

Area 3: Goal E Licensure Advancement

Rationale

The reason for probationary licensure should be to determine teacher effectiveness.

Most states grant new teachers a probationary license that must later be converted to an advanced or professional license. A probationary period is sound policy as it provides an opportunity to determine whether individuals merit professional licensure. However, very few states require any determination of teacher performance or effectiveness in deciding whether a teacher will advance from the probationary license. Instead, states generally require probationary teachers to fulfill a set of requirements to receive advanced certification. Thus, ending the probationary period is based on whether a checklist has been completed, rather than on teacher performance and effectiveness.

Most state requirements for achieving permanent certification have not been shown to impact teacher effectiveness.

Unfortunately, not only do most states fail to connect advanced certification to actual evidence of teacher effectiveness, but the requirements teachers must most often meet are not even related to teacher effectiveness. The most common requirement for permanent licensure is completion of additional coursework, often resulting in a master's degree. Requiring teachers to obtain additional training in their teaching area would be meaningful; however, the requirements are usually vague, allowing the teacher to fulfill coursework requirements from long menus that include areas having no connection or use to the teacher in the classroom. The research evidence on requiring a master's degree is quite conclusive: these degrees have not been shown to make teachers more effective. This is likely due in no small part to the fact that teachers generally do not attain master's degrees in their subject areas. According to the National Center for Educational Statistics, fewer than one-fourth of secondary teachers' master's degrees are in their subject area, and only 7 percent of elementary teachers' master's degrees are in an academic subject.

In addition to their dubious value, these requirements may also serve as a disincentive to teacher retention. Talented probationary teachers may be unwilling to invest time and resources in more education coursework. Further, they may well pursue advanced degrees that facilitate leaving teaching.

Area 3: Goal FEquitable Distribution

Rationale

Distribution data should show more than just teachers' years of experience and highly qualified status.

The first step in addressing the distribution of teachers is bringing transparency to the issue. States generally report little more than what is required by No Child Left Behind, which highlights years of experience and HQT status. However, while teaching experience matters, the benefits of experience are largely accumulated within the first few years of teaching. School districts that try to equalize experience among all schools are overestimating its impact. There is no reason why a school with many teachers with only three or five years' experience cannot outperform a school with teachers who have an average of more than ten years' experience.

For this reason, states need to report data that are more informative about a school's teachers. States can accomplish this by using an index for quantifying important teacher credentials found to correlate with student achievement. A good example of a strong index is the academic capital index developed by the Illinois Education Research Council, incorporating teachers' average SAT or ACT scores; the percentage of teachers failing basic skills licensure test at least once; the percentage of teachers on emer-

gency credentials; average selectivity of teachers' undergraduate colleges; and the percentage of new teachers. These factors are complicated, so the state should install a system that translates them into something more easily understood, such as a color-coded matrix indicating a high or low score for a school.

States need to report data at the level of the individual school.

Only by achieving greater stability in the staffing of individual schools can districts achieve the nation's goal of more equitable distribution of teacher quality. A strong reporting system reflecting the index described above, as well as data on teacher attrition, teacher absenteeism and teacher credentials can lend much-needed transparency to those factors that contribute to staffing instability and inequity.

The lack of such data feeds a misconception that all high-poverty schools are similarly unable to retain staff because of their socioeconomic and racial status. If collected and disaggregated to the level of the individual school, however, such data could shift the focus of districts and states toward the quality of leadership at the school level and away from the notion that instability and inequity are unavoidable consequences of poverty and race. Variations in staff stability are huge among schools with similar numbers of poor and/or minority children. School culture, largely determined by school leadership, contributes greatly to teacher morale, which in turn affects teacher success and student achievement. By revealing these variations among schools facing the same challenges, school leadership can be held accountable-and rewarded when successful.

Within-district comparisons are crucial in order to control for as many elements specific to a district as possible, such as a collective bargaining agreement (or the district's personnel policies) and the amount of resources.

Area 4: Goal A Induction

Rationale

Too many new teachers are left to "sink or swim" when they begin teaching.

Most new teachers are overwhelmed and undersupported at the outset of their teaching careers. Although differences in preparation programs and routes to the classroom do affect readiness, even teachers from the most rigorous programs need support once they take on the myriad responsibilities of a teacher of record. A survival-of-the-fittest mentality prevails in many schools; figuring out how to successfully negotiate unfamiliar curricula, discipline and management issues, and labyrinthine school and district procedures is considered a rite of passage. However, new teacher frustrations are not limited to low performers. Many talented new teachers become disillusioned early by the lack of support they receive, and it may be the most talented who will more likely explore other career options.

Vague requirements simply to provide mentoring are insufficient.

Although many states recognize the need to provide mentoring to new teachers, state policies merely indicating that mentoring should occur will not ensure that districts provide new teachers with quality mentoring experiences. While allowing flexibility for districts to develop and implement programs in line with local priorities and resources, states also should articulate the minimum requirements for these programs in terms of the frequency and duration of mentoring and the qualifications of those serving as mentors.

New teachers in high-needs schools particularly need quality mentoring.

Retaining effective teachers in high-needs schools is especially challenging. States should ensure that districts place special emphasis on mentoring programs in these schools, particularly when limited resources may prevent the district from providing mentoring to all new teachers.

Area 4: Goal B Pay Scales

Rationale

Compensation reform can be accomplished within the context of local control.

Teacher pay is, and should be, largely a local issue. Districts should not face state-imposed regulatory obstacles that prevent them from paying their teachers as they see fit; different communities have different resources, needs and priorities. States should remove any barriers to districts' autonomy in deciding the terms for teacher compensation packages.

The state can ensure that all teachers are treated fairly by determining a minimum starting salary for all teachers. However, a state-mandated salary schedule that locks in pay increases or requires uniform pay deprives districts of the ability to be flexible and responsive to supply-and-demand problems that may occur.

There is an important difference between a state's setting the minimum teacher salary and setting a salary schedule.

What is the difference between establishing a minimum starting salary and a salary schedule? Maine, for example, set a minimum starting salary of \$30,000 for its teachers in 2007-2008. No district may pay less. In contrast, Washington, like many states, has established a salary schedule that lays out what the minimum salary must be at every level. A teacher who has been teaching for four years and has a master's degree may not be paid less than \$40,998. One who has taught for four years and does not have a master's degree may not be paid less than \$34,464. While most districts exceed the state minimum, setting the salary schedule forces districts to adhere to a compensation system

that is primarily based on experience and degree status, even when they would like to have other options.

It should also be noted that the minimums set by many states—whether a minimum starting salary or a complete schedule--are woefully out-of-date, not having been updated for 20 years or more in some cases. The starting salary in Louisiana, for example, has been just over \$12,000 since 1987; the Massachusetts minimum of \$18,000 dates to 1988. Rather than maintain policies lacking meaningful guidance to districts or assurance to teachers, states should remove these regulations and send a clear message to districts that they can decide how to compensate their teachers.

Area 4: Goal C Retention Pay

Rationale

Connecting additional compensation to the awarding of tenure would add to its significance and improve teacher retention.

Starting salaries for teachers have risen significantly in many states over the last decade. While this may help attract promising candidates, the small pay increases that generally follow, particularly in the first few years of teaching, may deter retention. Most state and district salary schedules provide only small percentage increases in the early years, with the percentage increases widening later. Longevity bonuses are also common. A better strategy would be to connect a significant pay increase to the awarding of tenure, but only if tenure is based on a determination of effectiveness.

A tenure-connected pay increase, whether a significant salary increase or a single lump-sum payment, would serve two important and complementary purposes. First, connecting this payment to a meaningful process for awarding tenure to effective teachers would enhance public understanding that tenure is not awarded automatically to just anyone. In addition, it would provide an important retention strategy, as teachers at the beginning of their careers would know that they will receive additional compensation at the conclusion of their probationary periods if their effectiveness is demonstrated.

Area 4: Goal D

Compensation for Prior Work Experience

Rationale

Districts should be allowed to pay new teachers with relevant work experience more than other new teachers.

State and district salary structures frequently fail to recognize that new teacher hires are not necessarily new to the workforce. Some new teachers bring with them deep work experience that is directly related to the subject matter they will teach. For example, the hiring of a new high school chemistry teacher with

20 years experience as a chemical engineer would most certainly be a great boon to any district. Yet most salary structures would place this individual at the same point on the schedule as a new teacher straight out of college. Compensating these teachers commensurate with their experience is an important retention (as well as recruitment) strategy, particularly when other, non-teaching opportunities in these fields are likely to be more financially lucrative.

As discussed in Goal 4-B, specifics of teacher pay should largely be left to local decision making. However, states should use policy mechanisms to inform districts that it is not only permissible but also necessary to compensate new teachers with related prior work experience appropriately.

Area 4: Goal E Differential Pay

Rationale

States should take the lead in addressing chronic shortages and needs.

As discussed in Goal 4-B, states should ensure that state-level policies (such as a uniform salary schedule) do not interfere with districts' flexibility in compensating teachers in ways that best meet their individual needs and resources. However, when it comes to addressing chronic shortages, states should do more than simply get out of the way. They should provide direct support for differential pay for effective teaching in shortage subject areas and high-needs schools. Attracting effective and qualified teachers to high-needs schools or filling vacancies in hard-to-staff subjects are problems that are frequently beyond a district's ability to solve. States that provide direct support for differential pay in these areas are taking an important step in promoting the equitable distribution of quality teachers. Short of providing direct support, states can also use policy levers to indicate to districts that differential pay is not only permissible but necessary.

Area 4: Goal FPerformance Pay

Rationale

Performance pay is an important retention strategy.

Performance pay provides an opportunity to reward those teachers who consistently achieve positive results from their students. The traditional salary schedule used by districts pays all teachers with the same inputs (i.e., experience and degree status) the same amount regardless of outcomes. Not only is following a mandated schedule inconsistent with most other professions, it may also deter high-achieving teachers from staying in the field, because it offers no opportunity for financial reward for success.

States should set guidelines for districts to ensure that plans are fair and sound.

Performance pay plans are not easy to implement well. There are numerous examples of both state and district initiatives that have been undone by poor planning and administration. The methodology that allows for the measurement of teachers' contributions to student achievement is still developing, and any performance pay program must recognize its limitations (see Goal 3-A for more on the appropriate uses of this methodology). There are also inherent issues of fairness that should be considered when different types of data must be used to assess the performance of different kinds of teachers.

States can play an important role in supporting performance pay by setting guidelines (whether for a state-level program or for districts' own initiatives) that recognize the challenges in implementing a program well. Because this is an area in which there is still much to learn about best practice, states should consider piloting local initiatives as a way to expand the use of and knowledge base around performance pay.

Area 4: Goal G Pension Sustainability

Rationale

Many states' pension systems are based on promises they cannot afford to keep.

Teacher salaries are just one part of the compensation package that teachers receive. Virtually all teachers are also entitled to a pension, which, upon vesting, provides compensation for the rest of their lives after retirement. In an era when retirement benefits have been shrinking across industries and professions, teachers' generous pensions remain fixed. In fact, nearly all states continue to provide teachers with a defined-benefit pension system, an expensive and inflexible model that neither reflects the realities of the modern workforce nor provides equitable benefits to all teachers.

Under defined benefit systems, states have made an obligation to fund fixed benefits for teachers at retirement. However, the financial health and sustainability of many states' systems are questionable at best. Some systems carry high levels of unfunded liabilities, with no strategy to pay these liabilities down in a reasonable period, as defined by standard accounting practices. Without reform, these systems are a house of cards, vulnerable to collapse as funding cannot keep up with promised benefits. And it is taxpayers who will have to pay if it all tumbles down.

Pension plans disadvantage teachers early in their careers by overcommitting employer resources to retirement benefits.

The contribution of employers to their workers' retirement benefits is a valuable benefit, important to ensuring that individuals have sufficient retirement savings. Compensation resources,

however, are not unlimited, and they must fund both current salaries and future retirement benefits. Mandated employer contributions to many states' teacher pension systems are extremely high, leaving districts with little flexibility to be more innovative with their compensation strategies. This is further exacerbated for states in which teachers also participate in Social Security, requiring the district to pay even more toward teacher retirement. While retirement savings in addition to Social Security are necessary, states are mandating contributions to two inflexible plans, rather than permitting options for teachers or their employing districts.

This approach to compensation disadvantages teachers early in their careers, as the commitment of resources to retirement benefits almost certainly depresses salaries and prevents incentives. Lower mandatory employer contribution rates (in states where they are too high; in some states they are shamefully low) would free up compensation resources to implement the kinds of strategies suggested elsewhere in the *Yearbook*. In addition, some states require high employee contributions; the impact this has on teachers' paychecks may impact retention, especially early in teachers' careers.

Area 4: Goal HPension Flexibility

Rationale

Anachronistic features of teacher pension plans disadvantage teachers early in their careers.

Nearly all states continue to provide teachers with a defined benefit pension system, an expensive and inflexible model that neither reflects the realities of the modern workforce nor provides equitable benefits to all teachers. To achieve the maximum benefits from such a plan, a teacher must begin and end his or her career in the same pension system. Teachers who leave before vesting--which is as much as 10 years in some states--are generally entitled to nothing more than their own contributions plus some interest. This approach may well serve as a retention strategy for some, but on a larger scale, it fails to reflect the realities of the current workforce. At present, the United States is experiencing an explosion in school-age populations in some states, while others decline. The nation's workforce needs to be able to respond to these changes. The current workforce is increasingly mobile, with most entering the workforce expecting to change jobs many times. All workers, including teachers, may move to jobs in other states with no intention of changing careers. To younger teachers in particular, a defined benefit plan may seem like a meaningless part of the compensation package and thus fail to attract young talent to the profession. A pension plan that cannot move across state lines and requires a longterm commitment may not seem like much of a benefit at all.

There are alternatives. Defined contribution plans are fair to all teachers, at all points in their careers. These plans are more equitable because each teacher's benefits are funded by his or her

own contributions plus contributions from the employer specifically on the individual employee's behalf. This is fundamentally more equitable than defined benefit plans, which are generally structured to require new teachers to fund the benefits of retirees. Moreover, defined contribution plans are inherently portable and give employees flexibility and control over their retirement savings. It must also be noted that defined benefit plans can be portable and fair, if structured as cash balance plans or plans that permit the withdrawal of employer contributions.

Area 4: Goal I Pension Neutrality

Rationale

It is unfair to all teachers when pension wealth does not accumulate in a uniform way.

In addition to the ways defined benefit pension systems disadvantage teachers described in Goal 4-H, the way pension wealth accumulates in some systems further compounds the inequity. All pension systems use a multiplier to calculate the benefits an individual is entitled to receive based on salary levels and years of service. For example, a pension system may have a multiplier of 2.0. In such case, pension benefits are determined by multiplying average final annual salary by years of service and then multiplying the product by 2.0. Thus, someone working fewer years with a lower final salary would appropriately receive less in benefits than someone with more years of service and/or a higher final salary. However, the multiplier in many pension systems is not fixed; it increases as years of service increase. When a higher multiplier is used, teachers receive even more generous benefits

Another way that pension benefits are awarded unfairly is through the common policy of setting retirement eligibility at different ages and years of service. In Hawaii, for example, a teacher with 30 years of service may retire at age 55, while teachers with fewer years of service may not retire until age 62. This means that a teacher who started teaching in Hawaii at age 25 would reach 30 years of service at age 55 and receive seven additional years of full retirement benefits beyond what a teacher that started at age 32 and cannot retire with full benefits until age 62 would receive. A fair system would set a standard retirement age for all participants, without factoring in years of service.

Pension systems affect when teachers decide to retire as they look to maximize their pension wealth.

The year teachers reach retirement eligibility by age and/or years of service, their pension wealth peaks; pension wealth then declines for each year they work beyond retirement age. Plans that allow retirement based on years of service create unnecessary peaks, and plans that allow a low retirement age create an incentive to retire earlier in one's career than may be necessary. For every year teachers continue to work beyond their eligibility for unreduced retirement benefits, they lose that year of pension benefits, thus decreasing their overall pension wealth.

Although their yearly pension benefits would continue to rise as they earn additional service credit, it would only be at a small percentage per year, which would not make up for the loss of each year of benefits.

To try to balance this incentive to retire, some states have created DROP (Deferred Retirement Option Plan) programs. DROP programs allow participants to place their monthly pension benefits in a private investment account while still teaching and earning a salary, thus retaining those benefits. These teachers are, in effect, earning their pension and salary at the same time, and often at a relatively young age.

A DROP program is a band-aid on the problem; it does not fix what is structurally wrong--retirement at an early age without reduction of benefits. For example, the hypothetical teacher above decides to forgo retiring at age 47 in order to wait and qualify for her state's DROP program at age 55. She now has 33 years of service and has reached a pension equal to 66 percent of her salary. She remains in DROP for the maximum allowable five years. During that time, her five years of lost pension benefits plus her five years of mandatory employee pension contribution have been deposited in a private investment account. Upon retiring at age 60, she would receive the total of that private account plus a lifetime pension benefit annually of 66 percent of her final salary. With the lump-sum payment of her DROP account and monthly pension benefit, she will receive 100 percent of her final average salary for at least 10 years, and, depending on the state, she may also receive Social Security benefits. This generous guaranteed payout would be hard to find in any other profession.

DROP programs do create an incentive for some teachers to remain past their eligible retirement, but at a high cost. DROP programs mean that districts still must find the funds to pay pension benefits to teachers at a relatively young age when those dollars could be more effectively spent.

Area 5: Goal A Licensure Loopholes

Rationale

Teachers who have not passed licensing tests may place students at risk.

While states may need a regulatory basis for filling classroom positions with a few people who do not hold full teaching credentials, many of the regulations permitting this put the instructional needs of children at risk, often year after year. For example, schools can make liberal use of provisional certificates or waivers provided by the state if they fill classroom positions with instructors who have completed a teacher preparation program but have not passed their state licensing tests. These allowances are permitted for up to three years in some states. The unfortunate consequence is that students' needs are neglected in an effort to extend personal consideration to adults who cannot meet minimal state standards.

While some flexibility may be necessary because licensing tests are not always administered with the needed frequency, the availability of provisional certificates and waivers year after year signals that even the state does not put much value on its licensing standards or what they represent. States accordingly need to ensure that all persons given full charge of children's learning are required to pass the relevant licensing tests in their first year of teaching, ideally before they enter the classroom. Licensing tests are an important minimum benchmark in the profession, and states that allow teachers to postpone passing these tests are abandoning one of the basic responsibilities of licensure.

Area 5: Goal BUnsatisfactory Evaluations

Rationale

Negative evaluations should have meaningful consequences.

Teacher evaluations are too often treated as mere formalities, rather than as important tools for rewarding good teachers, helping average teachers to improve and holding weak teachers accountable for poor performance. State policy should reflect the importance of evaluations so that teachers and principals alike take their consequences seriously. Accordingly, states should articulate the consequences of negative evaluations. First, teachers that receive a negative evaluation should be placed on improvement plans. These plans should focus on performance areas that directly connect to student learning and should list noted deficiencies, define specific action steps necessary to address these deficiencies and describe how progress will be measured. While teachers that receive negative evaluations should receive support and additional training, opportunities to improve should not be unlimited. States should articulate policies wherein two negative evaluations within five years are sufficient justification for dismissal.

Employment status should not determine the consequences of a negative evaluation.

Differentiating consequences of a negative evaluation based on whether a teacher has probationary or nonprobationary status puts the interests of adults before those of students. Ideally, weaknesses and deficiencies would be identified and corrected during the probationary period: if the deficiencies were found to be insurmountable, the teacher would not be awarded permanent status. However, in the absence of meaningful tenure processes based on teacher effectiveness, limiting significant consequences to the probationary period is insufficient. Any teacher who receives a negative evaluation, regardless of employment status, should be placed on an improvement plan, and any teacher who receives multiple negative evaluations, regardless of employment status, should be eligible for dismissal.

Area 5: Goal CDismissal for Poor Performance

Rationale

States need to be explicit that teacher ineffectiveness is grounds for dismissal.

Most states have laws on their books that address teacher dismissal; however, these laws are much more likely to consider criminal and moral violations than performance. When performance is included, it is usually in a euphemistic term such as "incompetency," "inefficiency" or "incapacity." These terms are ambiguous at best and may be interpreted as concerning dereliction of duty rather than ineffectiveness. Without laws that clearly state that teacher ineffectiveness is grounds for dismissal, districts may feel they lack the legal basis for terminating consistently poor performers.

Due process must be efficient and expedited.

Teachers who are dismissed for any grounds, including ineffectiveness, are entitled to due process. However, process rights that allow for multiple levels of appeal are not fair to teachers, districts and especially students. All parties have a right to have disputes settled quickly. Cases that drag on for years drain resources from school districts and create a disincentive for districts to attempt to terminate poor performers. Teachers are not well served by such processes either, as they are entitled to final resolution quickly.

Decisions about teachers should be made by those with educational expertise.

Multiple levels of appeal almost invariably involve courts or arbitrators who lack educational expertise. It is not in students' best interest to have the evidence of teachers' effectiveness evaluated by those who are not educators. Teachers' opportunity to appeal should occur at the district level and involve only those with educational expertise. This can be done in a manner that is fair to all parties by including retired teachers or other knowledgeable individuals who are not current district employees.

Board of Directors

Stacey Boyd, Chair

Chief Executive Officer, The Savvy Source for Parents

Chester E. Finn, Jr.

President, The Thomas B. Fordham Institute

Ira Fishman

Managing Director, NFL Players Association

Marti Watson Garlett

Vice President, Academic Programs and Professional Licensure, Laureate Education, Inc.

Henry L. Johnson

Senior Advisor, B&D Consulting

lason Kamras

Director of Human Capital Strategy for Teachers, District of Columbia Public Schools 2005 National Teacher of the Year

Donald N. Langenberg

Chancellor Emeritus, University System of Maryland

Clara M. Lovett

President Emerita, Northern Arizona University

Barbara O'Brien

Lieutenant Governor, State of Colorado

Carol G. Peck

President and Chief Executive Officer, Rodel Charitable Foundation of Arizona

Danielle Wilcox

Consultant

John Winn

Chief Program Officer,

National Math and Science Initiative

Kate Walsh

President, National Council on Teacher Quality

Advisory Board

• Steven J. Adamowski, Hartford Public Schools • Sir Michael Barber, McKinsey and Company • Roy E. Barnes, former Governor, State of Georgia • Lawrence S. Braden, Saint Paul's School, New Hampshire • Cynthia G. Brown, Center for American Progress • Andrew Chen, EduTron • Jo Lynne DeMary, Virginia Commonwealth University • Paula S. Dominguez, Rhode Island House of Representatives • Cheryl Ellis, Sugar Creek Charter School • Michael Feinberg, The KIPP Foundation • Eleanor S. Gaines, Grayhawk Elementary School, Arizona • Michael Goldstein, The Match School, Massachusetts • Eric A. Hanushek, The Hoover Institution • Joseph Hawkins, Westat • Frederick M. Hess, American Enterprise Institute • Paul T. Hill, Center on Reinventing Public Education • E.D. Hirsch, Core Knowledge Foundation • Michael Johnston, Colorado State Senate • Frank Keating, former Governor, State of Oklahoma • Martin J. Koldyke, Academy for Urban School Leadership • Wendy Kopp, Teach For America • Amy Jo Leonard, Turtle Mountain Elementary School, North Dakota • Deborah M. McGriff, NewSchools Venture Fund • Ellen Moir, New Teacher Center • Robert N. Pasternack, Maximus Inc. • Michael Podgursky, University of Missouri-Columbia • Michaelle Rhee, District of Columbia Public Schools • Stefanie Sanford, Bill and Melinda Gates Foundation • Laura Schwedes, KIPP: STAR College Prep Charter School • Daniel Willingham, University of Virginia





National Council on Teacher Quality

1420 New York Avenue, NW • Washington, DC 20005 Tel: 202-393-0020 Fax: 202-393-0095 Web: www.nctq.org

NCTQ is available to work with individual states to improve teacher policies. For more information, please contact:

> Sandi Jacobs Vice President sjacobs@nctq.org 202-393-0020