#### DOCUMENT RESUME

ED 393 463 IR 055 869

AUTHOR Kellerman, L. Suzanne, Comp.; Wilson, Rebecca,

Comp.

TITLE Digitizing Technologies for Preservation. SPEC Kit

214.

INSTITUTION Association of Research Libraries, Washington, D.C.

Office of Management Services.

REPORT NO ISSN-0160-3582

PUB DATE Mar 96 NOTE 179p.

AVAILABLE FROM Association of Research Libraries, Office of

Management Services, 21 Dupont Circle, N.W.,

Washington, DC 20036.

PUB TYPE Reports - Research/Technical (143)

EDRS PRICE MF01/PC08 Plus Postage.

DESCRIPTORS Archives; Information Storage; Information

Technology; \*Library Materials; Library Surveys;

\*Library Technical Processes; \*Preservation

IDENTIFIERS \*Association of Research Libraries; Digital Imagery;

\*Digital Technology; Digitizing

#### ABSTRACT

The Association of Research Libraries distributed a survey to its 119 member libraries to assess the use of state-of-the-art digital technologies as a preservation method. Libraries were asked to report detailed data on all projects designed specifically to: (1) enhance images of faded or brittle originals, (2) provide access to digital images while limiting handling of the originals, or (3) preserve electronic text files. Seventy-eight libraries (66%) responded. Twenty-nine respondents (37%) indicated that they are utilizing digital technologies in some way for preservation purposes. Libraries which currently are or were engaged in a digital preservation project are inclined to plan future projects. Ten (34%) of the reporting libraries are engaged in digitizing 19 archival collections, constituting a multitude of format types; books, photographs, and slides were the most frequently cited source materials being digitized. The majority of libraries specified having PC-based systems, with flatbed scanners being the major capture device. Adobe Photoshop was the most frequently cited image processing and editing enhancement software in use. The four most often cited storage devices chosen were hard drive (20), CD-ROM (11), magnetic tape (8), and optical disk (8). Indexing is most often performed by manual input as opposed to automatically by system software. Across all libraries, a total of 65.30 FTE personnel are engaged in digital preservation-related activities. At present, uniform standards and recommended guidelines do not exist for digitizing for preservation purposes, and the technology is too new to determine its longevity as a permanent storage medium. Examples of funding proposals, materials selection guidelines, job and project descriptions, bibliographic control, and project publicity are provided for selected libraries. (Contains a list of 46 selected readings.) (Author/AEF)




# S




SYSTEMS AND PROCEDURES EXCHANGE CENTER

Kit 214

Digitizing Technologies for Preservation March 1996





U.S. DEPARTMENT OF EDUCATION Crice of Educational Research and Improvement EDUCATIONAL RESOURCES INFORMATION CENTER (ERIC)

- CENTER (ERIC)

  This document has been reproduced as received from the person or organization originaling it
- Minor changes have been made to improve reproduction quality
- Points of view or opinions stated in this document do not necessarily represent official OERI position or policy

"PERMISSION TO REPRODUCE THIS MATERIAL HAS BEEN GRANTED BY

C.A. Mandel

TO THE EDUCATIONAL RESOURCES INFORMATION CENTER (ERIC)."

Mass 81.9

ASSOCIATION OF RESEARCH LIBRARIES



OFFICE OF MANAGEMENT SERVICES



SYSTEMS AND PROCEDURES EXCHANGE CENTER

# Flyer 214

# Digitizing Technologies for Preservation March 1996

INTRODUCTION

As a result of recent developments in information technology, the conversion of multiple-format materials into digital images is becoming increasingly widespread. Libraries are experimenting with digitization technology, a process which will impact how we organize, access, store, and ultimately preserve our collections.

In November 1995, ARL distributed a survey to its 119 member libraries to assess the use of state-of-the-art digital technologies as a preservation method. Libraries were asked to report detailed data on all projects designed specifically to: 1) enhance images of faded or brittle originals, 2) provide access to digital images while limiting handling of the originals, or 3) preserve electronic text files.

The intent of this survey was to identify and describe activities within those ARL libraries that had embarked on various projects; no attempt has been made to evaluate or assess them. While digital technologies are primarily being employed to increase access to materials, e.g., electronic reserves and texts, such use was not within the purview of this survey.

SURVEY RESULTS

Seventy-eight (66%) libraries responded. Twenty-nine respondents (37%) indicated that they are utilizing digital technologies in some way for preservation purposes, and collectively they reported 46 distinct projects which either have been terminated, or are currently underway or being planned.

Noteworthy among the findings is the tremendous variety of projects described, in terms of size, scope, and types of materials being digitized as well as hardware and software chosen for each project.

**Project(s) Status:** In terms of project category status, success appears to build upon success. Libraries which currently are or were engaged in a digital preservation project are inclined to plan future projects. For example, six libraries reported using digital technologies and are also planning future projects. Eight libraries are utilizing digital technologies, have terminated projects, and are planning future ones. Seven libraries reported

being currently engaged in a project(s), while six libraries indicated that they were still in the planning stages. Only two libraries reported that they had terminated projects, and gave no indication of future activity.

Of the 78 respondents, 49 (63%) are not using digital technologies for preservation. Of the remaining 29 libraries who are, combinations of project status include 22 active projects; 10 terminated or completed projects; and 20 new or additional projects in the planning stage. Over two-thirds (69%) of those 29 libraries indicated plans for future preservation digitizing activities. Several libraries not currently engaged in any digitizing efforts indicated a high probability of undertaking such a project in the near future.

Many of the reporting libraries began experimenting with digital technologies by implementing pilot projects as a means of gaining familiarity with the opportunities and advantages they offer. Of the 46 projects described, 27 (59%) began in this way. Funding of projects is divided evenly between external and internal sources, with nine projects funded by both sources. Most of the respondents indicated that they had purchased outright the hardware and software components required for their projects.

Materials Being Digitized: Of the 29 libraries providing survey data, ten (34%) are engaged in digitizing 19 archival collections, constituting a multitude of format types; the remaining were reformatting a single material type. Books, photographs, and slides were the most frequently cited source materials being digitized. Scrapbooks and maps or other flatwork were the next most popular categories. Three libraries had either used or planned to use digital technology to capture video and/or sound recordings, while one library described its efforts in a pilot project to preserve electronic text files.

Hardware and Software: While great variety was evident in choice of system hardware and software products, a few commonalities could be observed among system components and brand names being used. The majority of libraries specified having PC-based systems, with flatbed scanners being the capture device of choice

LIBRARIES

**OFFICE OF MANAGEMENT SERVICES** 



by far. Images are being captured equally in black and white, grayscale, and color. About one-fourth (26%) were utilizing Photo CD technology for 12 projects. Only five sites, representing six projects, expressed use of Optical Character Recognition (OCR) as a component of the image capturing process.

Five libraries reported using Xerox equipment and software systems, while Adobe Photoshop was the most frequently cited image processing and editing enhancement software in use. Of output devices described, eight libraries reported using various Hewlett-Packard products. To some extent, material types being digitized dictates the system components appropriate for any specific project.

The four most often cited storage devices chosen were hard drive (20), CD-ROM (11), magnetic tape (8), and optical disk (8). Only four sites reported using a mass storage management system as a means to control digitized images. Twenty-three sites, representing 70% of all projects reported, are creating backup copies of their stored images.

An obvious shortcoming of the technology is its inevitable obsolescence. In an effort to prepare for this eventuality, a few libraries have begun the process of migrating data to emergent technologies, while they continue to preserve originals by archivally-proven methods. Only four sites reported having implemented a ref reshing/migration program for their electronically-captured and stored images. Fifteen libraries (41% of projects) had created permanent archival copies of source documents, e.g., on microfilm or 35mm slide film, in addition to having digitized them.

Indexing & Bibliographic Control: Sites demonstrated greatest divergence in reporting how digitized images are indexed for access purposes. Indexing is most often performed by manual input as opposed to automatically by system software. In some cases, descriptors are assigned following local cataloging practice. However, some libraries reported using controlled vocabulary based on published thesauri, e.g., Thesaurus for Graphic Materials and the Art & Architecture Thesaurus.

Where indexing practices were described, the most frequently cited access points were: 1) books-author, title, year or date of publication, and keyword; 2) photographs-subject or keyword, title, date or year, names, photographer, and event or description; and 3) slides-subject or keyword, title, names, date or year, slogan or caption or inscription.

MARC cataloging records exist for materials in only 17 of the 46 projects, representing 37%. There is an indication in a Notes Field on the bibliographic record that digital copies of the material exists for even fewer projects, 13 (28%). Fewer still, only seven projects (15%)

have created a collection level bibliographic record for digitized materials.

Staffing and Production: Across all libraries, a total of 65.30 FTE personnel at all levels are engaged in digital preservation-related activities. Of this total, the majority are professional staff, 26.3 FTE (40.2%); support staff represented 21.85 FTE (33.5%); student assistants accounted for 16.65 FTE (25.5%). One library reported .50 FTE volunteer assistance (.8%).

Rates for digitizing source documents varied among libraries from 20 to 200 per hour, with an overall average of 94.5 items per hour. Of the 29 libraries responding, 20 (69%) reported having digitized fewer than 10,000 items, which might indicate that most libraries are in the nascent stages of using digital technology for preservation. Seven libraries had digitized over 10,000 items, two over 100,000, and one was at the 1 million mark. Collectively, over 1.7 million items have been digitized for preservation purposes.

#### **ISSUES & TRENDS**

At present, uniform standards and recommended guidelines do not exist for digitizing for preservation purposes, and the technology is too new to determine its longevity as a permanent storage medium. Because a wide variety of approaches characterize digitizing for preservation activities, it will be worth monitoring which trends, if any, emerge as most prominent. Of increasing importance will be the medium's potential to migrate cost effectively to newer technologies as they evolve. Another issue will be the library community's adherence to bibliographic standards which describe and provide access points to digitized collections. Evidence also points to a high likelihood of more libraries initiating future pilot projects, while those with digital project experience are likely to build upon previous work.

#### **CONCLUSION**

Libraries engaged in digitizing for preservation projects are on the frontier of discovery as they explore long-term possibilities for the future. While most individual projects are small and highly diverse in scope and purpose, in the aggregate they represent a steadily growing movement toward more creative approaches to using these technologies for preservation purposes. Their very diversity provides the foundation upon which future initiatives can build. The cumulative experience gained from these projects will inform future endeavors.

This Kit and Flyer were compiled by L. Suzanne Kellerman, Preservation Librarian, Penn State University, and Rebecca Wilson, Associate Director, Susquehanna University and were prepared as part of the OMS Collaborative Research/Writing Program.





SYSTEMS AND PROCEDURES EXCHANGE CENTER

# Digitizing Technologies for Preservation

A SPEC Kit compiled by

L. Suzanne Kellerman Pennsylvania State University

and

Rebecca Wilson Susquehanna University

March 1996

Editor....Laura A. Rounds, OMS Program Officer for Information Services Production Assistant....Marianne Seales, Program Assistant

SPEC Kits are published by the ASSOCIATION OF RESEARCH LIBRARIES

OFFICE OF MANAGEMENT SERVICES 21 Dupont Circle, NW Washington, DC 20036 (202) 296-8656 Fax (202) 872-0884

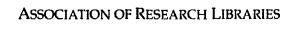
ISSN# 0160 3582

© Copyright 1996

The papers in this compilation are copyrighted by their authors. The authors have granted permission to reproduce and distribute copies of these works for nonprofit educational or library purposes, provided that copies are distributed at or below cost, and that the author, source, and copyright notice are included on each copy. This permission is in addition to rights of reproduction granted under Sections 107, 108, and other provisions of the U.S. Copyright Act.



The paper used in this publication meets the minimum requirements of American National Standard for Information Sciences—Performance of Paper for Printed Library Materials, ANSI Z39.48-199X.





# SYSTEMS AND PROCEDURES EXCHANGE CENTER: SUPPORTING EFFECTIVE LIBRARY MANAGEMENT FOR OVER TWENTY YEARS

Committed to assisting research and academic libraries in the continuous improvement of management systems, OMS has worked with its constituents since 1970 to seek the best practices for meeting the needs of users. The OMS Information Services Program maintains an active publications program best known for its Systems and Procedures Exchange Center (SPEC) Kits. Through the OMS Collaborative Research/Writing Program, librarians work with OMS staff in joint research and writing projects. Participants and staff work together in survey design, writing, and editing publications that provide valuable insights and management perspectives on emerging trends, issues, and concerns of the academic and research library community. Originally established as an information source for ARL member libraries, the SPEC program has grown to serve the needs of the library community world-wide.

#### WHAT ARE SPEC KITS AND FLYERS?

Published ten times per year, SPEC Kits and Flyers contain the most valuable, up-to-date information on the latest issues of concern to libraries and librarians today. SPEC Kits and Flyers are the result of a program of surveys on a variety of topics related to current practice and management of library programs in the ARL membership. The SPEC Flyer is a two-page summary of the status of a current area of interest. It comments on the present situation, reports on the results of an ARL membership survey, and forecasts future trends. The SPEC Kit contains the SPEC Flyer and the best representative supporting documentation from the survey in the form of policy statements, handbooks, manuals, cost studies, user studies, procedure statements, planning materials, and issue summaries. A valuable feature of each SPEC Kit is its selected reading list containing the most current literature available on the topic for further study.

# SUBSCRIBE TO SPEC KITS

Subscribers tell us that the information contained in SPEC Kits and Flyers is valuable to a variety of users, both inside and outside the library. The SPEC Flyer is an inexpensive current awareness tool for keeping up-to-date on important library management topics. The documentation found in SPEC Kits is a good point of departure for research and problem solving. SPEC Kits and Flyers lend immediate authority to proposals and aid in setting standards for designing programs or writing procedure statements. SPEC Kits function as an important reference tool for library administrators, staff, students, and professionals in allied disciplines who may not have access to this kind of information.

SPEC Kits and Flyers can be ordered directly from the ARL Office of Management Services or through your library vendor or subscription agent. For more information contact the ARL Publications Department at (202) 296-8656, or fax (202) 872-0884. Information on this and other OMS products and services can be found on the ARL Gopher <URL:gopher://arl.cni.org> and World Wide Web <URL:http://arl.cni.org>.





YSTEMS AND PROCEDURES EXCHANGE CENTER

# Kit 214

Digitizing Technologies for Preservation March 1996

# **Table of Contents**

Survey Results	
Survey Instrument with Data	3
Comments to Specific Survey Questions	13
Responding Institutions	19
Status of Institutions Using Digital Technologies for Preservation Purposes	20
Institutional Profile: Source Documents Being Digitized	21
Institutional Profile: Hardware and Imaging	22
Institutional Profile: System Hardware Components	23
Institutional Profile: System Software Programs	25
Institutional Profile: Storage and Management	27
Total FTE Staffing (All Levels) Engaged in Digitizing Projects	28
Project Synopses	29
Funding Proposals	
Johns Hopkins University, Lester S. Levy Collection of Sheet Music (excerpt)	49
Smithsonian Institution, Proposal: Scholarship Online	51
MATERIALS SELECTION GUIDELINES	
National Agriculture Library, Report on Selection Criteria and Guidelines	57
JOB DESCRIPTIONS	
Cornell University, Nonacademic Position Description: Scanning Technician	69
National Agriculture Library Information Systems Division, Associate Librarian Information Systems Division, Computer Specialist Information Systems Division, Library Technician	
Penn State University, Digital Scanning Technician	83

ASSOCIATION OF RESEARCH LIBRARIES







# PROJECT DESCRIPTIONS INCLUDING SYSTEM CONFIGURATIONS & SAMPLE PRINTOUTS OF DIGITIZED MATERIALS

University of Alabama, C.S.S. Alabama	87
Johns Hopkins University, Julliens Elephant Polka	93
Kent State University, Queen Marie of Romania, Photoalbum	95
National Agriculture Library, Text Digitizing at NAL	97
National Library of Canada, Electronic Publications Pilot Project	105
Penn State University Fact Sheet: Answers to Frequently Asked Questions (FAQs) Digital Preservation Project: Conversion Workstation University Libraries System Configuration Digital Scanning Operations: Guidelines and Parameter Settings University of Wisconsin, John Nolen's Madison: A Model City	
Yale University, Project Open Book	123
BIBLIOGRAPHIC CONTROL  University of British Columbia  Cornell University  University of Hawaii  National Agricultural Library	
National Library of Canada  Project Publicity	
Cornell University 19th Century Documents to be Digitized at Cornell and Michigan	153
Mellon Foundation Saves the Past, Protects the Future	150
National Library of Canada, National Library News	
Penn State University Digital Preservation Project Penn State University Pioneers Accessibility	16: 16:
SELECTED READINGS	





# SURVEY RESULTS



# (B)

#### ASSOCIATION OF RESEARCH LIBRARIES

# OFFICE OF MANAGEMENT SERVICES

TO:

SPEC Liaisons

Preservation Librarians

FROM:

Sue Kellerman, Preservation Librarian, Penn State University Rebecca Wilson, Assoc. Director, Susquehanna University Laura Rounds, OMS Program Officer for Information Services

DATE:

November 9, 1995

SUBJ:

Survey on the Use of Digitizing Technologies for Preservation in ARL Libraries

ARL is conducting a survey to gather information about the status of digitizing technologies being used for preservation purposes in ARL libraries. Survey data, together with supporting documentation, will be published in a SPEC Kit later this year and will assist in profiling the extent to which this technology is being used today. Digital technologies utilized <u>solely</u> to enhance access, e.g., Electronic Reserves, should <u>not</u> be reported in this survey.

Please complete the survey by December 22, 1995 and return it to the address listed at the bottom of the survey. Thank you.

In addition to returning the completed survey, please send any or all of the following documentation pertaining to your preservation digitizing activities at your library.

- Funding proposals for digitizing projects (including RFPs)
- Internal planning documents including mission statements, etc. of established committees, material selection guidelines, system configuration charts, staffing information, job descriptions, budgets, etc.
- Descriptions, summaries, reports, evaluations or publicity of projects or activities
- Samples of source documents which are digitized and printed results (i.e., input/output)
- Any other documents that may clarify or exemplify survey responses

#### NOTE:

- All collective responses in the first part of the survey represent the 46 individually described projects. In many cases, totals exceed 46 because more than one response could be selected.
- 2) Data presented in chart format represents responses given per institution for 29 institutions.



#### ASSOCIATION OF RESEARCH LIBRARIES



# OFFICE OF MANAGEMENT SERVICES

# SPEC SURVEY: DIGITIZING TECHNOLOGIES FOR PRESERVATION PURPOSES

Please complete the survey below describing digitizing technologies employed for preservation purposes in your library or library system.

- A. To gather as complete data as possible, please make as many copies of the survey as necessary (Questions 2-38 only) to separately describe each of your projects or digital preservation activities, whether past, present, or future.
- B. Pilot projects should be reported separately as well.
- C. Any subsequent phases of a single project should be considered as part of an ongoing effort and not treated as a separate project.

# Please refer to the Survey Comments Section and accompanying charts for further information and responses to questions.

1. Regarding the use of digital preservation technologies for preservation purposes in your library, which of the following statements describes your situation? Check all that apply.

Of 78 responses:

- (22%)\* 17+ Our library <u>currently utilizes</u> digital technologies for preservation purposes.
- (13%) 10 Our library has terminated or completed a digital technology preservation project(s) within the past three calendar years.
- (26%) 20 Our library is planning new or additional projects to utilize digital technologies for preservation purposes within the next three calendar years.
- (63%) 49 Our library is not using digital technologies for preservation purposes. (Please STOP and return the survey).
- Percentages total more than 100% because Libraries could check more than one category.
- + These numbers total more than the number of responses because more than one choice could be indicated.

Surveys Distributed:119Total Responses Returned:78 (66%)Institutions Reporting Projects:29 (37%)Number of Projects Described in Survey Responses:46

- I. BACKGROUND INFORMATION
- What is the name/title of your project/activity? See Project Synopses



3. Is this a pilot project? For example, a project designed to test the technology using a small representative sample of a collection or collections.

(59%) 27 YES (41%) 19 NO

4. Is this project part of a cooperative effort involving other libraries or agencies?

(33%) 15 YES (67%) 31 NO

If YES, please indicate institutions involved. See Project Synopses

5. For your digitizing for preservation project/activity, please provide the following information:

Scope:

Goals:

See Project Synopses

Begin/End Dates:

Funding Source:

Is funding source:

- 24 external
- 21 internal
- 10 unknown

[Of the 46 projects reported, 9 have both external and internal funding.]

- 6. Regarding your digitizing system **equipment/hardware**, which of the following statements describes your situation:
  - 25 purchased by the library and/or university
  - 3 leased from a computer center dealer or vendor
  - 4 shared with another department on campus
  - 2 made available by other means, please specify:
  - 8 digitizing services are contracted out. (Answer remaining survey as completely as possible.).
- 7. If digitizing services were contracted out, please provide vendor name(s): See Comments Section
- 8. Regarding your digitizing system software, which of the following statements describes your situation:
  - 24 purchased by the library and/or university
  - 4 leased from a computer center dealer or vendor
  - 5 shared with another department on campus
  - 2 made available by other means, please specify:
  - 8 digitizing services are contracted out.



9. If contracted out, please provide name(s) of your software vendor: See Comments Section

#### II. COLLECTIONS BEING DIGITIZED FOR PRESERVATION

10. Are you digitizing an archival collection, i.e., multiple formats or media?

B/W or Color

(41%) 19 YES (59%) 27 NO

Source Document
18 Books
4 Music scores

If YES, please indicate size of the archival collection being digitized. Choose either measurement to report collection size.

Size/Linear feet:

See Institutional Profile:

Number of pieces:

Source Documents Being Digitized (Chart)

**Number of Items** 

11. If NO, which types of **source documents** are being digitized? Note whether documents are primarily black/white or color. Check all that apply **and** give number of items if known. (**Source documents** refer to actual material type being scanned, e.g., original bound books or slides made from original works of art.)

5	Manuscripts				
6	Periodicals				
2	Blueprints				
4	Log books, diaries, led	gers	, etc.		
3	Newspapers	_			
7	Scrapbooks (clippings)				
6	Art work/objects (pain	tings	s, etc.)		
10	Maps & other (flat wo	rk)			
18	Photographs				
11	Slides				
4	Microforms				
2	Video				
2	Sound recordings				
8	Other, please specify:	1	Photo Album	1	Postcards
		1	<b>Electronic Formats</b>	1	Transparencies
		1	Government Reports	1	Glass-Plate Negatives

Political Cartoons

#### 111. EQUIPMENT: HARDWARE & SOFTWARE

- 12. What platform does your digitizing system reside/run on?
  - 28 PC-based (DOS or Windows)
  - 7 Mac-based
  - 9 UNIX
  - 0 Other, please specify:

See Also Institutional Profile:

3 Don't Know

Hardware and Imaging

5 N/A

(Chart)



2 Pamphlets

13. Please list your system hardware components. Indicate brand names and model numbers, if known:

CPU/amt. of RAM: Capture Device:

Storage Device: Display Device:

**See Institutional Profile:** 

**System Hardware Components** 

Output Device:

(Chart)

Number of imaging workstations:

14. Please indicate your system software programs being used.

**Function** 

Brand name of software used

(Chart)

Operating system: Image capture: Image processing:

Indexing: Searching/retrieval: See <u>Institutional Profile</u>: System Software Programs

Editing/Enhancement: Telecommunications:

Compression

Compression:

Other:

#### IV. IMAGING

- 15. What type of digitizing technology (capturing device) is being used?
  - 36 Flatbed scanner [with ADF 1]
  - 3 Sheetfed scanner
  - 8 Slide scanner
  - 1 Drum scanner
  - Hand-held scanner
     Digital camera
     See Also Institutional Profile:
     Hardware and Imaging
  - 0 Still-video camera

(Chart)

- 1 Video capture board
- 4 Other, please specify:
  - 2 Microfilm scanner
  - 1 Audio Capture
- 2 N/A
- 1 Unknown
- 16. Source documents are captured as: Check all that apply.
  - 25 Black & White
  - 20 Grayscale

See Also Institutional Profile:

22 Color

Hardware and Imaging

0 Other, please specify:

(Chart)

1 N/A



17. Are you using Photo CD imaging technology?

(26%) 12 YES (70%) 32 NO

(4%) 2 NO RESPONSE

18. For textual materials that are being digitized, are you using optical character recognition (OCR) technology?

(13%) 6 YES (55%) 25 NO (28%) 13 N/A (4%) 2 NO RESPONSE

- 19. Indicate file format in which digitized images are saved: Check all that apply.
  - 3 ASCII
  - 0 EPS (Encapsulated Postscript)
  - 18 TIFF (Standardized)
  - 4 TIFF (Proprietary)
  - 4 TIFF (Mac-based)
  - 10 GIF (Graphics Interchange Format)
  - 3 PICT
  - 0 RIFF
  - 0 PCX
  - 0 BMP (Windows Bitmap)
  - 0 CGM (Computer Graphics Metafile)
  - 0 WMF (Windows Metafile)
  - 7 Photo CD file (image pack)
  - 3 Don't know
  - 3 Other, please specify: .JPG; .MAP a Visual Table of Contents; PDF
- 20. Regarding input resolution, source documents are being digitized at which of the following pixels per inch (ppi) or pixel by pixel dimensions: Check all that apply. (ppi is sometimes referred to as dpi, dots per inch.)
  - 3 150 ppi
  - 3 200 ppi
  - 12 300 ppi
  - 5 400 ppi
  - 19 600 ppi
  - 3 1200 ppi
  - 0 2400 ppi
  - 1 Pixel Dimension, specify pixel x pixel:
  - 3 Don't know
  - 1 N/A
  - 3 Other, please specify: 75 ppi; Photo CD 5 resolutions; 24-Bit Color & 8-Bit Grayscale for full size; JPEP-sized; 48 Pixels high



- 21. What type of mass storage device is used?
  - 27 Hard drive
  - 8 Magnetic tape

See Also Institutional Profile:

16 CD-ROM

Storage and Management

12 Optical Disk (Rewritable)

(Chart)

- 1 WORM Optical Disk (Write-once-read-many)
- 2 Other, please specify: College Computing; Removable Hard Drive
- 22. Which compression method is used when storing images?
  - 12 Uncompressed (No compression is used)
  - 0 CCITT Group 3
  - 8 CCITT Group 4
  - 2 LZW (Lempel-Ziv-Welch)
  - 0 IRMM
  - 0 RLE (Run Length Encoding)
  - 0 Pack Bits
  - 14 JPEG
  - 14 Don't know
  - 1 Other, please specify: Photo CD proprietary compression
- 22a. If known, what is the approximate average file size of your digitized images? See Comments Section
- 23. Do you use a mass storage management system, i. e., a jukebox to manage your stored images?
  - (12%) 6 YES
  - (68%) 31 NO
  - (20%) 9 NO RESPONSE
- 24. Do you create back-up copies of your stored images?
  - (70%) 32 YES
  - (28%) 13 NO
  - (2%) 1 NO RESPONSE
- 25. Have you established a refreshing or migration program for your electronically stored images?
  - (9%) 4 YES
  - (85%) 39 NO
  - (6%) 3 NO RESPONSE

If YES, please describe your refreshing/migration program, giving frequency and method. **See Comments Section** 



25a. Have you created a permanent archival copy, i.e., microformat, of your digitized source documents?

(41%) 19 YES

(55%) 25 NO

(2%) 1 NO RESPONSE

(2%) 1 N/A

If YES, please indicate medium used.

**See Comments Section** 

- 26. Regarding the methods used for indexing digitized images:
  - 1 Undecided
  - 9 There is no indexing associated with our digital images (browse only)

Indexing is performed:

- 10 automatically by system software
- 28 by manual input

26a. If indexing is performed by manual input, what, if any, authority is used for assigning indexing descriptors, e.g., Thesaurus for Graphic Materials?

**See Comments Section** 

27. List the primary fields that are indexed, if any, e.g. author, title, keyword, etc. and other indexing techniques used.

See Comments Section

- 28. Describe methods available for patron access to your digitized images files. Check all that apply.
  - 23 Stand-alone access (single user; single workstation)
  - 14 Local network access (accessible via multiple workstations in library system)
  - 10 Campus LAN access
  - 2 OCLC
  - 2 RLIN
  - 1 WAIS (Wide Area Information Service)
  - 0 Internet: Gopher
  - 21 Internet: World Wide Web
  - 3 Other, please specify: CD-ROM

28a. If available on the Internet, please provide electronic addresses of your image files:

See Project Synopses

29. Do MARC records exist for source documents being digitized?

(37%) 17 YES

(50%) 23 NO

(11%) 5 PARTIALLY

(2%) 1 NO RESPONSE



10

30. For cataloged digitized materials, does the MARC record indicate that digital copies exist?

(28%) 13 YES

(26%) 12 NO

(22%) 10 N/A

(24%) 11 NO RESPONSE

30a. Does a collection-level bibliographic record exist for the digital preservation project?

(15%) 7 YES

(81%) 37 NO

(4%) 2 NO RESPONSE

31. How, if at all, have you publicized your digitizing for preservation project or activity? Please send samples where possible.

- 18 Have not publicized
- 9 Brochures, fact sheets, bookmarks, etc.
- 18 In-House Article(s)
- 8 Published article(s)
- 2 OPAC
- 1 Gopher
- 18 WWW
- 7 Other, please specify:
  - 3 Presentations at conferences
  - 2 Word of mouth
  - 1 Louisiana State University Press
  - 1 Listed on ConsDistList

32. Which methods of output are used? Check all that apply.

- 7 Images are not printed (no output)
- 20 Electronic display only (computer screen)
- 2 TV Monitor
- 1 Slides
- 1 Microforms
- 8 CDs/CD-ROMs
- 0 Videodiscs
- **39** Printers (Paper output):
  - 0 Video printer
  - 25 Laser printer 5 Color 22 B & W
  - Inkjet printer 4 Color 3 B & W
- 2 Dye sublimation printer
- 5 Other high-resolution output device, please specify: DocuTech
- 1 Other, please specify: Dot matrix printer



33. Do you provide print-on-demand services for your digitized images?

```
(37%) 17 YES
(59%) 27 NO
(4%) 2 NO RESPONSE
```

If YES, please indicate contact person responsible for print-on-demand services: See Project Synopses.

- 34. If digitized images are printed, indicate output resolution (dots per inch) used:
  - 9 No Response
  - 13 Not Applicable
  - 0 100 dpi
  - 9 300 dpi
  - 0 400 dpi
  - 16 600 dpi
  - 0 1200 dpi
  - 2 Other, please specify:
    - 170 600 dpi (varies per request) 200 dpi
- 35. How many staff are engaged in your digitizing projects/activities? Please report as FTEs. See Also Total FTE Staffing (Chart)

```
      (40.2%)
      26.30
      Professional Staff (FTE)

      (33.5%)
      21.85
      Support Staff (FTE)

      (25.5%)
      16.65
      Student Assistants (FTE)

      (0.8%)
      0.50
      Volunteer

      0
      Not Applicable (Project/activity is contracted out).

      65.30
      TOTAL FTEs (All Levels)
```

- 36. If known, what is the average rate (items or pages per hour) for digitizing your source documents? **See Comments Section**
- 37. To date, how many source documents have been digitized for this project?

Institutional responses:

- 7 0 100
- 6 101 500
- 4 501 1000
- 3 1001 5000
- 0 5001 10,000
- 7 Over 10,000; please specify number: See Comments Section
- 2 N/A



# COMMENTS TO SPECIFIC SURVEY QUESTIONS

# 7. If digitizing services were contracted out, please provide vendor name(s) for equipment/hardware:

- Luna Imaging, MicroColor International, Boston Photo Imaging, Stokes Imaging, Visual Information Inc., Preservation Resources. (Columbia)
- Northern Micrographics, Lacrosse, Wisconsin. (Cornell)
- Purdue University. (Indiana)
- Image Foundry, Baltimore, Md. (Johns Hopkins)
- In one of the projects, we plan to use Stokes Imaging. (Maryland)
- Southwest Micropublishing Inc., El Paso, Tx. (New Mexico)
- Project #1; Stokes Imaging; Project #2: Luna Imaging. (Northwestern)

# 9. If digitizing services were contracted out, please provide vendor name(s) for software:

- Luna Imaging, MicroColor International, Boston Photo Imaging, Stokes Imaging, Visual Information Inc., Preservation Resources. (Columbia)
- Xerox Corporation. (Cornell)
- Kodak Photo CD. (Indiana)
- Software purchased by contractor and written for this project by Alaras. (Johns Hopkins)
- Project #1: Stokes Imaging: Stokes designed software called "Visual Photologue" for the project. (Northwestern)

# 22a. If known, what is the approximate average file size of your digitized images:

### Average File Size:

- 2 N/A
- 2 Unknown
- 2 Varies Wildly
- 1 35 KB Compressed
- 1 50 KB Compressed
- 3 75 KB Compressed
- 1 30 50 KB Compressed



20

# Ranges:

1 100 - 150 KB 1 149 KB - 27 MB 1 700 KB - 1.5 MB 1 1 MB - 1.6 MB

## KB Sizes Reported:

# MB Sizes Reported:

1 60 KB 2 7 MB 1 85 KB 1 14 MB 2 214 KB 1 30 MB 2 350 KB 2 400 KB 1 800 KB

# 25. If you have established a refreshing/migration program, please briefly describe the method used:

- Transferred to disks, dated. Hard drive is backed up weekly. (Case Western Reserve)
- No, but a library committee has been charged with this assignment. We have migrated data several times. (Cornell)
- For DAT—... periodic review/refreshing is scheduled for once every 3 years and migration to new magnetic media (e.g. a new tape or disk) no less than once every 10 years. (Florida)
- Data regenerated and backed up weekly. DAT tapes exercised biannually. (Johns Hopkins)
- Normal internal systems migration activities address this. (NLC)

# 25a. Have you created a permanent archival copy, i.e., microformat of your digitized source documents? If yes, please indicate medium used:

- Printed and bound copy on acid-free paper. (Case Western Reserve)
- Original materials will be retained. (Chicago)
- Black and white high density preservation microfilm for black and white text; ilfachrome color microfiche for oversize color images; slides for smaller color and grayscale images. (Columbia)
- We have created paper facsimiles on permanent/durable paper—the copies pass the tape peel test as specified by NARA. For project #1 we are also creating Computer Output Microfilm (COM) from the digital files that we feel meets ANSI/AIIM/RLG standards for image quality and permanence. (Cornell)
- The source microfilm remains the "archival" product. We also are exploring "digital microfilm" (per Cornell) for future projects and the future of the digital "archive." (Florida)
- Photographic film. (Hawaii)



- Project #1: In most cases in this pilot project, an archival negative is created. (Illinois, Urbana-Champaign)
- We consider the Photo CD the archival copy, as it is probably more permanent than either the color slide intermediaries or the paper originals. (Indiana)
- Full size images stored on CD and DAT tape. (Johns Hopkins)
- Project #1 #2: CD-ROM; Project #3: Syquest cartridge, copy negatives, inner positive copy prints. (LSU)
- CD-ROM. (NAL)
- The documents are digital rather than digitized. Hard copy versions exist for some of the publications, and these are handled through the regular preservation program of the library. (NLC)
- Project #1: Photographic negatives. (Northwestern)
- Microfilm already exists. (Smithsonian)
- 35mm microfilm. (Yale)

# 26a. If indexing is performed by manual input, what, if any, authority is used for assigning indexing descriptors?

- System software dictates and limits indexing descriptors. (Case Western Reserve)
- Legislative indexing vocabulary. (Emory)
- LC Subject Headings. (Florida)
- Note tag is free text. Subject headings for base record are local LC-type headings. (Hawaii)
- Project #1: LC Thesaurus for Graphic Materials; Art and Architecture Thesaurus; Project #2: Indexing has not yet begun. Controlled vocabulary sources have not yet been determined. (Illinois, Urbana-Champaign)
- LC Thesaurus for Graphic Materials. (Johns Hopkins)
- Project #1 #2: IBM Book Manager; Project #3: Macromedia Director, ULead's Image Pals.
   (LSU)
- CAB Thesaurus. (NAL)
- Art and Architecture Thesaurus. (New Mexico)
- Project #1: Photographs were grouped into broad categories, e.g., landscape, portraits, etc. (Northwestern)
- Project #1 #2: No authority is used for either project. For project #1, curators provide basic indexing instructions for indexing at the folder level. (Penn State)

15



22

## 27. List the primary fields that are indexed.

The following is a listing of the <u>indexed fields</u> identified for the three most commonly digitized source documents: books, photographs, and slides. Primary fields indexed for other types of source documents varied widely depending on the material type and local indexing practices and are <u>not</u> reported out. (Number denotes number of <u>project</u> responses for each item.)

## Primary fields indexed for **BOOKS** included:

- 7 Author
- 7 Title
- 7 Year/Date of Publication
- 4 Keyword
- 3 Table of Contents
- 2 Index
- 2 List of Illustrations
- 1 Title Page
- 1 Bibliography
- 2 Page Level
- 2 Page Number
- 1 Report Number
- 1 Source
- Number of Volumes
- 1 Name
- 1 Subject
- 1 Publisher
- 1 Place of Publication
- 1 Volume Label
- 1 Subtitle
- 1 Edition
- 1 Number of Pages

# Primary fields indexed for **PHOTOGRAPHS** included:

- 8 Subject Keyword
- 5 Date/Year
- 5 Title
- 5 Names
- 4 Photographer
- 4 Event/Description
- 3 Location

- 2 Call Number
- 1 Subtitle
- 1 Inscription
- Record Number

#### Primary fields indexed for **SLIDES** included:

- 4 Subject Keyword
- 4 Title
- 2 Names
- 2 Date/Year
- 2 Slogan/Caption/Inscription

- 2 Description
- 2 Location
- 1 Record Number
- 1 Illustration Title
- 1 Photographer



- We also create document structure files for monographs that tag the relevant pages/images associated with self-referencing portions of a text, e.g., table of contents, title page, index, bibliography, etc. For the serial literature, we are anticipating lower level indexing, keying in the author and title information at the article level. (Cornell)
- Only select articles/titles are indexed; selection based upon written criteria. (Florida)
- Images have been grouped into categories based on labels in the album. Users can choose from these groups. Individual photos within each group are labeled as well. (Kent State)
- For journal articles, MARC indexing records are downloaded from AGRICOLA and linked to the page images. (NAL)
- Document titles, document subjects, and archive keywords are indexed, but images are not. (NLC)
- Indexing planned for the future. (Smithsonian)

# 31. How, if at all, have you publicized your digitizing for preservation project or activity?

- The project is under construction, so a publicity effort is planned for the future. A feature in <u>Library Horizons</u>, the University of Alabama Libraries' biennial newsletter, is forthcoming and there are plans for a Spring Beta-Phi-Mu-sponsored colloquium on the project. By early May, the projected completion date, there will be an effort towards additional publications and an announcement on relevant electronic mailing lists. (Alabama)
- Mellon Foundation and Sallam have released project descriptions including scope of University
  of Florida (sub-) project. Additional publicity is planned via Internet/URL/WWW, with
  announcements of the page and some of its information in brochures, fact sheets and published
  articles. (Florida)
- Project #1-#2: The projects involve teams of librarians, and teaching and research faculty with subject expertise. This involvement helps to stimulate more widespread interest in the projects. (Illinois, Urbana-Champaign)

# 36. If known, what is the average rate (items or pages per hour) for digitizing your source documents? (Number denotes number of <u>project</u> responses for each item.)

- 6 N/A
- 2 Unknown
- 2 Varies Wildly
- 1 No Response
- 1 Books OCRed: 5 per hour (this figure is <u>not</u> included in the overall average)



17 24

# Items per Hour:

1	20 per hr.	1	80 per hr.
1	25 per hr.	1	100 per hr.
2	40 per hr.	1	110 per hr.
1	50 per hr.	1	123 per hr.
1	60 per hr.	3	200 per hr.
1	75 per hr.		

Ranges from 20 items per hour to 200 items per hour with an average of 94.5 items per hour.

# 37. To date, how many source documents have been digitized for this project?

Over 10,000, please specify:

```
10,103 (Florida)
12,000 (Hawaii)
35,000 (NAL)
63,000 (MIT)
151,644 (Penn State)
430,000 (Yale)
1 million (Cornell)
```

- EPPP (Electronic Publication Pilot Project) does not involve digitization. However, as of October 25, 1995 the EPPP collection consisted of 25 titles with 21 additional titles in progress. As many of these are periodicals, collecting and storing each title can involve a significant number of individual issues and files. (NLC)
- A total of 151,644 digital images exist from all preservation scanning projects: PA Agricultural collection 120,424 images; SWOC (Steel Workers' Organizing Committee) collection 14,086; Brittle books 11,873 images; Out-of-Print books 5,261 images. (Penn State)



## RESPONDING INSTITUTIONS

University of Alabama University of Alberta Arizona State University Auburn University Boston University

University of British Columbia

**Brown University** 

University of California, Berkeley University of California, Irvine University of California, Riverside University of California, San Diego Case Western Reserve University Center for Research Libraries

University of Chicago
University of Colorado
Colorado State University
Columbia University
Cornell University
Dartmouth College
Emory University
University of Florida
Florida State University

Georgia Institute of Technology

University of Hawaii University of Houston

University of Illinois, Chicago

Univ. of Illinois, Urbana-Champaign

Indiana University
Iowa State University
Johns Hopkins University
Library of Congress
Linda Hall Library
Kent State University
University of Kentucky
Louisiana State University
McMaster University
University of Manitoba
University of Maryland
University of Massachusetts

Massachusetts Institute of Technology

University of Miami Michigan State University University of Minnesota University of Missouri National Agricultural Library National Library of Canada

University of New Mexico

New York University

North Carolina State University

Northwestern University
University of Notre Dame
Ohio State University
University of Oklahoma
Oklahoma State University
Pennsylvania State University
University of Pittsburgh
Princeton University
Purdue University

University of Rochester Rutgers University Smithsonian Institution

University of Southern California State University of New York, Albany State University of New York, Buffalo

Temple University
University of Tennessee
University of Texas
University of Toronto
Tulane University
University of Utah

Virginia Polytechnic Inst. & State Univ.

University of Washington University of Waterloo Wayne State University

University of Wisconsin, Madison

Yale University York University



19

# STATUS OF INSTITUTIONS USING DIGITAL TECHNOLOGIES FOR PRESERVATION PURPOSES (29 Institutions Reported 46 Projects)

Currently Utilizing (17)	Planning (20)	Terminated/Completed (1
1.	Alabama (1)*	
	British Columbia (1)	
3. Brown (1)	Brown (2)	
<u> </u>	Case Western	Case Western (1)
5.	Chicago (1)	
6. Columbia (1)		
7. Cornell (3)		
8. Dartmouth (1)		
9.	Emory (3)	
10 Florida (1)	Florida	
11.		Hawaii (1)
12. Illinois-Urbana (2)		
13.	Indiana	Indiana (1)
14. Johns-Hopkins (1)		
15. Kent State (1)	<u> </u>	
16. Louisiana State (2)	Louisiana State	Louisiana State (1)
17.	Maryland (7)	
18. MIT (1)	MIT	
19. National Agricultural Library (1)	National Agricultural Library	
20 National Library of Canada (1)	National Library of Canada	National Library Canada
21.		New Mexico (1)
22. Northwestern (1)	Northwestern	Northwestern (1)
23. Penn State (2)		
24.	Tennessee	Tennessee (1)
25. Toronto (1)	Toronto	
26.	Smithsonian (1)	
27. VPI-SU (1)	VPI-SU	
28.	Wisconsin	Wisconsin (1)
29. Yale (1)	Yale	Yale

<sup>\*</sup> Numbers in parentheses denote number of projects described in the survey by each institution for a particular category: currently utilizing; planning; or terminated/completed.



INSTITUTIO	Y Z	LP	ROF	=	ш	S	OUR	RCE	E D		CC	OCUMEN	T N	S	BE	Z	O	۵	IGITIZED
	Dig	(Ques. #10) ITIZING ARCHI COLLECTIONS	(Ques. #10) DIGITIZING ARCHIVAL COLLECTIONS	7 -				₹	(Ques. #11) TYPES OF SOURCE DOCUMENTS	S S	Wes.	#11)	วิว	WEN.	၂ တ				ОТНЕК
INSTITUTION	AES	TBBT / BSIS	PIECES	ON	BOOKS	MUSIC SCORES	MANUSCRIPTS/CORR	PERIODICALS  BLUEPRINTS	FOG BOOKS	NEWSPAPERS	2CEAPBOOKS	ARTWORKVOBJECTS	MAPS/FLATWORK	SHAARBOTOHA	STIDES	MICROFORMS	AIDEO	SD. RECORDINGS	
1. Alabama	×		100		×	-	×		×	.,,	×	×		×					Pamphiets
2. Brown (3)				×	×	×	×	×	×	×	×	×	×	×	×				
3. British Columbia	×		300,000						_	_				×	X				
4. Case Western				×	×	×		-			-		×						
5. Chicago				×	×			×											
6. Columbia				×				×					×		×	×			
7. Cornell (3)				×	×			×		$\Box$									
8. Dartmouth	×		60,000	Î			$\dashv$	$\dashv$		-				×					
9. Emory (3)	×		+005	×						×	×	×		×	×	×	×	×	Political Cartoons
10. Florida				×									_			×			
11. Hawaii	×		12,000				_			-	_	$\dashv$	_	×	×				
12. Illinois (2)				×				×	-	_	-	×	×	×	×				Transparencies
13. Indiana				×				_	$\dashv$	-	-	4	_		×				
14. Johns Hopkins				×	_	×			$\dashv$	_					_				
15. Kent State				×					$\dashv$	-	$\dashv$	-	_						Photo Album
16. Louisiana State (3)	×	3400			×		1	-	-	$\dashv$	4	×	$\dashv$	×	×				Glass Plate Negatives
17. Maryland (7)	×		29,000		×		$\neg$		-	$\dashv$	-	-	×	×	×			×	Pamphlets, Postcards
18. MIT				×	×						$\dashv$	_	_	_					
19. National Agricul. Library				×	×			×	-	-	$\dashv$	$\dashv$	_	_	_	×			Government Reports
20. National Library Canada				×					-		-		_	_		_			Electronic Formats
21. New Mexico				×					$\dashv$	$\dashv$	-	$\dashv$	_	×	$\dashv$				
22. Northwestern (2)				×							$\dashv$		×	×		! —-;			
23. Penn State (2)	×		330,000	×	×		×		- 1	×		×		×	_				
24. Smithsonian				×	×						-	_	-		_				
25. Tennessee	×	27 c. ft			×	×	×				×	×		×	-				
26. Toronto				×	×		1	$\dashv$		$\dashv$		_	-	_	_				
27. Wisconsin				×	×		1	-	_	-	-	-	<u>i</u>	_	_	_			
28. VPI & SU	×						×	1	×	×		×	×	×	×	_	×		
29. Yale	$\Box$			×	×		$\neg$	$\neg$	$\dashv$	$\dashv$	$\dashv$	$\dashv$	4	4	_				
Totals	위			2	\$	4	9	•	7	4		,	9	=	위	<b>▼</b>	7	7	



nz-		_ _	z ) -	7	Ľ		ניי	=	コピス	<b>( B )</b>	T T	Z	- 2 2	E	Z 5	2				
				Ŧ	ARDWA	VARE				П					IMAGI	GING				
		(Ques	(Ques. #12) HARDWARE PLATFORM			S P	(Ques. #15) TURE DEV	(Ques. #15) CAPTURE DEVICE	띩		CAPT	(Ques. #16) CAPTURED AS	AS AS	OH OHC	(Ques. #17) PHOTO CD		20	(Ques. #18) OCR TECH	#18) ECH	
INSTITUTION	Od	DAM	XINO	A/N	GB8TAJ3	SHEETFED	SCIDE	DIGITAL CAMERA	SAUTAAO OBDIV	ЯЗНТО	BLK & WHITE	GRAYSCALE	COLOR	SBA	ON	NO RESPONSE	AES	ON	A/N	NO RESPONSE
. Alabama	×		<u>.</u>		×						×		×		×	Н	×			
2. Brown (3)		×	×		×		×				-		×	×			×	×		
3. British Columbia	×				×						<del> </del>	×	×	-	×	-			×	
4. Case Western	×	1			×						×	×		-	×			×	i —	
5. Chicago	×				×				_		×	×			×			×		
6. Columbia				×	×	_	×	×		×	×	×	×	×				×		
. Cornell (3)	×		×	,	×	;		-: •     			×	-						×		ļ
8. Dartmouth	!	×			×				-			×			×			×		
9. Emory (3)				×	×		×				×	×	×	×					×	
10. Florida	×									×		×	1		×			×		
11. Hawaii	×				×		×				×	×	×		×				×	
12. Illinois (2)	×	; !	×	-1	×		×	×			×	×	×	×				_	×	
13. Indiana		;	 	×			;						×	×				×		
14. Johns Hopkins	; !	×	i I				- 1	×			-	×	×		×				×	ļ
15. Kent State	×			:	×	Ī					+		×		×				×	1
16. Louisiana State (3)	×				×	Ī					×	×	×		×		×		×	
17. Maryland (7)	× <sup>1</sup>	•	!	-	×				]	×	×	×	×	×				×		
18. MIT		×		-	×	×	i				×	×			×			×		
19. National Agricul. Library	×		•	!	×	×	×	×			×	×	×		×		×			
20. National Library Canada	:	!	× :	- !		Ī	!	1	1			i	1		×				×	
21. New Mexico	<u></u>	;	; !	×			1	1		×			   		×				×	
22. Northwestern (2)		. :		×				! ! 1				- 1	!			×				×
23. Penn State (2)	×				×		•		•	!	×				×		_	×		
24. Smithsonian	×		×		×					i		×	×	i	 ×			×	1	[
25. Tennessee	×				×			· ·	!		×	×	-		×			×		
26. Toronto	×	: • •	! ;		×						×	×			×			×		
27. Wisconsin		× :			×	;		×	; 	- +	i	×	×	- <del></del>	×		×		, :	
28. VPI & SU 29. Yale	×	<b>×</b> ,	<b>×</b> .	:	צ	<b>K</b>	× :	κ .	×	×	×	۲ <u></u>	<b>«</b>	<	×			×	<b>«</b>	
•	100	4	•	4	3	۳	-	•	•		÷	ę	4	•	2	ŀ		1	1	ľ



	LINSTI	INSTITUTIONAL PR	OFILE: SYS	PROFILE: SYSTEM HARDWARE COMPONENTS (Ques. #13)	ARECOMPO	NENTS (Ques. #	13)
	INSTITUTION	CPU & AMOUNT OF RAM	CAPTURE DEVICE	STORAGE DEVICE	DISPLAY DEVICE	OUTPUT DEVICE	NUMBER OF WORKSTATIONS
<u></u>	Alabama	16 MB RAM	HP ScanJet	20 MB hard drive	Super VGA	HP DeskJet 660C	1
7	Brown (3)						
က်_	British Columbia	IBM 486/66 8 MB RAM	HP ScanJet	UNIX mainframe	PC's	PC's	-
4	4. Case Western Reserve	16 MB RAM	Xerox (XDOD) Document Capture Machine 620	Magneto optical disks	Cornerstone Accel	HP LaserJet	-
ις.	Chicago	64 MB RAM w/ 1GB Hard Drvie	bitonal & grayscale flatbed scanner		21" monitor	laser printer	-
ဖ	Columbia						
7.	7. Cornell (3)	486/33 & 486/66 w/ 16 MB RAM	додх	Epoch Juke Box, RAID	19" b/w Cornerstone Monitor	DocuTech	2
ωi	Dartmouth	40	LaCie Silverscanner	campus computing	any computer connected to Online Library	monitor	-
တ်	9. Emory (3)						
5.	10. Florida	486/66, 8 MB RAM & Virtual Memory	Digital CPU and Minolta MI3MS 3000	Digital CPU w/ Novell 3.11 Network	Digital CPU w/ 15" monitor	Digital CPU w/ 15" monitor	1.
<u> </u>	11. Hawaii	8 MB RAM	2 Umax scanners 1 Microtek scanner	Microdesign SCSI Express 6.5 GB WORM jukebox	14" VGA color monitor	ACER laser jet printer (600dpi)	*
12	12. Illinois (2)	SunSparc	camera	CD, RAID	21" monitor, NEC multisync	HP DeskJet, HP Color LaserJet	-
13	13. Indiana						
4	14. Johns Hopkins		Kanlmage system to Power Mac	DAT tape to CD and UNIX online database	Silicon Graphics IrisIndigo		1
<u> </u>	15. Kent State	Gateway 2000 PS 90, 8 MB RAM	HP ScanJet IIcx	Network drives (LAN), hard drive, UNIX mainframe	Gateway 2000 Vivitron 1776 monitor	HP DeskJet, 560C Color InkJet printer	1
Ш			33S.	*SEE COMMENTS SECTION			







# BEST COPY AVAILABLE

1	INSTITUT	INSTITUTIONAL PROF	FILE: SYSTE	SYSTEM HARDWARE		COMPONENTS. (Ques. #13)	page 2
-	INSTITUTION	CPU & AMOUNT OF RAM	CAPTURE DEVICE	STORAGE DEVICE	DISPLAY DEVICE	OUTPUT DEVICE	NUMBER OF WORKSTATIONS
<u>6</u>	16. Louisiana State (3)	16 MB RAM	Kurzweil Scanner Microtek Scanner	Optical disk, hard drive (removable)	17" VGA monitor	HP laser printer	2
.∠	17. Maryland (7)						
<u>∞</u> .	MIT	Quadra 840 AV 64 MB RAM	Fujitsu 3096G w/ ADF	Seagate 4 GB Drives and DAT	20" Nanao Flexscan	HP 4SI MX	-
တ်	19. National Agricul. Library	Gateway 2000 80486/66, 1 GB & 16 MB RAM	Ricoh IS410, Fujitsu 3096G, and HP ScanJet 4c scanners, digital camera	Panasonic 5%" multi- function optical drives	17" Gateway SVGA	CD-R system, HP LaserJet IV, HP DeskJet 1600C	м
Ö.	20. National Library Canada	DEC Alpha 2100, 512 MB RAM		hard disk			
٠	21. New Mexico						
12	22. Northwestern (2)						
က	23. Penn State (2)	486/33 16 MB RAM	Xerox WG-40 (XDOD)	Magneto optical disks	19" Cornerstone dual page monitor	Xerox 4030 laser printer, DocuTech	-
4	24. Smithsonian						
ξĊ.	25. Tennessee		dodx				1
ω	26. Toronto	16 MB RAM					2
7.	27. Wisconsin	Power Mac 8100/100, 50 MB RAM	HP ScanJet scanner, Kodak DCS 420 digital camera		Apple Multiple Scan 20 display	CD writer	-
. <u>φ</u>	28. VPI & SU						
တ္ထဲ	29. Yale	486, 16 MB RAM	Mekel 400 XL	Jukubox - 51/4" Magneto optical disks	19" Grayscale Cornerstone	HP LaserJet III, Docutech	ဧ
			BBS.	SEE COMMENTS SECTION			



	INSTITUTIONAL F		ROFILE: SYSTEM SOFTWARE PROGRAMS (Ques. #14)	OGRAMS (Ques. #14	4)
INSTITUTION	IMAGE CAPTURE	IMAGE PROCESSING	INDEXING	SEARCHING / RETRIEVAL	EDITING ENHANEMENT
1. Alabama	Photostyler	Graphics Workshop	None	Netscape	Photostyler
2. Brown (3)					
3. British Columbia	DeskScan II	Paint Shop Pro, Corel Photo Print, LVeiw Pro	In-House system	in-house system	ì
4. Case Western Reserve	XDOD - Tool to scan images	dodx	XDOD Document Manager	XDOD - query function	dodx
5. Chicago					
6. Columbia					
7. Comeil (3)	dodx	gogx	dodx	Dienst / WEb interface / Netscape	додх
8. Dartmouth	LaCie Silverscanner	Adobe Photoshop 3.0	4th Dimension by Acius	any computer connected to Online Library	Adobe Photoshop 3.0
9. Emory (3)		Adobe Photoshop & Shoebox			
10. Florida	Minolta Mi3MS 3000	Abobe Photoshop 3.0	Visual FoxPro	Visual FoxPro	Minotla MI3MS 3000 and Adobe Photoshop, OCR and wordprocessing
11. Hawaii	Picture Publisher & Aldus Photo Syler	Picture Publisher	Standard online catalog indexing	CARL Library System	
12. Illinois (2)		Adobe Photoshop	Microsoft Access, InMagic	Visual Basic locally- developed	Adobe Photoshop
13. Indiana					
14. Johns Hopkins		Adobe Photoshop	WAiS		
15. Kent State	Aldus Photostyler 2.0	Aklus Photostyler and Adobe Photoshop 3.0			Aidus Photostyler and Adobe Photoshop







# **SEST COPY AVAILABLE**

## Text - WordPerfect, Images **EDITING ENHANEMENT** Adobe Photoshop 3.0 XDOD and ScanFLX Adobe Photoshop doax godx QOQX NSTITUTIONAL PROFILE: SYSTEM SOFTWARE PROGRAMS (Ques. #14). page 2 SEARCHING / RETRIEVAL Adobe PDF for Workgroups WordPerfect, Image Pals Web Browser based WPL 3.0 Aipha 4 doax DODX aoax dodx Adobe PDF for Workgroups Auto-generated image map AE, Windows Personal Librarian (WPL) 3.0 INDEXING XDOD aoax WAIS XDOD X XDOD, Amitech Turboscan, Kurzweil, Adobe Photoshop IMAGE PROCESSING Custom Unix programs Adobe Photoshop 3.0 XDOD and ScanFLX IPT Scan Optimizer (written at MIT) додх додх ĄE Kodak acquire module plug-in Kurzweil scanner, Microtek Application Extender (AE) IMAGE CAPTURE Optix 1.0 scanner XDOD XDOD ДОДХ aoax XIN 20. National Library Canada 21. New Mexico 19. National Agricul. Library 6. Louisiana State (3) 22. Northwestern (2) 23. Penn State (2) INSTITUTION 17. Maryland (7) Smithsonian Tennessee 27. Wisconsin 28. VPI & SU Toronto 29. Yale 18. MIT . . 9

က တ

*	
Ų	Ą
	-

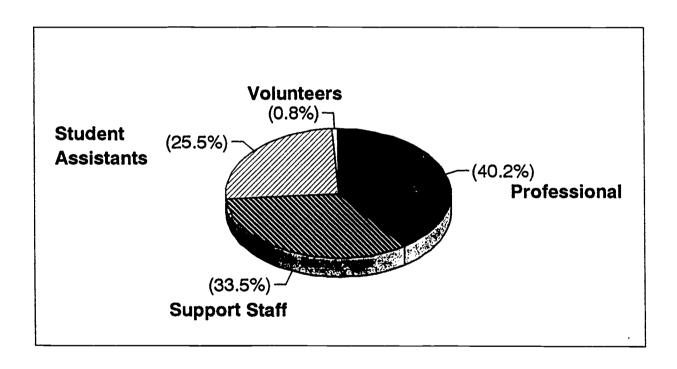
		2																	
		STO	(Ques. #21) STORAGE DEVICE	#21) DEVI(	烘	<del>-</del>	Ow STC	(Ques. #23) STORAGE MGMT SYSTEM	3) TEM	[3 5 ₹	(Ques. #24) CREATE BACKUPS	€ o	REF.	(Ques. #25) REFRESHING MIGRATION	S) NG	AR.	(Ques. #25a) PERMANENT ARCHIVAL COPY	#25a NNEN	_ <u>}</u>
INSTITUTION	HARD DRIVE	MAGNETIC TAPE	CD-ROM	OPTICAL DISK	MOKW DISK	яэнто	AES	ON	NO RESPONSE	YES	ON	NO RESPONSE	YES	ON	NO RESPONSE	YES	ON	∀7N	NO RESPONSE
Alabama	×	<del> </del>	†	†	<del> -</del> -			×		×				×			×		L
Brown (3)	×	i						×		×	!			×			×		
British Columbia	×							×			×			×			×		
Case Western	×		• • · · · · · · · · · · · · · · · · · ·	×	:		×			×	i		×			×			
			×			_		:	×	×				×			×		
Columbia	×							×			×			×		×			
7. Cornell (3)	×	 	×	×			×			×				×		×			
Dartmouth						×		×		×				×			×		
Emory (3)	×		×	-				×		×				×			×		
10. Florida	×	×	×					×		×			×			×			
11. Hawaii		: -×	بد ـ د:		×	i	×		I	×			:	×	:	×			
12. Illinois (2)	×	!	×		<del> </del>			×	Ì	×		į		×		×	×		
13. Indiana	:	į	×	<del>-</del> ;		į	<del>-</del>	×	ļ	×				×		×			
14. Johns Hopkins	×	×	×	<u>-</u> !	-!	;	·- · <del></del>	×		×		:	×			×;		į	
15. Kent State	×	×	· ·		<del> </del>			× :	:	×	_	!		×			×		
16. Louisiana State (3)	×		×	×		×		×		×				×		×			
17. Maryland (7)		•	· •		:	:	•	-	×		×			×			×		
18. MIT	×	×						×			×				×		×		
19. National Agricul. Library			×	×				×	i	×				×		×			
20. National Library Canada	×		•	·• ·• ·•				×	į	×				×				×	
21. New Mexico			×						×	×		,	×	!		×			
22. Northwestern (2)	×							×		×		×		×	×	×			×
23. Penn State (2)	×		•	×	r ·			×			×			×		! 	×	: :	
24. Smithsonian	×	×						×		×				×			×		
25. Tennessee				×	-		<del>-</del>	×		×				×			×		
		••		×		. :	,	×			×			×			×		: 
	×:	×	×	;		3		×	;	×				×		×		:	!
28. VPI & SU	××	×		>	- •	:	×	×		×;×				>	×	×;×		:	
ŀ		١	•	٠			٠							<	_	٠			







# TOTAL FTE STAFFING (ALL LEVELS) ENGAGED IN DIGITIZING PROJECTS







# PROJECT SYNOPSES

Institution Name: UNIVERSITY OF ALABAMA

Contact: P. Toby Graham, Ph.D. Student, School of Library and Information Studies

William Stanley Hoole Special Collections Library Thone: (205) 348-0500; E-mail: pgraham3@ualvm.ua.edu

Project Title: C.S.S. Alabama Digital Collection

Project Scope: (Pilot project) All C.S.S. Alabama archival materials, 100 pieces, of

correspondence, log books, photographs, pamphlets, newspaper articles, b/w and color prints, construction plans, books and paintings that are free of copyright

restrictions.

To explore the possibilities of the World Wide Web as an access medium for textual **Project Goals:** 

and graphical library resources; to create an educational resource attractive and relevant to wide ranges of ages and educational levels; to create an awareness of the scope and nature of resources available at the W.S. Hoole Special Collections

Library and libraries of its type.

Begin/End Dates: August 1995-May 1996

Funding Source: Alabama Power (external)

Print-On-Demand

Services:

No

Internet Address: Not available

Institution Name: BROWN UNIVERSITY

Contact: Eric C. Shoaf, Head, Preservation Department, John Hay and Art Slide Library

Phone: (401) 863-7354; Fax: (401) 863-1272; E-mail: eric.shoaf@brown.edu

(1) Lovecraft Project; (2) Digital Images from the Art Slide Library; (3) Military **Project Titles:** 

Collection

Project Goals/

Scope:

(Pilot projects 1-3) To provide information about the Military Collection and Lovecraft Collection; Images from the Art Slide Library— to provide review materials for an Art History course. Source documents identified for the three projects include: books; music scores; manuscripts; periodicals; log books, diaries, ledgers, etc.; newspapers; scrapbooks; art work/objects, etc.; maps and other flat

work; photographs, and slides.

Begin/End Dates: (2) September-December 1995 (Art Slide Project); (1,3) not yet running.

Funding Source: External and internal funding

Print-On-Demand

Services:

No

Internet Address: Unknown



Institution Name: UNIVERSITY OF BRITISH COLUMBIA

Contact: Suzanne Dodson, Manager, Facilities & Preservation

Phone: (604) 822-3858; Fax: (604) 822-3893; E-mail: sdodson@unixg.ubc.ca

Project Title: University of British Columbia Historical Photograph Imaging Project

Project Scope: (Pilot project) To digitize c. 300,000 images from photographs and negatives.

Project Goals: To digitize these and mount them on our web site.

Begin/End Dates: September 1995-

Funding Source: C.A.A. (external) and internal funding

Print-On-Demand

Services: Yes, contact: Chris Hives, University Archivist

Internet Address: http://library.ubc.ca

Institution Name: CASE WESTERN RESERVE UNIVERSITY

Contact: Sharlane Gubkin, Head, Preservation Department, University Library

Phone: (216) 368-3465; Fax: (216) 368-3669; E-mail: sxg7@po.cwru.edu

Project Title: No formal name

Project Scope: (Pilot project) To scan high-quality images of all pages of brittle library books and

pamphlets of 100 pages or less, coming to the (Preservation) Department from Circulation or Special Collections, and which were previously photocopied

in-house.

Project Goals: To provide access to scholarly material (books, music scores, maps and other flat

work) too fragile to be loaned, and also to provide the library with one archival circulating paper replacement copy that can be printed-on-demand if lost, damaged, or stolen. To eventually connect the system to the network and the WWW for global access of reproductions of brittle materials published early enough to not infringe on the copyright requirement, and to therefore aid in a small

way to the worldwide preservation effort.

Begin/End Dates: December 1993-November 1994

Funding Source: Internal

Print-On-Demand

Services: Yes, contact: Sharlane Gubkin, Head, Preservation Department

Internet Address: Unknown



Institution Name: UNIVERSITY OF CHICAGO

Contact: Sherry Byrne, Preservation Librarian, University of Chicago Library

Phone: (312) 702-9313; Fax: (312) 702-6623; E-mail: sbyr@midway.uchicago.edu

**Project Title:** Preservation of Materials on the Ancient Near East and Mediterranean World

Project Scope: (Pilot project) The Library proposes to digitize 100 volumes of published research

> materials on the history, art, and archaeology of the ancient Near East and the ancient Mediterranean world. Digitization will focus primarily on works such as archaeological reports of excavation sites and catalogs of collections of antiquities published between 1880 and 1940 that are heavily illustrated with line art and halftone images. Selection for the project will target brittle volumes with halftone

illustrations of ancient art and artifacts.

To capture 100 deteriorated volumes (books and periodicals) in digital form **Project Goals:** 

> (approximately 30,000 images); investigate problems of combining text images and halftone illustrations; provide enhanced access to digital images on the Internet.

Begin/End Dates: July 1, 1995-June 30, 1998

**Funding Source:** National Endowment for the Humanities and internal cost share contribution

Services:

Print-On-Demand

Internet Address: No information available

Unknown

Institution Name: COLUMBIA UNIVERSITY

Contact: Janet Gertz, Director for Preservation, University Libraries

Phone: (212) 854-5757; Fax: (212) 222-0331; E-mail: gertz@columbia.edu

Project Title: Oversize Color Images Project

Project Scope: (Pilot project) Investigate ways of digitizing oversize color illustrations of books

(especially maps) and then provide online access to digital versions of the entire

volumes with text in black and white and illustrations in color.

**Project Goals:** To create a mechanism for preserving (on film) and making accessible (online)

volumes which could not be satisfactorily preserved and accessed using traditional

methods due to the presence of color and oversize illustrations.

Begin/End Dates: June 1994-December 1995

Funding Source: Commission for Preservation and Access and internal

Print-On-Demand

Services: No

Internet Address: http://www.cc.columbia.edu/imaging/html/largemaps/oversized.html

33



Institution Name: CORNELL UNIVERSITY

Contact: Anne R. Kenney, Associate Director, Department of Preservation and Conservation

Phone: (607) 255-6875; Fax: (607) 255-7493; E-mail: ark3@cornell.edu

Project Titles: (1) Digital to Microfilm Conversion: A Demonstration Project; (2) Making of

America Project; (3) CORE Historical Literature of Agriculture Project

Project Scope: (1) Agricultural literature; (2) 19th century U.S. serials and monographs—

cooperative project with the Univ. of Michigan; (3) Core agricultural literature

Project Goals: (1) To scan 450,000 pages and create Computer Output Microfilm that meets

preservation standards; (2) to scan 1.5 million pages and create a distributed digital library accessible via the Web; (3) to scan 300,000 pages and produce paper facsimiles.

Begin/End Dates: (1) April 1994–September 1996; (2) January 1995–December 1996;

(3) April 1, 1995-March 30, 1996

Funding Source: (1) National Endowment for the Humanities; (2) Mellon Foundation;

(3) N.Y. Department of Education, Title II-C

Print-On-Demand

Services: Yes, contact: Anne R. Kenney, Associate Director, Department of Preservation.

For Mann Library materials contact: Marjorie Proctor, Manager, Preservation and Conservation. Negotiations with other campus units to supply services underway.

Internet Address: http://library.cit.comell.edu

**NOTE:** See published reports for information on Cornell's earlier projects, which resulted in the scanning and production of paper facsimiles for New York State Local History Sources (600 volumes), classic mathematics texts (700 volumes), and a variety of other topics.

Institution Name: DARTMOUTH COLLEGE

Contact: Barbara Sagraves, Preservation Services Librarian, Baker Library, Preserv Svcs Dept

Phone: (603) 646-2458; Fax: (603) 646-3702; E-mail: barbara.sagraves@dartmouth.edu

Project Title: "College Life A-Z" for the Photographic Records Catalog Online Library of the

Dartmouth College Library Special Collections (subset of records)

Project Scope: (Pilot project) To scan 4"x5" B/W contact prints (60,000 items)

Project Goals: To provide scanned images for each record "College Life A-Z"

Begin/End Dates: 1992-

Funding Source: Annual budget (internal)

Print-On-Demand

Services: N

No

Internet Address: http://www.dartmouth.edu



Institution Name: EMORY UNIVERSITY

Contact: Marcia A. Watt, Preservation Officer, Woodruff Library, Preservation Office

Phone: (404) 727-0306; Fax: (404) 727-0053; E-mail: libmaw@emuvm1.cc.emory.edu

Project Titles: (1) No formal name-University Archives; (2) Senator Nunn Archives Image Access

Project; (3) No formal name-Charles Palmer Collection

Project Scope: (Pilot project) (1) To digitize sample photographs (initially 100-200 images) from the

University Archives; (2) To digitize 500+ pieces consisting of newspapers, scrapbooks (clippings), artwork, photographs, slides, microforms, video, sound recordings, and political cartoons from the Senator Sam Nunn archival collection; (3) (Pilot project) To

digitize 100-200 photographs from the Charles Palmer Collection of Urban

Renovation.

Project Goals: To eventually digitize the most heavily used items or the entire collection.

Begin/End Dates: (1) January 1996–June 1996 (Pilot), begin fuller project Fall 1996; (2) January–June

1996; (3) January 1996–June 1996 (Pilot), begin fuller project Fall 1996

Funding Source: (1) Internal; (2) Unknown; (3) Internal

Print-On-Demand

Services: (1-3) Not at this time

Internet Address: (1-3) Not yet available

Institution Name: UNIVERSITY OF FLORIDA

Contact: Erich J. Kesse, Chair, Preservation Department, George A. Smathers Libraries.

Phone: (904) 392-6962; Fax: (904) 392-7251; E-mail: erikess@nervm.nerdc.ufl.edu

Project Title: Caribbean Newspaper Microfilm Imaging Project

Project Scope: (Pilot and cooperative project with Duke University and the University of

Texas-Austin to make Latin American resources available). A newspaper microfilm conversion project-converting two Caribbean newspaper titles, LE NOUVELLISTE (Haiti)

and DIARO DE LA MARINA (Cuba), representing 250,000 microfilm frames.

Project Goals: To provide digital access with appropriate trilingual indexing to Caribbean

newspapers; implement workflow and procedural guidelines established by Yale University for microfilm scanning and define changes related to hardware and software differences; define newspaper indexing structure and practice alternate to

that defined by the Virginia State Library using SGML.

Begin/End Dates: August 1994–January 1997

Funding Source: Andrew Mellon Foundation with limited internal funding for personnel resources

associated with project management

Print-On-Demand

Services:

No

Internet Address: Not yet available

Institution Name: UNIVERSITY OF HAWAII

Contact: Jean Ehrhorn, Associate University Librarian, University of Hawaii Library.

Phone: (808) 956-2472; Fax: (808) 956-5968; E-mail: ehrhorn@hawaii.edu

Project Title: Trust Territory of the Pacific Islands Archives Photo-Digitization Project

Project Scope: (Pilot project) To digitize approximately 12,000 photographs and slides from the

TTPI Archives.

Project Goals: To preserve photographs in digital form and provide online access to patrons.

Begin/End Dates: October 1991–December 1993

Funding Source: Department of Education, Title II-C grant

Print-On-Demand

Services: Yes, contact: Karen Peacock, Pacific Curator. If duplicate photograph is requested,

contact Tom Brown, Photographer, in the Preservation Department. Fees are charged.

Internet Address: Not available

Institution Name: UNIVERSITY OF ILLINOIS-URBANA CHAMPAIGN

Contact: Beth Sandore, Coordinator for Imaging Projects, Main Library

Phone: (217) 333-2592; Fax: (217) 333-2214; E-mail: sandore@uiuc.edu

Project Titles: (1-2) UIUC/Follett Academic Imaging Project

Project Scope: (1) Selection of approximately 100 images from each of the two collections: Motley

Collection of Theater and Costume Design; Illinois Historical Maps (Pilot project). Material types include: 35mm slides made from original works of art and small maps; 4"x5" color transparencies made from maps; maps (up to 11"x17"—color and B/W); theater and costume designs, primarily color and some B/W pencil drawings; (2) Selection of approximately 1500 images from various collections in the Library and the University Archives, including periodicals, slides, and photographs from

the Lorado Taft papers, and ads from the D'Arcy Advertising Archive.

Project Goals: (1) To explore various methods of image capture and conversion to digital format;

preservation; increased access to underutilized materials; determine cataloging and indexing needs. (2) To explore the use of Kodak Photo CD for image conversion to

digital format; preservation; increased access to underutilized materials;

determine cataloging and indexing needs.

Begin/End Dates: (1) September 1995-March 1996; (2) September 1995-January 1996

Funding Source: (1) Follett Corporation (external); (2) Internal

Print-On-Demand

Services: (1-2) No

Internet Address: (1-2) Not yet available



Institution Name: INDIANA UNIVERSITY

Contact: Lorraine Olley, Head, Preservation Department, Main Library

Phone: (812) 855-6281; Fax: (812) 855-2576; E-mail: olley@indiana.edu

Project Title: Somalia Posters

Project Scope: To digitize 60+ color posters (on slides) printed in Somalia.

Project Goals: To preserve images and make them available via the WWW.

Begin/End Dates: June 1995-October 1995

Funding Source: Department of Education, Title II-C

Print-On-Demand

Services: No

Internet Address: http://www.indiana.edu/~libpres/posters.html

Institution Name: JOHNS HOPKINS UNIVERSITY

Contact: Cynthia Requardt, Kurrelmeyer Curator of Special Collections, Eisenhower Library

Phone: (410) 516-5493; Fax: (410) 516-8596; E-mail: cynthia.requarat@jhu.edu

Project Title: No formal name

Project Scope: To digitize 26,400 pieces of 19th century American music (131,000 images).

Project Goals: To create online access to reduce stress on originals and increase access.

Begin/End Dates: January 1995-June 1997

Funding Source: National Endowment for the Humanities and private funding

Print-On-Demand

Services: No. Users can download and print locally

Internet Address: http://musicbox.mse.jhu.edu



Institution Name: KENT STATE UNIVERSITY

Contact: Cara Gilgenbach, Graduate Assistant, Dept of Special Collections & Archives

Phone: (216) 672-2270; Fax: (216) 672-4811; E-mail: cgilgenb@phoenix.kent.edu

Project Title: Queen Marie of Romania, Photoalbum: Preservation Imaging Project

Project Scope: To digitize one photoalbum of pre-World War I vintage (195 pages of

photographs). Album is very brittle. Use of actual album will quickly lead to its

destruction.

Project Goals: Scan entire album, load images on the WWW; eliminate/minimize use of actual

album; increase awareness/access to unique material.

Begin/End Dates: August 1995-December 1995

Funding Source: Internal

Print-On-Demand

Internet Address:

Services: No

http://www.library.kent.edu/exhibits/4may95/marie.html

Institution Name: LOUISIANA STATE UNIVERSITY

Contact: (1,3) Merle Suhayda, Lab Coordinator, Electronic Imaging Lab, Special Collections

Phone: (504) 388-6551; E-mail: notmrs@lsuvm.sncc.lsu.edu

(2) Reni Zietz, Manager of Image Resources, LSU Libraries, Special Collections

Phone: (504) 388-6555; E-mail: notrrz@lsuvm.sncc.lsu.edu

Project Titles: (1) CD-ROM-B.F. French; (2) CD-ROM-B.F. French II; (3) Andrew Lytle

Photographic Collection (CD-ROM)

Project Scope: (1) (Pilot Project) To digitize a text (book) collection); (2) To digitize text collection;

(3) To digitize photographs of a 19th century Baton Rouge photographer from the following source documents: books, scrapbooks, photographs, slides, glass plate

negatives, and copy prints.

Project Goals: (1-2) To digitize text; (3) To create a CD-ROM of the collection

Begin/End Dates: (1) 1991–1995; (2) 1994–; (3) Summer 1995–Summer 1996

Funding Source: (1-3) Grant funding

Print-On-Demand

Services: (1-3) Yes, contact: Judy Bolton, Head, Public Services

Internet Address: Not available



Institution Name: UNIVERSITY OF MARYLAND

Contact: Evelyn Frangakis, Head, Preservation Department, McKeldin Library

Phone: (301) 405-9343; Fax: (301) 314-9971; E-mail: ef34@umail.umd.edu

Project Titles: (1) Baltimore News American photographs; (2) National Trust for Historic

Preservation post cards; (3) Pioneer Broadcast Archives transcription discs and photographs; (4) maps; (5) Maryland slavery pamphlets; (6) French Revolution

pamphlets; (7) Chesapeake Bay materials

Project Scope/

Goals:

These are seven institutional projects for which we have done investigative planning. The maps project may be a pilot project; the others are collections that we simply want to capture digitally. Cooperative digital efforts (projects 4-7) involve the University of Delaware, the Smithsonian Institution Libraries, Johns Hopkins University, Georgetown University and National Agricultural Library.

Begin/End Dates: (1-7) In the planning stages

Funding Source: Unknown

Print-On-Demand

Services:

Unknown

Internet Address: Unknown

Institution Name: MASSACHUSETTS INSTITUTE OF TECHNOLOGY

Contact: Keith Glavash, Head of Document Services

Phone: (617) 253-5667; Fax: (617) 253-1690; E-mail: kglavash@mit.edu

Project Title: Computer Science Technical Report Project (CS-TR Project)

Project Scope: (Pilot project) To scan 2,500 books representing 175,000 images. This is a cooperative

project (Corporation for National Research Initiatives) involving the following institutions: University of California-Berkeley, Cornell University, Carnegie

Mellon University, Stanford University.

Project Goals: High resolution scanning and online dissemination.

Begin/End Dates: July 1, 1992-May 31, 1996

Funding Source: U.S. Advanced Research Projects Agency (ARPA)

Print-On-Demand

Services: Yes, contact: Bill Mayer, Document Resources Librarian

Internet Address: http://cstr-www.lcs.mit.edu/cstr-www



Institution Name: NATIONAL AGRICULTURE LIBRARY

Contact: Judith A. Zidar, Coordinator, NATDP, Information Systems Division

Phone: (301) 504-5853; Fax: (301) 504-7473; E-mail: jzidar@nalusda.gov

Project Title: National Agricultural Text Digitizing Program

Project Scope: A cooperative effort involving the United States Agricultural Information

Network (USAIN), Kansas State University, American Society of Agronomy, and the American Agricultural Economics Association (AAEA) Foundation. Project consists of the conversion of deteriorating print collections to electronic page images, which are linked to bibliographic records for retrieval. Digital materials

are distributed on CD-ROM or over the Internet. Print collections include unpublished government materials donated to NAL, professional association journals, and USDA publications (books, periodicals, microforms, and typewritten

government reports).

Project Goals: To preserve and distribute the digitized materials in an accessible form, to

miniaturize parts of the collection, and to utilize the digitized materials for other

library services, such as interlibrary loan.

Begin/End Dates: January 1992-

Funding Source: Federal appropriations; federal grants and cooperator funds

Print-on-Demand

Services: Yes, contact: Carol Ditzler, Head, Document Delivery Services Branch

Internet Address: http://www.nalusda.gov



Institution Name: NATIONAL LIBRARY OF CANADA

Contact: Doug Hodges, Database Policy and Planning Officer, Information Resource Mgt

Phone: (613) 947-5888; Fax: (613) 996-7941; E-mail: doug.hodges@nlc-bnc.ca

Project Title: Electronic Publications Pilot Project (EPPP)

Project Scope/ (Pilot project) To identify and understand the issues that libraries and NLC in Goals: particular will encounter in handling online collections; to foster the transfer of

knowledge about and the familiarity with online documents to a broader base of NLC staff involved in the operations of the library (selection, acquisitions, cataloging, collection management, preservation, reference); to help NLC to determine longer-term policies on the handling of e-publications, and to recommend organizational responsibilities within NLC for handling these documents; to

provide input to NLC requirements definition and planning documents, in particular for the development and operation of the AMICUS<sup>1</sup> "Manage Electronic

Publications" module; to gain experience and expertise in some of the technologies and technology issues involved with e-publications and e-publishing, in particular,

e-publishing on the Internet.

In terms of coverage of e-publications on the NLC e-publications server, the EPPP included as the highest priority: a small number of Canadian online electronic journals, initially selected from the Canadian listings in <u>Directory of Electronic Journals</u>, <u>Newsletters and Academic Discussion Lists</u>, 3d ed., 1993, by Michael Strangelove and Diane Kovacs; any Canadian titles stored in the NLC Gopher; additional Canadian titles selected by reason of format (e.g., HTML); and "Home page" and "structure" information on the NLC e-publishing server. The EPPP excluded any e-publications for which NLC could not obtain adequate client freeware for viewing the documents. For purposes of this pilot only, the EPPP excluded any e-publications for which the NLC could not obtain permission from the e-publisher to mount the title on the NLC server.

<sup>1</sup>AMICUS is the NLC's new bibliographic information system.

Begin/End Dates: June 1994–July 1995

Funding Source: Internal

Print-On-Demand Services: No

Internet Address: http://www.nlc-bnc.ca/eppp/e3pe.htm (English)

http://www.nlc-bnc.ca/eppp/e3pf.htm (French)



Institution Name: UNIVERSITY OF NEW MEXICO

Contact: Jan Barnhart, Associate Director, Development Officer, General Library

Phone: (505) 277-7175; Fax: (505) 277-6019; E-mail: jbarnhart@unm.edu

Project Title: John Gaw Meem Collection Digitization Project

Project Scope: To digitize approximately 1150 photographs of Ansel Adams, Laura Gilpin, Tyler

Dingee, Ernest Knee, and Vierra from the John Gaw Meem Collection.

Project Goals: To produce a CD.

Begin/End Dates: Summer 1995–Spring 1996

Funding Source: Internal

Print-On-Demand

Services:

No

Internet Address: None

Institution Name: NORTHWESTERN UNIVERSITY

Contact: Richard Frieder, Head, Preservation Department

Phone: (708) 491-4672; Fax: (708) 491-8306; E-mail: frieder@nwu.edu

Project Titles: (1) RLG Digital Image Access Project (DIAP)-Siege and Commune of Paris

Collection; (2) World War II Posters

Project Scope/ (1) (Pilot project) A cooperative project with eight members of RLG to each digitize Goals: 1000 images on the topic of "the urban landscape." Northwestern's project is to

digitize photographs (1000), maps and other flat work (200), thereby preserving and improving access to them. The project is also seen as a springboard towards further projects. RLG's goals were to experiment with doing this kind of project on a consortial basis, and especially to explore the design of cataloging and access software. (2) (Pilot project) To digitize 250 posters and make them available on the WWW and on CD. Will use the project as an opportunity to further explore the

use of digital technology in the context of preserving and increasing access to

collection materials.

Begin/End Dates: (1) Spring 1994-Spring 1995; (2) Summer 1995-?

Funding Source: (1) Unknown; (2) Internal

Print-On-Demand

Services: (1-2) No

Internet Address: (1) http://www.library.nwu.edu/spec/siege (2) Unknown

Institution Name: PENNSYLVANIA STATE UNIVERSITY

Contact: Sue Kellerman, Preservation Librarian, Access Services Dept, Pattee Library

Phone: (814) 865-1858; Fax: (814) 863-7293; E-mail: lsk@psulias.psu.edu

Project Titles: (1) Digital Preservation Project; (2) Brittle Book and Out-of-Print Preservation

Replacement Program

Project Scope/ (1) Designed to test the feasibility and improved accessibility features of digital technology as a preservation and access option for archival materials. Two

archival collections (the Steel Workers' Organizing Committee Papers and the Pennsylvania Agricultural County Agent Report collection) representing over 330,000 images were identified for the project. (2) Designed to utilize scanning technology as a means to reproduce new paper copy facsimiles of original brittle

and out-of-print library materials.

Begin/End Dates: (1) June 1992-; (2) August 1995-

Funding Source: (1) Commission on Preservation and Access, Xerox Corp and Penn State University;

(2) Internal

Print-On-Demand

Services: (1-2) Yes, contact: Sue Kellerman, Preservation Librarian

Internet Address: (1-2) Not yet available

Institution Name: SMITHSONIAN INSTITUTION LIBRARIES

Contact: Thomas Garnett, Head, Systems Office

Phone: (202) 357-2163; Fax: (202) 786-2866; E-mail: sil.tgarnett@ic.si.edu

Project Title: Scholarship Online

Project Scope: (Pilot project) To digitize Smithsonian publications, starting with the Bureau of

American Ethnology Annual Reports.

Project Goals: To create an online file of the BAE <u>Annual Reports</u>.

Begin/End Dates: 1996-

Funding Source: External

Print-On-Demand

Services: No

Internet Address: http://www.sil.si.edu



Institution Name: UNIVERSITY OF TENNESSEE

Contact: Joe C. Rader, Head, University Archives & Preservation

Phone: (423) 974-6899; Fax: (423) 974-4259; E-mail: jcrader@utk.edu

Project Title: Galston-Busoni Archives

Project Scope: (Pilot project) To digitize one specific collection of materials (manuscripts) from

Special Collections. Source documents included: books, music scores, manuscripts,

newspapers, scrapbooks, art work, and photographs.

Project Goals: To test the feasibility for preservation and access to the collection.

Begin/End Dates: 1992(?)-1994

Funding Source: Commission on Preservation and Access (partially)

Print-On-Demand

Services: Yes, contact: Joe C. Rader, Head, University Archives & Preservation

Internet Address: None

Institution Name: UNIVERSITY OF TORONTO

Contact: Karen Turko, Head, Preservation Services

Phone: (416) 978-7119; Fax: (416) 971-2819; E-mail: turko@vax.library.utoronto.ca

Project Title: University of Toronto Back In Print Project

Project Goal: To build a digital library with extensive access.

Project Scope: Project involves scanning books.

Begin/End Dates: January 1994-

Funding Source: Library budget and fundraising

Print-On-Demand

Services: Yes, contact: Karen Turko, Head, Preservation Services

Internet Address: None



Institution Name: VIRGINIA POLYTECHNIC INSTITUTE AND STATE UNIVERSITY

Gail McMillan, Director, Scholarly Communications Project, and Contact:

> Head, Special Collections Department, University Libraries Phone: (540) 231-9252; Fax: (540) 231-3694; E-mail: gailmac@vt.edu

Project Title: VIVA Project (Virtual Library of Virginia)

(Pilot project) A cooperative project involving doctoral granting institutions in Project Scope/ Goals: Virginia: VPI & SU, George Mason University, Old Dominion University,

University of Virginia, and the Virginia Commonwealth University. Source documents included in the digitizing efforts include: manuscripts, blueprints, log books, diaries and ledgers, scrapbooks, art work/objects, maps and other flat work,

photographs, slides, and video.

Begin/End Dates: Unknown

Funding Source: Unknown

Print-On-Demand

Services: Yes, contact: Gary Worley, Director of Production Services, Information Systems;

E-mail: gworley@vt.edu

Internet Address: http://scholar.lib.vt.edu

Institution Name: UNIVERSITY OF WISCONSIN-MADISON

Contact: Sandra Paske, Preservation Department, Memorial Library

Phone: (608) 262-2332; E-mail: paske@doit.wisc.edu

John Nolen's Madison: A Model City **Project Title:** 

Project Scope: (Pilot project) To reformat a monograph with fold-out maps.

To digitize a monograph, produce a CD-ROM and WWW version of the book. **Project Goals:** 

January 1995-November 1995 Begin/End Dates:

**Funding Source:** Internal

Print-On-Demand

Services: No

http://www.library.wisc.edu/etext/ModelCity/ModelCity.html Internet Address:



Institution Name: YALE UNIVERSITY

Contact: Paul Conway, Head, Preservation Department

Phone: (203) 432-1714; Fax: (203) 432-7231; E-mail: paul.conway@yale.edu

Project Title: Project Open Book

Project Scope/ (Pilot project) To convert 35mm preservation microfilm of 10,000 volumes to digital

Goals: images with complex indexing and WWW access.

Begin/End Dates: June 1991–

Funding Source: Commission on Preservation and Access, National Endowment for the Humanities

and Yale University (significant internal resources supplemented by grants)

Print-On-Demand

Services: Yes, online at WWW page

Internet Address: http://www.library.yale.edu/pres/presyale.html





# FUNDING PROPOSALS

ASSOCIATION OF RESEARCH LIBRARIES



OFFICE OF MANAGEMENT SERVICES



John Hopkins

The Milton S. Eisenhower Library of the Johns Hopkins University proposes to make accessible on the Internet the Lester S. Levy Collection of Sheet Music. The collection consists of 26,400 pieces of popular American music from 1780 to 1960.

We plan to create an online database, <u>Sheet Music Online</u>, which contains the music and lyrics, color cover, and a searchable index record for each piece of music. The database will be mounted on a server in the Eisenhower Library and accessible through World Wide Web to anyone having a direct connection to the Internet. <u>Sheet Music Online</u> will be viewed using the popular graphical-user-interface Mosaic which can accommodate text, images, and sound in the same document.

The Levy Collection is an important resource for the study of the history and social life in America as portrayed in its musical heritage. It is especially strong in music of the nineteenth century. The collection contains a selective but representative slice of American popular music and gives musicologists an insight into American music of this period. The lyrics and the cover images are especially rich resources for social historians. The cover images in particular form a pictorial record of the customs, fashions, hobbies, and humor of their times. Famous events as well as obscure ones are illustrated and sung about. Architecture, sports, transportation, and elections are among the topics for which this collection provides insight and documentation.

The Levy Collection is frequently used by a variety of scholars. Musicologists find the Levy Collection an excellent resource for documenting the development of American music and illustrating its diversity while art historians, social historians, and researchers in American popular culture, women's studies and African-American history use the collection as well.

At present, the Levy Collection is available only to researchers who visit the Eisenhower Library. A card index gives quick access to the composer, lyricist, title, first line, publisher and lithographer of each piece, but it gives no subject access. This is something that both musicologists and historians have asked for. The in-house card index gives no access to remote users.

A database, such as we propose to create, would provide: online access to the Levy Collection, including subject access; an index with at least 9 access points to 26,400 pieces of popular American music; images of the music and lyrics as well as the illustrated color covers; preservation of the collection by allowing researchers to browse through the collection online rather than through the actual sheets; and access to the collection for any user anywhere who can use the Internet. We will also update the OCLC and RLIN records about the Levy Collection to include information on <a href="Sheet Music Online">Sheet Music Online</a> and produce a brochure that describes the database and how to gain access to it. The project will begin in January 1995 and be completed in November 1996.

The cost to mount and index each piece of music is \$20.48. This figure compares favorably with the cost to do original cataloging on one item and yet our project will provide an online copy of the music as well as the bibliographic data. We are requesting \$331,561 from the National Endowment for the Humanities.



5/31/94

Due to space restrictions, the full report cannot be included here. Please contact the institution directly for information on obtaining copies.

## Table of Contents

		<u>Page</u>
NARRATIVE	DESCRIPTION:	
1.	Significance of Project	1
2a.	History of the Project	4
2b.	Duration of the Project	8
	Project Methodology	8
	Rationale for Methodological Decisions	8
	Physical Condition	9
	What the Database Will Include	9
	Method of Digitizing	10
	Database Structure	11
	Search and Retrieval Techniques	12
	Name Authority	13
	Subject Headings	13
	Test Database	14
	Database Maintenance and Updates	14
4.	Work Plan	15
	Project Staff Time Commitments	15
	Work Flow	16
	Creating the Text Records	16
	Digitizing the Music and Covers	17
	Setting up Mosaic	18
	Re-foldering Collection	18
	Calendar of Work	18
5.	Staff	
	Project Staff	23
	Advisory Committee	25
6.	Final Product and Dissemination	25
7.	Samples	

## BUDGET

## **APPENDICES**

Appendix	A:	Letters of Support
Appendix	B:	Institutional Context
Appendix	C:	Levy Family Letter of Commitment
Appendix	D:	Instructions to View
		Sheet Music Online
Appendix	E:	Image Foundry Letter of
		Commitment
Appendix	F:	Staff Resumes
		Job Descriptions



## Smithsonian Institution Libraries

MEMORA	NDUM .	February 23, 199.
TO:	Ross Simons, Assistant Pr	ovost for the Sciences
FROM:	Barbara J. Smith, Directo	r
SUBJECT:	Proposal	
community. Ho	w can the Smithsonian Institution of the Smithsonian Instituti	ands and increasing demands for more information from a larger user ation Libraries (SIL) make its materials available to a wider circle of any the issues of handling, preservation and costs? This pilot project is an
SIL proposes a access to the co	project to mount texts of sontent and form of the text.	cholarly importance on a SIL World Wide Web Server to provide full
will digitize two over the World	L will purchase needed hardwood Smithsonian Institution pub. Wide Web. SIL seeks \$35,1 groundwork for future electrons.	
scanned digital full-text searchi between key co	image to preserve its original ng and indexing. SIL subject ncepts in the text and with of	ghest possible resolution. The text will be made available both as a printed appearance and converted to machine-readable character to enable specialists will add value to the texts by establishing hypertext links are World Wide Web resources. The texts will be available to a world-wide points including WWW, gopher, and FTP.
AMOUNT RE	QUESTED:	
<b>\$</b> 35,500		
MATCHING	RESOURCES:	
SIL may also se	ek funding from the	Society.
ADMINISTRA	ATIVE APPROVAL:	Barbara J. Smith
PRINCIPAL I	NVESTIGATOR:	Thomas Garnett
ATTACHMEI Proposal text, P		



## Smithsonian Institution Libraries

## Scholarship Online:

## Electronic Republishing Project for Access and Preservation

## Background and Rationale:

The Smithsonian Institution Libraries (SIL), through its eighteen branch libraries and centralized collections management, technical, and administrative activities, provides a wide range of research support services to the Smithsonian and broader scholarly community. Among its 1.2 million volumes, SIL holds many extremely valuable scholarly resources that are difficult to find elsewhere. Many of these items are out of print and were not widely disseminated when they were in print. With improvements in the nation's information infrastructure it is now possible to make these treasures more widely available to an international audience. Providing access to these materials can improve the quality of research, moving library service beyond the walls of the library.

Through interlibrary loan and preservation activities, SIL shares the collections for which it is responsible. Some of these holdings are difficult to find outside of SIL and are unlikely ever to be republished in hard copy format. Researchers outside the Institution must either visit SIL physically to use these materials or, if SIL lends these materials (which is frequently not possible), must wait for them to arrive and have them for only limited periods. Some of SIL's materials are in poor condition that is worsened by each handling. Yet often these are valuable not for their artifactual value but for their content.

The World Wide Web (WWW) is the set of interconnected servers offering full multi-media hypertext access to information. The number of Web Servers has been growing exponentially. As it stands today the WWW is a wonderful scaffolding that awaits completion. While many impressive demonstration sites are available as well as several substantive scientific databases, little has been done in providing source textual material of research importance.

By making selected texts available on the WWW, SIL will not only provide greater access to users throughout the world, but also add value to them with hypertext links to ancillary resources elsewhere in the Smithsonian and on the World Wide Web.

#### Selection of Texts and Project Significance:

The two texts selected for this pilot project are: List of the Publications of the Bureau of American Ethnology (Smithsonian Institution Press, 1971) and Hair Pipes in Plains Indian Adornment by John C. Ewers (U.S. GPO, 1957). These out-of-print Bureau of American Ethnology (BAE) reports are of both historical and contemporary value because of the in-depth documentation of Native American history, culture and linguistics they provide. The two selected texts were chosen with the advisement of members of the Anthropology Department, National Museum of Natural History.

The continued value of BAE publications is evident today in the paper reprinting of selected texts that both the SI Press (in its series Classics of Smithsonian Anthropology) and other presses (e.g., University of Nebraska) have carried out. Requests for these publications or information from them continue to come through letters and telephone calls to the Library, the Anthropology Department's Outreach Office and American Indian Program, the Visitor Information and Associates Reception Center, and through America Online's service, Smithsonian Online. These requests are from individuals, such as scholars, teachers, students, and interested lay people as well as from organizations, including tribal groups and their schools and libraries. Contemporary Native Americans greatly value the details and description that selected publications of BAE afford them of their past.



#### Immediate Goals:

SIL will set up a World Wide Web server and convert the two selected texts to digital form. SIL staff will be trained in the operation and maintenance of the server as well as gain experience in managing a text digitizing project. Indexing of the full ASCII text version of the material is a fundamental component of this project to improve access to material at a level beyond that which citation based databases can provide.

#### Plans to Achieve Results

Installation of the World Wide Web server will be the first and key step in this project. Concurrent with the installation of the World Wide Web server, SIL staff will digitize the source materials. In the digitizing process, a number of possible procedures and formats will be explored. At the completion of the digitizing process, SIL staff will edit the electronic texts for quality control and add appropriate hypertext links to other resources.

To provide full text indexing of the ASCII text files some type of search and retrieval software is required. A variety of search and retrieval options are currently available, many of them as "freeware." SIL will implement search and retrieval software to provide full access to the publications that will be mounted on the server.

## National Implications and Model Replication Potential:

For many years the model of library automation projects has been seen as the online catalog - a machine-readable database consisting of <u>citations</u> to source material. While this is certainly useful, the tools now exist to provide wide access to the source materials themselves and to <u>add value</u> to them in the process. With an increasingly information-hungry and computer-literate user community, SIL must move beyond the model of merely providing citations. SIL must move to supplying the source materials themselves. Here is where the riches of SIL lie. Access to the collection in the future will mean far more than a mere record in an online catalog, a citation in a bibliography, or a wait for interlibrary loan. Access will mean the entire text with illustrations, prints, drawings will be available to the researcher at any time.

The World Wide Web offers enormous potential for providing access to information resources for both scholars and the interested lay person. SIL's proposed electronic republishing project will serve as both a model and guide to other institutions as they begin to explore electronic access to their collections and will enable SIL to serve as a resource for other SI Offices undertaking similar programs including projects of the Seidell Committee or the Smithsonian Institution Press. This pilot project will also be a first step for SIL in providing electronic access to its own collections.

## Itemized Budget:

#### 1. Hardware/Software

After evaluating several options SIL has decided to implement a WWW server with the Unix operating system Netsite Server software using the following configuration:.

Netra i20 (64mg, 6 gigabytes storage)	<b>\$</b> 18,863		
Unix operating system software:			
Solaris 2.4 (included with Netra i20)			
TCP/IP Software: (included with Netra i20)			
Sparc C compiler:	\$ 603		
Backup mechanism: (5 gigabyte, 4mm)	\$ 1,326		
Physical cabling:	\$ 400		
System support (@80.00 per month)	<b>\$</b> 960		



WWW server software: (Netsite server software) \$ 2,490

Search and retrieval software: (freeware File compression software: (freeware)

PC console workstation \$ 3,200 PC/Unix software \$ 285

• Hardware/Software Total: \$28,127

#### 2. Staff Training

There are numerous methods of digitizing available. To enable SIL staff to have the fullest review of options available we are asking for funding for an SIL staff person to attend an intensive one week or two week session in digitizing technology such as Seminar on Digital Imaging for Preservation held at Cornell University or the Seminar on Electronic Texts held at Princeton's Center for Electronic Texts in the Humanities.

Training (including lodging and meals) \$2,373

• SIL Staff Training Total \$2,373

#### 3. Digitizing Source Material

Scanning and digitizing of text and images varies greatly and involves to processed: the first, the actual scanning of the material into a digital format; and the second, converting the digital text into a character-based text (ASCII) format that will allow for indexing and searching. Though we have not selected the strategy for digitizing the texts, we have done enough investigation to provide figures for the high end costs of the various strategies. We may choose cheaper alternatives and be able to return the balance.

250 pages @\$2 - \$10 per page (including line drawings, maps, charts, text, pictures etc) \$2,500.

Cost for contracting out the (Optical Character Recognition) OCR process or contracting the re-keying of text into machine-readable form

**@\$4 - \$10 per page. \$2,500** 

• Digitizing and Converting to characters Total \$5,000

## SIL Contributions to the Project

- Costs of retrieving the material and preparing for scan. This could include packaging and shipping if the material is sent off-site, the staff time required to pull the material, removing the binding if necessary, reshelving the material when returned, rebinding the material.
- Staff time for quality control whether the material is coming from an outside vendor or an in-house source.
- Staff time for doing the "value-added" work of hyper-text links and formatting of the material in HTML format.
- Staff time for loading the material on the Web server and maintaining the web server.



4



# MATERIALS SELECTION GUIDELINES





Agricultural Research Service National Agricultural Library National Agricultural Library 10301 Baltimore Blvd. Beltsville, MD 20705-2351

Information Systems Division

November 9, 1995

SUBJECT: Report on Selection Criteria and Guidelines

TO: Maria Pisa, Chair

**Electronic Preservation Committee** 

FROM: Judith A. Zidar, Chair

Selection Task Force

Attached please find the report of the Selection Task Force entitled, "Selection Criteria and Guidelines: Selecting Materials for Digital Preservation at the National Agricultural Library."

Jude Zedar

The report contains a description of the selection criteria, a discussion of related issues, a one-page worksheet for use by selector staff, and an appendix on surveying the deterioration of archival collections.

The task force members recommend that the report be stored with a copy of the following materials, which were consulted by the task force and are referenced in the report:

- 1. A National Preservation Program for Agricultural Literature, by Nancy E. Gwinn, May 16, 1993.
- 2. Collection Development Policy of the National Agricultural Library, September 1988.
- 3. Policy on Processing Priorities for Materials to be Added to the NAL Collection, March 10, 1986.
- 4. Collection Development Memorandum 1-94.

## Attachment

CC:

M. Esman

E. Pletsch

J. Rafats

S. Fugate

J. Mangin





## SELECTION CRITERIA AND GUIDELINES

## Selecting Materials for Digital Preservation at the National Agricultural Library

November 1, 1995

Prepared by
the Selection Task Force of the
Electronic Preservation Committee
National Agricultural Library
Agricultural Research Service, USDA
Beltsville, Maryland

Selection Task Force Members:

Michael Esman Ellen Pletsch Jerome Rafats Judith Zidar (chair)

The members of the Selection Task Force wish to acknowledge the invaluable contribution of previous task force chair Julie Mangin.



## L INTRODUCTION.

The present Selection Task Force was appointed in August 1995 by the Electronic Preservation Committee. The purpose was to complete the development of criteria and guidelines on the selection of materials for digital preservation at the National Agricultural Library (NAL). This is the report of the Selection Task Force.

The task force gave great weight to the recommendations in Nancy E. Gwinn's May 1993 report to the U. S. Agricultural Information Network (USAIN) entitled, A National Preservation Program for Agricultural Literature; herein referred to as "the USAIN Report." The report stressed the importance of a national, coordinated approach to preservation, and recommended that NAL take responsibility for U. S. Department of Agriculture (USDA) and other agriculturally related federal documents, as well as for pre-1862 imprints.

A tour of the stacks revealed the desperate condition of the older USDA materials located on the 12th floor. Unbound materials with yellowed, scattered, torn pages appeared to be on the point of crumbling. Bound materials fared somewhat better, but even some of these had layers of mold or fungi growing on them, and no protection was provided to adjacent materials, which will surely become infested. This collection is so deteriorated, that protective clothing and face masks will have to be required for any staff or contractors working with it! The condition of the newer USDA materials on the 7th floor and the materials in Special Collections on the 13th floor is somewhat better because some conservation work has been undertaken there.

Following these tours, the task force concluded that preservation efforts must concentrate on the USDA materials on the 12th floor, although reserving some part of the work for especially valuable pre-1862 materials. The need to preserve these materials is urgent, and doing so will make a valuable contribution to the national preservation effort, avoid the problems raised by copyright issues, and help to fulfill the mandate to make government documents accessible to the public.

NAL maintains many rare, and even unique, holdings, and the task force is aware that some of these are in need of preservation. With an unlimited budget NAL could aggressively pursue a preservation program that would encompass all its needy holdings. With a limited budget, however, the library must focus its effort in order to have any effectiveness, and that is the strategy recommended in this report.



## II. SELECTION CRITERIA AND GUIDELINES.

These selection guidelines follow the preservation program as outlined in the USAIN Report. In that report, the preservation of USDA and federal documents are the charge of the Library:

"NAL is the major repository for the documents produced by the U.S. Department of Agriculture and the library has taken many steps in the past to preserve portions of this literature. NAL will assume responsibility for ensuring preservation of and access to USDA publications, the agriculture-related documents of other federal agencies (such as the Department of the Interior and the U.S. Geological Survey), and important foreign government documents in its collection." (USAIN Report, p. 12.)

The USAIN Report also gives NAL responsibility for preserving pre-1862 publications. However, it recommends that these be preserved in their original form whenever possible. Therefore, in the initial stages of our digital preservation program, only USDA documents will be selected. There may, however, be individual instances when pre-1862 publications will be chosen for preservation. These decisions will be based on both the unique historical value and the deteriorated condition of the texts.

Selectors will need to have both a knowledge of the breadth of NAL's holdings and a grasp of agricultural literature in general, in order to make judgments about which materials should be preserved. These guidelines will help them with their decisions, but their subjective judgments will have to be their own. It is also strongly recommended that selectors and other staff wear protective clothing and, in some cases, face masks, to protect them from the dust, fungi, and mold that will be encountered when working with these materials.

Finally, in the interest of better utilization of available shelf space, the Selection Task Force recommends that where there are multiple paper copies of a title, unneeded paper copies be weeded from the stacks after the digital copy is created, in keeping with the Library policy on number of copies for the NAL collection (Collection Development Memorandum 1-94).

Criteria to be used in determining which publications should be preserved are listed below:

## 1. Select USDA documents for preservation in the following order:

- 1) Reports of original research.
- 2) Statistical reports.
- 3) Regulatory documents.
- 4) Extension publications.
- 5) Administrative documents.

All other factors being approximately equal, USDA materials will be digitized in this order.



## 2. Select items that are in deteriorated condition.

Determine whether the work is bound, unbound or issued in loose sheets. Other things being equal, select unbound titles or those with loose sheets, over bound titles. Check for worn appearance or roughness, faded print, mold, unpleasant odor, brittleness, discoloration, torn pages, and missing pages or pieces of pages.

For more information on evaluating deterioration, see Appendix 1, "The Eindhoven Variant: A method to survey the deterioration of archival collections."

## 3. Give preference to works of historical value.

Assess the value of documents to the understanding of the history of agriculture in the United States. Consider whether they fill an important gap in completing the history of USDA. Determine if they contain rare illustrations worth preserving. When considering these factors, give preference to materials published by a USDA agency with research, extension, or regulatory responsibility.

## 4. Select materials that are in a core area of NAL's collecting responsibility.

NAL uses the terms of the Research Libraries Group Conspectus to describe which subjects are most important in the collection and thus which are collected most intensively. Material being considered for preservation should be given priority based partly on the importance of the subject matter. The preservation selector should refer to two important NAL policies when considering preservation treatments.

First, and most important, are the subjects that NAL collects at the National level. These are listed in the March 10, 1986 Policy on Processing Priorities for Materials to be Added to the NAL Collection. National level collecting for any given subject involves collecting the subject comprehensively, processing material in the subject on a priority basis, providing services nationwide for other research libraries, and preserving the material dealing with the subject indefinitely. The subjects listed in the 1986 Policy on Processing Priorities as being collected at National level by NAL are:

- a. Animal husbandry -- production, nutrition and care of cattle, horses, hogs, poultry and other livestock.
- b. Aquaculture -- such as economic development of aquatic resources, fish farming, fisheries technology and production, algae culture, but not whaling.
- c. Biotechnology -- including but not limited to genetic engineering, biological control, integrated systems (biological) management, but not when applied to pharmacology or specifically human medicine.



- d. Nutrition -- foods and food supply including composition, adulteration, chemistry, preservation, storage, industry, processing, technology, packaging, inspection, dietary research, and food values. Not cookery, cookbooks or materials on dietary programs or treatment.
- e. Plant and seed trade catalogs.
- f. Textile and fiber plants -- plant culture.
- g. Veterinary science all aspects except primatology, the human/animal bond, comparative medicine, and experimental surgery.

Conspectus levels below National level are, in order of importance to a collection, Comprehensive, Research, Study, Basic, and Minimal. These levels are listed and defined further on pages 7 and 8 of the Collection Development Policy of the National Agricultural Library. This 1988 policy outlines all the subjects collected at NAL and shows the level at which each is collected. Material considered for preservation should be selected according to the importance of its subject, and NAL's Collection Development Policy should be followed closely by preservation selectors. Because of limited funding, it is recommended that only materials collected at the National, Comprehensive, and Research levels be considered for digital preservation.

## 5. Consider the projected amount this material will be used.

Speculate whether this material is likely to be requested by a patron within the next 10 years. One use every ten years should be a starting point for projecting usefulness to patrons. Materials used less frequently than every 10 years cannot be considered "useful" when evaluating this factor, although this does not necessarily mean the materials are not valuable. This is not something the selectors should spend a great deal of time wrestling with. Rather, it is meant to be a "best guess" on their part, and is recognized as being only that. If in doubt, the selectors should not checkmark this item on the Worksheet.

## 6. Give preference to materials unique to NAL or uniquely preserved by NAL.

Determine if the work is owned by another institution. Determine if the work has been preserved by another institution either in electronic or microform format. This will be difficult information to obtain, but a reasonable effort should be made, so as to avoid duplicate preservation of a text. Check OCLC, RLIN, the National Register of Microform Masters, and the Internet. Web sites and Listservs may identify preservation programs. It may be useful to search Cornell's on-line catalog. Be sure to check also to see if NAL has already digitized or microfilmed the work.

There may be instances where NAL will choose to preserve a document that is already preserved by other institutions. These may include items such as USDA core publications for which NAL

62



has special responsibility, high use materials in deteriorating condition, or items of particular value to NAL. Decisions on these items should be made on a case-by-case basis.

## III. TO DIGITIZE OR TO MICROFILM.

Electronic Preservation. The purpose of these Guidelines is the selection of materials for electronic preservation, but a consideration of microfilming is still in order. A FLICC symposium entitled, "The Great Preservation Debate: To Digitize or to Microfilm", was presented at the National Archives on September 20, 1995. Although no full consensus was reached, there was general agreement that (1) microfilming is cheaper than digitizing, in the long run; (2) digitizing provides better access and cheaper distribution; (3) it is easier and cheaper to scan older materials from microfilm than from the paper source; (4) digital information is the wave of the future.

The approach recommended at the symposium was to microfilm low-demand materials, and digitize high-demand materials. This would preserve the low-demand materials, but at a lower cost than it would take to digitize them. If the demand for them changes in the future, they could be digitized from the microfilm. High-demand materials can be digitized directly, and the lower cost to access and distribute them would actually save money in the long run. NAL does not keep statistics on the demand-rate of its materials, so this approach could be hard to implement here. Furthermore, older materials that are likely to need preservation cannot be tracked for usage at all, since most of them are not now in ISIS.

The Selection Guidelines in Section II recommend a concentration on USDA documents. An effort is underway throughout the Government to make such materials readily accessible to the public, and accessibility is best and most economically realized through digital means. This is why we are recommending that these particular materials be preserved electronically, even though many of them may not be in the high-demand category. Preservation funds are extremely limited. We therefore do not recommend that materials already preserved through microfilm be electronically preserved as well, even if they fall within this category.

Current Microfilming Efforts. NAL's Document Delivery Services Branch has an ongoing microfilming program. Their selection criteria are:

- 1. A patron has requested the item; and
- 2. The item is seriously deteriorated, possibly in a "last use" condition; and
- 3. The item is considered to add value to the NAL collection.

When these criteria are met, the item is selected for microfilming. A master and two working copies are produced, and one of those working copies goes to the patron. The master microfilm is stored in the vault, and the working copy is used for reproducing copies whenever the item is requested again. If the selected item is part of a series or set, the entire run might be microfilmed,



rather than just the one item. This is a very practical, though ad hoc, approach to preservation, which is based on the concept that we need to preserve what our customers need. It also assumes that the item will be requested again, justifying the cost of microfilming.

By designing selection criteria for choosing materials, we hope to take a more strategic approach to preservation, selecting materials to meet the needs and responsibilities of the Library as a member of the agricultural community. We also expect this more strategic approach to enable us to free up additional shelf space, by digitizing long runs of related documents, and discarding one or more paper copies of the items. We are not recommending that DDSB discontinue its microfilming effort. With limited funding, we do not foresee any other way to fill the need it serves. We do recommend a cooperative effort between DDSB and the EPC to ensure there is no duplication of effort and that both teams are kept informed of each other's activities. If DDSB selects an item for microfilming that falls within the selection criteria for electronic preservation, we recommend that the item be digitized if possible. However, the staff may want to make this decision on a case-by-case basis.

Artifactual Value. Items identifed as have artifactual value, such as historical papers, rare color prints, first edition books, or works of art, should be preserved in their original form if possible. However, these items may still be selected for digital preservation if they fall within the selection guidelines. Digitization will make them more accessible, as well as decreasing the likelihood that the documents themselves will have to be handled in the future.

### IV. ARCHIVING.

One of the key missing ingredients we see in the plans tor electronic preservation is an archiving system that is secure and accessible, and can incorporate a long-range refreshment and migration strategy. The system will need a team of experts to run and maintain it, in the same way that such a team runs and maintains ISIS. This system will have to become integral to the function of the library, for it will hold, in some cases, the only copy of important materials.

The design of the system is likewise critical. A system that is integrated with the data capture system will enable NAL to make the best use of its limited preservation funds and staff. Such a system would accept documents as they are scanned in, without further conversion; accept many different types of data, including full text, images, sound, and video; permit inhouse design of the data tracking portion of the system so that it best serves our retrieval needs; is available over a network and can be accessible via the internet; and is easy and intuitive to access, even for novice users, or can be linked to ISIS for direct access to materials from the cataloging and indexing records.

An Archiving Committee has been formed to study this critical component and recommend a solution. This is not an easy task, but we believe such a system is possible and affordable.



A further component of this system is a national reporting mechanism that can assist in tracking digitizing programs and the materials digitized. NAL should work cooperatively with other institutions to implement a "National Register of Digitized Materials", that would work much like the National Register of Microform Masters does for microfilming programs. This will avoid duplication of effort, and keep track of who is preserving what.

## V. SELECTION CRITERIA WORKSHEET.

Attached to this report is a one-page summary of the selection guidelines in the form of a Selection Criteria Worksheet. The worksheet is designed as a check-off form, so that staff who perform the selection of materials can use it to describe and prioritize those materials.

On the worksheet, the description portion at the beginning of the worksheet, along with Sections 1 and 2, should be completed in the stacks with the item in hand. If the item is a USDA publication, the publication type should be noted, and this will be used for priority ranking of the materials. Materials with a higher rank will be digitized first, provided the point totals in Sections 1, 2 and 3 are approximately equal (within 5 points). After describing the document or series as indicated in "Description," the number of copies should be noted in the space provided. The subjects listed in Section 2 of the worksheet, under "Comprehensive" and "Research" levels of collection, are intended as a guide, and are not all-inclusive. For a complete treatment of subject coverage at NAL, consult the *Policy on Processing Priorities* and the *Collection Development Policy*. Section 3, Uniqueness, is intended to be filled in later, after checking OCLC, RLIN, the Register of Microform Masters, and other tracking tools.

After all three sections have been completed, the TOTAL can be computed. Count each checkmark in Sections 1, 2, and 3 as one point, except for the Subject values, where NATIONAL counts as 5 points and COMPREHENSIVE counts as 3 points. If more that one subject category is checked, only the highest value should be counted toward the total.

At the end of the form is an entry for "Has Artifactual Value". Artifactual value should be determined in the stacks with the item in hand, and this line should be checkmarked only if the item should be preserved in its original form. A check here does not count toward the total points, but rather, is an independent parameter. If the item should and can be preserved in its original form, we may choose to do that rather than digitize it, unless its physical condition is desperate.



7.

SELECTION CRITERIA WORKSHEET Pre-1862 Publication \_\_\_\_\_ **USDA** Publication (Enter number of publication type from list) Rank of USDA Publication 1. Reports of original research 2. Statistical reports. 3. Regulatory documents. 4. Extension publications. Administrative documents. Number of copies: { Description [Name of publication, year(s), volume(s), issue(s), etc.] and Call No. Enter checkmark below where appropriate. Each check earns one point toward the Total, except as noted. 1. PHYSCIAL CONDITION (TOTAL \_\_\_\_\_). Brittle paper \_\_\_\_ Moldy/Smeliy \_\_\_\_ Discolored \_\_\_\_ Faded print \_\_\_\_ Tom \_\_\_ Missing pieces of pages \_\_\_\_ Not bound \_\_\_\_ Scattered pages \_\_\_\_ 2. VALUE (TOTAL \_\_\_\_\_). Historical value: Contributes to an understanding of the history of agriculture in the U.S. Contains rare illustrations Fills gaps in history of USDA Published by USDA agency with research, extension, or regulatory responsibility \_\_\_\_\_ Subject value, by level of collection (Check NAL Collection Development Policy for complete breakout of subject coverage): Research (1 pt.) Comprehensive (3 pts.) National (5 pts) Microbiology, agric. Animal protection Motor vehicles, agric. Agriculture ("S" Nos.) Animal husbandry Biochemistry Parks & recreation Mortgage; Insurance Aquaculture Botany Conservation of soil & water Paleobotany Biology Pets Biotechnology Pollution, engineering Botanical gardens Cooperatives, agricultural Economics, agricultural Paleozoology Nutrition Rural social history Chemicals Pesticides Plant & seed trade catalogs Satellites, agric. Chemistry Education, agricultural Plant anatomy & phys. Textile & fiber plants Entomology, economic Soil mechanics Food; Food products Plant & animal culture Veterinary science Environmental policy Statistics, agric. Pollution; Waste Food processing & manuf. Prices & commodities Tobacco processing Forest products Public health, medical Genetics Toxi∞logy Forestry Voyages & expeditions Hides and skins Rural land; Homestead Geology, agricultural Highway engineering War & public health History, agricultural, U.S. Social customs, agric. History, agric., world Zoology (part) Transportation, agric. Household pests Law, agricultural Zoology (part) 70000668 Meteorology, agricultural Likely to be requested by a patron within 10 years \_\_\_\_ 3. UNIQUENESS (TOTAL \_\_\_\_\_). Not owned \_\_\_\_ / not preserved \_\_\_\_ by other institutuion USDA core document \_



TOTAL from 1, 2, and 3 \_\_\_\_\_

II

HAS ARTIFACTUAL VALUE \_\_\_\_\_



# JOB DESCRIPTIONS



## CORNELL UNIVERSITY NONACADENIC POSITION DESCRIPTION

### Position title:

Working Title, if any:

Title of immediate supervisor:

Unit/Department:

Employee(s) in position, if any:

Scanning Technician

Associate Director-Preservation

Preservation

Date: 8/3/92

Date:

Department head approval: PSG representative approval:

## Main Function:

Summarize responsibilities in 1-2 sentences:

Participates in Research and Demonstration Projects utilizing digital technology. Tests and evaluates new equipment, techniques, or procedures; collects and analyzes data to assist in developing and improving processes.

### Duties and Responsibilities:

Include appropriate percentage of time spent in each area, or list in order of decreasing priorities; and size of budget responsibilities, if any.

- -Test prototype scanning equipment. Scanning activities include: materials preparation, identifying optimal image capture (registration, density, image settings, on-screen evaluation of sample pages, editing of pages to enhance visual images), production scanning, quality evaluation, rescanning, and post-scanning functions.
- -Provide evaluation of system capabilities in writing and orally to project managers and industry contacts. Complete system evaluation reports. Record technical and indexing information on project worksheets. Make recommendations for adjustments to hardware/software.

  -Document performance of the equipment over time, maintaining statistical data and information on the equipment's reliability
- -Communicate with industry contacts on a daily basis to resolve problems and to improve system performance.
- -Work with industry development teams to learn basic operating skills and to establish methods for testing hardware and software.

  -Assist project managers in evaluating utility of prototype equipment

for library preservation purposes.

- -Conduct experiments to test image capture capabilities of the software and equipment.
- -Conduct experiments (e.g., semi automatic feeding of paper with various levels of brittleness) to test increased production capabilities of equipment.
- -Demonstrate new technology to visitors with diverse technical backgrounds.
- -Prepare samples demonstrating system capability for public presentations.
- -Attend planning meetings both at Cornell and elsewhere to report on system performance from an operational perspective
- -Train Other scanning technicians and interns.
- -Interact effectively with selectors/curators/archivists and other



#### library units

- Assist in other project-related duties as needed

#### Supervision of others

Include title and grade:

supervise student assistants

#### Knowledge/Experience Requirements

- 1. A.A. degree or equivalent
- 2. Excellent organizational and work-flow management skills
- 3. Attention to detail
- 4. Ability to work independently
- 5. Previous printing and/or photocopying experience.
- 6. Familiarity with photocopying and printing equipment.
- 7. Previous experience with computers. Familiarity with Windows and the use of computer mouse highly desirable.

#### Contacts

Include internal and external, level and frequency:
Internal: daily with project managers or other preservation staff;
regularly with systems office, bibliographers/selectors/catalogers,
photocopy services and Information Technologies.
External: regularly with industry representatives; occasionally with
librarians and others interested in scanning technology.

#### Working Conditions

Generally clean environment. Equipment used regularly includes prototype scanning equipment.

#### Physical Demands

Ability to stand and visual concentration required in inspection process.



USDA, National Agricultural Library Information Systems Division Database Administration Branch Beltsville, Maryland Associate Librarian Anticipated yearly salary: \$23,558

#### A. INTRODUCTION

The Information Systems Division (ISD) is responsible for the design and operation of information systems within the National Agricultural Library (NAL); the development of long-range plans between libraries for compatible machine-readable data; and inter-agency and intra-agency coordination and planning activities involving library automation.

The incumbent serves as a Librarian performing a variety of tasks in support of the National Agricultural Text Digitizing Program (NATDP). The goal of NATDP is to convert valuable agricultural reference literature into a digital, computer-readable format and place this information on optical discs for distribution to the agricultural community.

#### **B. MAJOR DUTIES**

Prepares documents for scanning into the Optical Disc System. Assembles documents and accurately collates material, checking for completeness, print quality, and presence of Header Sheet.

Scans fully prepared material either manually or automatically, using an optical scanner. Verifies accuracy of each image and initates rescanning as needed. Operates scanning and quality control equipment using all appropriate controls and software commands, making adjustments as required for each page (brightness, contrast, grey scale, page size, etc.).

Employing guidelines for optical disc document control and identifiers, keys into machine-readable form the appropriate bibliographic retrieval records for each document, including Relational Headers and/or MARC records.

Using appropriate controls and software commands, initiates the process whereby textual data from the scanned, bit-mapped images is converted into machine- readable ASCII.

Performs quality control checks on digitized ASCII data to determine accuracy. Corrects errors when necessary.

Maintains a written daily log of material processed.

Performs other related duties as assigned.



#### C. SUPERVISORY RESPONSIBILITIES

Performs quality control checks on work performed by Library Technician. Corrects errors when necessary and provides feedback to Technician.

#### D. EVALUATION FACTORS

#### 1. Knowledge Required by the Position

Knowledge of library science, including an MLS degree from an ALA-accredited program.

In-depth knowledge of microcomputer operations, MS-DOS, and MS-Windows.

Knowledge of keyboarding and data entry procedures.

Knowledge of a standard bibliographic format, USMARC preferred.

#### 2. Supervisory Controls

Incumbent receives guidance from the Operations Supervisor, but is expected to make decisions about routine problems related to data quality. The incumbent will select material to process and scan, and the Supervisor will perform final quality control checks. Incumbent is expected to perform tasks on a timely basis without constant supervision.

#### 3. Guidelines

Incumbent will be trained in the operation of the scanning and recognition equipment and in the use of the software which will capture and index the data. Guidelines include operations manuals, vendor-supplied equipment and software documentation, and users guides. Verbal and hands-on guidance will also be supplied when appropriate.

#### 4. Complexity

Material to be scanned will be in a variety of sizes, formats, and print qualities. Careful analysis is required prior to scanning, in order to determine appropriate control settings, often on a page by page basis. The technology being utilized is new and complicated; the software involved is continually being updated and is therefore subject to change. Both accuracy and timeliness are critical.

#### 5. Scope and Effect

The work involves preparation, scanning, converting, and editing a variety of published literature;



manually entering bibliographic retrieval information; and placing the data on optical discs for distribution to the agricultural community as critical reference tools.

#### 6. Personal Contacts

Contacts are primarily with NAL co-workers and managers, but occasionally with visitors from other agencies, universities, and private industry.

#### 7. Purpose of Contacts

Contacts with NAL staff are to discuss work assignments, request guidance, and report status of material to be scanned. Contacts with visitors will be primarily to demonstrate system operations.

#### 8. Physical Demands

The work is mostly sedentary. It includes some walking, standing, bending, and the transporting of items such as paper, manuals, and computer printouts. Incumbent will be viewing a high-resolution computer screen much of the time, which may cause some eye strain.

#### 9. Work Environment

The work is performed in an office setting.



USDA, National Agricultural Library Information Systems Division Database Administration Branch Computer Specialist

#### A. INTRODUCTION

The Information Systems Division (ISD) is responsible for the design and operation of information systems within the National Agricultural Library (NAL); the development of long-range plans between libraries for compatible machine-readable data; and inter-agency and intra-agency coordination and planning activities involving library automation.

The incumbent serves as Computer Specialist performing a variety of tasks in support of library application systems, chiefly for, but not limited to, the text digitizing projects. The goal of text digitizing is to convert valuable agricultural reference literature into a digital, computer-readable format and place this information on optical discs for distribution to the agricultural community.

#### B. MAJOR DUTTES

Acts as project leader and operations manager for NAL's microcomputer-based text digitizing system, with responsibility for project planning, conformance to requirements, adequacy of documentation, and timely and efficient accomplishment of scanning and digitizing tasks.

Supervises staff performing text digitizing scanning and editing tasks.

Coordinates successive steps of project with project team members.

Responsible for evaluating the suitability of data for its inclusion in machinereadable full text databases or other specialty databases.

Evaluates the quality of scanned, computer-generated digitized data for its accuracy, consistency, and content.

Serves as ISD coordinator for participants in various text digitizing projects, including land grant universities and other interested parties, who seek information about or help in using various optical disc-based databases; resolves problems as possible and refers to appropriate staff or outside experts when necessary.

Develops and maintains contacts with officials of NAL, other agencies and information centers, and others whose automation activities bear on those of NAL.

Participates in the activities necessary for the day-to-day operation of the NAL applications systems. This includes problem analysis, documentation review, and test file design and creation.

Provides written monthly reports on the status of all projects and activities for which responsible.



**75** ε4

Performs various other duties as assigned.

#### C. EVALUATION FACTORS

#### 1. Knowledge Required by the Position

In-depth knowledge of advances in computer technology with an emphasis on optical disc developments, image scanning, and text digitizing capabilities.

Comprehensive knowledge of information needs within NAL, USDA, and the agricultural community and relevant sources for this information.

Knowledge of system documentation and project planning practices and procedures.

Knowledge of library operations in a large research library.

Basic knowledge of the USMARC Formats for Bibliographic Data and the USMARC Authorities Format, and ability to recognize departures from the norm in such records.

Knowledge of online computer systems including at least one containing the ACRICOLA database.

#### 2. Supervisory Controls

Works under established objectives with minimal supervision from the Branch Head who, in consultation with the incumbent, provides work assignments and sets deadlines.

Works independently to plan and carry out successive steps of the project in accordance with NAL policy, previous training, and established practices.

#### 3. Guidelines

There are no technical guidelines relating to text digitizing operations. Incumbent is responsible for developing these guidelines and procedures in consultation with others involved in this emerging technology.

Peripheral guidelines include agency regulations, policies, and precedents, National Information Standards Organization (NISO) documents, American National Standards Institute (ANSI) standards relating to information processing and libraries, and appropriate systems or software manuals.

The incumbent receives only general guidance and must have a broad base of knowledge in both computer science and in information processing to interpret guidelines and use judgment and initiative in developing new approaches in situations not covered by existing practices.

#### 4. Complexity

Assignments are extremely complex in that they involve integrating technologically advanced components into previously untested working application systems. Incumbent maintains close coordination with technical



experts and project participants including land grant universities and other government agencies.

Assignments are characterized by the need for substantial analysis and may encompass both bibliographic and non-bibliographic data in a variety of formats and will involve a number of different computer systems, especially in the rapidly evolving field of laser technology.

Assignments are diverse and require a great deal of originality to focus on the problem and develop the best solution. Assignments typically relate to making major modifications to unprecedented complex integrated systems to enhance system effectiveness.

#### 5. Scope and Effect

The work involves developing, maintaining, overseeing the day-to-day operation of NAL's text digitizing projects in support of agricultural researchers and administrators and the agricultural community, and providing user and system documentation and support.

The incumbent serves as the focal point for disseminating research results throughout the agricultural and information processing communities.

#### 6. Personal Contacts

Contacts are with USDA researchers and officials, database administrators, private industry hardware and software vendors and system developers, leaders in agricultural information world-wide, and co-workers.

#### 7. Purpose of Contacts

Contacts are to develop user specifications for databases, to inform contractors of agency system requirements, to acquire information about new systems, and to promulgate information on NAL's digitizing projects to the agricultural information communities. This latter includes giving demonstrations of systems and public speaking ranging from small groups to large audiences.

#### 8. Physical Demands

The work is mostly sedentary. It includes some walking, standing, bending, and the transporting of items such as paper, manuals, and computer printouts.

#### 9. Work Environment

The work is performed in an office setting.



USDA, National Agricultural Library Information Systems Division Database Administration Branch Beltsville, Maryland Library Technician GS-1411-4/5 Anticipated hourly salary: \$6.50

#### A. INTRODUCTION

The Information Systems Division (ISD) is responsible for the design and operation of information systems within the National Agricultural Library (NAL); the development of long-range plans between libraries for compatible machine-readable data; and inter-agency and intra-agency coordination and planning activities involving library automation.

The incumbent serves as a Library Technician performing a variety of tasks in support of the National Agricultural Text Digitizing Program (NATDP). The goal of NATDP is to convert valuable agricultural reference literature into a digital, computer-readable format and place this information on optical discs for distribution to the agricultural community.

#### **B. MAJOR DUTIES**

Prepares documents for scanning into the Optical Disc System. Assembles documents and accurately collates material, checking for completeness, print quality, and presence of Header Sheet.

Scans fully prepared material either manually or automatically, using an optical scanner. Verifies accuracy of each image and initiates rescanning as needed. Operates scanning and quality control equipment using all appropriate controls and software commands, making adjustments as required for each page (brightness, contrast, grey scale, page size, etc.).

Employing guidelines for optical disc document control and identifiers, keys into machine-readable form the appropriate bibliographic retrieval records for each document, including Relational Headers and/or MARC records.

Using appropriate controls and software commands, initiates the process whereby textual data from the scanned, bit-mapped images is converted into machine- readable ASCII. When necessary, delineates picture vs. text "zones" on images, to improve conversion process.

Performs quality control checks on digitized ASCII data to determine accuracy. Corrects errors when necessary.



Maintains a written daily log of material processed.

Performs other related duties as assigned.

#### C. EVALUATION FACTORS

#### 1. Knowledge Required by the Position

Basic knowledge of microcomputer operations and MS-DOS.

Knowledge of keyboarding and data entry procedures.

Knowledge of a standard bibliographic format, USMARC preferred.

#### 2. Supervisory Controls

Incumbent receives guidance from the Operations Supervisor, but is expected to make decisions about routine problems related to data quality. The supervisor will assign material to be processed and scanned and will perform final quality control checks. Incumbent is expected to perform tasks on a timely basis without constant supervision.

#### 3. Guidelines

Incumbent will be trained in the operation of the scanning and digitizing equipment and in the use of the software which will capture and index the data. Guidelines include operations manuals, vendor-supplied equipment and software documentation, and users guides. Verbal and hands-on guidance will also be supplied when appropriate.

#### 4. Complexity

Material to be scanned will be in a variety of sizes, formats, and print qualities. Careful analysis is required prior to scanning, in order to determine appropriate control settings, often on a page by page basis. The technology being utilized is new and complicated; the software involved is continually being updated and is therefore subject to change. Both accuracy and timeliness are critical.

#### 5. Scope and Effect

The work involves preparation, scanning, digitizing, and editing a variety of published literature; manually entering bibliographic retrieval information; and placing the data on optical discs for distribution to the agricultural community as critical reference tools.



#### 6. Personal Contacts

Contacts are primarily with NAL co-workers and managers, but occasionally with visitors from other agencies, universities, and private industry.

#### 7. Purpose of Contacts

Contacts with NAL staff are to discuss work assignments, request guidance, and report status of material to be scanned. Contacts with visitors will be primarily to demonstrate system operations.

#### 8. Physical Demands

The work is mostly sedentary. It includes some walking, standing, bending, and the transporting of items such as paper, manuals, and computer printouts. Incumbent will be viewing a high-resolution computer screen much of the time, which may cause some eye strain.

#### 9. Work Environment

The work is performed in an office setting.



## THE PENNSYLVANIA STATE UNIVERSITY University Libraries

#### JOB DESCRIPTION

#### Position Title:

Digital Scanning Technician (Non-Student Wage: 40 hours/week)

#### Summary of Job:

Provide continuing support for the digital scanning of library collections (books, archival materials and unbound documents) using the Xerox Documents on Demand scanning workstation.

#### Primary Responsibilities:

Prepare materials for hand-placed production scanning to assure quality capture. Create a system structure file (raster document object) for each folder or book to be scanned. Input index (properties) information into a linking system file. Determine and set scanning parameters based on format and material type. Perform production scanning operations as required by the material type. Edit images by selecting new scanning parameters and rescan if necessary. Once materials are scanned, perform quality control inspection procedures on the image file to confirm quality capture.

Print a draft laser copy as needed to determine image quality. If a facsimile reproduction is needed, prepare a production print job ticket and transmit the images to the University Business Services facility for a 600 dot per inch quality DocuTech-produced print. Inspect facsimile prints against the digital image file for order and accuracy. Move image files to optical disks for storage.

Maintain daily statistical data of all scanning activities and jobs completed. Perform weekly file and system back-up procedures. Assist in resolving technical problems with personnel at the University Business Services facility and with Xerox Corporation technical systems staff.

Responsible for the careful handling of fragile and brittle primary source documents, as well as for the security and safekeeping of all system equipment and library collections stored in the Preservation Workroom (Room C7 Central Pattee).

Perform other duties as assigned.



#### Digital Scanning Technician Job Description -- Page 2

#### Requirements:

Keyboard, microcomputer and software applications experience. Extensive knowledge of Microsoft DOS and Microsoft Windows 3.1. Strong written and oral communications skills especially for problem solving on technical matters. Maintain knowledge of methods and procedures in light of the changing technology. Knowledge of library operations and bibliographic control procedures.

#### Supervisor:

Position reports to the Preservation Librarian, Access Services Department.

lsk 3/95





# PROJECT DESCRIPTIONS INCLUDING SYSTEM CONFIGURATIONS & SAMPLE PRINTOUTS OF DIGITIZED MATERIALS



The C.S.S. Alabama will be the subject of the William Stanley Hoole Special Collections Library's first digital imaging effort. The Confederate commerce raider was chosen as a focus for the project because it appeals to a wide range of ages and because the varied nature of Hoole's collection on the ship allows experimentation with scanning both text and graphic images. Andrea Watson and Clark E. Center, Jr., the originators of the C.S.S. Alabama concept, envision users sitting before an on-screen image of a world map. The map traces the journeys of the raider from its 1862 launch at the shipyards of Liverpool, England, to its sinking off the coast of France by the <u>U.S.S.</u> Kearsarge two years later. Navigating the globe with a mouse, users will select from numerous points along the ship's route. These points will be linked to log entries, newspaper reports, historical accounts, and illustrations that correspond to the geographical location. Users will view photographs of Raphael Semmes, captain of the Alabama, and members of his crew. will be able to access the design drawings from which the ship was constructed, read Union spy reports from Liverpool, see models of the ship, and enjoy the score for F.W. Rosier's 1864 song The Alabama. The goal is a virtual recreation of the journey of the Alabama.

Project planners see the <u>C.S.S. Alabama</u> effort as an excellent way to explore the world of library digital imaging. The final product should be a valuable learning tool and an exciting demonstration to show the public the kinds of materials held in Special Collections. The project is, however, only a

beginning in the library's attempt to improve public access through computer technology. The <u>C.S.S. Alabama</u> project will be one of a number of links from a World Wide Web page currently under construction. In the future, patrons will be able to view descriptions of collections, library hours and general information, galleries exhibiting historical and geographical photographs, finding aids for manuscript collections, document delivery information, and the demonstration database of Alabama historical post cards prepared at the School of Library and Information Studies.

Eventually, remote and local users will have access to databases of full-text documents and complete collections of graphic images drawn from the University's unique holdings. The photographic scrapbooks of Alabama botanist Roland Harper and the Alabama Geological Survey photos are two examples of valuable resources of which the public is largely unaware. Digitization would allow world-wide accessibility to these sparsely-used photographic sources. The C.S.S. Alabama project will bring the possibilities and pitfalls of long-range digitization efforts of this type to the fore. It is a preparatory effort toward the University Libraries' goal of a "library without walls."



#### Choice of C.S.S. Alabama materials

Few ships in recent history have captured the imaginations of so many for so long as has the <u>C.S.S. Alabama</u>. Built in secrecy for the Confederacy in the Liverpool shipyards of John Laird Sons and Company, the <u>Alabama</u> became the subject of controversy even as her keel was laid. The Union did not take kindly to this expression of British sympathy for the cotton-producing South, and much diplomatic subterfuge was required to complete and launch "290," the <u>Alabama's</u> nom de guerre. Afloat on the high seas by the summer of 1862, the <u>C.S.S. Alabama</u> harried Yankee traders and took scores of prizes until she was finally sunk by the <u>U.S.S. Kearsarge</u> off the French coast near Cherbourg in June 1864.

The Alabama's brief but brilliant career has been welldocumented for over a century. Accounts of the Alabama's construction and actions appeared in contemporaneous news sources such as Harper's Weekly. The memoirs of her famous captain Raphael Semmes and the reminiscences of her officers John McIntosh Kell and John Low are firsthand chronicles of the Alabama at sea. Official documents of the Confederacy provide further historical data. Professional historians have ruminated at length on the Alabama and her exploits in scholarly articles and monographs. Other writers have created works of more popular appeal, as witness the December 1994 National Geographic feature article "The Wreck of the Alabama: Avenging Angel of the Confederacy." The sheer beauty of the Alabama's bark rigging inspired artists of her era and continues to fascinate modellers In the final analysis, children of all ages love to go down to the sea in ships.

This persistent interest in the <u>C.S.S. Alabama</u> has created a body of knowledge in various formats that reside in discrete areas within the W. S. Hoole Special Collections Library. The formats range from published books, manuscript materials, sheet music, newspapers, maps, color prints, plans, models, and other realia. Thus materials relevant to the <u>C.S.S. Alabama</u> comprise a microcosm of special collections materials the scanning and digitization of which should prove technically instructive as well as a contribution to scholarship.



#### C.S.S. Alabama Information Bank:

an experiment in the scanning and digitization of Hoole Special Collections Library materials

Scholarship is not easy, either mentally or physically. While librarians cannot alter the former, we can use information

technology to greatly ameliorate the latter.

Consider for a moment the traditional approach to research requiring the examination of manuscripts and other primary sources, scarce or unique texts, images, and maps, in sum, the stuff of which special collections are made. First a scholar has to locate materials relevant to his topic. Published reference tools are useful, but often word-of-mouth along the scholarly grapevine provides valuable leads to special collections in libraries and archives throughout the country, and indeed, the Seasoned researchers also understand that because of the scarce and often unique character of these special materials they cannot be allowed to circulate as ordinary library materials do. Consequently, scholars must conduct their investigations not only on site but according to institutional rules, within prescribed This requires a carefully planned trip, taking all these factors into account while attending to sundry personal logistics.

Once inside the library, the careful scholar who wishes to do an exhaustive study of a given topic will often find it necessary to examine items in many different formats, such as print, manuscript, microform, sound recording, etc. using whatever devices that are necessary to access the information therein. These complexities can daunt even the most determined and skilled researchers; the young and uninitiated are all but

excluded.

Clearly, electronic access to special collections materials would minimize the many of the physical impediments to research. Additionally, it would open special materials to scholars at all levels, from the grammar school student studying Alabama history for the first time to the research professor. K-12 schools with electronic information retrieval capabilities could allow students to tap into these diverse scanned and digitized resources and sample as much or as little as their levels of interest and expertise might dictate. Thus the creation of an electronic full-text and graphic information database of a finite group of materials from the W. S. Hoole Special Collections Library is an essential first step toward our ultimate goal of becoming a library without walls.



## Core Materials for a C.S.S. Alabama Information Bank

- I. Books: 23 English-language monographs published prior to 1920 and now free of copyright restrictions, many illustrated with photographs, line art, and maps. These total approximately 5000 pages.
- II. Manuscript materials from two major collections:
  - A. William Stanley Hoole Papers

Box 2248, Folders 2/5.-1-2/5.7 material regarding Hoole's book on Anderson and Edward Anderson photo album, presented July 22, 1864, Liverpool, includes photos of the <u>C.S.S. Alabama</u> crew, friends, and associates made in London or Liverpool during the summer of 1864 (50 cartes de visite; leather-bound with ornamental metal fittings)

Box 2248, Folder 66 typescript of Low's Reminiscences and other newspaper stories

Box 2248, Folder 67 clippings: Liverpool paper, 1904, interview with Low; photocopy, Cape Argus, 1933; Illustrated London News, 1863, and others

Box 2248, Folder 68 photographs of Semmes, Low, Low's pistols, coat, and grave monument

Box 2250, Folder 94 typescript of a Union agent's report on activity in the Laird shipyards; typescript of other spy reports on "290"

B. C.S.S. Alabama Collection - / Collection

Box 1744: manuscript log of the <u>C.S.S. Alabama</u> 1862-1964; manuscript log of Lt. (later Capt.) John Low, kept on the <u>C.S.S. Alabama</u> and the <u>C.S.S. Tuscaloosa</u>, 1862-1863; photos of the masts and rigging of the <u>C.S.S. Alabama</u> and the shipyard model used by Laird

- III. Microforms: 1 microcard and 4 microfilm items
- IV. Music: The Alabama, by F. W. Rosier (st. et music, 4 pages)
- V. Prints: 3 colored engravings of the Alabama at sea



- VI. <u>Harper's Weekly</u>: news items and political cartoons from 1862-1864
- VII. Plans of the C.S.S. Alabama
- VIII. Realia: candidates for the possible use of three-dimensional technology
  - A. model of the C.S.S. Alabama by Dunnam
  - B. crystal engraving of the <u>C.S.S. Alabama</u> by Tuscaloosa artist Harold Herglotz
- IX. Pathfinder to further information:. suggested search strategies in the online public catalog that lead to copyrighted publications, including juvenile literature, e.g.

s=alabama cruiser


s=alabama cruiser--juvenile literature

k=raphael semmes (k search retrieves Semmes as author and subject simultaneously)

k=john mcintosh kell

DRAFT by A. Watson with C. Center 8-2-95





BEST COPY AVAILABLE

# ce 25 cts, riett,

93 Baltimore published by ED.BENTEEN & WT FMAYO New dicleans

#### THE MLEPHANT POLKA.

JULLIEN.





#### Brief Biographical Note

Queen Marie was born on October 29, 1875 in Kent, England to Alfred, Duke of Edinburgh and the former Grand Duchess Marie Alexandrovna of Russia. She was the granddaughter of Queen Victoria. In 1893 Marie married Ferdinand of Romania, and became Queen of the Romanians in 1914. She had six children: Carol, Elisabeth [Lisabeta], Marie [Mignon], Nicolas, Ileana, and Mircea who died at a very young age. During World War I, Queen Marie volunteered as a Red Cross nurse serving sick and wounded Romanian soldiers, many of whom were victims of cholera and typhus epidemics. After the war, she attended the Versailles Conference to help fight for Romanian territorial demands. She died in 1938.

#### Contents of the Album

This photoalbum features photographs of Queen Marie and her family from 1904. There are numerous photos of Marie's children, her friends and relatives, the Royal Family's horses, and the Romanian countryside. There are several portrait-style photographs of Queen Marie taken in Cotroceni, the Romanian Royal Palace located near Bucharest. Also featured are photos taken on a family boat trip on the Danube River. Marie created the album and hand-lettered the accompanying text.

This is one of many albums and scrapbooks that are part of the Queen Marie Collection. Many of these books were so brittle that photographs and clippings had to be removed in order to be preserved. This 1904 photoalbum is one of the few albums left intact. However, it is also quite fragile. Each page of the album has been scanned in order to minimize use of the actual album. This electronic site provides visual access to the album in its entirety.

#### Moving Through the Album

Each page of the photoalbum has been loaded as a separate Web page. To view the contents of the album first click on the image below. This will link you to a grouped listing of album pages. Choose any of these groups of pages, and you will be linked to a numerical list of each page in that group. Once you link to an individual album page, you have a number of options:

- You can move to the next page in sequence.
- You can return to the Contents page.
- You can go to this Introductory page.
- You can go to the Special Collections Home Page.



#### **Future Actions**

This page eventually will be linked to an inventory for the entire Queen Maria of Romania Collection of manuscripts, photos, correspondence, clippings, and personal belongings held by KSU's Department of Special Collections & Archives.





#### Page 66 of album

Go to page 67 of album

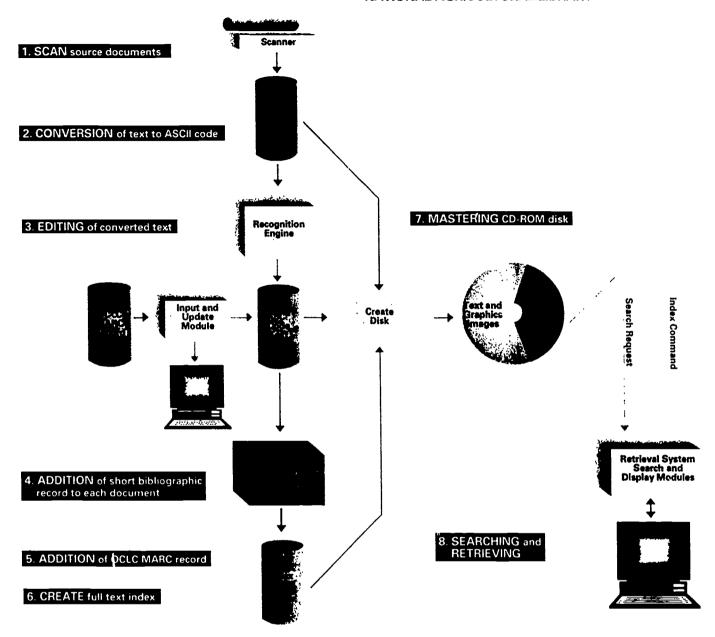
Go to the Contents page

Go to the Introductory page

Go to the Special Collections & Archives Home Page



# Text digitizing at the NATIONAL AGRICULTURAL LIBRARY



### **BEST COPY AVAILABLE**



# NATIONAL AGRICULTURAL LIBRARY National Agricultural Text Digitizing Program Services: Optical Scanning of Agricultural Literature Cost and Time Estimates

#### **ASSUMPTIONS:**

- There will be about 6,000-6,500 pages per CD-ROM.
- Each database will include bit-mapped page images and bibliographic records.
- All page images will be created as Group 4 TIFF images.
- Retrieval software will be Windows Personal Librarian (WPL).
- NAL will donate equipment costs and administrative overhead (approximately \$9,800 per CD-ROM).

#### COSTS:

<u>Task</u>	Cost	•
Data preparation and input, scanning, quality control, and storage on WORM (6,000 pp.), including supervision and benefits	\$ 8,100	
Creation of bibliographic records with descriptive indexing, inclusion in AGRICOLA.* (with abstracts / without abstracts)	\$11,000 /	\$ 9,400
Build database, index with WPL, and premaster to 9-track tape.	\$ 7,200	
Master CD-ROM with 500 copies	\$ 3,500	
WPL Retrieval Software (on CD-ROMs).	\$15,000	
Total for CD-ROM Cost per Page	\$44,800 / \$ 7.47 /	

#### TIME:

Total time: 4 months

August 17, 1992



<sup>\*</sup>No charge for creating bibliographic records if they are already done and in AGRICOLA

### PROGRESS REPORT # 2

15 January to 15 April 1955

To: Department of the Army, Office of Surgeon General. Contract No. DA-49-007-MD-543.

W. D. Salmon, H. E. Sauberlich, E. L. Hove H. D. Alexander and E. J. Day

Department of Animal Husbandry and Nutrition Alabama Polytechnic Institute Auburn, Alabama

Nutritive Value and Long-Range Effects of Irradiated Foods in Animals with Special Reference to Chemical and Nutritive Changes in Vitamins, Choline and Related Nutrients.



#### Abstract

An investigation with wearling rats to determine the overall effect of gamma irradiation (approximately 3,000,000 rep) on the water soluble vitamins of uncooked ground beef is in progress. The first 2-weeks' results indicate the following:

- (1) Rats receiving irradiated meat diets without added vitamin weight supplements consumed less food and gained less/than did those receiving non-irradiated meat diets. This suggests that the irradiation caused some destruction of water soluble vitamins in the meat.
- (2) Rats receiving irradiated meat diets with added vitamin supplements consumed amounts of food and made gains in weight comparable to those receiving non-irradiated meat diets with added vitamin supplements.

#### Progress to Date

A screening test with weanling rats to determine the effect of gamma irradiation (3,000,000 rep) on the water soluble vitamins of uncooked ground beef as well as any overall toxic or other effects that would decrease growth rate is in progress. An additional objective of this experiment is to study technique problems associated with the feeding and storage of fresh meat diets. The composition of the diets is given in Tables 1 and 2.



Table 1

	Percentage	Compos	<u>ition_</u>	of Scr	eening	Test_	<u>Diets</u>		
					Diet_	Number			
	Basal	¥2	A3	A4.	Ā5	A6_	A7	AS	A9
Casein	25.0	23.3	23.3	20.4	20.4	17.7	17.7	10.6	10.6
Lard	19.0	17.0	17.0	15.0	15.0	11.0	11.0	3.0	3.0
Sucrose	47.0	46.3	48.3	46.8	48.8	44.7	46.7	42.2	44.2
Alphacel	2.0	2.0	2.0	.2.0	.2.0	2.0	-2.0	.2.0	2.0
Salts	4.0	4.0	4.0	4.0	4.0	4.0	.4.0	4.0	4.0
C.L. Oil	i. U	1.0	1.0	1.0	1.0	1.0	.1.0	1.0	1.0
Vit. Mix	2.0	2.0		2.0		2.0		2.0	****
Beef		4.4	4.4	.8.8	8.8	17.6	17.6	35.2	35.2

Ground beef was actually added as raw, undried meat, but was calculated on dry basis (100 gm undried meat equals 44 gm of dried meat). Diets were mixed that contained irradiated, non-irradiated, and non-irradiated master control ground beef, comprising a total of 25 diets.

Table 2 Composition of Vitamin Mixture

Vitamin	Amount
	mg/kg of diet
Thiamine	6.0
Riboflavin	6.0
Pyridoxine	6.0
Inositol	1000.0
Ca Pantothenate	30.0
Niacin	25.0
2-methyl-1, 4-	5.0
napthoquinone Biotin	0.5
a-Tocopherol	100.0
Choline chloride	2000,0
Folacin	2,0
Vitamin B <sub>12</sub>	0.03

The vitamins except a-tocopherol were mixed in sucrose so that 2 gm. of the mixture/kg would furnish the desired amounts of vitamins. The a-tocopherol was added to the cod liver oil for the vitamin supplemented diets.



#### TWO NEW SOIL THERMOMETERS'

#### J. C. Russel and E. G. Jones<sup>2</sup>

A new type of recording soil thermometer has been described by Keen and Russell (2). This was devised by A. D. Hall and has been in use at Rothamsted for over ten years. The expanding element of the thermometer is a 12-foot pipe of iron inside of which is a rod of zinc. The iron and zinc are attached at one end. At the other end a recording clock is rigidly fixed to the iron pipe and the recording arm on the clock is attached to the zinc rod. The relative expansion of the one metal to that of the other, when properly magnified by levers, is sufficient to indicate temperature differences of .5° C. The pipe is buried at any desired depth below the surface and the clock is set up in a masonry lined pit. A 1/2 inch bar of zinc and an iron pipe of 11/4 inch external diameter were used.

#### A NEW METAL THERMOMETER

On investigating the possibility of the construction of such a recording thermometer to use in connection with nitrate studies in progress at this Station, it was found to be impossible to get a zinc rod. There is no other metal which has a high enough coefficient of expansion and sufficient rigidity to be used as a substitute for zinc without increasing the length of the pipe or the complexity of the recording lever system to an impractical degree. However, it was found that a combination of brass and Invar metal is practically identical with iron and zinc for use for differential expansion with temperature changes. Invar metal, an alloy of iron and nickel, is peculiar for its low coefficient of expansion. Its rigidity is equal to soft steel and its hardness permits it to be threaded and drilled with satisfaction. It does not corrode as readily as does iron or zinc. A rod of Invar metal inside a brass pipe has a further advantage over zinc in iron in that temperature lag from pipe to rod is practically insignificant.

Table 1 shows a comparison of the properties of iron, zinc, brass, and Invar. (1).

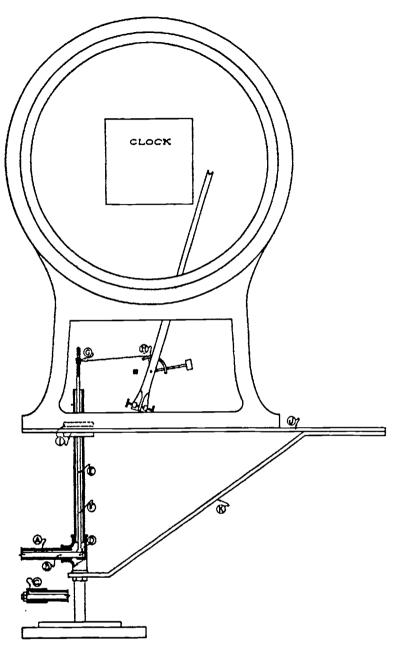
TABLE 1.—Showing certain physical properties of Invar metal, iron, sinc, and brass.

Metal	Coefficient of expansion	Modulus of rigidity Dynes per sq. cm.	Young's modulus Dynes per sq. cm.
Iron	.12 X 10-4	8.0 x 10 <sup>11</sup>	20 X 10 <sup>11</sup>
Zinc	.26	3.4	9
Brass	.19	3.7	9
Invar	.000	5.6	14

\*Contribution from the Department of Agronomy, University of Nebraska, Lincoln, Nebr. Received for publication December 10, 1924.


"Associate Professor of Soils and Graduate Assistant, respectively.
"Reference by number is to "Literature Cited," p. 99.





 $\mbox{\bf Fig. i.}$  Showing construction of new metal thermometer and attachment to recording apparatus.





# National Library of Canada Electronic Publications Pilot Project

The National Library of Canada (NLC) has initiated the Electronic Publications Pilot Project (EPPP) to identify and to understand issues that libraries will encounter in handling electronic publications and online collections. The Project began in June 1994 and is expected to end in April 1995.

As a priority, the EPPP will incorporate a small number of formally published Canadian online journals. These journals are being acquired, catalogued, and permanently stored at the NLC. Public access is being provided on the Internet through Gopher and the World Wide Web. EPPP cataloguing entries, including the Uniform Resource Locators (URLs) of EPPP titles are available on NLC Systems including AMICUS.

The Project will deliver recommendations for NLC policies in the areas of acquiring, cataloguing, storing, preserving, and providing service for electronic publications. Issues such as copyright, security, royalties, billing and technical standards will also be addressed.

A final report which highlights issues encountered during the course of the Project and which makes recommendations for the effective handling of electronic publications at the NLC will be written. This report will be made publicly available upon its completion.

The Electronic Publications Pilot Project is intended to be a first step in planning for using the AMICUS Library System to manage full-text electronic publications at the National



National Library of Canada

Library of Canada.

# Canadian Electronic Publications in the project are organized here by:

- □ Title
- □ Subject
- ☐ Title keyword search
- ☐ Archive keyword search

The NLC would like your comments on the online presentation of these journals. As well, we would like your comments on any aspect of the treatment of electronic publications in libraries.

Send comments to:

nancy.brodie@nlc-bnc.ca

or

Nancy Brodie

National Library of Canada Phone: (613) 995-4135 395 Wellington Street Ottawa, ON KIA ON4

Fax: (613) 996-7941

# Electronic Publications Title List

Ш	Ability Network
	The Anarchives (text)
	Annual Report, National Library of Canada
	Axe
	Big Dreams
	Big Dreams - Back Issues (95-11-07)
	Branchez-Vous!
	Canadian Journal of Educational Administration and Policy
	The Children's Reader
	Chorus: Academic & Educational Computing in the Humanities
	<u>CM</u>
	Conférences de la Bibliothèque nationale du Canada
	Conférences de la Bibliothèque nationale du Canada
	Conférences de la Bibliothèque nationale du Canada  Cropduster
	Conférences de la Bibliothèque nationale du Canada  Cropduster  CTHEORY
	Conférences de la Bibliothèque nationale du Canada  Cropduster  CTHEORY  The Daily
	Conférences de la Bibliothèque nationale du Canada  Cropduster  CTHEORY  The Daily  Discorder
	Conférences de la Bibliothèque nationale du Canada  Cropduster  CTHEORY  The Daily  DiSCORDER  The Disseminator (html)



National Library of Canada

L'écrit en rose
FLASH INFORMATION
Flash réseau
Flash réseau (html)
Government Information in Canada/Information Gouvernementale au Canada
green Cart
<u>IDFORUM</u>
infoCycle
Information, Communication and IDRC
Information, Communication et le CRDI
InterFace Magazine
Interface Magazine - Back Issues (95-11-10)
International Teletimes (html)
International Teletimes (html) - Back Issues (95-11-06)
International Teletimes (text)
Lecture Series at the National Library of Canada
Liaison (Edition français)
Liaison (English edition)
Liste Hebdomadaire
Literary Speakers at the National Library of Canada
<u>Mediatribe</u>
National Library News



National Library of Canada

National Library News (html)
Network Notes
Network Notes (html)
Nouvelles de la Bibliothèque nationale
Nouvelles de la Bibliothèque nationale du Canada (html)
NWHQ
NWHQ - Back Issue (95-12-08)
The Proofreader
Le Quotidien
Rapport annuel, Bibliothèque nationale du Canada
The Reader
Report of the Nova Scotia Auditor General
Séances de lectures de la Bibliothèque nationale du Canada
StageWorks
Surfaces
Theory and Applications of Categories
Weekly Checklist
What's Up Doc?



#### PENN STATE UNIVERSITY LIBRARIES' DIGITAL PRESERVATION PROJECT

# FACT SHEET: ANSWERS TO FREQUENTLY ASKED QUESTIONS (FAQs)

#### What is the Digital Preservation Project?

The University Libraries' Digital Preservation Project was launched in June 1992 as a demonstration project to test the feasibility and improved accessibility features of digital technology as a preservation and access option for archival materials.

#### What are the goals of the project?

Specific goals of the project are: 1) to test the ability to create similar digital images from a variety of source documents; 2) to reconfigure portions of a dispersed archival collection while maintaining the original file integrity; 3) to transmit digital files over data networks; and 4) to provide print-on-demand capabilities.

#### What is the time frame of the project?

The project started in June 1992 and continues.

#### How is the project funded?

For the time period June 1992 through December 1994, the project was funded in part by the Commission on Preservation and Access, the Xerox Corporation and the Pennsylvania State University. Since, January 1995, the University Libraries have provided financial support for project staffing, equipment and supplies.

#### What collections were targeted for the project?

Two heavily used archival collections were targeted for the project: the Steel Workers' Organizing Committee (SWOC) Papers and the Pennsylvania Agricultural County Agent Report collection.

#### What are the size and condition of the collections?

The SWOC collection, dispersed among six separate collections, dating 1936-1941, contains over 14,000 fragile loose materials including typewritten reports and letters, newspaper clippings, hand-written correspondence and memorandums.

The Pennsylvania Agricultural County Agent Report collection encompasses more than 315,000 brittle pages consisting of weekly statistical reports, letters, log books, and photographs from each of the sixty-seven counties. The time period of collection spans seventy years, 1912-1983.



### Who is the system vendor?

Xerox Corporation.

### Describe your project system configuration.

At the University Libraries' site a single digital image workstation has been installed. System components include a Xerox WG-40 high resolution scanner; a Compaq ProSignia 486/33 Model 1050 (with 16 MB of RAM) platform capture/access server workstation; a 19" dual page monochrome high resolution monitor; a Sony 5.25" magneto optical disk drive; and a Xerox 4030 laser printer.

Xerox Documents on Demand system software is used to control the scanning, compressing, indexing, storing, retrieving, and transmitting of print requests. Specific software components include Xerox Documents Management Services, DOS/Windows operating system, Beame & Whiteside TCP/IP Communications Software and Gupta SQLBase for Windows.

Across campus at the Business Services site the system architecture consists of a Xerox Production Publisher (DocuTech) and the Xerox Production Printing Service software residing on a Soleil 0.9 Production Printing Server front end processor (a Sun SPARC system). The Soleil server provides the network connectivity and PostScript conversion for the print requests sent to the DocuTech. The DocuTech produces high resolution quality prints at 600 dots per inch.

All equipment components at the University Libraries' site and at the Business Services facility are linked to the Penn State Data Backbone.

### What level of staff are involved in scanning?

Currently, one part-time wage staff is engaged in the document preparation, scanning and quality control inspection of scanned images. A total of 40 hours a week are spent on production scanning and other system-related tasks.

### How long did it take to reach production stage?

After the initial on-site training by Xerox personnel, an additional two week period of experimentation and practice was necessary before the staff reached full production scanning.

### What are the best settings for text/line art, faded text and photographs?

Text/line art documents can be described as original documents that consist of solid lines, handwritten strokes, typewritten documents, straight text, and line figures (charts, logos and drawings). These documents are scanned using the Text/Line Art setting and enhanced by manipulating the darkness, sharpness, light text, reduce paste-up, reduce background and invert images scanning control options.



For example, to capture a faded text in pencil: select the light text option to capture more clearly the faded notes in pencil and use the darkness and sharpness options to enhance the amount of black in the image and the degree of crisp detail.

Photographs, or continuous tone originals, consist of different shades of gray and varying degrees of tonal quality. Photographs are scanned using the Photograph setting and are enhanced by choosing the appropriate darkness, contrast, sharpness, halftone screen, descreen, reduce moire, reduce background, invert image, highlights, midtones and shadow controls to capture a quality image.

### What level of resolution is used when scanning?

Source documents are scanned at 600 pixels per inch.

### What level of indexing is performed?

Manual indexing of author, title, keywords and dates are input for each document folder represented in the collection.

### What is the scanning rate?

For archival materials: 75 pages per hour (variety of formatted text)

For bound materials: 115 pages per hour (similar text)

For disbound/loose materials: 130 pages per hour (similar text)

### How many pages have been scanned to date?

As of December 15, 1995, 134,941 pages have been scanned from the two archival collections: PA Agricultural County Agent Report Collection and the Steel Workers' Organizing Committee (SWOC) Papers.

### How many images can one optical disk hold?

Each disk can hold 644 MB or approximately 2500 pages depending on the density of the images scanned. The higher the density of an image, the more memory required for storage.

For more information on this project contact:

Sue Kellerman, Preservation Librarian
The Pennsylvania State University
E506 Pattee Library
University Park, PA 16802-1895
phone: (814) 865-1858 fax: (814) 863-7293
e-mail: lsk@psulias.psu.edu



### THE PENNSYLVANIA STATE UNIVERSITY

### University Libraries' Digital Preservation Project Conversion Workstation

### Capture Station

### Hardware:

Compacq ProSignia 486/33 Model 1050, 16 MB memory, 1.05 GB hard drive, 3.5" 1.44 MB floppy disk drive, 5.25" 1.2 MB floppy disk drive

Xerox WG-40 high resolution scanner, 11" X 17" flatbed platen

Cornerstone Dual page 120 19" monochrome high resolution monitor

Compacq serial mouse

Netflex Ethernet interface card

Xerox 4030 laser printer

### Software:

Microsoft DOS version 6.0

Microsoft Windows version 3.1

Xerox Documents on Demand software

Beame & Whiteside TCP/IP communications software version 3.0

Gupta Technologies, Inc. DBMS software

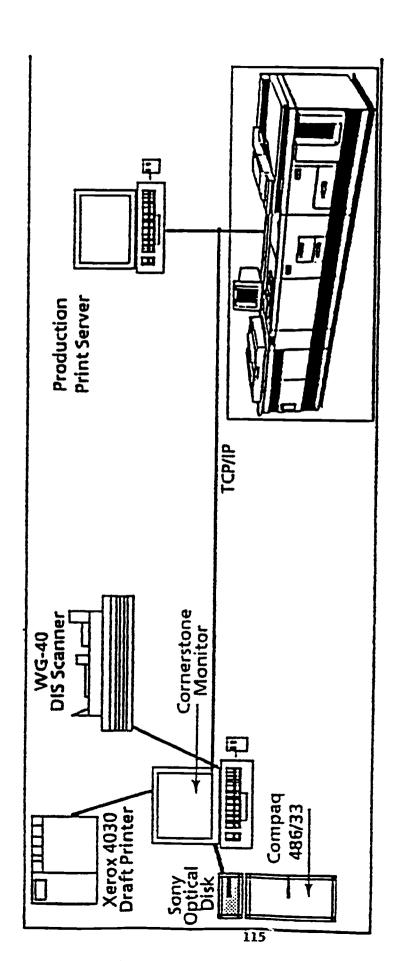
PC-NFS connectivity software

### Optical Storage Sub-system

Sony 5.25" Optical Drive

Sony 5.25" rewritable magneto optical disks (EDM-1DA0SA)





# University Libraries System Configuration



()

# THE PENNSYLVANIA STATE UNIVERSITY University Libraries

# DIGITAL SCANNING OPERATIONS Guidelines and Parameter Settings

The following are "ball park" scanning parameters we have found most useful when scanning a variety of source documents.

### TEXT/LINE ART

When scanning printed text on white paper use:

Initial settings:

Darkness: -10 Sharpness: -1

If text is light (faded) select "MORE" and choose Light Text from the options listed in the open window. Once Light Text is chosen, close the window. The normal scan tool window will then appear. Select Rescan. Adjust parameters until desired image is captured.

### **PHOTOGRAPHS**

When scanning black and white photographs or continuous tone use:

Initial settings:

Darkness: -2 Contrast: -1

Sharpness: +5

Select "MORE" to get additional options:

Halftone: 106
Highlights: +5
Midtones: 2 or 3
Shadows: -5

Select reduced background: X (in box)

We have found that making adjustments to Darkness, Contrast, Halftone and Midtones will enhance image capture. Make adjustments in <u>small</u> increments. Be very patient when scanning photographs!!

Note: The Fine Halftone setting works best for glossy magazine-type photos. Use the same parameters as for Photograph but select "MORE" to choose different Descreen settings of 106, 120, or 133.



### Page 2 — Guidelines and Parameter Settings

### **COURSE HALFTONE**

When scanning black and white illustrations/photos from newsprint (not line art) use:

Initial settings:

Darkness: -10 to -15 Contrast: -1 to -2 Reduce Moire: 1 to 3

Again, make adjustments in <u>small</u> increments to enhance the capture of these image types.

For more information on image quality and enhancement see *Image Quality Features*, XDOD Documents on Demand, Section 7, Xerox Corporation, June 1994.

lsk 7/95



AN ORGANIZATION FOR AGRICULTURAL IMPROVEMENT

### ALLEGHENY COUNTY FARM BUREAU

HEADQUARTERS
PITTSBURGH COMMERCIAL CLUB
FIRST NATIONAL BANK BLDG.

CO-OPERATING WITH

THE PENNSYLVANIA STATE COLLEGE

UNITED STATES DEPARTMENT OF AGRICULTURE

COUNTY AGRICULTURIST SERVICE FREE

PITTSBURGH, PENNSYLVANIA

nesessary

COI OOI 1 AVAILADI

 $\mathfrak{L}\mathfrak{Z}\mathfrak{Z}$ 

RIC

### AN ORGANIZATION FOR AGRICULTURAL IMPROVEMENT

### ALLEGHENY COUNTY FARM BUREAU

CO-OPERATING WITH

HEADQUARTERS
PITTSBURGH COMMERCIAL CLUB
FIRST NATIONAL BANK BLDG.

THE PENNSYLVANIA STATE COLLEGE
UNITED STATES DEPARTMENT OF AGRICULTURE

COUNTY AGRICULTURIST

SERVICE FRE

PITTSBURGH. PENNSYLVANIA JUNE 15, 1915.

-9-

- 1. Farm visits and evening meetings.
- 2. Good Roads Day May 26th.
- 3. Farm Bureau Exhibit at pittsturgh Commercial Club Carnival.
- 1. From the very first I have been requested by the formers to hold evening mentings. These meetings were usually accompanied by firm visits in the afternoon. Since january 1, 1915, I visited 82 forms and spoke at 123 meetings with a total attendance of 5017. This kept we busy nearly every evening throughout the winter and served a great many farmers. The farm visits aided the farmer directly.
- 2. A Good "Roads Day organization was perfected with the negessary officers. \$ 1500 was raised to may advertising expenses and by tools. Over 150 toad machines and several drags were used. In all 5000 to 6000 people volunteered on that day. The results are lasting and insure holding a similar day next year. To work was done on the imporved roads and dirt roads, (1200 miles in County) were the only ones touched.
- 3. A large number of country and city people visited the Farm Bureau exhibit at the "Mair In U. F. A. Prosperity Carnival" in East Ind.

  Pittaburgh. The exhibit was of an educational type and served as a bureau of information for many people desiring advise on agriculture problems.

124

These projects are the most important since January 1 1915.



### ANNUAL REPORT

of

# ALLEGHENY COUNTY AGRICULTURAL EXTENSION ASSOCIATION



Strawberries from Soergel Demonstration Patch.

Coursesy Presburgh-Sun Telegraph

For the Year 1930

Enhanced Image Printed on Xerox DocuTech



### JOHN NOLEN'S MADISON: A MODEL CITY

An imaging project of the General Library System of the University of Wisconsin-Madison

### **Background**

Nolen's 1911 report to the Madison Park and Pleasure Drive Association is a preeminent example of the urban landscape movement at the turn of the century. The General Library System decided that its importance, along with increasing recognition of Nolen's work both nationally and internationally, merited increased availability through electronic technologies. The book is the first in the Libraries' recently established program of digitizing significant cultural works, ensuring both their preservation and their accessibility.

### **CD-ROM Version**

Besides its importance in the history of design, the book presented a variety of challenges for reformatting, including a mixture of text, half-tone illustrations, three oversized maps, and other line art.

Several techniques were involved in reformatting the book. First, each page was converted to a digital image file using a Kodak DCS 420 Digital Camera and Adobe Photoshop 3.0. Pages were captured at a resolution of approximately 200 pixels per inch. Maps were captured at lower resolutions. The resulting images were combined into a single file using Adobe's Portable Document Format, which provides a variety of tools for browsing and creating links in a PDF file. The combination of camera and software allowed retention of the exact layout and formatting of the original book. The resulting product can be made available to users on compact discs.

### Web Version

Another version of the book makes use of the rapidly expanding World Wide Web technology. This approach provides a text-searchable product. The existing images from the digital camera were used to provide the in-line and externally linked illustrations. Pages were scanned at 300 pixels per inch on a flatbed scanner and fed through optical character recognition software to produce plain ASCII text files. The files were corrected and marked up using HTML 3.0 standard in order to integrate the images into the text and create hypertext links for convenient browsing. Still under development, the Web version will be made publicly available later this summer.

### Contacts

Sandra Paske, Preservation, (608/262-2332), paske@doit.wisc.edu Peter Gorman, Automation, (608/265-5291), pcgorman@facstaff.wisc.edu



### Yale University Library Project Open Book

Project Open Book is a research and development program that is exploring the feasibility and costs of large-scale conversion of preserved material from microfilm to digital imagery.

Conversion: Create a 10,000 volume digital image library through conversion from microfilm. Evaluate issues of workflow, quality, and cost.

- Distributed Physical Access: Enhance physical access to the 10,000 volume digital library by providing distributed access over the Yale campus network. Eventually, access over the Internet will provide access to scholars and students world-wide.
- Intellectual Access: Enhance intellectual access to the 10,000 converted volumes through the creation of document structure and page number indexes. This will enable the scholar to go directly to a particular page or document structure element, such as a table of content. Full-text conversion via optical character recognition is not a part of the project.

### Phased Approach

Project Open Book has and is unfolding in a sequence of phases, designed in part to allow the project to evolve as digital image technology changes. In the first phase of the project—the organizational phase—Yale conducted a formal bid process and selected Xerox Corporation to serve as its principal partner in the project. During the second phase—the setup phase—Yale acquired a single integrated conversion workstation, including microfilm scanning hardware and associated conversion and enhancement software; tested and evaluated this workstation; and made the transition to a fully engineered production system. In the third phase—the production-conversion phase—Yale is in the process of converting 3,000 volumes from microfilm to digital imagery, indexing the digital files using Xerox document structure software, cataloging the image files in Yale's bibliographic database, and storing the files on optical disks housed in a jukebox. Future phases will complete the conversion effort, evaluate the quality and usefulness of the digital library, and provide pubic access to the system.

### Reports on Project Open Book and Digital Preservation

- Waters, Donald J. From Microfilm to Digital Imagery. Washington, D.C.: Commission on Preservation and Access, June 1991.
- Waters, Donald J. *Electronic Technologies and Preservation*. Washington, D.C.: Commission on Preservation and Access, June 1992.
- Waters, Donald J. and Shari Weaver. *The Organizational Phase of Project Open Book*. Washington, D.C.: Commission on Preservation and Access, September, 1992.
- Conway, Paul and Shari Weaver. *The Setup Phase of Project Open Book*. Washington, D.C.: Commission on Preservation and Access. June 1994.
- Conway, Paul. "Digitizing Preservation: Microfilm and Paper Go Electronic." *Library Journal* (February 1, 1994): 42-45.
- Conway, Paul. "The Implications of Digital Imaging for Preservation." NEDCC Technical Leaflet, June 1994.



### Project Open Book Equipment Configuration

### • Processing Station (3)

### Hardware:

Compac 486/60, 16 MB memory, 1.05 GB hard drive, 3.5" 1.44 MB floppy disk drive, 5.25" 1.2 MB floppy disk drive

Cornerstone Dual Page 120 19" monochrome monitor

Serial mouse

Netflex Ethernet interface card

Xionics Turbo Graphics accelerator board

UltraStor SCSI controller board

Xerox 4030 II laser printer

### Software:

Microsoft DOS ver. 6.2

Microsoft Windows ver. 3.1

Xerox Documents on Demand ver. 2.5.1

Xerox Postscript Integration System software

Gupta Technologies, Inc. SQLBase ver. 5.1.4

Beame & Whiteside TCP/IP communications software ver. 3.0

Sequoia Scanfix for Windows ver. 2.30

### Microfilm Conversion Sub-system (1)

### Hardware:

Mekel Engineering 400XL Microfilm Digitizer with 55 MHz camera crystal Hewlett Packard LaserJet III

### Software:

Amitech Turbo Scan ver. 3.0

IPT Scan Optimizer ver. 6.0

### • Optical Storage Sub-systems

### Hardware:

Sony 5.25" Optical Drive

Hewlet Packard Optical Disk Library (jukebox), Model 40T

Sony 5.25" 1.3 gb Magneto Optical Disks (EDM-1DA0s)

### • Document Server Sub-system (1)

### Hardware:

Sun Sparc Station Model 10

External 535 mb auxilliary hard drive

External CD ROM drive

External 4 mm tape drive

### Software:

Solaris 1.1.1 Revision B operating system (SunOS 4.1.3)

MastarMind ver. 2.1 file management system



• Microfilm Technical Inspection Station Hardware:

X-Rite Model 301 Densitometer Flourescent Lightbox Set of Film Rewinds (manual) 8x and 15x Magnifying Lupe Calculator

The following technical manuals document the operation of the hardware and software components of Yale's digital imaging system.

- Operating Instructions and Maintenance Manual for the Mekel M400XL Microfilm Digitizer, Manual #5052, 1989. (Mekel Engineering, Inc., Diamond Bar, CA)
- Amitech Turbo Scan Software, V3.0. Installation and Operation Manual. (Amitech Corporation, Fairfax, VA)
- IPT Scan Optimizer, V6.0., 1991. (Image Processing Technologies, Inc., Vienna, VA)
- Xerox Documents on Demand, V2.0C, 1994. XDM/XQM User Guide. (Xerox Corporation, Webster, NY)
- Beame & Whiteside Software, V3.0c, 1993. (Beame \$ Whiteside Software, Inc., Raleigh, NC)
- MastarMind Version 2.1 for SUN, 1994. (QStar Technologies, Rockville, MD)
- Xerox DocuWeb User Guide 1.0, 1995
- Xerox Documents on Demand User Training Program Manual, V2.0, 1994
- Xerox DocuWeb User Training Program Manual, V1.0, 1995



### **KEY**

### **Equipment Configuration**

- A. Microfilm Scanner
- B. Image Optimizer
- C. Scanning Work Station
- D. Optical Disc Drive
- E. Indexing Work Station
- F. Quality Control Work Station
- G. File Management Work Station
- H. Microfilm Cleaner
- I. Optical Disc Jukebox
- J. Shared Hard Drive
- K. Document Server
- L. Microfilm Reader
- M. Densitometer
- N. Film Inspection Light Box
- O. Office Personal Computer
- P. DocuWeb Hard Drive
- Q. Ethernet Sub-net Hub
  - Other: (1) Telephone
    - (2) Printers

### Furniture Configuration

- 1. (1) Desk
- 2. (12) Tables
- 3. (2) Filing Cabinets
- 4. (1) Supply Cabinet
- 5. Multiple Book Shelves
- 6. (1) Paper Recycling Bin
- 7. (2) Trash Cans
- 8. (1) Set of Microfilm Reels
- 9. (16) Office Chairs

### Room Dimensions - (in feet and inches)

**Total Room Space** 

22' x 24'9"

Office Space

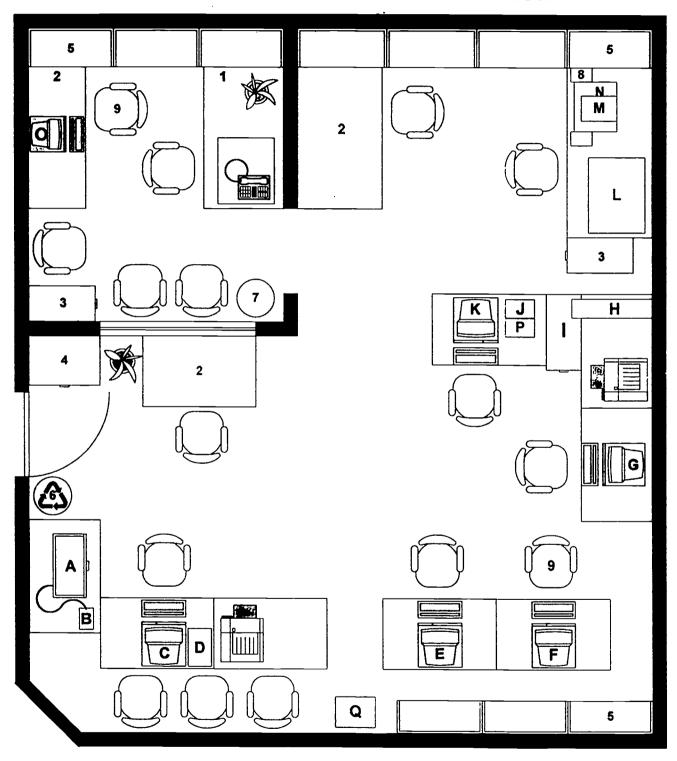
8'10" x 10'4"

Ceiling Height

9'5"

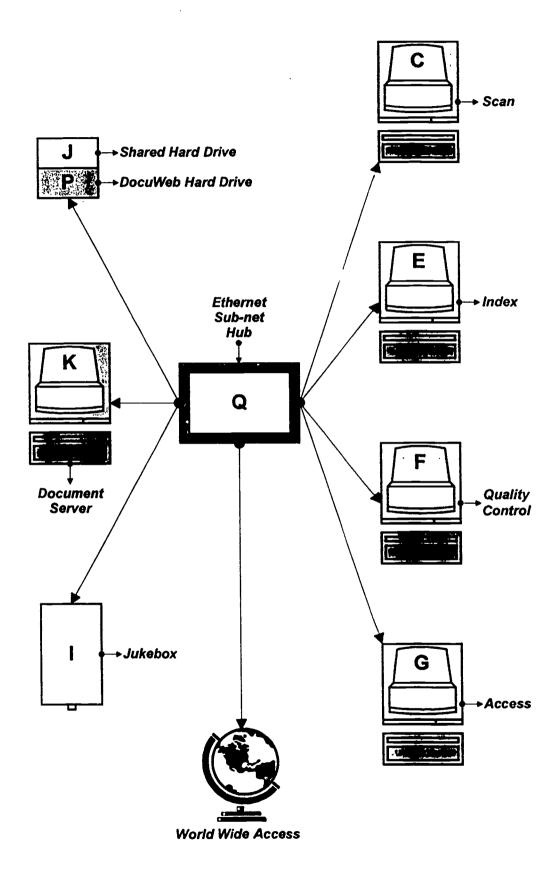


# PROJECT OPEN BOOK FLOOR PLAN - ROOM CONFIGURATION

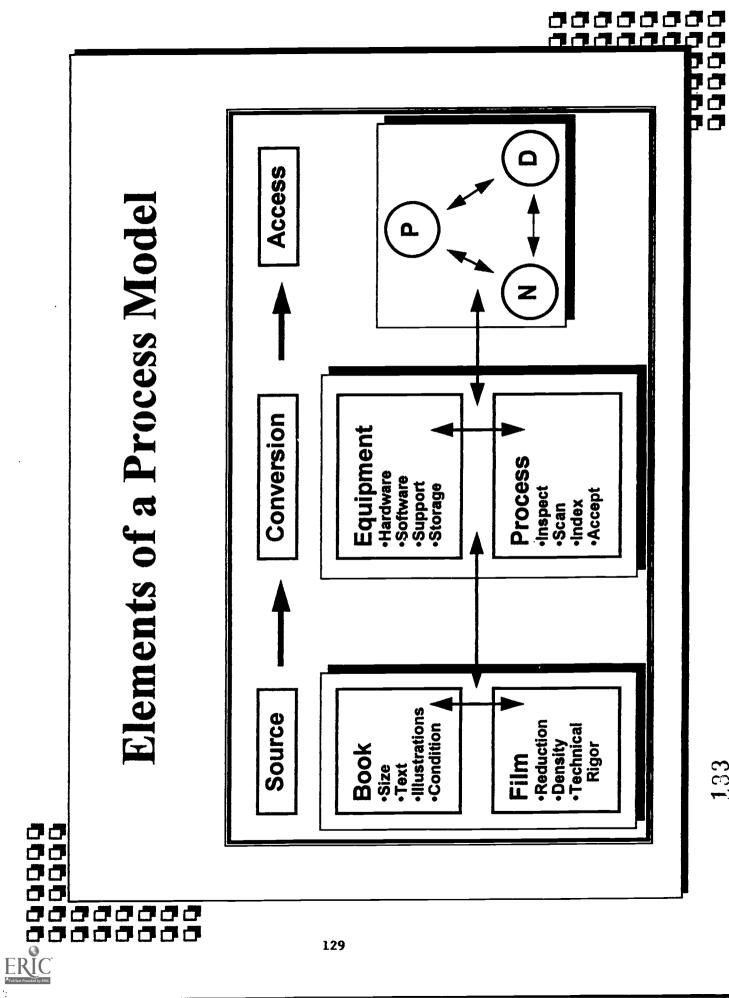




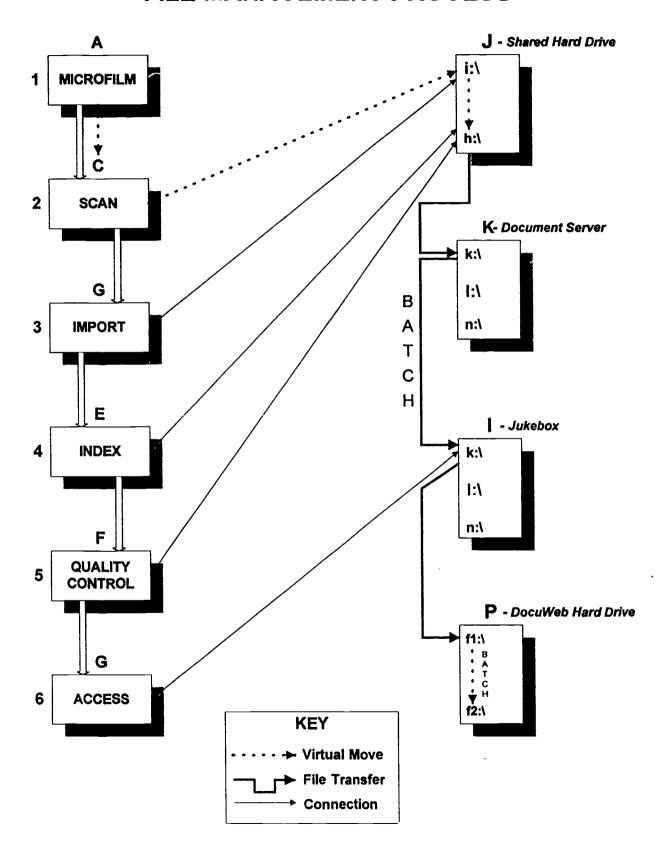
### **LOCAL AREA NETWORK**







### **FILE MANAGEMENT PROCESS**





Yale **Project Open Book Document Conversion Worksheet** Orbis# N# Call Number: Number of images Scanned: Title: Total File Size (megabytes): Author: Batch File: N# - (?????X??) Pub. Date: No. Vols.: Date: Format: Book Serial Pam Newspaper RDO File: Orbis# - (Y???????) ille Leon in the Date: H:\ Optical Disk File: Orbis# - (BAT??\Y??????) Neg. Film Type: Pos. Com. Date: Orientation: Cine Comic CON File: Orbis# - (webcol??\Name?\Y??????) Contrast: High Low Brown Date: Print Type: Thin Normal Thick Project Cade information Normai Measure: **Print Size:** Large Small Directory Information (Jukebox) - Key Words (??MP??) Condition: Clean **Noisy** Marginal Illustrations: Line-Half-Map-Photo-Chart-Other: L Drive: Directory Information (Disk Array) - Key Words (CL: ?) Density Readings (3): F Drive: CL: **Average Density:** Last Page Number: Conversion (tif - gif) Resolution (dpi): NAME OF THE PARTY Reduction Ratio: Filters: Sens: WinSz: Thick: **Optimizer Preset:** Thr1: Thr2: Contrast: Brite: Control of the second s Comments Inspection 2a. Scan Benchmarking 2b. Scan Setup 2c. Scan Continuous 2d. TurboScan Quality Control 3. File Management and Transfer 4a. Indexing: Pagination 4b. Indexing: Structuring 4c. Indexing: Orbis Cataloging 5a. Quality Control 5b. Registration 5c. Move to Optical Disk 6a. Copy to Disk Array 6b. Conversion from tif to gif File **DocuTech Printing** Terror (1). No Table of Contents (10). Cropped Text (2). No Page Numbers (11). Latent Images (3). No Page: Insert Blank After Page# (12). **Smudged Text** (4). Splices After Page# (13). Ink Blotches (5). Skewed Pages (14). Mold Patches (6). Pages Vary in Contrast (15). Ripped Pages (7). Faded Text (16). Curved Text at Binding

(8). Tight Margins:

**Binding** 

(9). Noisy Margins: Top-Bottom-Left-Right-All

(17). Blurred Text on Microfilm

(18). Inconsistent Margins on Microfilm

# DSE -- D:UMPORTITHESCOT.RDO

Help Options Scan Image Style Structure

CONTENTS.

ALTITUDE OF MOUNTAINS, Page alt. TABLE OF DISTANCES, Page xxii. SCOTLAND, NAME OF, Page 1. RAILWAYS, Page xxxl. GLOSSARY, Page xxiil PREFAUR, Page vil.

# EDINBURGIT.

Edinburgh and its Vicinity, page 9.—Public Buildings...Guide to the City...Remarkable Objects in the Vicinity...Daimeny Park...Hopturn House...Roalin Castle and Chapel...Hawthornden...Meiville Castle...Inlikaith House...Newhattic Abbay...Delbousis Castle...Oxunford Castle...Crichton Castle...Dishot...Bisch Castle...Bisch Castle...Bisc -- Hermitage of Braid-- Drughonn-- Habbie's How--- Woodhoundee. Newhall—Penioulk Houms.

# FIRST TOUR.

To Stirling, the Tecesche, Loch-Kathine, Loch-Rark, Loch-Tay, TAUMOUTH, DUNKIED, PRICE, AND KINKOSS, Page 41.

Correctivities—Kirklisten—Linlishyew and Palace—Torphichen—Pel-kirk—Carron Iron-works—Hamoskhurn—St. Nailan's—Stirling— Rambling Bridge—Dunfernline—Inverteithing—North and South Quocusforry—Dundas Castle. Dwine — Callander — Bracklinn Bridge — Loch-Vennachar — Glen-Finlas — Lock-Achray — The Trusachs — Ben-Venue — Ben-An — Loch-Katrius — Boute from Loch-Katrine to Loch-Lomonil — Pare of Leny -Lochenhend-Killin-Loch-Try-Kennore-Trymoutli-Aber-teldy-Ivakold-Ferth-Exemines from Ferth-Bone-Methron Castle-Lynodoch-Lancarty-Kinfauss Castle-Abensethy-Falkland Village and Paleco...Pitteethly....Invariay....Dupplie Castle......Kinrose-shire)....Caldron Lim.... Viow from Stirling Cantle... Dunhlane... Ardach... Bridge of Allan

BEST COPY AVAILABLE IIIXXXIII IIXXX 🔟 III/XX III **■**XXVII XIXX 🖾 IXXX 🔟 **VIXX** □ IXXX 🔟 XXX IIIXX回 **∆XX** IIIXX 🔟 IXX回 IXX @ Mountains in Scotland Railways in Scotland - + Second Tour + Introduction - Distances Glossary + Guide Map - + First Tour + Title Page - Contents View + Preface Lree

die Genossenschaft nun auch in der Wasserbeschaffung vor neue Fragen, da das alle Rohrnetz nur für das alle Land berechnet ist und das neue Land nicht ohne großen Druckverlust angeschlossen werden kann.

Große Auswendungen erforderte auch das Wegenes. Die Saupsverkehrswege wurden durch die Ansuhr von Dünger für die Heimstätten und von Baustoffen für die nach und nach entstehenden Häuser stark in Anspruch genommen. Jum Befestigen der Wege half man sich in den ersten Jahren mit Bauschult, was aber immer nur kurze Zeit vorhielt. Im zweisen Jahren mit Bauschult, was aber immer nur kurze Zeit vorhielt. Im zweisen Jahren mit Bauschult, was aber immer nur kurze Zeit vorhielt. Im zweisen Jahren mit Roblenschlacke Eisenschlacke, die von einer Oranienburger Fabrik leicht zu haben war, ein sesser Fahrdamm geschaffen, der sich nach Ueberschultung mit Rohlenschlacke oder Rachelschult als dauerhaft und brauchdar erwiesen hat. Fuswege nach städischer Art und mit Spalisseinen gepstasserie Straßen waren einesseils zu kostspielig und andernseils bei der weitläusigen Bedauung und dem entsprechend geringen Verkehr auch nicht noswendig. Ist es doch möglich, die wenig besahrenen Seisenwege auch im Sommer als grüne Rasenstächen zu halten, die dann nicht nur sur für die Ziegen, sondern auch für die Augen von Menschen mit ein wenig Sinn für einsache Naturschönheit eine grüne Weide bilden.

Bei der Gründung der Siedlung war in der Umgebung Oranienburgs noch keine größere Erwerbsobstanlage vorhanden. Erst in späteren Jahren enistanden solche in der Gemarkung, die zum Teil nach Edener Vorbild angelegt wurden.











### BIBLIOGRAPHIC CONTROL



+ 990 -- as

British Columbia



### | Restart | Mail | Setup | Feedback | Logout | Pserver |

**UBC-358** + 000 | STA n | TYP b | LEV c | ENC 1 | DES a | LINK -+ 005 19950930131900.0 + 008 | ADD 950930 | DTY i | DATE1 DATE2 COU bcc | ILL FORM AUD GOV FEST IND MAIN |LANG eng | MOD SOUR FILL + 035 -- a1.1/930 + 100 -- aUBC + 245 -- aUniversity crest. + 260 -- cn.d. + 300 -- a19 x 24 cm. + 650 -- aCrest + 755 -- aco + 989 -- adba:3/photos/ubc/358.tif + 990 -- ap + 990 -- asn

### British Columbia

| Restart | Mail | Setup | Feedback | Logout | Pserver 1 items in set 4008 for 'Word=se=ubc-358'

PROVENANCE:

UBC

CO

TITLE:

University crest

DATE:

n.d.

PHYSICAL DESC:

19 x 24 cm. RECORD NUMBERS: 1.1/930 (Print/Small negative/Slide)

SUBJECTS:

Crest



Full size image Raw image Request form

Other display forms are: Long (showing internal structure)

Save this item in file:

Update this item.

Make a copy of this item.

Cornell Library Catalog

BOOK - Record 1	of 3 Entries Found	Long View
TITLE:	Theorie der geometrischen Konstruktionen, von Augus Mit 177 Figuren.	
AUTHOR:	Adler, August, b. 1863.	
PUBLISHED:	Leipzig, G. J. Göschen, 1906.	
SUBJECTS:	Geometrical drawing. Geometry, Plane.	
DESCRIPTION:	viii, 301 p. diagrs. 20 cm.	
SERIES:	Sammlung Schubert ; 52.	
	Series title also at head of tp.	
STArt over HELp OTHer options	BRIef view + Page 1 of 2 BRIef view   <f8> FORW INDEX   <f6> NEXt</f6></f8>	ard page
NEXT COMMAND:	1 NOTIS 132.236.240.20	24/16
<b>/</b>	1 10110 102.200.20	24/10

Search Request: A=ADLER AUG



24/16

Search Request: A=ADLER AUG Cornell Library Catalog BOOK - Record 1 of 3 Entries Found Long View TITLE: Theorie der geometrischen Konstruktionen NOTES: Available on demand as hard copy or computer file from Cornell University Library. LOCATION: CALL NUMBER: STATUS:
Mathematics Library QA497 .A23 1906a Charged, Due: 02/11/96 (White Hall) ----- + Page 2 of 2 -----STArt over BRIef view <F7> BACk page <F6> NEXt record HELp INDex OTHer options NEXT COMMAND: 00, 1 NOTIS 132.236.240.20



Cornell Library Catalog

COMPUTER FILE -	Record 2 of 3 Entries Found	Long Vie
TITLE:	Theorie der geometrischen Konstruktionen	LX0
AUTHOR:	Adler, August, b. 1863. von August Adler. Mit 177 Figuren.	
SUBJECTS:	Geometrical drawing. Geometry, Plane.	
TECHNICAL:	Files for the images of individual pages Aldus/Microsoft TIFF Version 5.0 using CCITT Group 4 compression.	
DESCRIPTION:	viii, 301 p. diagrs. 20 cm.	
NOTES:	Series title also at head of tp.	1 -6 0
STArt over HELp OTHer options NEXT COMMAND:	3	: 1 of 2 <f8> FORward page <f6> NEXt record <f5> PREvious record</f5></f6></f8>
D,	1 NOTIS 132.236.240.20	24/1

Search Request: A=ADLER AUG



	Record 2 of 3 Entries Found	Cornell Library Catalog Long View
> TITLE:	Theorie der geometrischen Konstru	ktionen
NOTES:	Computer file. Ithaca, NY: Corr 319 image files. Digital master, c.1: 0207010567	_
PUBLISHED:	Leipzig, G. J. Göschen, 1906.	
SERIES:	Sammlung Schubert; 52. Sammlung Schubert, 52	
LOCATION: Optical Disk	CALL NUMBER:	STATUS: Circ. info not available
	BRIef view INDex	- + Page 2 of 2 <f7> BACk page <f6> NEXt record <f5> PREvious record</f5></f6></f7>
ID,	1 NOTIS 132.236.240.20	24/1



Cornell Library Catalog

24/16

BOOK - Record 11 of 18 Entries Found Long View -<del>----</del>-----LX09 TITLE: The geometrical lectures of Isaac Barrow, translated, with notes and proofs, and a discussion on the advance made therein on the work of his predecessors in the infinitesimal calculus, by J. M. Child. AUTHOR: Barrow, Isaac, 1630-1677. OTHER TITLES: Lectiones geometrica. English PUBLISHED: Chicago, London, The Open court publishing company, 1916. SUBJECTS: Geometry--Early works to 1800 DESCRIPTION: xiv, 218 p. front. (port.) diagrs. 19 cm. ----- + Page 1 of 2 ------STArt over BRIef view <F8> FORward page HELp INDex <F6> NEXt record OTHer options <F5> PREvious record NEXT COMMAND:

Search Request: A=BARROW ISAAC



1 NOTIS 132.236.240.20

	A=BARROW ISAAC 1 of 18 Entries Found	Cornell Library Catalog Long View
> TITLE:	The geometrical lectures of I	saac Barrow
SERIES:	Open court series of classic 3.	es of science and philosophy, no.
NOTES:	Printed in Great Britain. Contains reproduction of ori Londini, 1670.	cometrica.  ginal tp.: Lectiones geometricæ  copy or computer file from Cornell
	CALL NUMBER: brary QA33 .B27 1916a	STATUS: Charged, Due: 03/05/96
STArt over HELp OTHer options NEXT COMMAND:	BRIef view INDex	+ Page 2 of 2 <f7> BACk page <f6> NEXt record <f5> PREvious record</f5></f6></f7>
00,	1 NOTIS 132.236.240.20	24/16



24/16

Search Request: A=BARROW ISAAC Cornell Library Catalog COMPUTER FILE - Record 12 of 18 Entries Found Long View ------ LX09 TITLE: The geometrical lectures of Isaac Barrow AUTHOR: Barrow, Isaac, 1630-1677. translated, with notes and proofs, and a discussion on the advance made therein on the work of his predecessors in the infinitesimal calculus, by J. M. Child. SUBJECTS: Geometry--Early works to 1800 TECHNICAL: Files for the images of individual pages are encoded in Aldus/Microsoft TIFF Version 5.0 using facsimile-compatible CCITT Group 4 compression. DESCRIPTION: xiv, 218 p. front. (port.) diagrs. 19 cm. ------ + Page 1 of 3 ------STArt over HELp BRIef view <F8> FORward page INDex <F6> NEXt record OTHer options <F5> PREvious record NEXT COMMAND:



00.

1 NOTIS 132.236.240.20

24/16

Search Request: A=BARROW ISAAC Cornell Library Catalog COMPUTER FILE - Record 12 of 18 Entries Found Long View ------ LX09 TITLE: The geometrical lectures of Isaac Barrow CONTRIBUTORS: Child, J. M. (James Mark). OTHER TITLES: Lectiones geometrica. English NOTES: Translation of: Lectiones geometrica. Printed in Great Britain. Contains reproduction of original t.-p.: Lectiones geometricæ ... Londini, 1670. Computer file. Ithaca, NY: Cornell University Library, 1992. 236 image files. Digital master, c.1: 1992190CUL0002 PUBLISHED: Chicago, London, The Open court publishing company, 1916. ----- + Page 2 of 3 ------STArt over BRIef view <F8> FORward page <F7> BACk page
<F6> NEXt record
<F5> PREvious record HELp INDex OTHer options NEXT COMMAND: 132,236,240,20 1 NOTIS



```
----- Archives----
BID: 0000026582 000 000 103 214
000: 00474nam 2200133 a 45Y0
001: hub00026582
                                            09/24/93 14:59:49
                                                                 HAR
008: 871007 19721978
035:
         ^ATTP126582*
                                                                               Hawaii
699:
        *aReel 1874 Frame NA*
110:
      20°aDepartment of Public Affairs°bPublic Information Office°
      00° aSCENIC SLIDES OF PALAU, GOVERNMENT BUILDINGS AND MISCELLANEOUS.
245:
           (73 SLIDES)*n1972 - 1978*
250:
         ^c1972^
         a73 35MM COLOR SLIDES. (38 IMAGED).
300:
530:
        ^3Photo 6 - Continental Hotel, Koror. (S-1874a.87).^
         ^3Photo 7 - Palau Bookmobile and Public Library, 1972. Photo by J.
530:
           Ngiraibuuch. (S-1874a.10),
         ^3Photo 8 - Palau landscape. Photo by J. Ngiraibuuch. ($-1874e.15).^
^3Photo 9 - Palauan school? Photo by J. Ngiraibuuch. ($-1874a.19).^
530:
530:
530:
         ^3Photo 10 - Palau High School. Photo by J. Ngiraibuuch.
           (S-1874a.20).^
530:
         ^3Photo 11 - Pelau store. Photo by J. Ngiraibuuch. (S-1874b.01).^
530:
        ^3Photo II - Palau stora. Photo by J. Ngiraibuuch. (S-1874b.01).^
530:
         ^3Photo 12 - Paleu High School. Photo by J. Ngiraibuuch.
           (S-1874b.02).
530:
        ^3Photo 13 - Continental Hotel. Photo by J. Ngiraibuuch.
           (S-1874b.03).^
530:
        ^3Photo 14 - Palau boatyard. Photo by J. Ngiraibuuch. (S-1874b.05).^
530:
         "3Photo 15 - Palau Public Library. Photo by J. Ngiraibuuch.
           (S-1874b.08). ^
530:
        ^3Photo 16 - Entranca, Palau High School. Photo by J. Ngiraibuuch.
           (S-1874b.09).^
530:
        ^3Photo 17 - WCTC Shopping Center, Koror. Photo by J. Ngiraibuuch.
           (S-1874b.10).
        ^3Photo 18 - View of Palau legislatura (OEK) building. Photo by J.
530:
           Ngiraibuuch. (S-1874b.11).^
        ^3Photo 19 - Boat construction. Photo by J. Ngiraibuuch.
530:
           (S-1874b.15).^
530:
        ^3Photo 20 - Palau beach. Photo by J. Ngireibuuch. (S-1874b.17).^
530:
        ^3Photo 21 - MOC work. (S-1874c.08).
530:
        ^3Photo 22 - Entrance to MOC. (S-1874c.10).^
        ^3Photo 23 - Palau Civic Center, 1974. (S-1874c.11).^
530:
530:
        ^3Photo 24 - Aerial view, Koror, 1972. (S-1874c.12).^
530:
        ^3Photo 25 - Children with leis, 1982. (S-1874c.13).^
530 :
        ^3Photo 25 - Children with leis, 1982. (S-1874c.13).^
530:
        ^3Photo 26 - Women's danca group. ($-1874c.15).^
530:
        ^3Photo 27 - K-B Bridge, 1978. (S-1874c.17).
530:
        ^3Photo 30 - Side of bai, 1978. (S-1874d.02).^
        ^3Photo 31 - Airstrip, Palau, 1973. (S-1874d.03).^
530:
530:
        ^3Photo 32 - Modekngei School. (S-1874d.06).
530:
        ^3Photo 33 - Palau sunset. (S-1874d.07).^
530:
        ^3Photo 34 - Ven Camp fishing boat, 1972. (S-1874d.08).^
530:
        ^3Photo 35 - Koror from the air, 1973. (5-1874d.10).
530:
        ^3Photo 36 - Fishing co-op. (S-1874d.11).^
530:
        ^3Photo 37 - Aerial view, rock islands. (5-1874d.12).^
530:
        ^3Photo 38 - Interior of bai. (S-1874d.13).^
        ^3Photo 1 - Scenic view: rock islands, Palau:1
530:
                                                            (S-1874a.01).^
        ^3Photo 2 - Scenic view: rock islands, Palau:2
530:
                                                          (S-1874a.02).
530:
        ^3Photo 3 - Palau scenery:1 (S-1874a.03).
530:
        ^3Photo 4 - Palau scenery:2 (5-1874a.04).^
530:
        "3Photo 5 - Palau scenery:3
                                     (S-1874a.06).^
530:
        ^3Photo 28 - Museum bai, 1978:1
                                         (S-1874c.19).^
530:
        ^3Photo 29 - Museum bai, 1978:2
                                         (S-1874c.20).
530:
        ^dImage File: AAHJ00001874.38.^
```

```
651: 4^aPalau^xInformation and Public Relations^xFilms and Photographs^
```

```
-----UH Manoa Library------
BID: 0002217049 000 033 212 089
000: 00000nam 22000009a 4500^
008: 940705s1994 hiua
                            5000 0 eng d'
       "aHUH"cHUH"
040 :
       'apott---'
043:
     `aCD2795.M53°bT78 1994°
090:
245: 00°aTrust Territory Archives, Pacific Collection, University of Hawaii
         Library."
       'aHonolulu: 'bPacific Collection, University of Hawaii
260:
         Library, c1994.
      "all p. : bill. ; c23 cm."
300:
500:
      'aCover title."
       `aDescription of the digitized database of the Trust Territory
520:
         Archives photograph collection.
610: 10 aFacific Islands (Trust Territory) aArchives.
610: 20°aUniversity of Hawaii.°bLibrary°xPhotograph collections.°
651: 0'aMicronesia'xArchival resources."
710: 2 "aUniversity of Hawaii."bLibrary. "bFacific Collection."
      778:
                      STATUS: Not checked out --
LOCN:
       PACC
CALL #: CD2795.M53 T78 1994
LOCN:
       PACC
                     STATUS: Not checked out --
CALL #: CD2795.M53 T78 1994 c. 2
```



### **COLLECTION-LEVEL MARC BIBLIOGRAPHIC RECORD: Food Irradiation**

```
OCLC:
        25321122
                             Rec stat:
 Entered:
              19920224
                             Replaced:
                                           19950518
                                                          Used:
                                                                    19950524
                   Bib lvl: s
 Type:
                                                d
            а
                                      Source:
                                                       Lang:
                                                                  ena
 Repr:
                   Enc lvl:
                                      Govt pub: f
                                                       Ctry:
                                                                  mdu
                   Mod rec:
                                      Conf pub: 0
 Phys med:
                                                       Cont:
 S/L ent:
            0
                   Ser tp:
                                      Frequn:
                                                       Alphabt:
                                                                  а
 Desc:
           а
                                      Regulr:
                                                X
                                                       ISDS:
                                                                  1
                                      Pub st:
                                                C
                                                       Dates:
                                                                  1993-9999
   1
      010
               sn94-26085
   2
       040
               AGL $c AGL $d FUG $d AGL $d NSD
   3
               $i 9409 $1 1
       012
               1078-5957
      022 0
   5
       042
               1cd $a nsdp
    6
       050 14
               TP371.8 $b .F66
   7
       070 0
               aTP371.8.F66
   8
       070
               $b
       072 0
   9
               Q100 $a X200
       082 10
  10
               664 $2 12
  11
       049
               AGLL
  12
       130 0
               Food irradiation (Beltsville, Md.)
  13
               Food irradiat. $b (Beltsv. Md.)
       210 0
  14
       222 0
               Food irradiation $b (Beltsville, Md.)
  15
       245 00
               Food irradiation $h [computer file] / $c National Agricultural
Library, National Agricultural Text Digitizing Program.
   16
       260
               [Beltsville, MD] : $b The Program, $c 1993-
   17
       265
               National Agricultural Library, National Agricultural Text
Digitizing Program, USDA, 10301 Baltimore, Blvd., Beltsville, MD 20705-2351
               computer laser optical disks; $c 4 3/4 in. + $e documentation
   18
       300
   19
       310
               Irregular
   20
       362 0
               1-
   21
       500
               System requirements: IBM compatible PC (80386 or better with 4MB
free); CD-ROM with MS-DOS extentions 2.0 or higher; Mouse; 2MB memory with
470KB low RAM available; MS-DOS 3.3 or higher; Microsoft windows 3.1.
       500
               Vol. for 1991 contains Textware Plus software for retrieval;
vols. for 1993-
                  contain Windows Personal Librarian software for retrieval.
   23
       500
               Title from disk label.
       515
               Preceded by unnumbered prototype issue published in 1991; issue
   24
1, published in Aug. 1993 called also revised ed.
   25
       550
               Prototype disk published by National Agricultural Text
Digitizing Project.
   26
       650 0
               Radiation preservation of food $x Databases.
   27
       650 0
               Irradiated foods $x Databases.
       710 2
   28
               National Agricultural Text Digitizing Project (U.S.)
   29
       710 2
               National Agricultural Text Digitizing Program (U.S.)
```



30

850

DNAL \$a FU

### National Agricultural Library Cataloging in Publication

Agronomy journal [computer file]. -- Vols. 1-16 (1907-1924)- . -- [Beltsville, Md.]: National Agricultural Library, National Agricultural Text Digitizing Program; [Madison, Wis.]: American Society of Agronomy, [1992-

computer laser optical disks; 4 3/4 in.

System requirements: IBM PC (80386 or higher) or compatible; 2MB RAM (including 512KB low RAM); 4MB hard disk; DOS 3.3 or higher; Microsoft Windows 3.0 or higher; mouse or other pointing device; CD-ROM player; MS-DOS CD-ROM Extensions 2.0 or later.

Irregular

Title from disk label.

CD-ROM ed. of: Proceedings of the American Society of Agronomy; Journal of the American Society of Agronomy, and: Agronomy journal. ISSN 1072-9623

1. Agronomy — Databases — Periodicals. I. National Agricultural Text Digitizing Project (U.S.). II. American Society of Agronomy.

NAL call no.: SB1.A37



AMICUS Search: Item Display

Database : National Library Collections Full Display - AMICUS Number 14556308

> AMICUS No. 14556308 Serial

COPIES: Serials Stks - accessioned Available on NLC Gopher

and WWW servers / Disponible sur les serveurs Gopher

et WWW de la BNC - NO ILL

NAME(S): University of Manitoba. Dept. of Educational

Administration and Foundations

TITLE(S): \*Canadian journal of educational administration and

policy [computer file]

PUBLISHER: Canadian Journal of Educational Administration and

Policy, University of Manitoba, Dept. of Educational Administration and Foundations, Winnipeg, MB R3T 2N2; email: cjeap@bldgeduc.Lan1.umanitoba.ca Winnipeg: University of Manitoba, Dept. of

Educational Administration and Foundations 1995-

NOTES: Title from caption.

Mode of access: Internet email, to subscribe send email to listproc@cc.umanitoba.ca with message: subscribe canjedadpol-L [your name]; University of

Manitoba gopher; NLC gopher and WWW servers.

NUMBERS: ISSN: XXXX-XXXX\*

Dynix: 1959061X

http://www.nlc-bnc.ca/eppp-archive/canjedad/ gopher://gopher.nlc-bnc.ca/National Library of Canada Gopher Server - English version/Canadian electronic publications/NLC Electronic Publications

Pilot Project - by title

gopher://gopher.cc.umanitoba.ca/Faculties and

departments/Faculty of Education/Electronic Journals

in Education

CLASSIFICATION: LC Class no.: LB14.7

CAT. SOURCE: CaOONL eng CaOONL

CAT. LEVEL: Verified

LOCATIONS: OONL



### AMICUS Search: Item Display

Database : National Library Collections MARC Display - AMICUS Number 14556308

14556308 Computer file Full ISBD (A		No spec form of item New record Verified
245.00 vf n °aCanadian journal of educational administration and policy °h[computer file]		
260	°aWinnipeg : °bUniversity of Mar Educational Administration and	
000	01611nms 22002535a 4500	
001	000014556308	
005	19951123100341.0	
006	suu4p 0 a0	
008	950928c19959999mbc z	eng 2
022.0 s	°yxxxx-xxxx*	
037	°bCanadian Journal of Educational Administration and	
	Policy, University of Manitoba	
	Administration and Foundations	
040	email: cjeap@bldgeduc.Lan1.umanitoba.ca °aCaOONL °beng °cCaOONL	
055.01 a	°aLB14.7	
099.7	°a1959061X	
500	°aTitle from caption.	
538	°aMode of access: Internet email, to subscribe send email to listproc@cc.umanitoba.ca with message:	
	subscribe canjedadpol-L [your :	
	Manitoba gopher; NLC gopher and	
710.2 a	°aUniversity of Manitoba. °bDept. of Educational	
	Administration and Foundations	
856.7	<pre>"uhttp://www.nlc-bnc.ca/eppp-archive/canjedad/ "2http</pre>	
856.7	<pre>*ugopher://gopher.nlc-bnc.ca/National Library of Canada</pre>	
	Gopher Server - English version	
	publications/NLC Electronic Pub	blications Pilot Project -
	by title °2gopher	
856.7	*ugopher://gopher.cc.umanitoba.	
	departments/Faculty of Education	on/Electronic Journals in
0E0 @0	Education °2gopher	
850. <b>@</b> 0 851	°aOONL	la an NY O Canhair and them
92T	°aOONL °xSerials Stks °qAvailab servers / Disponible sur les s	
	la BNC °A01012@5 °B14232227	
	~~ DIG TOTAGE DISCOLL	G44377





### PROJECT PUBLICITY



# 19th-century documents to be digitized at Cornell and Michigan

By William Steele

paper. But some of it could be saved by a corded history is literally crumbling to dust Much of America's 19th-century rebecause it was written on short-lived acidic new project to convert important historical documents to digital form.

project to convert many of these documents but also to make them widely available to to computer files, not only to preserve them ulty at Cornell and the University of Michigan have launched the "Making of America" Librarians, computer specialists and facscholars and students via the Internet.

and memoirs will be scanned and saved as riodicals, pamphlets and personal letters image files which then can be viewed on Documents such as public speeches, pecomputer screens, printed on paper or transmitted over computer networks.

volumes to be selected and scanned by a For the pilot phase, funded by a \$750,(800) be the first installment on a larger digital library that eventually will include 100,000 grant from the Andrew W. Mellon Foundation, 5.000 volumes will be scanned. This will growing number of research institutions.

"In selecting documents to start with, we are looking for the voice of the period from mid-19th century through the Civil War and

Reconstruction, what was helping to shape popular conception and public opinion," said Anne Kenney, a co-director of the ment of Preservation and Conservation of project at Cornell. "The time frame from 1850 to 1877 lends itself to a focus on the conflict over the Union and the transformations which grew out of the Civil War." Kenney is associate director of the Departhe Cornell University Library.

she added, there was a shift to alkaline papers, which survive better.

a system that can transmit visual images to Until now, old documents have been ing. "I think the great advantage of digital echnology is the enhanced access," Kenney said. Beginning this spring, she said, documents that already have been scanned will be made available on the World Wide Web, preserved by microfilming and photocopy-

als available today with what will occur in the future as we

We will compare the costs of the ways we make hardcopy materi-

migrate to digital.'

- Anne Kenney

The project focuses on the 19th and early 20th centuries because the paper used in that era is the most fragile.

explained. "This paper had shorter fibers it to disintegrate. As a result, items from the 1930s are in worse shape than items from "In the middle of the 19th century, paper manufacturing moved from rag-based paperto paper made from wood pulp," Kenney and contained acid w hich eventually caused the early 1800s." In the later 20th century,

anyone anywhere in the world who has computer and access to the Internet.

chait eter recognition (OCR) technology to yzed by computers. Kenney said. Scholars convert the imaged documents into computer text, which can be searched and anaand students could use this ability to locate It also will be possible to use optical the documents they need, then call up images of the actual documents.

Part of the early phase of the project will

include evaluation, Kenney added. "We for scholars to change the way they do making materials available in digital form and how they can best make these materials want to see if we can make a sufficient case things." Librarians also will study how affects the nature of scholarly research, communication, teaching and publication, available to users.

gram at the University of Michigan; and Kitty Bridges, director of information access pro-Additional co-directors of the project are Steve Worona, Cornell assistant to the vice president for information technologies; Wendy Lougee, director of the Digital Library Programs at the University of Michigan.

Other institutions will be invited to participate in subsequent phases of the Making of America project.

in recent years it has helped research libraries Mellon Foundation has contributed to preservation projects, libraries, museums, education, conservation and the environment, science and technology education, foreign educational institutions and population studies. Since its inception in 1969, the Andrew W. develop the use of electronic technologies.

Earlier funding for the Making of Culpeper Foundation and the Commission America project came from the Charles E. on Preservation and Access.

# Mellon Foundation saves the past, protects the future

DIOCRAPHS BY CORNELL LINIVERSITY PHOTOCRAPHY

### Library grant to preserve 19th century history

by librarians, computer specialists, and M recorded history is complaing to project to sixe thousands of mysitant from The Andrew W. Mellon Foundsdocuments will then be made widely available to students and scholars via Laulty members at Cornell University pamphters, personal letters, memoirs, and public speeches will be scanned America," this project is a joint effort non is landing the Cornell University lived acidic paper. A \$750,000 grant the Internet Called the "Making of тап от Амен СУ 19ти о упе I duary pulot phase of an ambitious Institute of cleanments Periodicals. and saved as computer files. The and the University of Michigan

Converting decuments to computer works\_Teachers can easily access and documents are scanned and saved as reproduce these primary sources and computer screens, printed on paper, inuge files, they can be viewed on or transmitted over computer netpictures in a new form. Once the tiles will preserve the words and distribute them for class use.

tion, what was helping to shape popushe said, "we are tooking for the voice through the Civil War and Reconstrucvation and Conservation at the Cornell tions that grew out of the Civil War." 'In selecting documents to start with, lends itself to a focus on the conflict director of the Department of Preserof the period from mid-19th century over the Union and the transforma-Library, is co-director of the project Lu conception and public opinion The time frame from 1850 to 1877 Anne Kenney, the associate

students who use them. They will also how new digital imaging technologies serve the needs of research libraries evaluate the costs of digital versus ars work. Librarians will evaluate and the scholars, teachers, and determine the best way to make the scanned printed louns and primary source material in digital form for this historic period is particularly -the 19th and early 20th centuries is so fragile. In the mid-19th century, paper The development of a database of important because the paper used in manufacturers switched from ragbased paper to paper made from

material available to

contained and that eventually caused

"This paper had shorter libers and

wood pulp. Ms. Kenney explains,

it to disintegrate. As a result, items

distributed and how schol-

in how information is

unexpected changes

W Mellon Foundation Since its inception in 1969, The Andrew preservation projects, education, conservalibraries, museums, has contributed to

> By the mid-20th century, there was from the 1940s are in worse shape:

than items from the early 1800s.

a switch to afkaline payers, which

survive better

Consulting materials on screen

rather than in a library may cause

nelping research Intraries population studies. In recent years it has undertaken several projects develop the use of educational institutions, and technology education, foreign

DOCUMENTS THESE 1877 ISSUES


OF HARPER'S BAZAR ARE SOME OF THE THOUSANDS OF

RECERDS BEING

BRANT BUPPORTING THE CORNELL AND STORE CRUMBLING HISTORIC

HISTORY, THANKS TO A MELLON LIBRARY'S EFFORTS TO DIGITIZE

**Earlier funding for the** came from the Charles E. and the Commission on electronic technologies. Culpepper Foundation "Making of America"



BEST COPY AVAILABLE Preservation and Access.

## NATIONAL LIBRARY NEVS

March-April 1995, vol. 27, nos. 3-4

ISSN 0027-9633

### **Contents**

- 1 The National Library's Electronic Publications Pilot Project
- 2 Speaking from...Research and Information Services
- 5 Notable Acquisitions
- 6 Bridging the Past and Future
- 7 Electronic Connections
- 8 Summary: Decisions and Actions from Preservation Meeting
- 9 Advisory Group Meets
- 11 1994 CIP Meeting
- 11 Women Musicians in Canada:
  "On the Record" at the Music
  Division
- 15 Frank Cyril Shaw Davison, 1893-1960: A Literary Mystery Solved?
- 16 Marianne Scott Receives 1994 CORPO Annual Merit Award
- 17 Resource Sharing: Making the Connections
  - •A National Resource-Sharing Strategy: From Concept to Reality
- 19 CANARIE Working to Develop Canada's Information Highway
- 20 CANLIT-L Canadian
  Literature Discussion Group
- 21 Public Programs
  •Spotlight on...The Governor
  General's Literary Awards Gala
  Reading
- 22 Canadian Library/Information Science Research Projects

### The National Library's Electronic Publications Pilot Project

by Nancy Brodie, Information Resource Management ·

How do you acquire a document that exists only on an electronic network? How can you make sure that it will be the same document years from now? And how can you make it accessible without making it vulnerable to manipulation?

The explosion in electronic publishing and networked information is creating major challenges for the National Library and libraries across the country. New methods of acquiring, storing and making online publications available to library patrons must be developed quickly. To meet these challenges, the National Library of Canada has undertaken a pilot project that will provide guidelines and options on how to deal with electronic publications.

"As the federal cultural institution responsible for Canada's printed heritage, the National Library must find new ways of fulfilling its heritage mandate in the information age," says National Librarian Marianne Scott. "We have to make sure that library collections include all types of publications to prevent serious gaps in the Canadian heritage and the loss of our nation's research tools."

Several Canadian libraries have built collections, or links to collections, of networked electronic publications on the Internet; however, the National Library is focussing exclusively on Canadian electronic publications. For example, the University of Calgary library has selected electronic journal titles to store locally. The University of Saskatchewan library has made its electronic journals collection more accessible by providing a keyword search facility and a bibliography of articles and reports about electronic journals. Simon Fraser University has an ongoing research project to build an electronic library, which thus far includes a collection of research papers, preprints and technical reports. The University of Toronto's Faculty of Information Studies has initiated an electronic journal project and is investigating different approaches for enhanced access. including the use of the electronic standard Z39.50 and Standard Generalized Mark-up Language (SGML). Canadian libraries are looking to the National Library for leadership in cataloguing and preservation standards for electronic publications. Canadian libraries recognize the need to address electronic publication issues such as information integrity and security, copyright, and charging.

### **Objectives**

The objectives of the Electronic Publications Pilot Project are:

 To identify and understand the issues that libraries and the National Library in particular will encounter in handling online collections.

(continued on page 4...)



National Library of Canada

Bibliothèque nationale du Canada

157 163

Canadä

(...continued from page 1)

- 2. To foster the transfer of knowledge about, and familiarity with, online documents to a broader base of National Library staff involved in the operations of the Library (selection, acquisitions, cataloguing, collection management, transfer of online documents to preservation storage media, reference).
- 3. To help the National Library to determine longer-term policies on handling network documents, and to recommend organizational responsibilities within the National Library for handling these documents.
- 4. To gain experience so that the National Library can play a major role within the federal government in terms of management of government information.
- 5. To provide input to the National Library's resource requirements definition and planning documents.
- 6. To gain experience and expertise in some of the technologies and technology issues involving electronic publications and publishing, in particular, electronic publishing on the Internet.

To meet these objectives, it was agreed that the National Library would conduct a pilot project to acquire, store, preserve, catalogue and provide service for a small number of Canadian online electronic journals available on the Internet. The technical platform for the pilot project is the Library's current hardware, and either software already licensed by the Library, or "freeware" (software freely available in the public domain).

Bill Newman, Manager of Systems and Telecommunications Support in Information Technology Services, was appointed project leader and established a project plan in the summer of 1994. Staff from several areas of the National Library were assigned to work on the project team and received Internet familiarization training. The project got underway in September 1994.

### Technical Services

Technical services procedures have been drafted and redrafted as staff members have become more familiar with electronic publications and the technical support structure evolves. Initially, staff envisioned passing electronic serial issues via e-mail from acquisitions to check-in to cataloguing. They soon realized that the issue could be stored electronically on receipt and be accessible simultaneously to staff involved in all steps of the technical services process and to the public.

### Acquisition

To date, the following Canadian electronic journals are being used for the pilot project: Axe: Revue électronique de la litterature québécoise et francophone: Cropduster; iMpulse: Music Journal; International Teletimes; The Spill; Government Information in Canada: The Reader; Weekly Checklist of Canadian Government Publications: National Library News; and Infocycle. The publishers of these titles, which are disseminated without charge on the Internet, have agreed to participate in the project.

Acquisitions staff, who deal regularly with many small Canadian publishers. found that once they got in touch with the publishers of electronic journals, their discussions were not unlike those held with publishers of printed documents. But trying to establish telephone contact to explain the project, answer questions and hold general discussions was sometimes difficult, since many electronic publishers rely almost exclusively on email.

Several acquisitions issues were identified early in the project. For example, the National Library is acquiring and storing the journal issues rather than storing only the addresses of other computers that store the journals. This enables the Library to maintain better control over the journals, particularly with regard to concerns such as preservation. Several

titles were not archived anywhere, and one title had already ceased publication.

It is simple to subscribe and automatically receive journals distributed by email. But journals disseminated via the World Wide Web often have various component parts and hypertext links to other publications, which makes them difficult to assemble, let alone acquire automatically.

Some journals are available in several versions, e.g., ASCII text and Hypertext Mark-Up Language (HTML). As well, they may also exist in different wordprocessed versions, such as MSWord or WordPerfect. Should all versions be acquired? Some documents are distributed in a compressed format. Are significant data lost due to compression? Must software to deal with certain kinds of compressed files also be collected? When iournals are received via e-mail, should e-mail headers be retained? Are they part of the "original" document?

### Cataloguing

Draft descriptive cataloguing guidelines had been developed before the start of the pilot project. These are based on the Anglo-American Cataloguing Rules, OCLC's Guidelines for Bibliographic Description of Internet Resources (1993) and MARBI (machine-readable bibliographic information) discussion papers. Following these guidelines, bibliographic records for titles being used in the pilot project are in preparation and will appear in the Library's DOBIS and AMICUS databases and on the National Library's in-house Dynix Online Public Access Catalogue (OPAC).

File-naming conventions for storing journal issues on the computer are equally important for collection management and access. A subject arrangement for display of electronic publications on the Internet has been devised, and this will provide yet another level of access to the growing collection of electronic publications at the National Library.



164

### Collection Management

The term "collection management" is taking on a new meaning. In the electronic environment it means managing computer files on disk, not managing physical collections of material on shelves. It is clear that traditional collection management staff will need to work in partnership with computer operations and telecommunications staff in Information Technology Services. Material is not lent but accessed electronically. However, not all National Library clients will have electronic access. Conversion to print and interlibrary loan may be required - another issue that must also be considered.

The National Library realizes that online storage with regular back-ups is not sufficient or practical for long-term preservation and access for electronic journals. Considerable thought is being given to long-term storage and preservation requirements and available technologies.

An overview of storage and preservation issues has been completed. Collection management staff must collaborate with information technology, technical services and public services staff to further address these issues.

### Access

Early in the project, it was decided to use the World Wide Web as the primary means of access to the electronic publications included in the pilot project. Some of the journals were only available on the Web and could not be adequately viewed other than via a Web server and client. The Web appears to be the preferred means for more formal electronic publishing. The National Library has established a Web site for the Electronic Publications Pilot Project at URL: http://www.nlc-bnc.ca/eppp/e3p.htm. However, the National Library recognizes that Internet users have various means of access and that the Canadian public has access to a growing number of freenets. Gopher (gopher.nlc-bnc.ca) and, if possible, file transfer protocol (FTP) access to the electronic publications will also be provided.

All Canadian libraries and individuals with access to the Internet or a Freenet can access the publications included in the pilot project. As part of the pilot project, procedures are being developed to serve libraries and remote users who do not have Internet or Freenet access. Clients using the National Library services on-site in Ottawa will have access via an Internet workstation in the Reference Room.

### User Feedback

User feedback is an important part of this pilot project. Input from Canadian libraries and their users on the issues associated with electronic publications would be very welcome.

### Report

A report on the project will be prepared in the spring of 1995. This report will discuss issues and assess results.

Visit the National Library's Electronic Publications Pilot Project at:

URL: http://www.nlc-bnc.ca/eppp/e3p.htm

URL: gopher://gopher.nlc-bnc.ca

For further information on the Electronic Publications Pilot Project, contact:

Nancy Brodie
National Library of Canada
395 Wellington Street
Ottawa, Ontario
K1A 0N4

Telephone: (613) 947-5887 Fax: (613) 996-7941

TTY: (613) 992-6969

Internet: nancy.brodie@nlc-bnc.ca

### **Notable Acquisitions**

The National Library has recently received three interesting gift acquisitions for its Canadiana collection:

 Holy Bible Containing the Old Testament, the Apocrypha and the New Testament

This copy belonged to William III, King of Great Britain (1689-1702), and was presented to Lieutenant-Colonel Mackenzie Bowell, Grand Master of the Orangemen of British America, on September 6, 1873. Bowell was Prime Minister of Canada from 1894 to 1896.

- Frères du Sacré-Coeur. Livre de lecture courante cours moyen.
   Montréal: Frères du Sacré-Coeur, 1897.
- Magnan, Jean-Charles. Les cercles d'élèves-jardiniers dans les écoles. Saint-Casimir: Bureau d'enseignement agricole, 1915.

A brochure on gifts to the National Library is available free from:

Marketing and Publishing National Library of Canada 395 Wellington Street Ottawa, Ontario K1A 0N4

Telephone: (613) 995-7969 Fax: (613) 991-9871 TTY: (613) 992-6969

Internet: publications@nlc-bnc.ca

For further information about gifts to the National Library, contact:

Monique Dupré
Head, Gifts and Exchanges Section
National Library of Canada
395 Wellington Street
Ottawa, Ontario
K1A 0N4

Telephone: (819) 994-6855 Fax: (819) 953-8508 TTY: (613) 992-6969 Internet: gifts@nlc-bnc.ca fiche copies of theses through the National Library's interlibrary loan service. Copies may be purchased from our two agents, UMI (international sales) and Micromedia (Canadian sales).

The success of this program is largely due to the excellent collaboration between the National Library and participating universities. The universities, in addition to sharing production costs, ensure that the theses comply with technical specifications and legal requirements (copyright) for filming. In return, the universities receive a microfiche copy of

each thesis they submit. The Library is responsible for coordinating and promoting the program, for preserving the microfiche collection, and for maintaining reproduction standards. The Canadian Theses Service also has partnerships with private-sector agents, which do the microfilming and provide sales service. These partnerships make it possible for microfilming to be done in the shortest possible time, and facilitate the distribution of theses in new formats and the development of new products.

Given the development of new types of electronic formats and the explosion in new communications media, the program's main challenge in the coming years will be to ensure that theses can be disseminated in new formats. The National Library will continue to be responsive to the needs of its partners in areas ranging from conservation to the electronic transfer of theses, in keeping with our long tradition of cooperation and resource sharing.

### Resource Sharing and Information Technology: Updates

The National Library of Canada is recognized as a leader in the creation and development of information technology that helps libraries to help their clients. Following are brief updates on recent technological advances that will assist Canadian libraries to share their resources, including collections, information and expertise.

### Access AMICUS

Access AMICUS is the replacement for the DOBIS Search Service, which is being retired, along with the DOBIS system, after many useful years. Access AMICUS, which is being implemented during the summer of 1995, is a national fee-based service that offers users many possibilities. For example:

- search more than nine million records in the Library's automated database, including the union catalogue, source records, etc., for local operations such as cataloguing, reference, interlibrary loan and acquisitions;
- send ILL requests to the National Library;
- order documents from the Canada Institute for Scientific and Technical Information (CISTI);
- conduct Boolean searches:

- adjust the scope of your searches (e.g., the entire database, only the union catalogue, only source files);
- sort by author, title, date, format;
- change to Brief, Full or MARC record display;
- save search queries.

Access AMICUS accepts a variety of hardware (e.g., Digital VT100, VT220, V320); and users can gain access via Datapac, iNet, the Internet, a dedicated line or GNET, the Government of Canada's network.

Currently, more than 670 institutions across Canada are subscribers to Access AMICUS, and they range from small libraries to large research bodies. Access AMICUS support services include the Client Information Centre, the Network Control Centre, systems operation and maintenance, user training and documentation, and billing.

Information:

**Client Information Centre** National Library of Canada 395 Wellington Street Ottawa, Ontario K1A 0N4

Telephone: (819) 997-7227 Fax: (819) 994-6835

TTY: (613) 992-6969

166

ENVOY 100: its.cic Internet: cic@nlc-bnc.ca

### Information Retrieval

The Library is planning the Z39.50 AMICUS Project (ZAP) which will test the use of AMICUS with the NISO Z39.50 (1992) Information Retrieval Standard. A select number of Canadian libraries will participate in the project before Z39.50 access is made available to all AMICUS subscribers. The project will examine issues relating to the use of the standard, including implications for services such as ILL and reference, billing and user support requirements, and the identification of additional AMICUS Z39.50 requirements.

In conjunction with Software Kinetics Ltd., the National Library developed for public distribution toolkit software that helps implementors to overcome some of the costs of implementation and fosters the Canadian adoption and use of the Z39.50 standard. The software also conforms to the international Search and Retrieve (SR) protocol standard. The use of Z39.50-based software makes it easier to search the multitude of commercial databases and online public access catalogues available to libraries through the Internet and other networks. The Library's project manager received an award from the federal government in

recognition of the software's usefulness and the team's work.

The National Library continues to participate in the Z39.50 Implementors' Group and the ISO working group responsible for SR. It also monitors North American as well as European Z39.50 and SR implementation activities.

Information:
Fay Turner
Information Technology Services
National Library of Canada
395 Wellington Street
Ottawa, Ontario
K1A 0N4

Telephone: (819) 994-6830 Fax: (819) 994-6835 TTY: (613) 992-6969

Internet: fay.turner@nic-bnc.ca

### Interlibrary Loan (ILL) Protocol Implementation

The first U.S. implementation of the ILL protocol is being produced by the North Carolina Triangle Research Libraries Network (TRLN). TRLN is developing a comprehensive automated document delivery system for its member libraries. The National Library worked closely with TRLN to provide ILL protocol technical support. Within Canada, ISM Library Information Systems has released version 4.01 of AVISO which includes full support for the ILL protocol. ISM is also collaborating with the Research Libraries Group (RLG) to produce a version of AVISO that will incorporate a number of additional requirements for the U.S. market.

The International Organization for Standardization (ISO) has approved an amendment to the ILL protocol standard put forward by the National Library. The amendment allows for supplying information that pertains to the electronic delivery of requested items.

Information:
Fay Turner
Information Technology Services
National Library of Canada
395 Wellington Street
Ottawa, Ontario

K1A 0N4

Telephone: (819) 994-6963 Fax: (819) 994-6835 TTY: (613) 992-6969

Internet: fay.turner@nlc-bnc.ca

### World Wide Web (WWW)

As noted in other parts of this issue, the National Library is developing a World Wide Web (WWW) service. The main goal of this service is to create and integrate into mainstream services a sophisticated information system capable of delivering hypertext multimedia documents to the Internet community.

The Library's World Wide Web service will include National Library publications, descriptions of the Library's collections and services, cultural events and exhibitions, and pointers to other Canadian Internet information resources. Spesific projects underway include: a National Library Homepage, Read Up On It 1994, the National Library's Canadian Literature Research Service reading lists, a "Virtual Tour" of the National Library, images of selected items displayed in the Canadian science fiction and fantasy exhibition, National Library News, the Publications Catalogue, and the Library's promotional booklet on Canadiana, the National Bibliography. These publications and products are scheduled for release on the Web in June 1995.

Information:
Gary Cleveland
Information Technology Services
National Library of Canada
395 Wellington Street
Ottawa, Ontario
K1A 0N4

Telephone: (819) 997-7002 Fax: (819) 994-6835 TTY: (613) 992-6969

Internet: gary.cleveland@nlc-bnc.ca

### The Electronic Publications Pilot Project

During the summer of 1994 the National Library began a pilot project to acquire, store, preserve, catalogue and provide service for a small number of Canadian online electronic journals available on the Internet (see "The National Library's Electronic Publications Pilot Project", National Library News, vol. 27, nos. 3-4, March-April 1994, pp. 1, 4-5.). This project was established as the result of recommendations for a short-term strategy in an internal 1993 report, "Electronic Publications and the National Library of Canada". Three of the project objectives are:

- to identify and understand the issues that libraries and the National Library in particular will encounter in handling online collections;
- to foster the transfer of knowledge about, and familiarity with, online documents to a broader base of National Library staff involved in the operations of the Library;
- to gain experience and expertise in some of the technologies and technology issues involved with electronic publications and publishing, in particular, electronic publishing on the Internet.

The 1993 study also recognized the need for the National Library to explore longer-term solutions with the Canadian library community. It is generally perceived that the library community must work towards the creation of a "virtual library" and the infrastructure necessary to support networked information delivery. The study made these recommendations:

- focus more attention on the problem of retrospective availability of electronic information, and link discussions of "just in time" document delivery to the issue of archiving these materials for long-term accessibility;
- develop partnerships to work on policy and technological issues;
- define and rationalize areas of responsibility for electronic information resources, and develop "collecting partnerships" for the preservation and distribution of electronic information in a networked environment;

167
National Library News



- participate in developing and implementing standards for information interchange;
- start small: work with defined areas of material to establish and test models for larger applications.

The Electronic Publications Pilot Project is using the experience gained through a practical project to further refine longer-term strategies for handling network documents and providing input to the National Library's definition of and planning for resource requirements.

Issues relating to long-term preservation and storage of electronic serials have

been explored. Since it is easy to copy electronic documents without damage to the original (unlike the print equivalent), electronic preservation and access should become more closely entwined. Should responsibility for storing or "archiving" Canadian electronic publications be centralized or decentralized? How much redundancy is required to ensure both current access to material in high demand and long-term preservation and access? These and other questions are among the many that should be developed and discussed among Canadian libraries.

The electronic environment opens new possibilities for resource sharing among Canadian libraries. The National Library

looks forward to working cooperatively with other libraries and information providers in networked information delivery for our clients.

Information:
Nancy Brodie
Information Resource Management
National Library of Canada
395 Wellington Street
Ottawa, Ontario
K1A 0N4

Telephone: (613) 947-5887 Fax: (613) 996-7941 TTY: (613) 992-6969

Internet: nancy.brodie@nlc-bnc.ca



### Working with SchoolNet

\* \* ( PT : \*

by Doug Hodges, National and International Programs

Do you remember those advertisements for fast-growing trees they used to run in magazines? They tantalized readers, urging us to buy with phrases like "Rocket Tree Grows 15 Feet in a Single Year!" Having a horticultural bent, I longed to get one of those trees and watch it reach for the sky. Well, I don't know if any trees have ever grown that fast, especially in the Canadian climate, but if SchoolNet were such a tree, it would have reached high earth orbit by now!

Every day, more and more people gain access to the Internet. With this access comes a host of new opportunities for exchanging ideas and news, finding information, sharing resources, participating in decision-making, and using and offering innovative services. The federal government of Canada, in cooperation with other governments, libraries, community groups, and the private sector, is working to help ensure that the educational, social, and economic benefits of the Information Highway will be available to all Canadians, whether they live in urban centres or in the geographically diverse rural areas of Canada. SchoolNet, a program funded federally by Industry Canada, is an important part of a national strategy to encourage access to, and use of, the Internet.

SchoolNet is a means of supporting all levels of education, whether in the formal context of the programs offered by schools, colleges, and universities, or in the more informal context of the services offered by public libraries. As of February 1995, SchoolNet had grown in one and one-half years to include more than 5 000 schools across the country, as well as many beyond Canada's borders. There are now over 1 000 000 accesses to SchoolNet annually, the result of a 65 percent compounded growth in accesses per month. A major purpose of School-Net is to ensure that by the end of 1998, ali 16 000 Canadian schools, ali Canadian public libraries and all Canadian rural communities will have access to the Internet. The National Library, the Canadian Library Association (CLA) and the Association pour l'avancement des sciences et des techniques de la documentation (ASTED) are all represented on the SchoolNet Advisory Board.

Via the SchoolNet gopher users can access services and resources such as li-

brary catalogues, databases, directories, discussion groups (for students and for teaching staff), educational software, reports, manuals, graphics, electronic newsfeeds, government program information, career information, and an "electronic innovators" program which allows teachers and students to obtain expert information and advice from 400 scientists and engineers from around the world. Both English and French content and services are available. The School-Net project also includes an initiative to link all of the schools and libraries on aboriginal reserves across the country. The National Library's gopher, and other Internet gophers and servers, are accessible through SchoolNet.

One of the new services that is being made available through SchoolNet is the "Gopher-Hotel", which allows schools to create and maintain their own gopher servers. Another new service enables participating institutions to get a "best price" for hardware or software. For example, SchoolNet has established an agreement with a well-known computer manufacturer so that participating schools can get the best North American price for the manufacturer's Internet servers. A World Wide Web site is also



168

## **FOR MORE INFORMATION**

If you would like more information on the

Penn State scaming project contact:

Suc Kellerman

Preservation Librarian

The Pennsylvania State University

University Libraries

E506 Pattee Library

University Park, PA 16802-1805

phone: (814) 865-1858

fax: (814) 863-7293

e-mail: lsk@psulias.psu.edu

## For more information on Commission

nitlatives contact:

The Commission on

Preservation and Access

1400 16th Street, NW

Suite 740

Washington, D.C. 20036-2217

phone: (202) 939-3400

fax: (202) 939-3407

163

haleral authorities. The Pennsylvania State University does not discriminate ment without regard to petsonal characteristics not related to ability, perfor

manne, or qualifications as determined by University picky or by state or

national origin, tace, religious viced, sex, sexual orientation, or veteran sta

ins. Ducet all impuries regarding the mandocommutation poles, to the Winnative Action Director, Ha Beneyly and State University, 201

against any person because of age, an estry, color, disability or handiap.

Willard Barkburg, University Park T.V. 16802 2801, tel. (814) 864-0471,

मिरिका महार आहे. पाइन कर प्राप्त भड़ान

sons shall have equal access to programs, facilities, admission, and employ

The Pennsylvaria State University is committed to the policy that all per

This publication is available in alternative media on request.


**3EST COPY AVAILABLE** 



Commission on Preservation and Access The production of this brochure was made possible from funding by the and the University Libraries.



### Penn State Libraries



### Preservation Project igital

demonstration project Access, Penn State supported by the Preservation and Commission on A collaborative Corporation and Xerox


## PRIMARY SOURCES

AT RISK

scripts, legal papers and books are threat ened with destruction. Printed on acidic ments, na haling achyal records, manu loday, millous of primary source docu extruction unless immediate action is woodpulp paper, these materials face continued deterioration and eventual taken to ensure their survival.

alternatives to preserving these priceless preservation solution, emerging digital reformatting option of choice. While microfilm remains a tested and viable Historically, microfilm has been the technologies offer exciting new and irreplaceable materials.





## DIGITAL IMAGING

currently underway to test the process and saleguard primary source documents from At Penn State, a demonstration project is Equally important, the project will evalufeasibility of digital imaging technology components that the technology offers. and optical disk storage as a means to their eventual and inevitable demise. ate the improved access and service

transmit and print images on demand for Using Xerox Corporation software and hardware products, an in-house digital image workstation has been set up to scan, digitize, index, store, retrieve, use by scholars and researchers.

### RESEARCHERS AND **ADVANTAGES FOR SCHOLARS**

Once original sources are digitized, this technology offers researchers and scholars:

- \* improved access and retrieval through sophisticated indexing techniques
- ingh resolution printing capabilities the ability to transmit images (text

and graphics) across data networks

- 6 computer enhanced images produced from brittle, fragile and fading documents
- original documents for perpetuity 🍍 a means to capture and safeguard

## **BEST COPY AVAILABLE**

### ACADEMIC PUBLISHING APPLICATION

PENNSYLVANIA STATE UNIVERSITY UNIVERSITY PARK, PA

### Penn State University Pioneers Accessibility and convenience of optical storage, digital printing

Telegrams announcing plant-byplant election results, an order for shop steward buttons, a letter from Franklin Delano Roosevelt — these items along with diaries, photographs and newspaper clippings chronicle the union movement among steel workers during the 1930s and 1940s.

Housed in the archives of the University Libraries at Pennsylvania State University. in University Park, PA, these documents and thousands of other letters and printed memorabilia give the jubilant and mundane details of election battles in the union's struggle for recognition.

The papers themselves are located among biographical documents of individual members of the Steel Worker's Organizing Committee (SWOC) and stored in cartons at the library, where another kind of struggle is taking place.

Right now preservationists at the University Libraries are striving to safeguard the materials while at the same time making them accessible to students, faculty and researchers. L. Suzanne Kellerman, who is Penn State's first preservation librarian, leads the effort. Kellerman is responsible for prevention, treatment and education aspects of preserving the libraries' general collection and for books and other materials in bad condition.

Working with optical disk and digital scanning technologies. Kellerman and her staff are cataloging and transferring the 13,000 pages that detail the work of the SWOC members to electronic storage. They hope to complete their scanning work on this and another project within eighteen months.

### PENNSTATE





STANDBY TO SCAN: William Gearhart (left) and David Decker, technical support staff for Penn State's optical storage demonstration project, evaluate settings before scanning one of the 13,000 documents pertaining to the Steel Worker's Organizing Committee.

### Testing Digital Preservation

"This is a demonstration project, testing digital as a preservation technique," says Kellerman.

Salvatore M. Meringolo, associate dean and head. Collection and Reference Services, at the University Libraries, explains that Penn State initially was one of eight prominent universities invited to discuss digital scanning as an access and preservation medium by the Commission on Preservation and Access in 1991.

The commission agreed to partially underwrite studies at several schools, each addressing a particular aspect regarding the use of digital technologies.

Xerox Corporation began working with Penn State soon thereafter to develop a prototype document production system that could scan, store and print on demand information while maintaining the integrity of the original work, including graphics and text. The proposed system would be similar to

the one originally developed in partnership with Cornell University for addressing digital preservation issues.

### Aspects of Digital Technology

"Essentially the commission had two questions: were we interested in the technology and could we come up with an interesting project," Meringolo adds.

The university developed a program regarding digital storage and retrieval of two archival collections, the SWOC papers and the Pennsylvania Agricultural County Agent Reports. The agents' reports, which encompass more than 300,000 pages, include weekly summaries of activities in each of the state's 67 counties for the 70-year period from 1912 to 1983.

The Penn State preservation project received approval in June 1992, and by October had hardware and software on site. When staff were hired in November, the project was underway. It is funded by the commission and the



university, with equipment and technical assistance from Xerox Corporation.

### Creating a New Collection

According to Kellerman, the libraries' goal with the SWOC papers is to create an artificial collection by putting all pertinent material from the six individual members' records together.

"We are creating an image file that duplicates the original material as closely as possible. Because we have so many different kinds of documents — ledgers, newspaper elippings, photos, carbon copies, telegrams — on so many different kinds of paper with so much variation in the legibility of text, it is quite a scanning challenge."

Technical support staff are using a Xerox workgroup scanner to create digital copies of the documents. They are testing their settings and exposure lengths with a Xerox proof printer.

"I had suggested that we scan the smaller collection first without realizing that we would have to create parameters for each page. Our desire to get as close as we can to the original limits our scanning rate to 50 to 70 pages an hour. We know that we are building guidelines and when we get to the county agents' reports, scanning will go much faster," Kellerman says.

"Although originally we were concerned about the light that touches the documents." she says, "we realized that scanning subjects the documents to less light than conventional copying. Except in rare instances, this process should be the last time these documents are handled. For most patrons, facsimile copies are satisfactory."

### Current Standard is Cumbersome

Serving the nearly 40,000 students at the University's main campus, the University Libraries put their circulation transactions at more than 4 million a year. The libraries at University Park contain more than two million volumes. 1.3 million documents and more than 2 million microforms.

While microforms, or individual pages transferred to microfilm, are cataloged for reference, the process of finding specific information is cumbersome. Patrons first must load the microfilm into a viewer and then manually crank through each roll until they find their material.

The white-on-black on-screen print sometimes presents problems in reading and often these difficulties carry over to reproductions of the material printed in hard copy.

Microfilm is the standard preservation technique, according to Kellerman, because. "Tests done on microfilm show that it will last around 500 years. However, our patrons, the faculty and students, know that microfilm is antiquated for access. There would be good acceptance for something better."

With optical storage, patrons have the opportunity to view facsimiles of documents at a workstation and request hard copies printed from digital masters. The process begins with scanning.

### Scanning Creates Digital Master

Scanning the documents creates a digital master that is stored on a 5 1/4-inch optical disk, similar to a compact disk, As many as 5,000 pages, 2,500 to a side, are stored on each disk.

As part of the scanning process at the University Libraries, technicians are creating an index, cataloging documents to facilitate future access. With optical storage, a patron using the index can go to the right section immediately without the necessity of thumbing through on a page-by-page basis until reaching the right information.

When it comes to printing the stored documents. Kellerman explains the libraries will use one of the two Xerox DocuTech Network Publishers in its Business Services print shop. The DocuTech Network Publisher is a 135 print-per-minute. 600 dots-per-inch networked digital publishing system.

The Network Publishers were ideal for the project because of their ability to receive documents over networks, store them in memory, and then print them with very high quality.

Through use of the Network Publishers to print course packs and other university materials. Penn State libraries and administrative staff were able to visualize how the system could be linked with the workgroup scanner for the optical storage demonstration project.


William Meyer, assistant manager. Administrative Support Services at Penn State, points out that his staff already accepts material via network, explaining that his staff routinely accepts work via InterNet, a worldwide fiber optics network. InterNet operates on the campus and links the university with other academic institutions internationally.



QUALITY COMPARISON: David Decker, technical support staff for Penn State's optical storage demonstration project, compares an original document with its scanned image.



PRESERVING MATTERS: Salvatore Meringolo, associate dean and head. Collection and Reference Services at Penn State's University Libraries, discusses the university's optical storage demonstration project with L. Suzanne Kellerman, preservation librarian, who supervises work on the enterprise.



### DocuTech Prints Mail Merge Letters

While typical InterNet operations involve transfer of information between sites, Meyer and his staff developed a new application. Meyer's group created mail merge letters and printed them on a DocuTech Network Publisher to be sent to a selected group of 14,000 alumni.

His group keeps the Network
Publishers busy, printing 800,000
impressions a month on each machine.
The copy center works in close cooperation with the university print shop.
"Our print shop manager has started routing work to us." Meyer says.
"We're a cost center. The Network
Publisher is viewed as production equipment, just like a Heidelberg."

An understanding of networking possibilities on an international level will be critical for the future of document storage and transmittal, according to Meringolo.

### Accessibility: the Optical Advantage

"One of the great advantages of optical over other storage options is its accessibility." says Meringolo. "Right now, we're putting these documents into an optical storage format. In the near term, we see directories of indexes on networks within the libraries. A user could see which pages contained the right information and request prints of those particular pages.

"The next step would be workstations linked to a network. At that time, it will not matter where the user is — on campus or elsewhere. Scholars from all over would have access to information."

he role this technology could play in scholarly publishing could be critical.

VARIED ORIGINALS: Part of the Howard T. Curtiss papers are ready for scanning at Penn State's University Libraries. The letters, carbons and clippings visible are some of the items from Curtiss that are included in the papers of the Steel Worker's Organizing Committee papers housed at Penn State.

Meringolo anticipates a range of possibilities through optical technology and the DocuTech Network Publisher. "We see tremendous potential for this kind of technology, not just optical storage, but on demand publishing as well. In fact, the role this technology could play in scholarly publishing could be critical."

### On Demand Publishing Limits Costs


He points out that with university presses, just as with publishing companies, there is a growing emphasis on cost management. "There are more and more expenses involved in printing academic treatises in small quantities. With this technology, it is possible to print what you need, instead of printing a run of 500 and hoping to break even. For academic institutions this technology could limit cost exposure while assuring that information is disseminated."

Meringolo sees the technology as offering publishing options that may be yet to be developed. "With networks, vendors and publishers can come up with a whole new mode of publishing."



HOW IT'S DONE: L. Suzanne Kellerman, preservation librarian at Penn State, shows David Decker (left) and William Gearhart how to request print copies of materials they've scanned from the Xerox DocuTech Network Publisher. Decker and Gearhart are scanning in upwards of 300,000 documents as part of the university's optical storage demonstration project.





### SELECTED READINGS



- Avedon, Don M. <u>Introduction to Electronic Imaging</u>. Silver Spring, MD: Association for Information and Image Management, 2nd ed., 1994.
- Bagnall, Roger S. <u>Digital Imaging of Papyri</u>. Washington, DC: The Commission on Preservation and Access, 1995.
- Beiser, K. "Imaging Technology in Libraries: Photo CD Offers New Possibilities." Online, 17:6 (November 1993): 16-18, 20, 22-24, 26-29.
- Black, David B. <u>Document Capture for Document Imaging Systems</u>. Silver Spring, MD: Association for Information and Image Management, 1992.
- Blatner, David and Steve Roth. <u>Real World Scanning and Halftones: the Definitive Guide to Scanning and Halftones from the Desktop.</u> Berkeley, CA: Peachpit Press, 1993.
- Boss, R. W. "Imaging for Libraries and Information Centers." <u>Library Technology Reports</u>, 28:6 (November/December 1992): 639-723.
- Broadhurst, Roger N. "The Digitization of Library Material." <u>Information Management and Technology</u>, 26:3 (May 1993): 128-132.
- Conway, Paul. "Digitizing Preservation." Library Journal. 119:2 (February 1994): 42-45.
- -----. "The Implications of Digital Imaging for Preservation." Northeast Document Conservation Center News, 6:1 (Spring 1995):[3-4].
- Conway, Paul and Shari Weaver. <u>The Setup Phase of Project Open Book: A Report to the Commission on Preservation and Access: On the Status of an Effort to Convert Microfilm to Digital Imagery.</u> Washington, DC: The Commission on Preservation and Access, 1994.
- The Cornell/Xerox/Commission on Preservation and Access Joint Study on Digital Preservation Report:

  Phase I (January 1990-December 1991): Digital Capture, Paper Facsimiles, and Network Access.

  Washington, DC: The Commission on Preservation and Access, 1992.
- "Cornell, Yale Advance with Digital Technologies." <u>The Commission on Preservation and Access Newsletter</u>, no. 50 (October 1992): 1-2.
- Eaton, Nancy L. and Pamela Q.J. Andre. <u>The National Agricultural Text Digitizing Project: Toward the Electronic Library: Report of the Pilot Project, Phase 1-2, 1986 1992</u>. Ames, IA: Iowa State University, 1993.
- Elkington, Nancy E., ed. <u>Digital Imaging Technology for Preservation: Proceedings from an RLG Symposium held March 17 and 18, 1994 Cornell University, Ithaca, New York.</u> Mountain View, CA: Research Libraries Group, Inc., 1994.
- Ester, Michael. "Digital Images in the Context of Visual Collections and Scholarship." <u>Visual</u> Resources, 10 (1994): 11-24.
- Gertz, Janet. Oversize Color Images Project. 1994 1995: Final Report of Phase 1. Washington, DC: The Commission on Preservation and Access, 1995.
- Glossary of Imaging Technology. 7th ed. (AIIM TR2-1992). Silver Spring, MD: Association for Information and Image Management, 1992.



- Graham, Peter S. <u>Intellectual Preservation</u>: <u>Electronic Preservation of the Third Kind</u>. Washington, DC: The Commission on Preservation and Access, 1994.
- Jermann, Peter. "Digital Imaging Basics." <u>Technical Leaflet</u>. Andover, MA: Northeast Document Conservation Center, 1994.
- -----. "Implications of Electronic Formats for Preservation Administrators." The Commission on Preservation & Access Newsletter, no. 62 (September 1993): insert 1-2.
- Kenney, Anne R. "Digital-to-Microfilm Conversion: An Interim Preservation Solution." <u>Library Resources and Technical Services</u>, 38 (January 1994): 87-95.
- Kenney, Anne R. and Stephen Chapman. <u>Tutorial: Digital Resolution Requirements for Replacing Text-Based Materials: Methods for Benchmarking Image Quality</u>. Washington, DC: The Commission on Preservation and Access, 1995.
- Kenney, Anne. R. with Michael A. Friedman and Sue A. Poucher. <u>Preserving Archival Material Through Digital Technology: Final Report: A Cooperative Demonstration Project, October 1992-March 1993</u>. Ithaca, NY: Cornell University, 1993.
- Kenney, Anne R. and Lynne K. Personius. <u>A Testbed for Advancing the Role of Digital Technologies for Library Preservation and Access: Final Report by Cornell University to the Commission on Preservation and Access, Ithaca, NY: Cornell University, 1993.</u>
- Lesk, Michael. <u>Preservation of New Technology: A Report of the Technology Assessment Advisory Committee to the Commission on Preservation and Access.</u> Washington, DC: The Commission on Preservation and Access, 1992.
- McClung, Patricia A., ed. <u>RLG Digital Image Access Project: Proceedings from an RLG Symposium held March 31 and April 1, 1995, Palo Alto, California</u>. Mountain View, CA: Research Libraries Group, Inc., 1995.
- Martin, R.S. and F. Phillips. "Scanning Historical Documents: The Electronic Imaging Laboratory at Louisiana State University." <u>Journal of Education for Library and Information Science</u>, 34:4 (Fall 1993): 298-301.
- Mason, Pamela R. "Preserving and Providing Access to a Special Collection of Botanical Prints and Texts." Ninth Annual Computers in Libraries '94: Electronic Conference Proceedings. Westport, CT: Meckler, 1994.
- May, Thornton A., ed. <u>Electronic Image Management Case Studies</u>. Silver Spring, MD: Association for Information and Image Management, 1993.
- Mohlhenrich, Janice, ed. <u>Preservation of Electronic Formats & Electronic Formats for Preservation</u>. Fort Atkinson, WI: Highsmith Press, 1993.
- "National Digital Library Federation Agreement Signed." <u>The Commission on Preservation and Access Newsletter</u>, no. 80 (June 1995): 1.
- "Penn State Completes Scanning in Digital Project." <u>The Commission on Preservation & Access Newsletter</u>, no. 60 (September 1993): 1.
- Rothenberg, Jeff. "Ensuring the Longevity of Digital Documents." <u>Scientific American</u>, 272:1 (January 1995): 42-47.



- Saffady, William. Optical Disks vs. Micrographics as Document Storage and Retrieval Technologies. Westport, CT: Meckler, 1988.
- Starbird, Robert W. and Vilhaver, Gerald C. <u>A Manager's Guide to Electronic Imaging</u>. Silver Spring, MD: Association for Information and Image Management, 1992.
- Stokes, John. "Image Management." Microform Review, 21:2 (Spring 1992): 77-81.
- Trader, Margaret P. "Preservation Technologies: Photocopies, Microform, and Digital Imaging—Pros and Cons." Microform Review, 22:3 (Summer 1993): 127-34.
- "USC Libraries Complete Study of Digital Photographic Archives." <u>The Commission on Preservation and Access Newsletter</u>, no. 79 (May 1995): 5.
- "USC to Preserve California Historic Society Collection." <u>The Commission on Preservation & Access Newsletter</u>, no. 62 (September 1993): 3.
- "University of Tennessee Completes Scanning of Music Collection." <u>The Commission on Preservation and Access Newsletter</u>, no. 77 (April 1995): 3.
- "UTK Scanning the Galston-Busoni Collections." <u>The Commission on Preservation & Access Newsletter</u>, no. 62 (September 1993): 3-4.
- Waters, Donald J. <u>Electronic Technologies and Preservation</u>. Washington, DC: The Commission on Preservation and Access, 1992.
- ------- From Microfilm to Digital Imagery: On the Feasibility of a Project to Study the Means, Costs and Benefits of Converting Large Quantities of Preserved Library Materials from Microfilm to Digital Images: A Report of the Yale University Library to the Commission on Preservation and Access. Washington DC: The Commission on Preservation and Access, 1991.
- Waters, Donald J. and Shari Weaver. <u>The Organization Phase of Project Open Book: A Report to the Commission on Preservation and Access</u>. Washington, DC: Commission on Preservation and Access, 1992.
- Watt, Marcia and Lisa Biblo. "CD-ROM Longevity: A Selected Bibliography." Conservation Administration News, no. 60 (January 1995): 11-13.
- Willis, Don. <u>A Hybrid Systems Approach to Preservation of Printed Materials</u>. Washington, DC: The Commission on Preservation and Access, 1992.

