ED 270 499	TM 860 389
AUTHOR TITLE	Reckase, Mark D. The Use of Tailored Testing with Instructional
INST ITUTION	Programs. Final Report. American Coll. Testing Program, Iowa City, IA. Test Development Div.
SPONS AGENCY	Office of Naval Research, Arlington, Va. Personnel and Training Research Programs Office.
REPORT NO	ONR-86-1
PUB DATE	Mar 86
CONTRACT	NOOO14-82-K-0716
NOTE	43p.
PUB TYPE	Reports - Research/Technical (143)
	Tests/Evaluation Instruments (160)
EDRS PRICE	MF01/PC02 Plus Postage.
DESCRIPTORS	*Achievement Tests; *Adaptive Testing; Attitude
	Measures; *Computer Assisted Testing; Latent Trait
	Theory; Microcomputers; *Military Training;
	Postsecondary Education; Radar; *Student Attitudes;
	*Test Format; Testing Problems
IDENTIFIERS	Computerized Testing Evaluative Survey; Paper and Pencil Tests

ABSTRACT

A computerized testing system was implemented in conjunction with the Radar Technician Training Course at the Naval Training Center, Great Lakes, Illinois. The feasibility of the system and students' attitudes toward it were examined. The system, a multilevel, microprocessor-based computer network, administered tests in a sequential, fixed length format for the purpose of comparing the effect of mode of administration of test items (computerized versus paper-and-pencil). Since the one-parameter and three-parameter logistic models were both determined to be acceptable, the less expensive one-parameter model was used. The results indicated that, in spite of hardware problems, the system design was viable and that microcomputers could be used to administer achievement tests in an instructional program environment. Some items were found to operate differently when administered on a computer screen as compared to a paper-and-pencil administration. Further research was suggested to determine the cause of the differences in item performance. A 23-item attitude survey, which is appended, was administered to a sample of 136 trainees. The trainees generally had no difficulty taking the test on the computer, and 62 percent indicated that they enjoyed it. (Author/GDC)

*****	***********	**********	*******	*******	*******	********	***
*	Reproductions	supplied by	EDRS are	the best f	that can	be made	*
*	•	from the	original	document.			*
****	***********	********	******	******	*******	*****	***



Final Report

The Use of Tailored Testing With Instructional Programs

Mark D. Reckase

Research Report ONR 86-1 March 1986

> U S DEPARTMENT OF EDUCATION Office of Educational Research and Improvement EDUCATIONAL RESOURCES INFORMATION CENTER (ERIC)

> CENTER (ERIC) Th , document has been reproduced as received from the person or organization originating it

Minor changes have been made to improve reproduction quality.

 Points of view or opinions stated in this document, do not necessarily represent official OERI position or policy.



The American College Testing Program Assessment Programs Area Test Development Division Iowa City, Iowa 52243

Prepared under Contract No. N00014-82-K-0716 Contract Authority Identification Number, NR150-499 with the Personnel and Training Research Programs Psychological Sciences Division Office of Naval Research

Approved for public release, distribution unlimited Reproduction in whole or in part is permitted for any purpose of the United States Government INCLASSIFIED

SECUPITY CLASSIF CATION OF THIS PAGE

REPORT	DOCUMENTATION	PAGE
--------	---------------	------

Ta REPORT SECURITY CLASSIFICATION		TO RESTRICTIVE	MARKINGS			
UNCLASSIFIED						
2a SECURITY CLASS FICATION AUTHORITY		3 DISTRIBUTION / AVAILABILITY OF REPORT				
26 DECLASSIFICATION / DOWNGRADING SCHEDU	r	Approved for public release: distribution un-				
CO DECENSII CE HORA DO MANGRADING SCHEDUL	. C				r in part is	
4 PERFORMING ORGANIZATION REPORT NUMBE		<u>permitted</u> f	or any Durb	ose of the [.S. Cove.	
ONR 86-1	101	3 VIUNITORING	URGANIZATION R	EPORT NUMBER(S)	
UNK 00-1						
60 NAME OF PERFORMING CREANIZATION	EU OFFICE SYMBOL	7. 11.115 05 11		AU 7 A TION		
ACT	(If applicable)	PERSONNEL	DNITORING ORGA	RESEARCH PE	ROGPANS	
AU1			NAVAL RESE			
6c ADDRESS 'City, State, and ZIP Code)		+				
a AD TRESS City, State, and ZIP (ode)		1	y, State, and ZIP			
P.O. BOX 163				Research Pr		
IOWA CITY, IA 52243				arch (Code 4	42PT)	
80 NAME OF FUNDING SPONSORING	RE OFFICE EVENO		<u>, VA 22217</u>			
ORGANIZATION	8b OFFICE SYMBOL (If applicable)	9 PROCUREMENT	I INSTRUMENT ID	ENTIFICATION NU	MBER	
		N00014-82	-K-0716			
8c. ADDRESS (City, State, and ZIP Code)						
or Abbress (city, state, and zim Lode)			UNDING NUMBER			
		PROGRAM ELEMENT NO	PROJECT	TASK	WORK UNIT ACCESSION NO	
		61153N	RR042-04	042-04-01	NR150-497	
11 TITLE (Include Security Classification)						
The Use of Tailored Testing w	th Instruction	al Programs				
12 PERSONAL AUTHOR(S)						
Mark D. Reckase						
	EPOL TO85AUG31	14 DATE OF REPO			COUNT	
16 SUPPLEMENTARY NOTATION	EPUL 1085AUG II	<u> 1986, Marc</u>		31		
17 COSATI CODES	18 SUBJECT TERMS (of personal and	I identify by bland	- number)	
FIELD GROUP SUB-GROUP			e ii necessary and			
	Computerized				onse theory	
	computerized	l adaptive te	esting	Mode effec		
19 ABSTRACT (Continue on reverse if necessary	and identify by block -					
This report describes th	e computerized	testing syst	em that was	implemented	i in con-	
junction with the Radar Techn	ician Training	Course at th	e Naval Tra	ining Center	r at Great	
Lakes, Illinois and the resea	rcn that was pe	rtormed usin	g the system	m. The syst	em was a	
multilevel, microprocessor-ba	sea computer ne	twork with e	ach testing	station cap	able of	
operating as a stand-alone te	st administerin	g computer.	The system	was used to	administer	
tests in a sequential, fixed	length format f	or the purpo	se of gaini	ng informati	on on the	
effect of mode of administrat	ion on test ite	ins.				
The excise t						
The project demonstrated	that the syste	m design was	viable and	that microc	omputers	
could be used to administer a	chievement test	s in an inst	ructional p	rogram envir	conment.	
Trainees were found to have n	o difficulty ta	king the tes	t on the con	mputer termi	nals. For	
the small item pools availabl	e for this cour	se, a one-pa	rameter log	istic based	testing	
20 DISTRIBUTION / AVAILABILITY OF ABSTRACT		21 ABSTRACT SE	CURITY CLASSIE	ATION		
UNCLASSIFIED/UNLIMITED SAME AS R	PT DTIC USERS	1				
22a NAME OF RESPONSIBLE INDIVIDUAL		UNCLASSIF		1 220 OFFICE SY		
Dr Charles Davis		(202) 69				
DERIC: 1473, 84 MAR 83 API	Redition may be used un					
	All other editions are of			CLASSIFICATION C	F THIS PAGE	
		ે ગ	UNCLA	SSIFIED		

BESI COPY AVAILABLE

19. procedure was found to operate adequately. Some items were found to operate differently when administered on a computer screen as compared to a paper-and-pencil administration. Further research is needed to determine the cause of the differences in item performance.



Contents

	Page
Introduction	2
Instructional Environment	2
Course Description	3
Course Exams	.11
Systems Design	.13
Hardware	.13
Software	.16
Research Projects	.17
Summary and Conclusions	.22
References	.24
Appendix	.25



Final Report

2

The Use of Tailored Testing with Instructional Programs

The primary objective of the project was to investigate issues that are related to the implementation of tailored, or adaptive, testing in the instructional programs environment. These issues are of two major types:

- Those related to the design of a computer system f. the administration, scoring, and reporting of results in tailored tests.
- Those related to the psy-hometric theory that is the foundation of tailored testing.

To address these issues in a practical and realistic way, this project involved the staff at the Great Lakes Naval Training Center in developing and testing a computer system for use in administering tests in conjunction with instruction programs at the base. This report is a summary of the knowledge gained from the development and implementation of the system.

The report is composed of three sections. The first describes the instructional environment at the training center that served as a test site for the tailored testing system. The second section describes the computer hardware used for the project and the software that was developed for the implementation of instructional testing at Great Lakes Naval Training Center. The third section describes the psychometric research that was performed as part of the project and summarizes the results of the research.

Instructional Environment

Since the goal of this project was to evaluate tailored testing for instructional purposes in a realistic educational environment, arrangements



were made to implement tailored testing in the Radar Technician Training Course in the Electronics Technician School at the Naval Training Center at Great Lakes, Illinois. This course was selected for use because it was taken by a relacively large number of trainees (approximately 60 new trainees started the course each week), it had fairly extensive item pools available for the material covered by the course, the trainees were fairly sophisticated about computer equipment, and systems programming support was available from the Naval Education and Training Program Development Center Detachment at Great Lakes.

Course Description

The Radar Technician Training Course is a six week course that is divided into three major areas. These areas, in turn, are subdivided into instructional modules. Table 1 presents a brief outline of the course, showing the major areas and the modules. The performance of trainees in the course was evaluated using examinations covering the three major areas: power, transmitter, and receiver. The trainees were required to receive a score equal to or greater than 64% of the total possible on each exam in order to proceed through the course. If they failed a test they were given remediation and retested over the same material, but with an alternate form of the test. Trainees who failed an examination three times were dropped from the course.

Although the testing and remediation procedure implied a self-paced instructional strategy, in actuality there was little flexibility in the rate at which trainees could proceed through the course. At most, trainees were allowed to spend three extra days on the material from a section of the course.



3

Table 1						
			Course Outli	ne		
for	the	Radar	Technicians	Training	Course	

Major Area	Module Number	Description
	4.1.1	Introduction to AN/SPS-10 Radar Set
Power	4.1.2	Primary Power Distribution
	4.1.3	AC Voltage Regulator
	4.1.4	DC Power Supply
	4.2.1	Modulator
Transm	itter	4.2.2 Radar Transmitter
	4.2.3	RF System
	4.3.1	Radar Receivers
Receiv	er	4.3.2 Adapter, Indicator
	4.3.3	Video Clutter Suppressor
	4.3.4	Antenna System

The instructional schedule for the course is given in Table 2. This table gives the topic number for the class, the type of class, the class period, the topic description, and the ratio of students to instructor. The first three digits of the topic number refer to the instructional modules listed in Table 1. The fourth digit refers to specific topics within the module. The class period indicates the number of hours since the beginning of training. The Radar Technician Training Course begins at hour 741 with a three hour class on "Introduction to Radar Systems" and ends at hour 980 after the four hour performance test on receivers. Thus, the course is 240 hours long, arranged into 30, eight hour days.



TOPIC NO.	TYPE	PERIOD	TOPIC	RATIO
4.1.1.1	Class	741	Introduction to Radar Systems	20:1
		742		20:1
		743		20:1
	Class	744	GMT	
4.1.1.1	Class	745	Intro to Radar Sys (cont'd)	20:1
		746		20:1
		747		20:1
		748		20:1
4.1.1.2	Class	749	Radar Principles	20:1
		750		20:1
		751		20:1
	Class	752	CMT	
4.1.1.2	Class	753	Radar Principles (cont'd)	2 0: 1
		754		20:1
		755		20:1
4.1.1.3	Class	756	Introduction to AN/SPS-10	20:i
		757		20:1
		758		20:1
		759		20:1
		760		20:1
4.1.1.3	Class	761	Intro to AN/SPS-10	20:1
		762		20:1
		763		20:1
		764		20:1
		765		20:1
		766		20:1
		767		20:1
	Class	768	GMT	20:1
4.1.1.4	Lab	769	AN/SPS-10 Lab	6:]
		770	4.1.1.4 1J Familiarization	6:1
		771	with the AN/SPS-10 Radar Set	6:
		772	4.1.1.4 2J AN/SPS-10 Radar Set	6:
		773	and AN/SPA-25 Indicator	6:
		774	operating procedures	6:
		775		
	Class	776	GMT	

Table 2							
Advanced	Electronics	Field	Master	Schedule			
Rada	r Technician	s Trai	ning Co	urse			



TOPIC NO.	TYPE	PERIOD	TOPIC	RATIO
4.1.2.1	Class	777	Primary Power Distribution	20:1
		778		20:1
		779		20:1
		780		20:1
		781		20:1
		782		20:1
		783		20:1
	Class	784	GMT	
4.1.2.1	Class	785	Pri Power Dist (cont'd)	20:1
		786		20:1
		787		20:1
		788		20:1
		789		20:1
		790		20:1
		791		20:1
	Class	792	GMT	
4.1.3.1	Class	793	AC Voltage Regulator	20:1
		794		20:1
		795		20:1
		796		20:1
4.1.4.1	Class	797	DC Power Supply	20:1
		798		20:1
		799		20:1
		800		20:1
4.1.2 - 4.1.3	Lab	801	AC Voltage Regulator Lab	6:1
		802		6:1
		803	DC Power Supply Lab	6:1
		804		6:1
4.1.2.2		805		6:1
	Lab	806	Primary Power Distribution Lab	6:1
4 1.3.2		807	4.1.2.2 lJ	6:1
	Class	808	GMT	
4.1.3.2	Class	809	Written Exam (Power)	20:1
4.1.4.2		810		20:1
		811		20:1
		812		20:1
4.1.2.2	Lab	813	Primary Power Distribution Lab	6:1
		814	4.1.2.2 2J	6:1
		815		6:1

Table 2 (Continued)



Table 2 (Continued)

TOPIC NO.	TYPE	PERIOD	TOPIC	RATIC
	Class	816	GMT	
4.1.2. 2	Lab	817	Primary Power Distribution Lab	6:1
		818	4.1.2.2 2J (cont'd)	6:1
		819		6:1
		820		6 :]
		821		6:1
		822		6:1
		823		6:1
	Class	824	GMT	
4.1.2 - 4.1.3	Lab	825	Performance Test (PPD/ACVR)	6:1
		826		6:2
		827		6:1
		828		6:2
4.2.1.1	Class	829	Vacuum Tube TPG	20:2
		830		20:2
		831		20:
	Class	832	GMT	20:
4.2.1.1	Class	833	Vacuum Tube TPG (cont'd)	20:
		834		20:
		835		20:
		836		20:
		837		20:
		838		20:
		839		20:
4 2 1 2	C1	840		20:
4.2.1.2	Class	841	Modulator (MPG)	20:
		842 843		20: 20:
		845		20:
		845		20:
		846		20:
4.2.1.4	Class	847	Solid State TPG	20:
	Class	848	GMI	
4.2.1.4	Class	849	Solid State TPG (cont'd)	20:
		850		20:
		851		2 0:
		852		20:
4.2.2.1	Class	853	Microwave Devices	20:
		854		20:
		855		20:



TOPIC NO.	TYPE	PERIOD	TOPIC	RATIO
	Class	856	GMT	20:1
4.2.2.1	Class	857	Microwave Devices (cont'd)	20:1
		858		20:1
		859		20:1
4 . 2 . 2 . 2	Class	860	Microwave Xmtr Tubes	20:1
		861		20:1
		862		20:1
		863		20:1
	Class	864	GMT	
4.2.2.3	Class	865	Transmitter	20:1
		866		20:1
		867		20:1
		868		20:1
4.2.3.1	Class	869	RF Systems	20:1
		870		20:1
4.2.1.3	Lab	871	TPG and MPG Lab 4.2.1.3 1J	6:1
	Class	872	GMT	
4.2.1.3	Lab	873	TPG and MPG Lab 4.2.1.3 2J	6:1
		874		6:1
		875		6:1
		876		6:1
		877		6:1
		878		6:1
4.2.2.4	Lab	879	Transmitter Lab 4.2.2.4 lJ	6:1
		880		6:1
		881	Transmitter Lab (cont'd)	6:1
		882	4.2.2.4 2J & 3J	6:1
		883		6:1
4.2.3.2	Lab	884	RF System 4.2.3.2. 1J	6:1
		885		6:1
		886		6:1
	C 1	887	CMT	6:1
	Class	888	GMT	
4.2.1 - 4.2.2	Class	889	Written Exam (Xmtr)	20:1
		890		20:1
	. .	891		20:1
4.2.1 - 4.2.2	Lab	892	Performance Test (Xmtr)	6:1
		893		6:1
		894		6:1
	<u>.</u>	895		6:1
	Class	896	GMT	

Table 2 (Continued)



TOPIC NO.	TYPE	PERIOD	TOPIC	RATIO
4.3.1	Class	897	Introduction to Receivers	20:1
4.3.1.1	Class	898	Introduction to Receivers (cont'd)	20:1
		899		20:1
		900		20:1
		901		20:1
		902		20:1
		903		20:1
	Class	904	GMT	
4.3.1.2	Class	905	IF Strip	20:1
		906		20:1
4.3.1.3	Class	907	Detectors and Video Circuits	20:1
4.3.1.5	Class	908	Automatic Frequency Control	20:1
		909		20:1
		910		20:1
	a 1	911		20:1
	Class	912	GMT	
4.3.1.4	Class	913	Interference Elimination Circuits	20:1
		914		20:1
		915		20:1
		916		20:1
		917		20:1
4.3.2.1	Class	918	Adapter Indicator Trigger Ckts	20:1
		919		20:1
	a 1	920		20:1
4.3.2.2	Class	921	Adapter Indicator Video Ckts	20:1
4.3.2.2	Class	922	Adapter Indicator Video Ckts	20:1
		923	-	2 0: 2
4.3.3.1	Class	924	Video Clutter Suppressor	20:
		925	••	20:2
4.3.4.1	Class	926	Synchros/Servos/Antennas	20:
		927	•	20:
	Class	928	GMT	
4.3.4.1	Class	929	Synchros/Servos/Antennas	20:
4.3.4.2	Class	930	Antennas Systems	20:
		931	•	20:
		932		20:
4.3.4.3	Lab	933	Antenna System Lab	6:
		934	4.3.4.3 1J & 2J	6:

Table 2 (Continurd)



TOPIC NO.	TYPE	PERIOD	TOPIC	RATIO
<u> </u>		935		6:1
	Class	936	GMT	6:1
4.3.1.6	Lab	937	Receiver Lab 4.3.1.6 lJ	6:1
		938		6:1
		939		6:1
		940		6:1
		941		6:1
		942		6:1
		943		6:1
		944	GMT	6:1
4.3.1.6	Lab	945	Receiver Lab (cont'd)	6:1
		946		6:1
		947		6:1
		948		6:1
		949		6:1
4.3.2.3	Lab	950	Adapter Indicator Lab	6:1
		95 1		6:1
	Class	952	GMT	
4.3.2.3	Lab	953	Adapter Indicator Lab (cont'd)	6:1
		954		6:1
		955		6:1
	Lab	956	Overall Systems Labs	6:1
		957		6:1
		958		6:1
		959		6:1
		960		6:1
	Lab	961	Overall Systems Lab (cont'd)	6:1
		962		6:1
		963		6:1
		964		6:1
		965		6:1
		966		6:1 6:1
	01	967 069	CM/m	0:1
	Class	968	GMT Area Barrier	20:1
	Class	969 970	Area Review	20:1
		970 971		20:1
4.3.1 - 4.3.2	<u>C1 a a a</u>		Written Exam (Rcvr)	20:1
4.3.1 - 4.3.2	Class	972 073	WILLEN EXAM (RCVF)	20:1
		973		20.

Table 2 (Continued)



14

•

TOPIC NO.	TYPE	PERIOD	TOPIC	RATIO
	Class	975 976	GMT	20:1
4.3.1 - 4.3.2	Lab	977 978 979	Performance Test (Rcvr)	6:1 6:1 6:1
		980		6:1

Table 2 (Continued)

Course Exams

The three tests used for this project were administered at hour 809 (Power), 889 (Transmitter), and 972 (Receiver). Two forms of each of the tests were available for use. Table 3 summarizes the characteristics of each of the tests. The tests are quite valiable in quality and some have fairly low reliabilities. Each of the tests was constructed by selecting the items from an item pool that had been developed for each content area. A description of the item pool for each of the course content areas is given in Table 4. Since the items were sampled from the item pool with replacement, the test forms frequently had items in common and not all items in the pool were used. Therefore, the number of items available for calibration using item response theory models was less than the total number of items in the pool. The fifth column of the table indicates the number of items available for calibration and the sixth column gives the sample size for calibration. For tests A22 and A23, the sample sizes varied for the items within the pool pecause of overlap in the tests.



Examination	Number of Items	x	SD	KR-20	p	r pc.bis	N
A211	43	34.12	5.34	.83	.79	.38	497
A212	44	32.15	3.41	.51	.73	.13	428
A221	30	23.88	4.05	.76	.80	.32	515
A222	30	25.83	2.30	.50	.86	.12	415
A231	30	24.24	2.80	.52	.81	.12	448
A232	30	23.67	2.79	.49	.79	.13	410

Table 3 Characteristics of Course Examinations

Note: The first two digits of the examination code indicate the course component and the last digit indicates the form.



				Number of	
Test	Module	Number of Items	Total	Item Calibrated	N
A21	1	60			
	2	34			
	3	17			
	4	8			
			119	86	1160
A22	1	52			
	2 3	34			
	3	11			
			97	60	400-700
A23					
	1	40			
	2	10			
	2 3	1			
	4	27			
			78	60	400-700

Table 4 Radar Technicians Training Course Item Pool

System Design

Hardware

The system design for the computerized adaptive testing project at Great Lakes was predicated on several assumptions. They were:

- Each testing station should be capable of functioning as a stand-alone test administrator for reasons of system reliability.
- The results of a test would have to be accumulated for a class so that class reports and item analyses could be generated.
- The system should be able to administer different tests to different students.



In order to meet the assumptions with equipment that was available at the start of the project, a hierarchical computer structure was designed. The system had three levels: (1) the testing stations, (2) midlevel computers for collecting results from eight testing stations and sending them to a central processor, and (3) a large, top level computer that would compile data and generate the reports. This configuration is shown schematically in Figure 1.

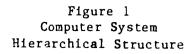
Each testing station consisted of an Ohio Scientific Challenger computer with two floppy disk drives and the OS 65U V1.3 operating system and a Hazeltime 1420 terminal. The terminals were located in carrels in a testing room. The computers were located in a separate room that was under the control of the instructional staff.

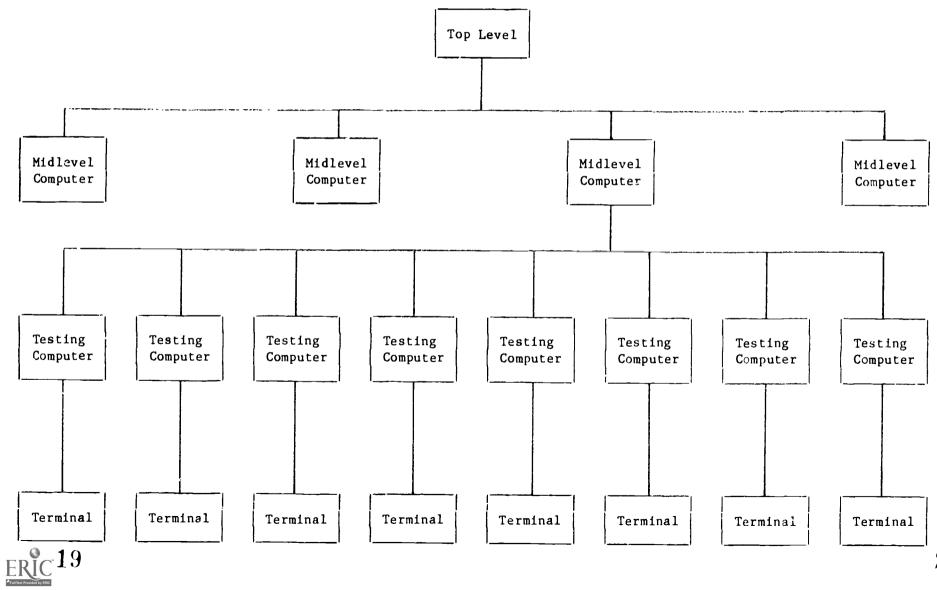
Eight of the testing stations were connected to each midlevel compu er. This computer was also an Ohio Scientific Challenger computer with two floppy disk drives and the OS 65U V1.3 operating system. Although four midlevel computers were in place at Great Lakes, only 22 testing stations were available. Thus, the full 32 testing station capacity of the system was not realized.

The four midlevel computers transmitted test results to the top level computer. This computer was an Ohio Scientific C-3B microprocessor with 48K random disk and a 74 megabyte (formated) Winchester hard disk. The computer also had two floppy disk drives and a tape backup. Two of these computers were purchased for the project. One served as a backup for the other to insure system reliability. The two top level computers also allowed for potential expansion to 64 testing stations.



14





Software

Two test administration programs were developed to run on the system. The first was a program that administered a fixed set of test items to each examinee with a randomly selected order. That is, each examinee received the same set of test items, but the order of the items was randomly determined for each individual. This program was to be used at the initiation of computerized testing to collect data addressing the issue of whether items function the same when administered on a computer screen as when administered in paper-and-pencil form. The fixed set of items administered by the computer was the same item set used on the regular paper-and-pencil tests.

16

The second administration program developed during the project was for the adapt've administration of the course tests. This program was based on the one-parameter logistic (Rasch) item characteristic curve model. This model was selected as a result of a research study that will be described later in this report.

Adaptive testing procedures require algorithms for selecting items, for estimating ability, and for terminating the testing session. The program produced for this project used maximum information item selection, maximum likelihood ability estimation, and a sequential probability ratio test (Reckase, 1983) for the pass/fail decision to terminate testing. Since the maximum likelihood estimation procedure cannot compute ability estimates until both correct and incorrect responses have been obtained, a fixed stepsize, upand-down procedure was used to obtain ability estimates before both types of responses were available.

After the final ability estimate was obtained for each examinee, the item response theory theta estimate was converted to an estimated true-score based



on the entire item pool for that test. The estimated true score was the score reported to both the examinee and the instructor.

Both of the test administration programs were written in Ohio Scientific BASIC for use with the OS 65U V1.3 operating system. They both accessed item pools stored on floppy disks at the testing station computers.

System software for the communications among computers was also developed as part of the project. Personnel from the Naval Education and Training Program Development Center Detachment at Great Lakes assisted with the development of this software. This set of programs accumulated test results from the testing stations and stored them on the hard disk at the top level computers. Other software developed on the project was used to generate reports for the instructor using this information.

The computer system used for administering the test at Great Lakes was described in several professional papers during the life of the project. The references for these papers are given below.

McKinley, R.L., & Reckase, M.D. (1983). Adaptive testing in a military training environment. In <u>Proceedings of the 25th Annual Conference of the</u> <u>Military Testing Association</u> (pp. 118-123). Pensacola, Florida: Naval Education and Training Program Development Center, Sanfley.

McKinley, R.L., & Reckase, M.D. (1984, April). <u>Implementing an adaptive</u> <u>testing program in an instructional program environment</u>. Paper presented at the meeting of the American Educational Research Association, New Orleans.

Reckase, M.D., & McKinley, R.L. (1984, August). <u>The use of adaptive testing</u> for instructional programs. Paper presented at the meeting of the American Psychological Association, Toronto.

Research Projects

Three studies were performed as part of this research project. They were: (a) a study to gain information needed to select the appropriate item



response theory model for use with the item pools available for the project, (b) a study to determine the effect of mode of test administration (paper-andpencil or computer) on the operation of the test items, and (c) a survey of the attitudes of trainees toward taking tests on a computer.

The results of the first study, on the appropriate item response theory model for adaptive testing using the radar technician item pool, were reported in a technica! report and a convention paper. The references for the report and paper are given below.

McKinley, R.L., & Reckase, M.D. (1983). <u>An evaluation of one-and three-parameter logistic tailored testing procedures for use with small item pools</u>. (Research Report ONR 83-1). Iowa City, Iowa: The American College Testing Program.

McKinley, R.L., & Reckase, M.D. (1984, April). <u>An evaluation of one-and</u> <u>three-parameter logistic tailored testing procedures for use with small item</u> <u>pools</u>. Paper presented at the meeting of the National Council on Measurement in Education, New Orleans.

This study used a two-stage evaluation plan to compare the ability estimates yielded by computerized adaptive testing procedures based on the one parameter logistic (IPL) and the three parameter logistic models (3PL). The first stage of the study used real data, while the second stage used simulated data. In the first stage, response data for 3000 examinees were obtained for the 40 items on a form of the ACT Assessment Mathematics Usage Test. The first 2000 cases were used to obtain item parameter estimates for both models. Using these estimates, IPL and 3PL tailored tests were simulated using the response data for the remaining 1000 cases. Both computerized adaptive testing procedures employed maximum likelihocd ability estimation and maximum information item selection. The sets of ability estimates obtained from the two procedures were then compared.



18

In the second stage of the study, response data for 3000 cases were simulated using the 3PL item parameter estimates from the first stage as true parameters. True abilities were selected for the simulation from the standard normal distribution. The first 2000 cases of the generated data were used for the 1PL and 3PL calibration of the items, and the remaining 1000 cases were used to simulate 1PL and 3PL adaptive tests. The ability estimates obtained from the two procedures were compared to each other and the true ability parameters.

The results of both stages of the study indicated that the 1PL and 3PL adaptive tests yielded highly correlated ability estimates, and there was not apparent advantage in terms of ability estimation to using one of the models over the other. Because the 1PL procedure was less expensive to use, it was the recommended model for this application.

The result of the second study, on the effect of mode of test administration, was reported in a convention paper. The reference for the paper is given below.

Ackerman, T.A. (1985, October). <u>An investigation of the effect of</u> <u>administering test items via the computer</u>. Paper presented at the meeting of the Midwest Educational Research Association, Chicago.

This study compared the performance of 86 items from the item pool for the Radar Technician Training Course when administered on a papes-and-pencil test to that when administered on a computer screen. The responses to the items were first analyzed using the one-parameter logistic model to obtain difficulty parameter estimates from each of the administrations. The pairs of estimates for the items were then analyzed using a principal components



24

technique to determine which items had difficulty parameter estimates that did not fall along a simple linear function.

Of the 86 items analyzed, 26 were found to exhibit significant differences in performance related to administrative medium. Eleven items were found to be harder when administered on the computer screen, and 15 were found to be easier. No obvious reasons could be determined for the differences. Several hypotheses, such as the differences being related to amount of verbal material in an item or item format were eliminated. Further work needs to be done to determine the cause of the "mode effect".

The third research study carried out as part of this project was a survey of the attitudes of trainees at Great Lakes toward the administration of tests by computer. A sample of 136 trainees was administered an attitude survey immediately following the administration of a test to them by computer. A copy of the survey is included in an appendix to this report. The distribution of responses to the 23 items in the survey is presented in Table 5.



25

Item	Response					
	a	b	с	đ		
1	16	40	56	25		
2	7	12	80	38		
3	124		13			
4	1	4	132			
5	30	20	84			
6	75	13	48			
7	7	78	52			
8	2	20	1	113		
9	3	12	23	98		
10	118	13	4			
11	115	18	3			
12	21	115				
13	135		1			
14	56	64	16			
15	26	92	18			
16	3	129	4			
17	1	132	3			
18	54	67	14			
19		135	1			
20	32	70	33			
21	85	26	24			
22	93	31	11			
23	12	114	9			

Table 5 Distribution of Responses to the computerized Testing Survey

The responses generally show that the trainees had no difficulty taking the test on the computer and, in fact, 62% indicated that they "enjoyed" the computerized test. They felt that the instructions to the test were clear and that the pacing of the test was not too fast (the items were untimed), although they indicated that taking the test on the computer was faster than for a paper-and-pencil test. There was little indication of problems with reading the terminal screen or with eye fa 'gue. The trainees had no difficulty finding the proper keys on the terminal keyboard. The only negative comment concerned examinees being unable to go back to questions once they were off the screen. Sixty-eight percent indicated that they were bothered by being unable to go back to previous items. Overall, the trainees had no difficulty with the computerized test administration.

Summary and Conclusions

This report describes the computerized testing system that was implemented in conjunction with the Radar Technician Training Course at the Naval 'raining Center at Great Lakes, Illinois and the research that was performed using the system. The system was a multilevel, microprocessor-based computer network with each testing station capable of operating as a standalone test administration system. The system was used to administer tests in a sequential, fixed length format for the purpose of gaining information on the effect of mode of administration on test items.

Although software was developed for an adaptive administration of test items, the system was never used for adaptive testing because of repeated hardware fail.res. These failures were particularly vexing because the hardware manufacturer, Ohio Scientific Inc., went out of business during the



22

project, and maintenance was difficult to obtain. The computer system used is now obsolete and cannot be obtained through any source. The hardware problems emphasize the need for developing a computerized testing system using hardware from a well established manufacturer.

Despite the hardware difficulties, the project did demonstrate that the system design was viable and that microcomputers could be used to administer achievement tests in an instructional program environment. The survey research showed that the trainees had no difficulty taking the test on the computer terminals. The research on model selection showed that, for the small item pools available for this course, a one-parameter logistic based testing procedure would perform adequately.

One research finding from this project indicated that some caution should be exercised when implementing computerized testing. It was found that some test items performed differently when administered on a terminal screen than when administered on a paper-and-pencil test. Further research is needed to determine the kinds of items that are affected by mode of administration and whether the effect will make the item easier or harder than the paper-andpencil form.

Overall, this project has shown that computerized testing can be effectively used, but that system reliability should be a major factor in the development of such a system. With the recent advances in microcomputer hordware, widespread implementation of computerized testing in support of instruction can soon be expected.



23

ટેરે

References

- Ackerman, T.A. (1985, October). An investigation of the effect of administering test items via the computer. Paper presented at the meeting of the Midwest Educational Research Association, Chicago.
- McKinley, R.L., & Reckase, M.D. (1983). Adaptive testing in a military training environment. In <u>Froceeding of the 25th Annual Conference of the</u> <u>Military Testing Association</u>. (pp. 118-123). Pensacola, Florida: Naval Education and Training Program Development Center, Sanfley.
- McKinley, R.L., & Reckase, M.D. (1983). <u>An evaluation of one- and three-</u> <u>parameter logistic tailored testing procedures for use with small item</u> <u>pools</u>. (Research Report ONR 83-1). Iowa City, IA: "he American College Testing Program.
- McKinley, R.L., & Reckase, M.D. (1984, April). <u>Implementing an adaptive</u> <u>testing program in an instructional program environment</u>. Paper presented at the meeting of the American Educational Research Association, New Orleans.
- McKinley, R.L., & Reckase, M.D. (1984, April). An evaluation of one- and three-parameter logistic tailored testing procedures for use with small item pools. Paper presented at the meeting of the National Council on Measurement in Education, New Orleans.
- Reckase, M.D. (1987). A procedure for decision making using tailored testing. In D.J. Weiss (Ed.). <u>New horizons in testing</u>. New York: Academic Press.
- keckase, M.D., & McKinley, R.L. (1984, August). The use of adaptive testing for instructional programs. Paper presented at the meeting of the American Psychological Association, Toronto.



Appendix

Computerized Testing Evaluative Survey



PLEASE COMPLETE THE FORM BELOW AND RETURN IT TO THE TEST ADMINISTRATOR DEFORE LEAVING THE TESTING ROOM.

NAME		
LAST	FIRST (Please Print)	MIDDLE INITIAL
SOCIAL SECURITY NUMBER		
DATE		
CLASS NUMBEP.	SHIFT	



QUESTIONNAIRE

We are interested in your reactions to this new form of testing. Your answers to these questions will provide useful information about this testing process. Please read each question carefully before responding.

CIRCLE THE LETTER OF THE APPROPRIATE ANSWER TO EACH ITEM.

- 1. I have used a computer. . .
 - a. never before.
 - b. once or twice.
 - c. occasionally.
 - d. frequently.
- 2. I have used a typewriter. . .
 - a. never before.
 - b. once or twice.
 - c. occasionally.
 - d. frequently.

3. If you needed assistance, was the test administrator helpful?

- a. yes
- b. no
- c. I did not need assistance
- 4. The test questions appeared on the screen. . .
 - a. too quickly.
 - b. too slowly.
 - c. at about the right speed.



- 5. Overall, the computerized test was. . .
 a. more difficult than a paper-and-pencil test.
 b. easier than a paper-and-pencil test.
 c. about as difficult as a paper-and-pencil test.
- 6. The computerized test was. . .
 - a. faster than a paper-and-pencil test.
 - b. slower than a paper-and-pencil test.
 - c. about the same as a paper-and-pencil test.
- 7. I could read the test questions on the screen. . .
 - a. with great difficulty.
 - b. with some difficulty.
 - c. easily.
 - d. very easily.
- 8. The test was confusing. . .
 - a. only during the instructions.
 - b. only when answering questions.
 - c. during both instructions and answering questions.
 - d. not at all.
- 9. My eyes felt tired. . .
 - a. frequently.
 - b. occasionally.
 - c. once or twice.
 - d. not at all.



- How clear do you feel the computerized instructions were?
 a. Very clear I had no trouble at all with them
 b. Clear enough, in general but could be improved
 c. Unclear in places or in part
 d. Very unclear and confusing
- 11. Did you have enough time to give your answers?
 a. I didn't feel rushed or pressured at all
 b. I felt a little rushed and could have used more time
 c. I felt rushed and pressured for time
- 12. What is your opinion of the difficulty level of the questions?

a. They were too difficult

b. They were about right

- c. They were too easy
- 13. I understood the test administrator's instructions and introduction to the test.
 - a. Agree

b. Disagree

c. Undecided

14. I did not need the test administrator's instructions in order to take the test.

a. Agree

b. Disagree

c. Undecided



15. I did not need the computerized instructions in order to take the test.

- a. Agree
- b. Disagree
- c. Undecided
- 16. I had difficulty in locating the proper keys on the keyboard.
 - a. Agree
 - b. Disagree
 - c. Undecided
- 17. I had difficulty in pressing in right keys.
 - a. Agree
 - b. Disagree
 - c. Undecided
- 18. I felt uneasy about taking the test on a computer.
 - a. Agree
 - b. Disagree
 - c. Undecided

19. The noise from the computer bothered me while I was taking the test.

- a. Agree
- b. Disagree
- c. Undecided

20. Computerized testing is more impersonal than paper and pencil testing.

- a. Agree
- b. Disagree
- c. Undecided



- 21. I enjoyed taking the test on a computer.
 - a. Agree
 - b. Disagree
 - c. Undecided
- 22. I was bothered by not being able to change my answers at the end of the test.
 - a. Agree
 - b. Disagree
 - c. Undecided
- 23. My eyes were tired by the end of the test.
 - a. Agree
 - b. Disagree
 - c. Undecided



١,

Personnel Analysis Division, AF/MPXA 50360, The Pentagon Washington, DC 20330 Air Force Human Resources Lab AFHRL/MPD Brooks AFB, TX 78235 Dr. Earl A. Alluisi HQ, AFHPL (AFSC) Brooks AFB. TX 78235 Dr. Erling B. Andersen Department of Statistics Studiestraede 6 1455 Copenhagen DENMARK Dr. Phipps Arabie University of Illinois Department of Psychology 603 E. Daniel St. Champaign, IL 61820 Technical Director, ARI 5001 Eisenhower Avenue Alexandria, VA 22333 Dr. Eva L. Baker UCLA Center for the Study of Evaluation 145 Moore Hall University of California Los Angeles, CA 90024 Dr. Isaac Bejar Educational Testing Service Princeton, NJ 08450 Dr. Menucha Birenbaum School of Education Tel Aviv University Tel Aviv, Ramat Aviv 69978 ISRAEL Dr. Arthur S. Blaiwes Code N711 Naval Training Equipment Center Orlando, FL 32813

FUILTEXT Provided by ERIC

Dr. R. Darrell Bock University of Chicago Department of Fducation Chicago, IL 60637

Cdt. Arnold Bohrer Sectie Psychologisch Onderzoek Rekruterings-En Selectiecentrum Kwartier Koningen Astrid Bruijnstraat 1120 Brussels, BELGIUM

Dr. Robert Breaux Code N-095R NAVTRAEQUIPCEN Orlando, FL 32813

Dr. Robert Brennan American College Testing Programs P. J. Box 168 Iowa City, TA 52243

Dr. Patricia A. Rutler NIE Mail Stop 1806 1200 19th St., NW Washington, DC 20208

Mr. James W. Carey Commandant (G-PTE) U.S. Coast Guard 2100 Second Street, S.W. Washington, DC 20593

Dr. James Carlson American College Testing Program P.O. Box 168 Iowa City, IA 52243

Dr. John B. Carroll 409 Flliott Rd. Chapel Hill, NC 27514

Dr. Robert Carroll NAVOP 01B7 Washington, DC 20370

Dr. Norman Cliff Department of Psychology Univ. of So. California University Park Los Angeles, CA 90007

Dr. Carl H. Frederiksen McGill University 3700 McTavish Street Montreal, Quevec H3A 1Y2 CANADA

Dr. Robert D. Gibbons University of Illinois-Chicago P.O. Box 6998 Chicago, IL 69680

Dr. Janice Gifford University of Massachusetts School of Education Amherst, MA 01003

Dr. Robert Glaser Learning Research & Development Center University of Pittsburgh 3939 O'Hara Street Pittsburgh, PA 15260

Dr. Bert Green Johns Yopkins University Department of Psychology Charles & 34th Street Baltimore, MD 21218

Dr. Ronald K. Hambleton Prof. of Education & Psychology University of Massachusetts at Amherst Hills House Amherst, MA 01003

Ms. Rebecca Hetter Navy Personnel R&D Center Code 62 San Diego, CA 92152

Dr. Paul W. Holland Educational Testing Service Rosedale Road Princeton, NJ 08541

Prof. Lutz T. Hornke Universitat Dusseldorf Erziehungswissenschaftliches Universitatsstr. 1 Dusseldorf 1 VEST GERMANY Dr. Paul Horst 677 G Street, #194 Chula Vista, CA 90010

Mr. Dick Hoshaw NAVOP-135 Arlington Annex Room 2834 Washington, DC 20350

Dr. Lloyd Humphreys University of Illinois Department of Psychology 603 East Daniel Street Champaign, IL 61820

Dr. Steven Hunka Department of Education University of Alberta Edmonton, Alberta CANADA

Dr. Huynh Huynh College of Education Univ. of South Carolina Columbia, SC 29208

Dr. Robert Jannarone Department of Psychology University of South Carolina Columbia, SC 29208

Dr. Douglas H. Jones Advanced Statistical Technologies Corporation 10 Trafalgar Court Lawrenceville, NJ 08148

Dr. G. Gage Kingsbury Portland Public Schools Research and Evaluation Department 501 North Dixon Street P. O. Box 3107 Portland, OR 97209-3107

Dr. William Koch University of Texas-Austin Measurement and Evaluation Center Austin, TX 78703



Dr. Kent Faton

Director, Manpower Support and Readiness Program Center for Naval Analysis 2000 North Beauregard Street Alexandria, VA 22311

Dr. Stanley Collyer Office of Naval Technology Code 222 800 N. Ouincy Street Arlington, VA 22217-5000

Dr. Hans Crombag University of Leyden Education Research Center Boerhaavelaan 2 2334 EN Leyden The NETHERLANDS

CTR/McGraw-Mill Library 2500 Garden Road Monterey, CA 93940

Dr. Dattprasad Divgi Center for Naval Analysis 4401 Ford Avenue P.O. Box 16268 Alexandria, VA 22302-0268

Dr. Hei-Ki Dong Ball Foundation 800 Roosevelt Road Building C, Suite 206 Glen Ellyn, IL 60137

Defense Technical Information Center Cameron Station, Bldg 5 Alexandria, VA 22314 Attn: TC (12 Copies)

Dr. Stephen Dunbar Lindquist Center for Measurement University of Iowa Iowa City, IA 52242

Dr. James A. Earles Air Force Human Resources Lab Brooks AFB, TX 78235

ERIC Full Text Provided by ERIC

Army Research Institute 5001 Einenhower Avenue Alexandria, VA 22333 Dr. John M. Eddins University of Illinois 252 Engineering Research Laboratory 103 South Mathews Street Urbana, IL 61801 Dr. Susan Embretson University of Kansas Psychology Department Lawrence, KS 66045 ERIC Facility-Acquisitions 4833 Rugby Avenue Bethesda, MD 20014 Dr. Benjamin A. Fairbank Performance Metrics, Inc. 5825 Callaghan Suite 225 San Antonio, TX 78228 Dr. Leonard Feldt Lindquist Center for Measurement University of Iowa Iowa City, IA 52242 Dr. Richard L. Ferguson American College Testing Program P.O. Box 168 Iowa City, IA 52240 Dr. Gerhard Fischer Liebiggasse 5/3 A 1010 Vienna AUSTRIA Prof. Donald Fitzgerald University of New England Department of Psychology Armidale, New South Wales 2351 AUSTRALIA Mr. Paul Foley Navy Personnel R&D Center

39

San Diego, CA 92152

Dr. Leonard Kroeker Navy Personnel R&D Center San Diego, CA 92152

Dr. Michael Levine Educational Psychology 210 Education Bldg. University of Illinois Champaign, IL 61801

Dr. Charles Lewis Faculteit Sociale Wetenschappen Rijksuniversiteit Groningen Oude Boteringestraat 23 9712GC Groningen The NETHERLANDS

Dr. Robert Linn College of Education University of Illinois Urbana, IL 61801

Dr. Robert Lockman Center for Naval Analysis 4401 Ford Avenue P.O. Box 16268 Alexandria, VA 22302-0268

Dr. Frederic M. Lord Educational Testing Service Princeton, NJ 08541

Dr. James Lumsden Department of Psychology University of Western Australia Nedlands W.A. 6009 AUSTRALIA

Dr. William L. Maloy Chief of Naval Education and Training Naval Air Station Pensacola, FL 32508

Dr. Gary Marco Stop 31-E Educational Testing Service Princeton, NJ 08451

Dr. Clessen Martin Army Research Institute 5001 Eisenhower Blvd. Alexandria, VA 22333 Dr. James McBride Psychological Corporation c/o Harcourt, Brace, Javanovich Inc. 1250 West 6th Street San Diego, CA 92101

Dr. Clarence McCormick HQ, MEPCOM MEPCT-P 2500 Green Bay Road North Chicago, IL 60064

Mr. Robert McKinley University of Toledo Department of Educational Psychology Toledo, OH 43606

Dr. Barbara Means Human Resources Research Organization 1100 South Washington Alexandria, VA 22314

Dr. Robert Mislevy Educational Testing Service Princeton, NJ 08541

Headquarters, Marine Corps Code MPI-20 Washington, DC 20380

Dr. W. Alan Nicewander University of Oklahoma Department of Psychology Oklahoma City, OK 73069

Dr. William E, Nordbrock FMC-ADCO Box 25 APO, NY 09710

Dr. Melvin R. Novick 356 Lindquist Center for Measurement University of Towa Iowa City, TA 52242

Director, Manpower and Personnel Laboratory, NPRDC (Code 06) San Diego, CA 92152

$\mathbf{40}$

Librarv, NPRDC Code P201L San Diego, CA 92152 Commanding Officer, Naval Research Laboratory Code 2627 Washington, DC 20390 Dr. James Olson WICAT, Inc. 1875 South State Street Orem, UT 84657 Office of Naval Research, Code 1142PT 800 N. Quincy Street Arlington, VA 22217-5000

Arlington, VA 22217-5000 (6 Copies) Special Assistant for Marine Corps Matters, ONR Code 00MC

800 N. Quincy St. Arlington, VA 22217-5000

Dr. Judith Orasanu Army Research Institute 5001 Eisenhower Avenue Alexandria, VA 22333

Wayne M. Patience American Council on Education GED Testing Service, Suite . One Dupont Circle, NW Washington, DC 20036

Dr. James Paulson Department of Psychology Portland State University P.O. Box 751 Portland, OR 97207

Dr. Roger Pennell Air Force Human Resources Laboratory Lowry AFB, CO 80230

Dr. Mark D. Reckase ACT P. O. Box 168 Iowa City, IA 52243 Dr. Malcolm Ree AFHRL/MP Brooks AFB, TX 78235

Dr. Carl Ross CNET-PDCD Building 90 Great Lakes NTC, IL 60088

Dr. J. Ryan Department of Education University of South Carolina Columbia, SC 29209

Dr. Fumiko Samejima Department of Psychology University of Tennessee Knoxville, TN 37916

Mr. Drew Sands NPRDC Code 62 San Diego, CA 92152

Dr. Robert Sasmor Army Research Institute 5001 Eisenhower Avenue Alexandria, VA 22333

Dr. Mary Schratz Navy Personnel R&D Center San Diego, CA 92152

Dr. W. Steve Sellman OASD(MRA&L) 2B269 The Pentagon Washington, DC 20301

Dr. Kazuo Shigemasu 7-9-24 Kugenuma-Kaigan Fujusawa 251 JAPAN

Dr. William Sims Center for Naval Analysis 4001 Ford Avenue P.O. Pox 16269 Alexandria, VA 22302-0268



Dr. H. Wallace Sinaiko Manpower Research and Edvisory Services Smithsonian Institution 801 North Pitt Street Alexandria, VA 22314

Dr. Richard Sorensen Navy Personnel R&D Center San Diego, CA 92152

Dr. Paul Speckman University of Missouri Department of Statistics Columbia, MO 65201

Dr. M tha Stocking Educational Testing Service Princeton, NJ 08541

Dr. Peter Stoloff Center for Naval Analysis 200 North Beauregard Street Alexandria, VA 22311

Dr. William Stout University of Illinois Department of Mathematics Urbana, IL 61801

Maj. Bill Strickland AF/MPXOA 4E168 Pentagon Washington, DC 20330

Dr. Hariharan Swaminathan Laboratory of Psychometric and Evaluation Research School of Education University of Massachusetts Amherst, MA 01003

Mr. Brad Sympson Navy Personnel R&D Center San Diego, CA 92152

D. Kikumi Tatsuoka
C·HL
252 Engineering Research Laboratory
Urbana, IL 61801 Dr. Maurice Tatsuoka 220 Education Bldg 1310 S. Sixth St. Champaign, IL 61820

Dr. David Thissen Department of Psychology University of Kansas Lawrence, KS 66044

Mr. Gary Thomasson University of Illinois Educational Psychology Champaign, IL 61820

Dr. Robert Fsutakawa The Fred Hutchinson Cancer Research Center Division of Public Health Sci. 1124 Columbia Street Seattle, VA 98104

Dr. Ledyard Tucker University of Tilinois Department of Psychology 603 E. Daniel Street Champaign, IL 61820

Dr. Vern W. Urry Personnel R&D Center Office of Personnel Management 1900 E. Street, NW Washington, DC 20415

Dr. David Vale Assessment Systems Corp. 2233 University Avenue Suite 310 St. Paul. MN 55114

Dr. Frank Vicino Navy Personnel R&D Center San Diego, C4 92152

Dr. Howard Wainer Division of Psychological Studies Educational Testing Service Princeton, NJ 08541



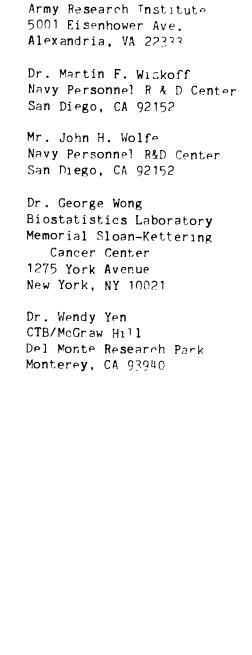
Dr. Hilda Wing

Lindquist Center for Measurement University of Iowa Iowa City, IA 52242 Mr. Thomas A. Warm Coast Guard Institute P. O. Substation 18 Oklahc - City, OK 73169 Dr. Brian Waters Program Manager Manpower Analysis Program HumRRO 1100 S. Washington St. Alexandria, VA 22314 Dr. David J. Weiss N660 Elliott Hall University of Minnesota 75 E. River Road Minneapolis, MN 55455 Dr. Ronald A. Weitzman NPS, Code 54Wz Monterey, CA 92152 Major John Welsh AFHRL/MOAN Brooks AFB, TX 78223 Dr. Rand R. Wilcox University of Southern California Department of Psychology Los Angeles, CA 90007 German Military Representative ATTN: Wolfgang Wildegrube Streitkraefteamt D-5300 Bonn 2 4000 Brandywine Street, NW Washington, DC 20016 Dr. Bruce Williams Department of Educational Psychology

University of Illinois

Urbana, IL 61801

Dr. Ming-Mei Wang



ERIC Full Text Provided by ERIC