DOCUMENT RESUME

BD 151 041

INSTITUTION

REPORT NO

PUB DATE

- EDRS FRICE

DESCRIPTORS

NOTE

TITLE

Faculty and Administrative Salaries in the Public Community Colleges of Illinois 1977-78. Data and Characteristics, Volume VI.

JC 780 129

Illinois Community Coll. Board, Springfield. D-350 Mar 78

58p.; Not available in hard copy due to marginal legibility of original document

MF-\$0.83 Plus Postage. HC Not Available from EDRS. *Administrative Personnel; *College Faculty; Community Colleges; Contract Salaries; Degrees (Titles); Faculty Organizations; Fringe Benefits; Health Insurance; *Junior Colleges; Overtime; Part Time Teachers; Retirement; *Salaries; *State Surveys; Teacher Salaries; Unit Costs *Illinois

IDENTIFIERS '

ABSTRACT

The Illinois public community college Faculty and Administrative Salary Survey presents information on full-time faculty mean salaries from fall 1973 through fall 1977, teaching and non-teaching personnel actual 1977-78 contractual salaries by school district, and mean salaries per yearly course semester hour, weekly class contact hour, academic month, and percent increase for continuing personnel. Survey items also include part-time rates, overload rates, and total fiscal year (twelve-month) salaries. The full-time faculty academic year (nine months) contractual salary mean average was \$16,822, a 4% rise over the previous year. Overall, colleges paid 6% increases to continuing faculty; these increases were well below standard cost-of-living rises. State salary schedule averages ranged from \$11,193 to \$22,043 for masters degree holders and \$13,805 to \$23,168 for doctofate holders, with minimum to maximum experience respectively. Part-time and overload rates averaged \$283 and \$362 per semester hour respectively. Administrator salaries averaged from \$23,033 for chief community education officers to \$38,305 for district chief executives. Twenty-eight data tables also cover: institutional salary policies, teaching and non-teaching faculty members, sick leave and retirement policies, faculty organizations, and disability coverage. A copy of the survey instrument is appended. (TR)

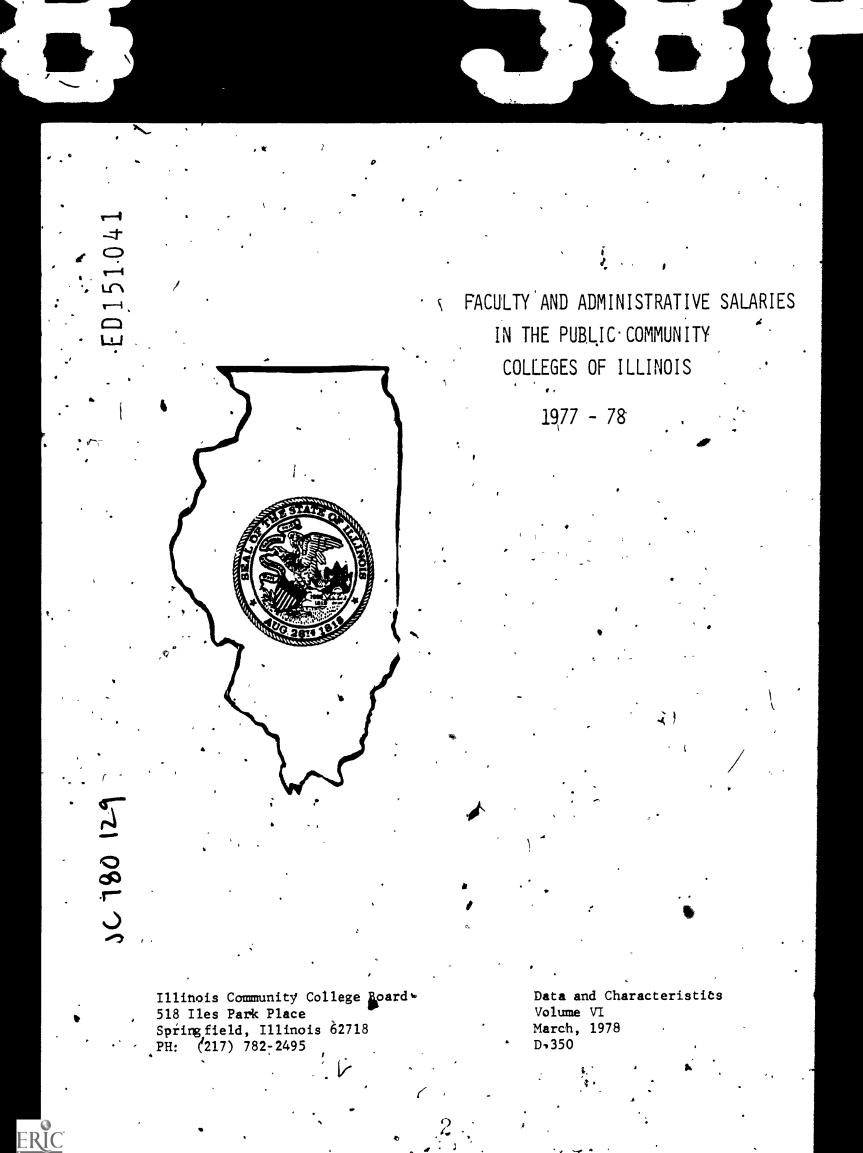


TABLE OF CONTENTS

£.

,		Page
,	PREFACE	11 .
	HIGHLIGHTS	iii
1.		1
	SUMMARY OF 1977-78 SALARY DATA	4
	ACTUAL 1977-78 ACADEMIC YEAR CONTRACTUAL SALARIES PAID, TO FULL-TIME TEACHING FACULTY	. 6
	TOTAL FISCAL YEAR 1977 W-2 TYPE FACULTY SALARIES	8
	PART-TIME FACULTY SALARY RATES	10
	1977-78 ACADEMIC YEAR CONTRACTUAL SALARIES PAID TO NON-TEACHING FACULTY	12
	MEAN SALARIES PER AVERAGE YEARLY COURSE SEMESTER HOURS, WEEKLY CLASS CONTACT HOURS, ACADEMIC MONTH, AND PERCENT INCREASE RECEIVED BY CONTINUING FACULTY	14
	SALARIES BASED ON <u>SALARY SCHEDULE</u> FOR FULL-TIME TEACHING FACULTY WITH MASTERS DEGREE	16
,	SALARIES BASED ON SALARY SCHEDULE FOR FULL, TIME TEACHING FACULTY WITH DOCTORATE DEGREE	18
	INSTITUTIONAL POLICIES RELATED TO FACULTY SALARIES AND FACULTY CONTRACTS AT ILLINOIS PUBLIC COMMUNITY COLLEGES	20
	NUMBER OF INSTRUCTIONAL (TEACHING) FACULTY	, <mark>22</mark> ·
	NUMBER OF NON-TEACHING FACULTY MEMBERS IN ILLINOIS PUBLIC SCOMMUNITY COLLEGES	' 24
•	FACULTY ORGANIZATIONS IN ILLINOIS FUBLIC COMMUNITY COLLEGES	[•] 26
	SICK LEAVE POLICIES AT ILLINOIS PUBLIC COMMUNITY COLLEGES	28
	DISABILITY COVERAGE AND RETIREMENT POLICIES AT ILLINOIS PUBLIC COMMUNITY COLLEGES	30
	SALARIES PAID TO TOP ADMINISTRATORS IN ILLINOIS PUBLIC COMMUNITY COLLEGES DURING 1977-76	32 [~]
	APPENDIX A Part-Time Faculty and Overload Rates Reported by Colleges .	35
	APPENDIX B Survey Instruments Used in 1977-78 Faculty and Administrative Salary Survey	37

â

.

ERIC

PREFACE

The Faculty and Administrative Salary Survey for 1977-78 was designed to collect information about faculty and administratave salaries for use by the state agencies in justifying the budget request and by colleges in the salary determinations for next year. This is the sixth consecutive year for this report on faculty and administrative salaries in the public community colleges of Illinois.

This year's survey included new items on part-time salary rates, overload rates, and total fiscal year twelve month (W-2 type) faculty salaries. These new items were added to make the survey more useful for the community colleges. A survey of fringe benefit policies which have implications for the State University Retirement System were also included. Results of this survey are contained in this report. A copy of the survey instrument is included in Appendix B of this document.

Every effort was made to obtain the most essential salary data and to ensure that each compunity college reported reliable data on a comparable basis with all other colleges. Due to the great variety of salary policies within the community colleges of Illinois, some of the items asked could not be completed by all colleges while estimates of comparable data had to be provided in some cases.

The-faculty salaries shown in this report are generally academic year (usually 9 month) salaries paid to full-time teachers. The administrative salaries are for the fiscal year (twelve months). Hence, care must be used when stempting comparisons. The report also utilizes mean (average) salary which is the arithmetic averages of all full-time faculty salaries at each college and median salary which is the middle salary (an equal number of salaries both lower and higher than this salary) at each college. The median salary is the most appropriate measure of central tendencies for salary data because it is not affected by a few extremely low or extremely high salaries.

The ICCB staff appreciates the cooperation of the personnel in the community colleges in completing the salary survey promptly and accurately. Acknowledgement is also given to the ICCB Research Advisory Council and the Council of Presidents for their assistance in revising the survey instrument. We hope the information in this survey report will serve the needs of each of you.

Ivan J. Lach Associate Director Planning, Research, and MIS

Peggy Sheerin Kohl Assistant Director for Research

Fred L. Wellman Executive Director ii

HIGHLIGHTS OF THE 1977-78 FACULTY AND ADMINISTRATIVE SALARY SURVEY IN THE PUBLIC COMMUNITY COLLEGES OF ILLINOIS.

iii

- 1. The state average of the mean academic year (usually 9 months) contrastual salaries <u>actually paid</u> by the community colleges to full-time faculty was 16,822 during 1977-78, an increase of \$785 (4.9%) from the previous year. The state average percent salary increase that colleges reported their continuing faculty members receiving was 6.0%. These increases are well below the increases in the cost of living. While the average faculty salaries in community colleges have increased by 23.8% since 1973-74, the consumer price index has increased by 34% during the same period. (See Pages 6 and 7.)
 - The state averages of the academic year (usually 9 months) <u>salary schedule</u> salaries paid to full-time teaching faculty in the public community-colleges are as follows: (See Pages 16 and 17.)
- 3. The state total twelve month fiscal year (W-2 type) faculty salary for FY1977 was \$18,447 in the community colleges of Illinois. This salary was \$1,625 higher than the average academic year (nine-month)' salary. (See Pages 8 and 9.) +

Part-time faculty salary rates ranged from \$177 to \$593 per course stimester hour and averages \$238 during the fall 1977 term. The average overload rate for full-time faculty per course semester hour was \$362. (See Pages 10 and 11.)

5. An analysis of faculty salaries for three common measures of faculty output in the public community colleges of Illinois revealed the following state average salaries per unit: (See Pages 14 and 15 for details.)

a .	Salary cost per	annual	course semester credit hour		••	\$ 564
	a.t.m		contact hour			2 221
c.	Salary cost per	month		٠	• •	\$ 1090

- The number of <u>part-time</u> teaching faculty increased by 1,405 (15,0%) from a year ago to 10,803 (68% of the total) while the number of <u>full-time</u> teaching faculty increased by only 74 (1.5%) to 4,984 (32% of the total) for the fall 1977 term. (See Pages 22 and 23.)
- 7. State average salaries paid for administrative positions in the public community colleges of Illinois in 1977-78 changed from -1.6% to +4.8% from a year earlier among the various administrative positions. The state average salaries for each of the following positions are shown below: (See Pages 32 through 34.)

a. Chief executive officer of district		, \$ 38,3 05
b. Chief campus administrator		
c. Chief academic administrator	· · · · · · • •• (•	\$ 29, 197
d. Chief finance administrator		\$ 27,129
e. Chief student services administrator 🐈		
f. Chief community education administrator '	 .	•••\$ 23,033

INTRODUCTION

The Illinois Public Community College Faculty and Administrative Salary Survey for 1977-78 has been revised to include new itmes about part-time faculty salary rates, overload faculty salary rates, total fiscal year (W-2 type) faculty salaries, and salaries for some additional key administrators. It is hoped that these additional new items will make this year's survey even more useful for the community colleges, state agencies, and to all persons that have a need for this salary data.

Every attempt was made to ensure that the data presented were reported on a comparable basis by each college. However, due to the great diversity among the community colleges in their administrative structures and their salary policies, it is very difficult to make comparisons on the basis of any salary figure by itself. For example, although the academic year base salary would seem to be a very comparable type of figure, the length of an academic year varies among the colleges by as much as a month. Other items which must be taken into account when making comparisons among colleges are the ratio of part-time to full-time faculty, the age and experience of the staff, and 'fringe benefits: Several different types of valaries are shown in this document and an analysis of all of these is essential when making comparisons. For example, when comparing the faculty salaries of two colleges that do not have similar faculties in terms of experience or number of steps on the salary schedule (a new; college compared to an established one) the average salary of the present faculty would be inappropriate; however, the salary schedule salaries would be more comparabe in this case.

In this report, we have attempted to explain and analyze the data presented in each table. Additional analysis may be desired on an individual need basis. For example, a community college may want to compare itself with five other community colleges that 'it considers to be in the same category with itself. This type of comparison is probably the most meaningful for local use; however, it is not feasible at the state level because there is little agreement on the various categories of colleges to be used and no agreement about which colleges fit into each category.

The 1977-78 Faculty and Administrative Salary Survey included the participation of all thirty-nine public community college districts and all, fifty-one colleges in Illinois. The data includes analyses by college for the actual numbers of faculty employed, the faculty salary data, the administrative salary data, and an analyses of institutional policies which relate to salaries.

This year's salary survey ban be compared with similar ICCB salary surveys conducted and published in prior years for an analysis of salary trends in Illinois public community colleges. Table 1 on page three shows the mean academic year salaries paid to full-time teaching faculty in Illinois public community colleges for each community college since Fall 1973. The table shows that the mean faculty salaries in the community colleges increased from \$13,594 in the Fall 1973 to \$16,822 for the Fall of 1977. The salary increase of 4.9% in 1977 was larger than the 4.2% reported in 1976; however, it was still below the cost of Living increase for 1977.

The average salaries paid to full-time teaching faculty are affected by several factors other than the salary schedule. For example, the replacement of experienced faculty members with ones who have little experience can reduce the mean salary for a given college although the salary schedule might be increased. The salary survey report shows the salary schedule salaries as well as the actual salaries for each community college. The reader must be cautious that he or she uses the most appropriate salary information.

The figure below shows the change in the state average full-time teaching salaries of faculty in Illinois public community college in percent from a base year of 1973 compared to a change in the consumer price index using the same base year of 1973. This figure shows that although the average facultysalaries have increased by 23.8% since 1973-74, the Consumer Price Index has increased 34.0% during the same period. Hence, the increase in faculty salaries in the community colleges of Illinois has not kept pace with the increase in the cost of living during the past four years.

CONSUMER PRICE INDEX

3.3%

25.9%

AVERAGE FACULTY SALARY

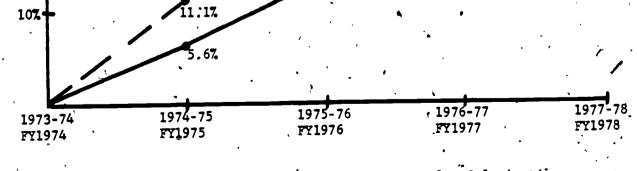


Figure 1.

40%

30%

20%

PERCENT

1. Comparison of Increase of Average Faculty Salaries in Illinois Public Community Colleges With The Consumer Price Index Since 1973.

Chase Econometrics

* Source:

Page 2 -

. 07

MEAN SALARIES PAID TO FULL-TIME TEACHING FACULTY IN ILLINOIS PUBLIC COMMUNITY COLLEGES FALL 1973 THROUGH FALL 1977

	IN ILLINOIS PUBLIC COMMUNITY COLLEGES FALL 4973 THROUGH FALL 1977					N	
·	• FALL	· FALL	FALL'	FALL	- FALL	DOLLAR	PERCENT
f '	· 1973 '	1974	1975	' 1976 -	1977	CHANGE	CHANGE
		Y		-	•	FROM # 976	' FROM 1976
		,		, , , , , , , , , , , , , , , , , , ,			
SOI KASKASKIA	\$12,965	\$14,138	\$ 14,449	\$, 15, 199	15,978	\$	5 %
502 DUPAGE	16,919	17,807	19,453	20,482	21,620	1,138	, [*] ' 6
503 BLACK HAWK	13,852	- 14, /10	. 16,068	16,562	17,353	791	5
504 TRITON	14,250	15,703	17,701	18,781	20,094	• 1,313	. 7 .
505 PARKLAND	- 12,176	13, 387	14.573	15,704	16,589	J 885	6
SUS SAUK VALLEY	12,937	14,002	14,701	14,577	16,087	1,510	10
507 DANVILLE	13,680	13,590)	15,857	15, 795	16,137	• 342	· 2
SUB CHICAGO	16,764	17,397	18,663 *	19,748	20,129	381	- 2
509 ELGIN	. 15,115	15,873	16,455	16,781	17/878	1,097	7
10 THORNTON	15,927	16, 162	17.776	18,599	19,745	1,146	6
511 ROCK VALLEY	13,695	14,750	15,548	16,570	17, 352	78'2	· · S
513 HARPER	15,019	16,441	17,167	18,277	18,723	446	2
513 ILL INDIS VALLEY	13,973	14, 300	16,026	16,896	18,177	1,281	8
514 ILLINDIS CENTRAL	13,300	14,233	15,460	16,434	17,453	1,019	, · · · · · · · · · · · · · · · · · · ·
515 PRAIRIE STATE	15,195	16,077	17,225	18:318	19,021	703	· Ā#
516 WAUBONSEE	13,858	14,440	16,025	16,918	17,832	914	. 5
517 LAKE LAND	12,729	13,479	14,513	15,173	15,647	474	
STE CARL' SANDBURG	11.421	11,677	13,510	14,617	14,710	/ 93	1
519 HIGHLAND	14,200	15,145	15,556	16,200	. 17,271	• 1,071	' ' 7
520 KANKAKEE	10,992	10,466	12,520 -	13,342	14,000	658	5
521 REND LAKE	13,984	14,131	13,752	14,000	15,276	1,276	· 9
522 BELLEVILLE	14,616	16,945	16,715	18,778 *	19,641	863	Ś
523 KISHWAUKEE	12,225	12,625	13,411	14,074	14,133	· · 59 •	Ō
523 KISHWHUKEE	12,505	14, 110	•14, 183	15,385	16,270	885	
	16,216	17,095	17,299	18,426	19,586	1,140	6
		16, 579	17,090	17,250	18,289	1,039	6
526 LINCOLN LAND	15,785,	16,861	17,475	19:980 *	19,824	-156	-1
50 C MORTON	15,975		14,557	15,014	16,019	1,005	r 7 ·
528 MCHENRY	12,600	13,685	12,995	13,058	14,400	1,342	· 10
5.09 ILLINORS EASTERN	11,392	12,146 12,690	14,623	15,433 *	16,431	998	6
530 JOHN A. LOGAN	12,153		10,879	13,372	13,263	-109	\ -1
531 SHAWNEE	12,768	11, 48 6 15,690	16,832	17,374	18,496	1,122	
532 LAKE COUNTY	14,206	13,548	14,190	14,879	15,436	\$ 757	· · 5 .
5.3.3 SOUTHEASTERN	12, /45			16,045	- 14,627	, 582	
5.34 SPOON RIVER	13,626	, 14,498	16,270	16,410	17,803	1,393	8
5.15 DAKTON	12,807	13,978	15,296		- 14,610	. 845	ŭ 4
536 LEWTS AND CLARK	11,521	42,000	13,834	13,765		161	័ំន
4 537 RICHLAND	11,197	12,300	13, 794	14,532	14,695	-569	4
. 537 JOHN WOOD ,	, () 1.1. 7 .1.7	0	12,579	/ 9,845 12,876 *	, 19,276 13,994	1,118	, 9
AUI SCC, E ST LOUIS	11,313	11,701			s 16,822	s 785	5%
STATE AVERAGE	\$13,594	\$ 14,354	\$ 15,395	\$ 16,037	a 10,022		
BADZINIM THOUGH AN ADA.		•	•	-			,
PERCENT INCREASE FROM		e (*	7 37	4.27	4.97		•
PREVIOUS YEAR		5.6%	7,3%	7,48	7.74		• •

Selary negotistions had not been completed at the time this report was published for 1976-77, therefore, mean splaries have been updated to reflect the new salaries.

.8

1

<u> 1ABLE, 1</u>

9

SUMMARY OF 1977-78 SALARY DATA

Table 2 on the opposite page shows a summary of selected faculty and administrative salaries in Illino's public community colleges for 1977-78. The range of salaries, the state average salary, and the percent change from 1976-77 are shown in this table. The data for each college are shown later in this report. The academic year (9 Mo.) <u>contractual</u> salaries are ones which the colleges contract with the faculty while the salary schedule salaries are ones which are shown on the colleges <u>salary schedule</u>. The state average actual contractual base salaries increased by 4.9% from a year earlier.

The state average base salary schedule salaries increased by 4.9% to \$11,193 while the state average salary for a teacher with a masters degree, maximum hours, and five years experience increased by 5.8% to \$15,884.

The administrative salaries shown are for an entire year (twelve months) and represent the average of all the salaries reported by all the public community colleges in Illinois. The annual percent increase in the state average salaries of these positions ranged from -1.6% to 4.8%.

This year an analysis of part-time faculty salary rates as well as total (12 Mo.) fiscal year (W-2 type) faculty salaries was added to the salary survey. Hence, although no comparison with previous years is possible on these salaries, the state average rates are shown in Table 2.

Part-time faculty salaries are paid on many different basis by the various community colleges. For example, some colleges pay a flat dollar amount per course, while other colleges pay a rate per hour or per class contact hour. In this survey all these various methods of payment were converted to an average rate per semester course credit hour to obtain comparable data for reporting purposes.

The fiscal year (W-2 type) faculty salaries include the total salary paid to a faculty member for an entire year. This includes overloads for extra courses or for teaching a summer session as well as any additional payment for special assignments. This salary is similar to the salary reported on the W-2 form except that it is for a fiscal year instead of a calendar year. Since this faculty salary data is for a full twelve month period, it is comparable to the administrative salary date.

Page 4

· Page ,5

TABLE 2

SUMMARY OF 1977-78 FACULTY AND ADMINISTRIATIVE SALARY DATA IN THE PUBLIC COMMUNITY COLLEGES OF ILLINOIS

• • •		• • ,	
••••••	RANGE *	STATE AVERAGE **	Z CHANGE . FROM 1976-77
eaching Faculty Salaries	· · · · · · · · · · · · · · · · · · ·		`• ••
Verage Academic Year (9 Mo.) Contractual Salaries	- \$9,276 - \$21,620	\$16,822	+4.92
Median Academic Year (9 Mo.) Contractual Salaries	\$9,000 - \$22,617	\$16,867	, +6.9z
<u>cowest</u> Salary on <u>Salary</u> (9 Mo.) <u>Schedule</u> for Teacher with <u>Masters Degree</u>	¹ \$9;000 - \$13,395	\$11,193	+4.97
Selary on <u>Salary Schedule</u> , for Teacher with <u>Masters Degree</u> faximum Hours plus 5 Years Experience	\$12,670 - \$ 19,250	\$15,884	• • +5.8%
Aiscal Yaar (W-2 Type) 12 Mo. Median Total Faculty Salaries	₽ \$9,000 - \$24,661	\$18,270	•'
Part-Time Faculty Salary Rates . per course semester credit hour	\$ 177 - \$ 593	\$ 238	
Administrative Salaries (12 Mo.)	· · · ·	• * *	·
Executive Officer of District	\$28,500 - \$55,000	\$38,305	+4.87
Campus Administrator	\$23,500 - \$45,000	\$32,919	+4.2%
Finance Officer	\$15,000 - \$40,406	\$27,129	+2.6%
Academic Officer	\$14,625 - \$38,550	\$29,197	+2.07
Bacc/Univ Parallel Officer	\$20,000 - \$34,500	\$26,262	+1.6%
Occ/Career Education Officer	• \$17,300 - \$38 \$ 100	\$25,929	+3.5%
, Student Services Officer	• . \$14,875 - \$36,634	\$25,339	+1.37
Pub/Comma Services Officer	\$12,800 - \$33,100	\$22 033	-1.6%
Director of Data Processing	\$ 8,000 - \$31,500	\$22,431	`
Director of Resarch & Planning	\$15;000 - \$33,138	\$24,567	/ ·

*Range shows the lowest salary and the highest salary reported by any college for given category **State average salaries reported are the arithmetic mean of the salaries reported in each category.

ACTUAL 1977-78 ACADEMIC YEAR CONTRACTUAL

SALARIES PAID TO FULL-TIME TEACHING FACULTY

Table 4 on the next page shows the lowest, mean, median, and highest academic year contractual salaries paid to full-time teaching faculty at each community college in Illinois. Academic year contractual base salaries were utilized in this table to obtain as much comparability as possible among the colleges.

• The lowest salaries represent the lowest, base salary actually paid to a full-time teaching faculty at each of the community college districts and are different from <u>salary schedule</u> salaries which are reported in Tables 14 and 16 of this report. The low salaries ranged from \$6,300 to \$15,583 at the various colleges.

The high salaries represent the highest salary actually paid to a full-time teaching faculty for an academic year (9 months) at each of the colleges. The mean (average) salaries represent the arithmetic average of all full-time teaching faculty salaries at each college district. The median salary is the one which is in the middle of the range (an equal timber of salaries both lower and higher than this selary) at each college. The median salary is the most appropriate measure of central tendencies for salary data because it is not affected by extremely low or extremely high salaries. The median faculty salary for all districts was \$17,206.

Table 3 below shows a summary of the state average and ranges by the various categories.

TABLE 3

SUMMARY OF 1977-78 ACADEMIC YEAR CONTRACTUAL BASE SALARIES PAID TO FULL-TIME TEACHING FACULTY AT PUBLIC COMMUNITY COLLEGES OF ILLINOIS

	· · ·		·-						<u>></u>		
•	•	· · · · · · · · · · · · · · · · · · ·	•	•	DIST.		RANGE High		STATE AVERAGE *	STATE MEDIAN*	
	•	Lowest Salaries			\$6,300°	to	\$12,754	•	\$10,869	\$11,341	
	•	Mean Salaries		• •	\$9 ., 27.6	to	\$ 21,62 0	Ż	\$16,822	\$16,627	,
	3. •	Median, Salaries	•	* 	\$9,000	to	\$22,617	,	\$16,867	\$17,206	•
•		Highest Salaries			\$12,750	t,o	\$29,231	· .	\$22,326 +	\$22,340	

* State averages and median were calculated by using the data reported for the 39 community college districts:

-

TABLE 7

SALARIES PAID TO FULL-TIME TEACHING FACULTY IN ILLINOIS PUBLIC COMMUNITY COLLEGES FOR ACADEMIC YEAR 1977-78

Page

	•	•	``		•	
	, , , , , , , , , , , , , , , , , , ,	LOW		MEAN	NEDIAN	нісн
	0		•		· · · ·	
	501 KASKASKIA	\$ 8,617	\$	15,978	\$ 15,760	\$ 21, 080
Ψ.	502 DUPAGE	11,912	م	21 ,620	, 22, 617,	
	503 BLACK HOWK	10,635	T	17,353	17.	27,511 24,370-
	50301 BLACK HAWK QC		,	17, 799		24,370
	50302 BLACK HAWK E.	10,435 11,341 12,141		147930		20,180
		47 4.44	7.77	201094	19,916	29,231
	504 TRITON	2 1 4 1 1 1 1 1 1			46,806,	21,150
	505 PARKLAND	9,820		16,589	10,800, .	
	506 SAUK VALLEY	11,400,	•	16.987	15,725	22,075
	507 DANVILLE	7,500		184137	17,500	19,600
	508 CHICAGO	11,290	-,	20,129	19.040'	28,040
	,50801 KENNEDY-KING	11,640	• .	19,750	- 19,540	28,040
	50802 LOOP	13,040	• ,	20,972	21,040	28,040
	50803 MALCOLM X ·	1.1,290	•	17,034	, 17,050	- 26,040
	50804 TRUMAN	11,640	•	21,087	21,500	28,040
	50805 OLIVE-HARVEY	11,640		19,162	22,040	26,999
	50806 DALEY	11, 900 11,500	*	21,309	21,000	28,040
	50807 WILBUR WRIGHT	11,500	· ·	22,600	21,800	128,300
	50808 SKILLS CENTER	9,100		12,048	12,500	17,318
	30807 CITY WIDE COLL . ''	11, 760		17,220	16,600	· 27,040 •
	509 ELGIN	12,000	•	17,878	17,466	25,654
•		* 11,945		19,74	19,553	23,991
•	511 ROCK VALLEY	10,332		17,352	17,456	22,752
	F40 1140050	12,754		18.723	19,485,	, 28, 250
	513 ILLINOIS VALLEY	12,320		18,177 \	16,475	20,630,
	514 ILLINDIS CENTRAL	10,807	•	17,453	17,467	23,790
				19,021	20,065	24,135
	515 PRAIRIE STATE	12,115			, 17,206	24,428
	516 WAUBONSEE			17,832		19,793
	517 LAKE LAND	10,585		15,647	.16,0	
,	519 CARL SANDBURG	10,550	•	14,710	- 14,880	18,230
	519 HIGHLAND	11,,931		17,271	#17,939	20,894
	520 KANKAKEE	9,614	5	14,000	14,848	23,580
	521 REND LAKE	9,660		15,276	15,540	21,840
	522 BELLEVILLE	12,295		19,641	1,9 , 678	23,957
×.	523 KISHWAUKEE	° 7,572		14,133	14,390	19,570
	524 MORAINE VALLEY	11,535	•	16.270	15,880 .	22,730
٠,	525 JOLIET	`.12,701´	•	19;566	19,640	241,367
	526 LINCOLN LAND	ji i , 233 (,	18,289	18,181	. 24,040
~	527 MORTON	. 12,668		19,824	. 21, 234	24,064 💌
	528 MCHENRY	·12,162 ·	ر ۴۰	16,019	15,598	, 3 1°, 645
	529 ILLINOIS EASTERN	8,000		14,400	• • 14,350	. 19,491
41	5290'I LINCOLN TRAIL	, 9,100		11.750	11,6221	
۶.	52902 DLNEY CENTRAL	8,450	,	14,047	14,350	18,000
	52903 WABASH WALLEY .	8,000		14,224	14,550	19,491
	52904 COLLEGE CONT E	15,583	•	17,229	17,229	18,875 .
,	530 JOHN A. LOGAN	12,382	• • •	16,431	16,385	21,247
	531 SHAWNEE	7,875		13,263	13,000	19,500
•	532 TANE COUNTY	11:582	,	18,496 -	18,154	23,379
		11,350		15,636	15,700	19,350
	533 SOUTHEASTERN			16,627	17,450	22,340
	534 SPOON RIVER	10,725			17,450	25,030
-	535 OAKTON	12,460		17,803		19,833
	536 LEWIS AND CLARK	9,550	-	14,610	· 14,250	18,615
	537 RICHLAND	1.2,000		14,693	14,320	
	539 JOHN WOOD'	6, 300		9,276	9,000	12.750
	601 SCC, E'ST LOUIS	9,500	••••	13 194	14,000	17,800
1	STATE AVERAGE BY DISTRICT	\$ 10,869		16,822	\$ 16,867, e	\$ 22,326
	STATE AVERAGE BY CAMPUS	\$ 10,936	\$	16,965	\$ 17,074	\$ 22,598 ·
-	•			Ý	` n	•

13

·· `*.

TOTAL FISCAL YEAR 1977 W-2 TYPE FACULTY SALARIES

Table 6 on the next page shows the median and mean salaries paid teaching and non-teaching faculty in each community college in Illinois for the estime fiscal year 1977 and includes all overloads and compensation for extra assignments. The non-teaching faculty includes counselors, curriculum specialists, and other professionals employed by colleges that are classified as faculty by the college in addition to the instructional faculty. These salaries W-2 type salaries in that they include all salaries paid to the faculty during a given year. However, the data is obtained for a fiscal year starting July 1, 1976 to June 30, 1977 rather than for a calendar year as is the case with W-2 form salaries. The salaries shown on this page do represent total earnings of faculty and enable a comparison between academic year salaries and total salaries earned by faculty members.

The state average for total mean salaries paid to teaching faculty of \$18,447 for"12 months is \$1,625 more than the state average academic year (9 month) salaries paid to full-time teaching faculty. An analysis of total faculty salaries is important because some community colleges make an extra effort to insure that the full-time faculty have first chance at overload classes and extra assignments prior to hiring part-time faculty.

Table 5 below shows a summary of the W-2 type faculty salaries for fiscal year 1977.

TABLE 5

	District Low	Range ' High	State Average*	State Median *
Teaching Faculty Median Salaries	\$ 9,000 [~] to	\$24,66¥	\$18,270	\$17,667
Teaching Faculty Mean Salaries	\$ 9,276 to	\$24,078	\$18,447	\$17,899
Non-Teaching Faculty Median Salaries	11,850 to	\$28,090	\$18,647	\$18,100
Won-Teaching Faculty Mean Salaries	\$11,850 to	\$26,068	\$18,577	\$18,238

SUMMARY OF TOTAL FISCAL YEAR 1977 FACULTY SALARIES (W-2 TYPE SALARIES INCLUDE ALL OVERLOADS AND EXTRA ASSIGNMENTS)

* State average's and median are for the 39 districts.

Page 8

- 14

Page 9

TOTAL (W-2 TYPE) FISCAL YEAR SALARIES OF FULL-TIME FACULTY IN ILLINOI'S PUBLIC COMMUNITY COLLEGES FOR FI1977

TABLE 6

• ,	N			
4	TEACHING	TEACHING	NON-TEACHING	NON-TEACHING
•	FACULTY	FACULTY	FACULTY	FACULTY
- · · · · · · · · · · · · · · · · · · ·		MEAN	MEDIAN	MEAN
	HEDIAN	HCAN		
	. •			1
501 KASKASKIA	\$ 17,037	\$ 17,453	\$16,038	\$ 16,380
502 DUPAGE	24,661	24,078	25,953	25,420
	17;237	17,689	16,991	17,173
503, BLACK HAWK			16,989	17,875
50301'BLACK HAWK QC	17,878	18,151		-
/ 50302 BLACK HAWK E.	* \$4,911	/ 15,075	. 1 6,590	16,561
504 TRITON	22,311	22,974	25,965	23,593
	17,530	17,607	17,484	177754
505 PARKLAND			16,245	15,649
506 SAUK VALLEY	17,664	, 17,809	•	· _
307 DANVILLE	16,850	16,513 -	20,100	18,750
508 CHICAGO.*	21,768	22,053	21,768	22,053 -
JOB CHICHUGH	20,040	19,724	< 21,040	<u>۽ گر</u> 1,362
50801 KENNEDY-KING		· ·	24,094	23,432
50802 LOOP	22,714	25,231		n/#
50803 MALCOLM X	11/8	. 1/8	n/#	
50804 TRUMAN	່ 12/8ີ .	n/a.	n/ą	n/a
	29,040	19,908	12,040	12,540
50805 OLIVE-HARVEY			25,264	24,048
50806 DALEY	22,140	22,466		18,500 .
AS0807 WILBUR WRIGHT	21,900	22,800 -	~ 17,900 `	
30808 SKILLS CENTER	12,250	12,048	••	
50809 CITY WIDE COLL	17,370	17,310	••	
		18,855	17,225	16,852 '
, 509 ELGIN 🛄 🗸	18,522			21,762
510 THORNTON.	22,738	22,721	21,525	
511 ROCK VALLEY	20,420	_ 20,704	20,968	- 19,711
	18,549	18,119	16,805	17,213
512 HARPER		19,401	. 18,717	19,103
513 ILLINOIS VALLEY	18,259		n/s	. n/a
514 ILLINOIS CENTRAL	· 20,141	18,524		-
515 PRAIRIE STATE	22,145	22,109	18,100	20,343
516 WAUBONSEE	🙀 19,232 °	19,426	18,906	18,906
	17,607	17,899 -	. 18 ,786	18,104
517 LAKE LAND		16,069	17,827	18,310 .
518 CARL SANDBURG	15,203	1	n/a	n/a
. 519 HIGHLAND	18,734	- 18,418		
520 KANKAKEE	13,942	13,600	17,596	16,848
	16, 591	16,644		
521 REND LAKE	24,154	23,566	28,090	26,068 1
522 BELLEVILLE			15,201	15,420
523 KISHWAUKEE	15,920	15,922		17 594
524 MORAINE VALLEY	19,296	18,654	15,845	
525 JOLIET	22,779	22,597	20,270	22,071
	19,950	- 20,004	20,615 -	20,290
526 LINCOLN LAND		· 20,441	18,804	18,611
527 MORTON	21,581			15,915
528 MCHENRY	16,980	17,602	13,844	
529 ILLINOIS EASTERN	15,215	15,575	• ••	∠ , —
52901 LINCOLN TRAIL	12,962	13,318		·# ••
	15,260	15,718		
52902 DENEY CENTRAL			"	\sim 1
52903 , WABASH, VALLEY	17,766	18,050 -	,	
52904 COLLEGE CONT E	n/a ·	n/a .		
530 JOHN A.' LOGAN	17,936	18,497	16,644	17,091
	16,477	17,656	18,225	17,448
- 531 SHAWNEE		17,080	. 17,569	16,554
532 LAKE COUNTY	- 15,615			16,187
533 SOUTHEASTERN	17,433	16,791	16,925	
534 SPOON RIVER	17,463	17,391	19,956	18,862
	1 , 556	19,819	18, 556	18,714
585 JOAKTON		15., 283	••	
536 LEWIS AND CLARK.	10,425			18,238
537 RICHLAND	15,200	15,777	17,822	
539 JOHN WOOD	` 9,000	9,276	+1,850	11,850
601 JCC, E ST LOUIS	15,720	,15,662	° 16,768	16,862
OVI JUL, E J, LUUIJ		18, 447	18.647	18,571
STATE AVERAGE	\$17,664	18,447 \$17,899	\$18,100	\$18,238
STATE DISTATOL SED LAN			-	
		e Aveilable		

* Based, on Calendar Year

n/a (= Data Not Available



2

Page 10

PART-TIME FACULTY SALARY RATES

on the next page shows the average part-time faculty salary Table 8 rates per course sempster credit hour by each community college. The first column shows the part-time faculty rate. This would be the rate paid to a part-time teacher to teach a night class at an extension center, for example. The second column shows the overload rate for the academic year. This rate represents the amount paid to a full-time faculty for teaching courses above the full-time load. Often this is compensation for teaching an extra night class or for teaching an additional class in the daytime. The third column shows the extra rate for full-time faculty for the support term. These rates represent the amount received by faculity members for teaching a class during the summer term. It is important to point out that the community colleges have many different basis for determining part-time faculty rates as well as overload rates. , For example, some colleges pay flat rate per course or a flat rate per term while other colleges base their rates on contact hours or credit hours. in addition, many of the colleges overload rates for full-time faculty are based on a percentage of that faculty member's actual salary. Hence, although table 8 on the pert, page shows the rates per course semester credit hour, this is not the basis for many of the rates shown, but is simply a method of reporting so that comparable data can be obtained for each college. It must be realized, however, that much of the data reported had to be averaged and estimated for each college. It must be pointed out that this is the first year. for collecting this data in the salary survey and, hence, may be subject to some misinterpretations.

Table 7 below shows a summary of the part-time faculty and overload salary rates in Illinois public community colleges during FY1978.

TABLE, 7

STATE SUMMARY OF PART-TIME FACULTY AND OVERLOAD SALARY RATES PER COURSE, SEMESTER, CREDIT HOUR IN ILLINOIS PUBLIC COMMUNITY COLLEGES DURING 1977-78

	-)				
	Lowest	Median*	Mean*.	Highést	_ .
Fart-Time Faculty Rates	\$ 177	\$ 225	\$ 23 8	\$ ^{``} 593	ستد م
Overload Rates (Academic Yr.)	\$ 180 [°] .	\$ 300	\$ 362	\$ 696	
Summer Term Rates	\$ 180	\$ 37 7	\$ 424	\$,890	K
•		· · ·			

* Median or Mean of All Colleges That Reported

For a more detailed description about the part-time faculty salary rates, as well as the overload salary rates for each community college, see Appendix A of this report.

Page 11

Ŧ

TABLE 8

AVERAGE PART-TIME FACULTY SALARY RATES PER SEMESTER CREDIT HOUR IN ILLINOIS PUBLIC COMMUNITY COLLEGES

· · · · · · · · · · · · · · · · · · ·	UIS PUBLIC COMMUN	ITY COLLEGES .	``
•	PART-TIME	OVERLOAD -	RATE FOR
	FACULTY	RATE FOR	SUMMER .
• • •	RATE	-ACADEMIC TEAR	TERM
(-
501 KASKASKIA	\$ 225	\$ 300	\$ 300
502. DUPAGE	(219	223	594
- 503 BLACK HAWK	231	250	· 250 °
50301 BLACK HAWK QC	234	250	11/4
50302 BLACK HAWK E.	215	250	D/a
504 TRITON	279	3.87	399
505 PARKLAND	312	312	337 .
506 SAUK VALLEY	225	225	350
- 507, DANVILLE	225	225	225
508 CHICAGO	*	*	*
30801 KENNEDY-KING	200	593	790 '
(50802 LOOP .	▶ • 267	688	815
50803 HALCOLM X	· 1/4	527	700
50804 TRUMAN	200	683	824
50805 OLIVE-HARVEY	593	696	890
50806 DALEY	• 267	677	754
50807 WILBUR WRIGHT	233	685	80 0
50808 SKILLS CENTER	· +	**	••
50809 CITY WIDE COLL	· 215	530	650
509 ELGIN	255	558	••
510 THORNTON	249	- 420 •	420
511 ROCK VALLEY	Ź17	355 -	490 -
512 HARPER	25 Ø	283	213 🖕
513 ILLINOIS VALLEY	300	300	300
514 ILLINOIS CENTRAL	200	n/a	501
515 PRAIRIE STATE	- 238	29 0	240
516 WAUBONSEE	180	180	. 180 /
1517 LAKE LAND	<u>`</u> 225	225	225
518 CARL SANDBURG	★ 203	203	- 203
519 HIGHLAND ; ,	1 177	´ ^L 213	.325
520 KANKAKEE	220 .	228	n/a
521 REND LAKE	234	187 -	· •• ·
522 BÉLLEVILLE	200 .	- 45 0 ·	475
523 KISHWAUKEE	192	441	377 - 1
524 MORAINE VALLEY	257	'40 1	ئے .372
525 JOLIET	215	* 277	280
526 LINCOLN LAND	284	284	, 384
527 HORTON	, 225	225	1/ 225 👌 📹
528 ACHENRY	233	233 `	534
529 ILLINDIS EASTERN	***	\. •••	*
52991 LINCOLN TRATL	188	* •	330
52902 DLNEY CENTRAL	180	428	338
52903 WABASH VALLEY	180	*	u/a
52904 COLLEGE CONT E	188	a n/a	11/2
530 JOHN A. LUGAN	° 30€°*	352	459
531 SHAWNEE	- 200	414	264
532 LAKE COUNTY	250 /	300	402
533 SOUTHEASTERN	250	250 520	- 50
534 SPOON RIVER	184	520	20
535 OANTON,	* 300	(300	. 300
536 LEWIS AND CLARK	225	250	250
537 RICHLAND	270 ·	280	380
539 JOHN WOOD	200	200	200
501 SCC, E ST LOUIS	287	- 350	350
STATE AVERAGE	\$ 238	\$ 362 .	\$ 424
<pre>.n/a = not applicable</pre>		•	
t warfes by commun			

17.

aries by campus

ERIC

1977-78 ACADEMIC YEAR CONTRACTUAL SALARIES PAID TO NON-TEACHING FACULTY

Table 10 shows the lowest, mean, median, and highest academic year contractual salaries paid to full-time teaching and non-teaching faculty at each community college in Illinois. The non-teaching faculty includes counselows, curriculum specialists, and other professionals employed by the colleges that are classified as faculty by the college in addition to the instructional (teaching) faculty members.

The lowest salaries represent the lowest base salary actually paid to a full-time non-teaching faculty member at each of the community colleges and are different from salary schedule salaries which are reported in Tables 14 and 16 of this report. The high salaries, represent the highest salary actually paid to a full-time non-teaching faculty member for an academic year (9 months) at each of the colleges. The mean (average) salaries represent the arithmetic average of all full-time non-teaching faculty salaries at each college district. The median salary is the one which is in the middle of the range (an equal number of salaries both lower and higher than this salary) at each college. The state average of the mean non-teaching faculty salaries at the 39 college districts was \$17,329, while the state average for the 51 college campuses was \$17,745. These average salaries paid to non-teaching faculty: Actual salaries paid to teaching faculty are slightly higher than the average salaries paid to teaching faculty: Actual salaries paid to teaching faculty are shown in Table 4 on page 7.

Table 9 below shows a summary of the salaries paid non-teaching faculty in Illinois public community colleges.

TABLE 9

SUMMARY OF 1977-78 ACADEMIC YEAR CONTRACTUAL BASE SALARIES PAID TO NON-TEACHING FACULTY AT PUBLIC COMMUNITY COLLEGE OF ILLINOIS

		4	
· · · · · · · · · · · · · · · · · · ·	STATE AVERAGE* 39 College Districts	• •	STATE AVERAGE*
Lowest Salaries .	\$12,925	· .	\$13;18
Mean Salaries	\$17,329		\$17,745
Median Salaries	\$17,422	~ ·	\$18,018
Highest Salaries	\$21,192 •		\$21,662

* State averages were calculated by taking the arithmetic average of the data a reported for all of the colleges.

Page 12

• 1

Page ,13 '

SALARIES PAID TO FUEL-PIME NON-TEACHING FACULTY IN /

TABLE

					~~~~	~			1		Ĭ,
	ų, • "	·-·.	.04	1	MEQN	₹ <b>]</b> ; ,	HEDIAN	•	нт	SH .	•
		• .	0	1.	· • 🖡			1	\$ 18,4		
	501 KASKASKIA	• \$ Ī:	s.° 000	ڊ '	16,71	0	\$ 16,000		<b>T</b>		·, •.
	502 DUPAGE		r, 480		22.32	2 🖕	22,617		27,		
	503 BLACK HAWK	í Ì.	5, 59 🗧 👘	· · , *	7,40	6	\$7,172*		21,2		
	50301 BLACK HAWK QC	1	3-, 695 🐪		17,61		17,934	·,			•
	50302 BLACK, HAWK E.	1	5,629 -	.2	17,19		.17,375	、 ・	18,	395 .	
	504 TRITON	. 15	3,491		21,48		- 22, 261	· · · ·	23,8		
	505 PARKLAND	5-11	5,100		18,55		18,034	··. ·			
	506 SAUK VALLEY	· f.	1.775		13,63		12,525	•	- 46,8 - 48,3		
	507 DANVILLE		<b>9,800</b>		16,58		,17,100	۰.			-
	508 CHICAGO	1	1,290		20,12	1 T.	1'9', 040	· ·	28.( 26,		
	50801 KENNEDY-KING	1	7,950		21,90		25,040	• .	27.0		•
,	50802 LOOP	1	3,900		21,83		22.540	· ·	-26,0		
	50803 MALCOLM X	<u> </u>	3′, 900 -	1	T\$182		, 20,540	` <b>:</b>			
	50804 TRUMAN	11.	1,1640	1 an 1	-21,08		21.500	· .	. 28,9		• '
,	50805 DLIVE-HARVEY		8,540.		21,70	97	25,040		25,9		
	50806 DALEY	1	2,340	· · ·	19,5	51- 🛴 🗄	20,540		26,		
	50807 WILBUR, WRIGHT	<b></b> .	1 ; 500-		- <b>R</b> , 20		17,300		25, 14,		ĕ.
	50808 SKILLS CENTER	1	1,100-		, ťź, 72	29	12,507	····			4
	50809 CITY WIDE COLL #		·		., <b>-</b> -				264		
	JO9 ELGIN	• 1	3,900		18,59	1	18,718		, <u> </u>		٠.
~	SIG THORNTON '	. 1	37213		18,20	54	19,334	, Y	, 532		
,	511 ROCK VALLEY		3,032.		<u>17,79</u>		+7,352		22,		
	512 HARPER		2,388	N .	18,50			, ,	28,		
	513 ILLINDIS VALLEY	;	8,730	•	20,2	50	. 19,680	<b>h</b> .	•20,	030	
	514 ILLINOIS CENTRAL *	• •.		** * * *	ا مرجع ال	•			~ ~ `	 4 7 K	
	515 PRAIRIE STATE :	•• > *	2,575		18,3	861	18,615	-	24,	135	•
	516 WALBONSEE	* `1	9., 595		21,1	66 🦾 🖕	21,166	1×8		637	
a	517 LAKE LAND		0,902	•	16,0	59-	(* 1 <b>6</b> , 483	· • ·		658	
	518 CARL SANDBURG.	· • •	2,880	· · · · ·	15, 9	90	° 17, 470	• •		620, 	
•	519 HIGHLAND *		<b>*</b> , <i>E</i> ,	· · ·		-	×	t	•		
	520 KANKAKEE		7,231	Y	` 1 <b>8,7</b>	12 '	• 19}799"	. • * ′	17,	<b>80</b> 0	· _
	521 REND LAKE *	· •		1 Car							r•
`	522 BELLEVILLE	· 1	3,395	A Sec. 1	² (9,8	73	18,323	<b>.</b>		214	
:	523 KISHWAUKEE	, •1	0,400		12.4	4 <b>8</b> .	11,675	•		200	(
	524 MORAINE VALLEY		0,880-		<u>_</u> 15.2		14,233	·		515	
	525 JOLIET	11	4,972.	• 〔	20; Z		21,375	· ·		367	
۱.	526 LINCOLN LAND	1	4,300	·· ·	19,7		20,063.			601 754 -	
	527 MORTON	<u> </u>	4, 497	P .:	~ 19,4		19,627	_		090	
•	528 MCHENRY	1 <b>1</b>	1;179		13,6	99	13,663	• •	10,	070	•
	529 ILLINOIS EASTERN *							•. •		1	,
	52901 LINCOLN TRAIL*				, '•	· · · · ·		•	-		
N	52902 OLNEY CENTRAL * .	1.1		••••			• •		•_`	;	
- 1	52703 WABASH VALLEY *	•. · ·	_ مب						÷ .		,
-	52904 DOLLEGE CONT E +		w •• .:	• •	÷ ••		47.050	•	15	319,	•
1	539 JOHN A. LOGAN		9,000	<b>`ງ</b> ົ.	, 12,9		13;050	۰ ۰		750	•
1	_531 SHAWNEE	. ~	0,988	•	1470		15,150	<b>^ '</b> .		379	
>	532 LAKE COUNTY .		1,582		18.2	64	18,272	• • •	40	150	`•
	533 SOUTHEASTERN		13,000	•	16,5	. 69	16,938		20	150	~
	534 SPOON RIVER		2,559		16,8		17:450	* *	,	,820	
	535 OAKTON		15,190		_ 16,5		, 16,903				
• •	536 LEWIS AND CLARK #		(	<b>-</b>	<u>بەر</u>		/ 15 AFO		1.0	640	′ _
	537 RICHLAND	•	12,185	•	15,2		- 15,458	5	+7		
	539 JOHN WOOD		10,875		11,8		11 850			. 825 667	
•	601 SEC, E ST LOUIS	• •	13 467		17,8		18,233	•	20	100	
	DISTRICT AVEFAGE	\$	12,925		\$ 17,3		\$17,422	1,	. \$ 21 - <b>\$ 21</b>	467	
•	CAMPUS AVERAGE		13,184		\$ 17,7	745 ·	\$18,018	۰.	- 3 41	, 004	
							•••				

* Colleges did not report any non-teaching faculty:

ERIC

t

1.9

Page, 14

MEAN SALARIES PER AVERAGE YEARLY COURSE SEMESTER HOURS, WEEKLY CLASS CONTACT HOURS, ACADEMIC MONTH, AND PERCENT INCREASE RECEIVED BY CONTINUING FACULTY

Table 12 on the opposite page shows the mean salaries for each community college by course semester credit hour, course contact hour, and academic month. This analysis was obtained by dividing the annual course semester hours, twice the weekly class contact hours, and length of an academic year in months into the mean salary paid to full-time teaching faculty. This analysis shows the mean salaries paid by each of the community colleges for a comparable unit.

The state average mean salary per course semester hour was \$564 but this salary ranged from \$400 to \$812 at the various community colleges. The state average salary per weekly class contact hour was \$531 while the state average mean salary for full-time teaching faculty per academic month was \$1,890.

The percent salary increase for continuing faculty members was designed to show the percent salary increase without the distortion created by the hiring of new faculty members and the retiring of faculty members with long tenure. The colleges were asked to report the percent salary increase for those faculty employed both last year and this year. The percent salary increases reported ranged from +1.5% to +11.7% and averaged +6.0% at the thirty-nine community college districts:

Table 11 below shows a summary of the analysis of mean salaries per course semester hour, weekly class contact hour, and academic month.

#### TABLE 11

SUMMARY OF 1977-78 MEAN SALARIES PAID FULL-TIME TEACHING FACULTY PER YEARLY COURSE SEMESTER HOUR, WEEKLY CLASS CONTACT HOUR, ACADEMIC MONTH, AND PERCENT SALARY INCREASE FOR CONTINUING FACULTY

	L RANGE	STATE AVERAGE *
verage Salary Per Course		• • • •
Semester Credit Hour	🔨 \$400 to \$812 '	\$564
Course Contact Hour	\$393 to \$812	\$531
werage Salary Per Academic Month	\$1395 to \$2499	\$1890 🗭
verage Percent Salary Increase		and the second sec
For Continuing Faculty	+1.5% to +11.7%	+6.0%

#### TABLE 12

MEAN SALARIES FOR FULL-TIME TEACHING FACULTY PER YEARLY COURSE SEMESTER HOUR, WEEKLY CLASS CONTACT HOUR, AND ACADEMIC MONTH FOR 1977-78

•	•	ζ	- MEAN SALARY	•	. '	r per i Coursi Ster i	E .	. <b>8</b> A	LARY PER A COURSI CONTACT	E	" SALARY PER AGADEMIC MONTH	PERCENT SALARY INCREASE OF CONTINUING FACUL
	ASKASNIA		\$ 15,978	•	· \$	533			\$ 444	•	\$ 1,775	5.7%
502 DI		-	21,620		*	721	,		721	•	2,402	6.6%
	LACK HAWK		17,353 .		• •	578		,	482		1,928	3.5%
504 TF			20,094	. •		670	9		670		2,233	8.5%
	ARKLAND		16,589	•		638	•.		518		1,843	6.5%
	AUK VALLEY	n	16,087			503		•	503.	•	1,787	3.87
	ANVILLE		76,137	··	•	504			425		1,783	. 6,9% .
	HICAGO		20,129			812			812		2,237	2.0%
509 EL	• - · ·		7,878	-	• •	559			497	•	1,986	6.0%
	HORNTON	•	19,745			658			658	· ·	1, 2, 499	6.5%
	DCK "MALLEY	7	17,352	-		578	.•	•	578		1,928	· 5.2%
512 HA	ARPER	1	18,723	•		624	,	•	624	•	1,920	1.5%
51.3 ព	LLINDIS VALLEY		18,177	<b>\</b>	٠	606		ų	606	:	2,020	6.2%
514 IL	LLINDES CENTRAL		17,453	•		582	-		513		1,939	11.7%
515 PF	RAIRIE STATE		19,021	,		634			634	· 、	2,113	5.0%
	AUBONSEE	,	17,832		•	-594		٠	594		1,981	5.3%
517 L	AKE LAND .		15,647		•	489	,		489		1,739	2.87
518 C/	ARL SANDBURG	,	14,710			460			460		1,634	7.0%
519 HJ	IUHLAND	-	17,271	• `	-	540		,	540		1,919	6.6%
	ANKAKFE	,	14,000			400			438		1,400	5.0%
521 R	END LAKE	•	15,276			518			424	κ.	1,797	7.1%
	ELLEVILLE	-	19,641	•		655			655		2,182	6.67
523 KI	I SHWAUKEE	•	14,133			456			393		1,570	5.0%
	DRAINE VALLEY		16,270			1581 1	, 1		581	•	1,370	6.0%
525 .30			19,566		١	652			559		1,859	7.0%
	TNCOLN LAND		18,289		•	572	-		572		2,174	5.0%
527 MC			19.824			661			661	<u>,</u>	2,119	5.4%
	CHENRY .	•	16,019			534		•	534		2,203	5.41 7.91
	LLINGES EASTERN		14,400			450			450		1,780	7.92 .5.17
	UHN A & LUBAN	a, s'	<b>16,43</b>			548	s .	•	548		1,600	N. 22
	HAWNEE	<b>-</b> ,	13,263	•		414	• •	•	348	•	1,396	· 6.3%
	AKE COUNTY		18,496		-	617			308 578			- 7.5% 7.8%
	UUTHEASTERN		15,636			521			ラ78 521.		2,1,76	
	POON RIVER	*	16,627	•		554				,	1,646	· 6.1%
535 OA	•		17,803	•		574	-		414 593		1,847	. 5.37 8.02
	EWIS AND LLARN		14,610		•	374 487	• •			، بب	1,978	
	ICHLAND		14,010	`	`	487	٠,		430	H2	1,623	5:0%
	DHN WOOD	`	9,276			490 m/a			459		1,547	- 5.37
	DIN WOND DC, E SI LUUIS	•	9,276 13,994	-		•		•	n/a 780		n/a	7.37
	AVERAGE 🚄 🚽	•		•	*	466			389	• '	1,555	7.2%
· · · · · · · ·			\$16,822	•	` <b>,</b> ≹	564			\$ 531	•	\$1,890	6.05 _

ERIC

. 2

.

SALARIES BASED ON <u>SALARY SCHEDULE</u> FOR FULL-TIME TEACHING FACULTY WITH MASTERS DEGREE

Table 14 shows the 1977-78 salaries of the full-time teaching faculty with a Masters Degree at each community college in Illinois. The number of steps required on the schedule to achieve this salary is also shown. Since several colleges do not use the masters degree as a basis for determining position on a salary schedule, alternative but comparable ranges from their salary schedules based on faculty rank (beginning instructors column) were utilized. These salaries are based on the <u>salary schedules</u> at the colleges and not on the actual salaries paid. Hence, this data is more appropriate for comparitive "purposes because it is not distorted by the years of experience of the faculty.

The range of salaries for each category at the thirty-nine community college districts as well as the mean salary for each category are shown in Table 13 below.

#### TABLE 13

SUMMARY OF SALARY SCHEDULE SALARIËS FOR FULL-TIME FACULTY MEMBERS WITH MASTERS DEGREE IN PUBLIC COMMUNITY COLLEGES OF ILLINOIS FOR 1977-78 ACADEMIC YEAR

SALARY SCHEDULE CATEGORIES	DISTE		STATE MEDIAN	STATE AVERAGE
Masters Degree, Plus Zero Hours (No Experience)	\$9,000	\$13,395	\$11,200	\$11,193
Masters Degree, Plus Zero Hours (5 Years Experience)	\$11,500	\$15,883	\$13,170	4 \$13,399
Master Degree, Maximum Hours (5 Years Experience)	\$12,670	, \$19,250	\$15,871	\$15,884
Masters Degree, Maximum Hours (Highest Salary)	\$16,767	\$28,250	\$21,729	<b>\$22,043</b>

* State average and median salaries are calculated by using the data for the 39 college districts in each category.

7.1

#### TABLE 14

SALARIES BASED ON SALARY SCHEDULES FOR FULL-TIME TEACHING FACULTY WITH MASTERS DEGREE IN ILLINOIS PUBLIC COMMUNITY COLLEGES FOR 1977-78

- ASTE	ERS DEGREE IN IL			MASTERS DECREE	MASTER	DEGREE
	MASTERS DEGREE + ZERO HOURS NO EXPERIENCE	MASTERS DEGREE + ZERO HOURS 5 YEARS EXPERIENCE	MASTERS DEGREE MAXIMIM HOURS 5 YEARS EXPERIENCE	MAXIMUM HOURS HIGHEST SALARY	MAXIMU	I HOURS OF STEP
		A 17 400	\$ 15,760 1	\$ 21,080	•	14
A ARKACH TA	\$11,200	\$ 13,100	18,742	24,364		11
I NASKASNIA	/ 11,345	15,883	16,764	16,764 .	· •	15
DUPAGE	t1,000	13,019	18,502	26,211	• •	n/#
S BLACK HAWK	11,564	13,877	13,500	23,000		u/∎ n/≇
4 TRITON	9,000	11,500	19,250	23,650		n/= n/#
5 FARILLAND	10,750	12,525	17,500	. 19,000	'	
6 SAUN VALLEY	11,000	15,500	13,040	28,040		n/#
9 DANVILLE -	11,290	13,040		n/a 4		n/a
B CHICAGO	n/a	` n/#	n/a 17.017	23,357	1	' 15
9 EIGIN	11,945	14,481	17,017	21,672		17
A THORNTON	10,872	+ 13,572	15,192	28,250	۱.	n/#
1 ROUNDOLLEY		13,250	15,100		۰ ۱	15,
DO HARPER	11,550	13,370	16,230	20,630 ···		n/# 1
A THITNDES VALLET	12,170	+ n/4	n/s	23,205		16
4 ILLINOIS CENTRAL	10,112	14,035	16.885	23,844	t	17
5 PRAIRIE STATE	11,735	14,030	16,980	19,800		n/a
16 MAUHUNSEE	11,455	12,270	12,670	19,800		17
17 ALE LAND	10,520	12,880	14,400	19,200	-	16
18 CAKL SANDBURG	10,680	12,916	15,871	<b>9</b> 20,894		n/a
	10,650	n/e	n/#	n/a ·		18
19 HIGHI AND	<b>n/</b> # /		15,540	20,580	•	15
20 NANKANEE	10,500	12,600	16,878	21,756		16
21 REND LANE	13,395	15,228	14,625	19,579		n/#
22 BELLEVILLE	10,400	12,625	· n/&	. 🔹 23,595		19
23 KISHWAUKEE	10,880	n/• ′	18,982	24,367		15
24 HURA NE VALLEY	12,701	15,691 🐂	16,015	22.376		15
25 JOL FE 1	11,360	13,810	17,206	22,554	\$	• • •
526 LINCOLN LAND	13,291	15,634		N/ 🗮 🛶		n/a'
527 HURTON	n/4	" n/#	· n/a`			n/a
sog mehfenky	n/€	n/a♥	B/8	~ 20,372		14
SUG TELINUIS EASTERN	11,361	13,211	16,302	n/a ,		_ n/a
530 JUIN A. LOGAN	n/s .	n/a	n/a	23,261		1.4
634 CHINHLE		tt,582	14,178	19,375		17
K32 LAKE COUNTY	11,582	12.650	14,925	21,729	•	15
535 SOUTHLASTERN	10,900	13,170	15,616	25,900		n/4,5 ,
534 SPOUN KIVER	10,725	n/a	n/#	18,850		191
6.75 0.6610N	11,440	12,500	13,350	10,070		p/ė
536 LEWIS AND CLARK	11,250	12,000	15,000	18,615	-	n/#
537 RICHLAND	10,740		n/#	n/a		15
557 RICHINGOD	n/a	n/∎ 12,500	14,500	19,500		16
601 SCE, E SI LOUIS	10,000		\$ 15,884	\$ 22,043	•	
STATE AVERAGE	\$11,193	\$13,399	• • - •	• •		
RIATE AVERAUE	•					

- 23

ŕ

ERIC FullText Provided by ERIC

#### SALARIES BASED ON SALARY SCHEDULE FOR FULL-TIME TEACHING FACULTY WITH DOCTORATE DEGREE

Table 16 attempts to show the lowest salary, highest salary, and number of steps in the doctorate degree column of the 1977-78 salary schedule at each public community college in Illinois. For colleges that use rank as the basis for their salary schedule, the professor column was utilized. A few colleges do not require the doctorate degree for faculty to attain the highest salary while others do not have a column which is equivalent to the doctorate level.

A summary of the range of salaries and state average salaries for full-~ time faculty with doctorate degrees in the community colleges of Illinois are shown in table 15 below.

## TABLE 15 .

SUMMARY OF SALARIES BASED ON SALARY SCHEDULE FOR FULL-TIME TEACHING FACULTY WITH DOCTORATE DEGREE

• ; v	DISTRICT RANGE	STATE MEDIAN *	* STATE AVERAGE *
	• ~	, ,	
Doctorate Degree Lowest Salary	\$10,880 to \$17,049	13,000	\$13,405
Doctorate <del>De</del> gree Highest Salary	\$19,000 to \$29,231	. 23,379	\$23, 168
Doctorate Degree Number ôf Steps	11 to 25		16

* State average and median are for the 39 college districts.

SALARIES BASED ON SALARY SCHEDULES FOR FULL-TIME TEACHING FACULTY WITH DOCTORATE DEGREE IN ILLINOIS PUBLIC COMMUNITY COLLEGES DURING 1977-78

ABLE

	DOCTORATE DEGREE LOWEST SALARY	DOCTORATE DEGREE HIGHEST SALARY	DOCTORATE, DEGREE NEMBER STEPS SALARY SCHEDULE
501 KASKASKIA	\$ 14,240	\$ 21,840	<b>/2</b> 1
502 DUPAGE	14,181	27,511	17
503 BLACK HAWK	17,049	* 24,370	1-1
504 TRITON	16,703	29,231	16
505 PARKLAND	12,000	23,000	<b>n/</b> 4
506 SAUK VALLEY	n/a	23,650	<del>u</del> /a
507 DANVILLE	13,000	19,000,1	. 8
508 CHICAGO	. 11,290	28 040	n/ <i>s</i>
509 ELGIN,	n/a	n/a	n/a
510 THORNTON	15,115	, 23, 991	15
511 ROCK VALLEY-	13,572	22,752	- 18
512 HARPER	13,250	28., 250	, <u>n/a</u>
SN3 ILLINDIS VARLEY	14,470	20;630	15
514 ILLINOIS CENTRAL	n/a '	23,790 -	π/a
515 PRAIRIE STATE	14,375	24 135 🔹	× 16 '
516 WAUBONSEE	14,204	24,428	- 17
517 LAKE LAND	n/a	·n/a	· 1/a
518 CARL SANDBURG	12,500	19,200	17
519 HIGHLAND	a 14,196	21,485	10.
520 NANKAKEE	` n/a , .	n/a	. 1/4
521 REND LAKE	14,280	21,840	19.
522 BELLEVILLE	15,459	23,957	15
523 KISHWAUKEE	12,500	20,075	1 16
524 MORAINE VALLEY	10,880	23, 595	, 0 ° ,
525 JOLIET	15,989	25,204	19
526 LINCOLN LAND	13,7,12	24,040	. 16
527 MORTON	14,614	23,464	. 15
528 MCHENRY	/ 1/4	<b>n/a</b>	n/a n/a
, 529 ILLINDIS EASTERN	0/8	n/a	, <b>¤/a</b> 16 '
530 JOHN AL LOGAN	14,893	20,013	6
531 SHAWNEE	· n/a	n/a	· 13
532 LAKE COUNTY	14,696	23,379	. 17
537 SOUTHEASTERN	13,500	19,700	1 15
534 SPOON RIVER	, 13,782	22,340	n/a
535 DANTON	11,440	25,900	25
STO LEWIS AND CLARK	12,250	20,800	n/a
137 RICHLAND	13,510	20,880	· n/a
539 JOHN WOOD	<b>n/a</b>		15
AD1 SCC, E ST LOUIS	12,500	20,000	16
JTATE AVERAGE	\$13,805	\$ 23.168	

n/a = not applicabla

ERIC

25

Page 19

INSTITUTIONAL BOLICIES RELATED TO FACULTY SALARIES AND FACULTY CONTRACTS AT'ILLINOIS PUBLIC COMMUNITY COLLEGES

Table 18 on the next page shows the institutional policies at each public community college in Illinois which are related to faculty salaries and faculty contracts. These policies often have a considerable impact on the salaries presented elsewhere in this report. For example, the average weekly class contact hours per full-time instructional faculty has a bearing on the number of faculty that an institution mustimave to meet its needs. The length of a full-time academic year contract also has a bearing on academic year salary for full-time faculty.

Of the thirty-nine community colleges in Illinois, eleven have professional rank, although not all of these use rank as a criteria for salary determinations. Twenty-eight of the thirty-nine districts have faculty tenure, while eleven community colleges do not have faculty tenure. Twenty public community college districts in Illinois have master contracts with the faculty.

) In addition to the class contact hours, office hours, and academic advising hours, faculty members spend much time in grading papers, preparing class presentation, working on curriculum development, and serving on college committees. Hence, although the state average number of required hours for the faculty is 28 per week, most faculty members spend over 40 hours per week on their fulltime assignment.

#### TABLE 17 '

#### SUMMARY OF INSTITUTIONAL POLICIES RELATED TO FACULTY SALARIES AND CONTRACTS IN ILLINOIS PUBLIC COMMUNITY COLLEGES DURING 1977-78

	RANGE		
Average Yearly Credit Hours Required for Full-Time Teaching Faculty (Sem. Hrs.)	24.8 to 35	30	
Average Weekly Class Contact Hours Required for Full-Time Teaching Faculty	12.4 to 24	• 16	
Average Weekly Office Hours	0 to 20	. 7	
Average Weekly Academic Advisory Hours	0 to 9	5,	
Length of Full-Time Academic Year Faculty Contract in Months	7.9 to 10	9	

X

#### TABLE 18

# INSTITUTIONAL POLICIES RELATE TO FACULTY SALARIES AND CONTRACT AT ILLINOIS PUBLIC COMMUNITY COLLECES - FALL 1977

de.

			· · ·											
	· ·	<u>م</u>	Average Yearly	Average Weekly		Average Weekly		Is Rank A	Length of		Length	J Has	Hultiple	1
	Dist.	, Community	Semeatar Courm	Class Contect		Acadamic Advi	-	Basis For	Academic	Feculty	+ 0f	Haster	Year	1
۹	No.	Cullege	Credit Hrs. Taught	Hrs. Teaching	Office Hrs.	sing Hours	Kank	Selery Sched.	Year	Tenurs	Probation	Contract	Contract	
				* 10	•••				*		- 4 Yrs.	N-		
	501	<u>*Kaskaskis</u>	<u> </u>	10	20	2	No	No V	9 Nos. 9 Nos.	Yes	4 Irs. 3 Yrs.	No No	No No	1
	502	DuPage		. 15 .	5	3	llo				3.110.			ł
	503	Black Havk	(30)*	(18)*			(Yes)	<u> </u>	.(9 Hos.)	(Yee) ·		<u>(No)</u>	(No)	i ·
	504	Triton	30	- 15	5	0		No	<u>9 Hoe,</u>	Yes	-4 Yre.	Yes	Yea	•
	505	Perkland Sauk Vellav	26	16		<u>n/s</u>	No	No	9 Hos.	Yer	<u>] Yre.</u>	Yes Yes	<u>No</u>	1
	506 -		32	<u> </u>	<u>5</u>	0	-Yes	An Yes	9 Nos. 9 Nos.	<u> </u>	<u> </u>		No	1
		Denville 4 Chicago City	32			0	No			Yaa .	<u>) Yrs.</u>	No Yes	No	1
	508		<u>24,8</u>	12.4	3	7 0	Yes	<u>"No</u>	9 Mos.	<u>Yee</u> Yee	<u> </u>	No No	No No	
	509 510	Klgin	<u>32</u> 30	18			No	No No	7.9 Hos.	Tes	3 Yrs.	Yes	Yas	
		Thornton		15		· ••	• 110	No .	9 Hos.	Yes	A Yrs.	No 4	No	۰ I
	<u> 511</u>	William R. Harper	<u> </u>	15	10	n/•	<u> Yas</u> • Yas		9.75 Hos.	100 Yas	5-6 Yrs.	No	No	i i
۰.	<u>512</u> 513	Illinois Valley	30	15	5		· Ies	No No	9 Hos.	Yas	3 Yrs.	Тед	Yes	l I
	514 -	Illinois Centrel	30		5		Yes	Yes	9 Nogy	Yes ·	3-5 Yrm.	Nor	No	i i
		Prairie State	30	15	4 .	4 4	No	No	9 Hos.	100 ·	3 Yrs.	Tés	, Yes	
	<u>515</u> 516		30	15	<u> </u>		No '	No .	9 Hos.	100 Yaa	· 3 Yrs.	Yes		
•	517	Laks Land	× 32	16	14	5-	No No	NO .	9 Mos.	Yes	7 Yrs.	Yes		i i
	518	Cerl Sendburg	32	16			<u> </u>	No No	9 Hos.	Yaa	· 5 Yrs.	Yee .	No No	i i
*	519	Highland	32	16	5 .4		No	<u> </u>	9 Mos.	Bo	2 110.	Yes	No	-
	520 .	Kenkakee	35	16	10	0	No	No No	10 Mos.	No -		No	No	1
	52)	Rend Laks								Yes'	3-5 Yrs.	No No	No	1
	522	Ballsville	29.5	18	10	<u> </u>	No	<u>No</u>	8.5 Moé.			Yes	Yas	ł
•	523	Kishvaukse	30	15	10		No	No	9 Hoe. 9 Hoe.	Yee -	4 ¥rs,	Yes "	No ICO	
	574	Horaine Velley		18	10		No Yes .	No	8.75 Hos.	<u>No'</u> Yee	3-4 Yrs.	<u> </u>	Yes	1
	525	Joliet	28 30	14 -	· · · · · · · · · · · · · · · · · · ·		No .	Yes No		. Tes .	2 Yrs,	<u>100</u>	Yes	1
	5.6	Lincoln Land	32	16		<u>Varies</u>	Na	No	9 Hoe, 8,63 Hoe, 1	Yes	4 Yre,	No	No	1
	1.1	Norton	30	10		Varies		- <u>- 110</u>	9 Hos.	No ***	**		Yes	I
	528	McHeary	30	12		÷	No No	<u> </u>	9 Mos.	No	<u></u>		┨	1
	529	filinois Esstern	(32) /	24 ++++	· · · · · · · · · · · · · · · · · · ·			(No)			(5 Yre.)	(No)	100	
	230	John A, Logan		**			<u>(No)</u>		(9 Nos.)	(Yee)		Yate	Yes	
•	531	Shavuea	<u> </u>	15	10 .		No	No *	9.75 Hos.	<u> </u>	<u> </u>		No	ł
	532	Lake County		18	16	<u> </u>	No		9.5 Mos.		3.Yrs.	. <u>No</u> "	No No	i i
	533	Southesstern	<u>30</u> 39 d	<u> </u>	10	·	No No	No	9.5 Hoe.	<u>Yes</u> ' Yes	4 Yrs.		No	1
	534-	Space River	30 1	20	10 :		<u>No</u>	<u>No</u> '		No ttt		No No	No	
	535	Oakton	31 1	15 ****			No		9 Mos.		<u> </u>	No	No	•
		Lewis and Clark		12	2	· ···· ·	<u>Yee</u>	No	9 Kos.	No		No		i i
	537	Richland	30		105	- 0	<u>Yee</u>	<u>Yee</u>	9 Mos	<u> </u>	<u>5 Yre.</u>		• No	1
	539	John Wood		6			Yee	O¥	9.5 Nos.	No .		No.	· <u>No</u> No	
	417	- Join Mood -	.u/a	D/#	<u>p/a</u>	<u></u>	No	<u> </u>	<u> </u>	<u>No</u>		L / ""	<u>                                      </u>	1
	•	SUBTOTALS 6			,			4	4		· _		I . 1	1
	601	SCO -East St. Louis	30	18	5	t	No.	No	9 Hos.	No		No	No	i i
	401	gev, test of, touls	<u>↓</u>			<u><u></u><u></u><u></u><u></u><u></u><u></u><u></u><u></u><u></u><u></u><u></u><u></u><u></u><u></u><u></u><u></u><u></u><u></u><u></u></u>	<u>Ne</u> .	<u>"%</u>					<u>nu</u>	l
		STATE AVERAGE	30	16	· ,	5	10-Yes: 29-No	6-Yes 33-No	9 Mos.	28-Yes: 11-No	4 Yrs.	19-Yes : 20-No	110-Yas, 29-N	í .
		wears and an and a second		L		L								÷

STATE AVENALSE 30 10 7 5 10-Yes:29-No 6-Yes:33-No 9 Mos. 28-Yes:11-No 4 Yrs. 19-Yes:20-No 10-Yes:29-No * This is only an estimate. The district uses instructional objectives to determine faculty load. ** Those faculty employed prior to August, 1977 receive tenurs after a three-year probationary period. Those employed after August, 1977 will be on probation for 5 years 6 will be given a 5-year remeavable contract if performance is satisfactory. *** Prior to August, 1977 enyons having tenure retains such status but no one will receive tenure after that date. **** fastimated Average for District

1003 1977-78 Fact 5 dmiscrative Salary

## NUMBER OF INSTRUCTIONAL (TEACHING) FACULTY

Table 20 on the opposite page shows the number of teaching faculty members in each of the public community colleges of Illinois distributed by full-time and part-time and by sex. The total number of teaching faculty reported this year was 15,787 which is 1479 more that the 14,308 reported a year ago, which is an increase of over 10%. Almost all of this increase was in part-time faculty members, however. The number of full-time faculty members increased by only 74 from a year ago.

A full-time equivalent (FTE) faculty is locally defined by each college but in each case represents an expected full-time teaching load at that institution. Usually, the definition is based on a combination of course credit hours taught and classroom contact hours. The institutional definitions are shown in Table 18 on page 21. The total number of FTE faculty reported in the state during 1977-78 was 8,060.

Table 19 below shows a summary of the Fall 1977 instructional (teaching) faculty.

## TABLE 19

		• •		
	FULL-TIME	PART-TIME	TOTAL.	
	Number Percent	Number Percent .	Number Percent	
Male_	3245 65.17	6575 60.9%	9020 62.27	
Female	1749 34 <b>.9%</b>	4224 39.17	5973- 37.8%	
Male and Female	4984 100.0 <b>%</b>	10,803 100.0%	15,787 100.02	
Percent of Total	31.67	68.47	100.0%	

## SUMMARY OF FALL 1977 INSTRUCTIONAL FACULTY IN ILLINOIS PUBLIC COMMUNITY COLLEGES

. NUMBER OF INSTRUCTIONAL (TEACHING) PACULTY MEMBERS IN JLLINDIS PUBLIC COMMUNITY COLMEGES DURING FALL TERM 1977

		FULLETI MALE	1 HG.	FULL-TIME FEMALE	FULL-TINE	BES DURING FALL TEP PART-TIME	PARI-118E	PART TIME	TOTAL	. 1977
	÷	1) Marter	•	rennes	TUTHE	MALE .	FEMALE	TOTAL	FTE	78
501 KASKASKIA	1	5		14	<b>. 5</b> 0	<u> </u>	• 49	90	70	
<ul> <li>SO2 DUPADE</li> </ul>	e	19		48 🛩	297	363	263	626 a.	381 ′	R.
-503 BLACK HAU		. 10		52	153	104	91	<b>~ 195</b> [†]	188	E.
50301 M ACK H		6.		46	- 130	74	48	122	160	ja i
- 5030.1 HI ALK #	IAWK E,	. 1	-	6	23	30	. 43	, 73	28	2
504 TRIIUN	•	14	-	66	211	- ^N 514	343	⁻ 857	382	2
505 PARKLAND		8	8 `	60	148	· / 131.	N 65	1 196	`21 <del>0</del>	
506 SAUK VALL	ŧ۲ •	K4		° 17	- 59	. 45	59	- 104	<b>` 8</b> 7	<u>6</u>
, 507 DANVILLE		<u> </u>	6	. 29	69	56	29	85	92	5
± 200 CHTC900		86	1 '	509	1,370	1,165	1,035	\$ 2,260	2,179	E
- 50801 KEINEDY	'-KING	- 16	8	196	274	- 0	9	0.	, 274	ā
20895 1.90F	•	1.1		, 61	160	8	11	19	180	. 1
50803 MALIOLN	I X	9		80	171	J7.	12	. ,29	195	H H
50804 IKUMQN'		1 B	3 '	51	134	· •	. 0	60	134 -	4
50805_0L1VE+	IAKVEY	10	3	56	159	8	i •	<u>۶</u>	1'69	\$
50806 DALEY	-	` <i>≨</i> 9'	0 · ·	40	130	34	- 37	71	138	E
50807 WILHUR		14	<b>9</b> ,	46	195	19	. 1	11	213	• <u>5</u>
50808 SKILLS	CENTER	¥	9 · ·	. 53	82	1,044	<b>960</b>	2,004	817	
50809 CITY MI	DE LOLI.	, 2	9	16	45	44	- 13	57	68	Ĕ
509 L1 GLN		1 5	3	39	92	1 108	51	159	, 138	3
510 HURNION		. 7	1 ,4	-49	120	192 '	142	334	164	्य ्य
511 ROCK VALL	I Y	·16 2 8	7 4	31	118	172	. 76	. 252	170	
3 512 HARPER		- Y 🛻	6 🐝	63	179		264	620	258	
513 ILLINULS	VALLEY	6	4 ु*	· 20 .	. 84	40	· 21	61	102	
514 ELINDIS	PENTRAL	12	4 /	64	188	215 '	- 107	322	254	
515 PRAIRIE S	TAIL	5	7	36	. 93	234	95	329	171	
. 516 WAUKONSLE		4	6 '	28	74	113	- 54	167	117	
517 LANE LANE	) .	`` <b>`</b>	2 *	28		97	46	145	132	
518 CARE SAND	)HIRG	2	5	25	190	~ 76	49	125	102	
519 HEGHLAND		3		7	44	87	78	165	213	
500 NANKAKEL	• *	* 3	4 '	* 1 <b>8</b>	52	. 25	16	- 41 /	62 1	,
5 13 READ LAKE		, 4		20	× 64	<b>5</b> 9 (	- 46	96 '	113	
5.2.7 DELLEVILI		9	7.	37	134	373	178	551	281	
5.23 KESHWAUKE		· 4		18	1 ' 59	92	, 63 -	155	94	
504 MBKA ME V	MLTEY	8	3 . •	63	r 1 <b>46</b>	• • • • • • • • •	<b>≜</b> 4c*	158	266	,
525 JOLIET		11		37	' 153	A 🔭 🛛 🐴 🕹	198	640	* 317	•
526 LINCOLN I	AND	. 7		35	111	1 2 2	42	164	150	
5.7-MORTUN		· · •		26	66	59	21	79	105	
57B THENKY		3		11	· 145	° 84	55	s 141	, 91	A.
458 TFEBH012		93		40	, 132	332	219	551	251	
52901 LINCOLN		11		12	31	. 37	31	<b>48</b>	42	•
52902 DENEY (		3:		12	44	39	34	. 73	· · · 64	
		4	1 <i>'</i>	> 14	55	30	. 36	<b>44</b>	80	
52904 LILE FOR			Ð ,	2	2	224	118	. 344	65	
1 5 SO JUNIN 66 1	DGAN '	<b>Ļ</b> 3		17	48	i41	· 17	38	69	σ
5-11 SHAWFIEL		1		11	27	• 97	· 60	157	72	Å
532"TAKE LOUN		. 8		<b>~ 62</b> ·	150	155	<b>60</b> ,	215	170	m
233 20000 A21		2		11	- 33	15	. 15	30	41	
534 SEHON KIV		2		15	. 42	26	23	<b>′ 4</b> 9	53	2
535 UAKTON -		7:		54	1 24	- 227 .	139	366 -	• 272	
536 LEWIS AND	LELAKK	4		41	<b>90</b> . 1	129	- ' ,33	162	92	
537 KILIU AND		2		9	, <b>3</b> 1	51	31	* B2	55	•
5.39° .710 NOOL	1		3 •	7	10	33	22	55	20	•
SUBTOTAL	•	3,21	1	1,717	4,948	6,557	4,221	10,782	7,984	
201 SCC, E ST	LOUIS /	·		32	66	18	, 3	21	76	
TOTAL		3.24		1.749	5,034.	6,575-	4,224	. 10.803	8,060	

TABLE 20

.

**`**~`

\$

FF

-1

**31** ·

^

R

## NUMBER OF NON-TEACHING FACULTY MEMBERS IN'ILLINOIS FUBLIC COMMUNITY COLLEGES

Table 22 shows the number of non-teaching faculty members in each of the public community colleges of Illinois distributed by full-time and part-time employment and by sex. Non-teaching faculty includes counselors, curriculum coordinators, learning resource specialists and other professionals who are classified by the college as faculty (not as administrators) but who do not teach in the classroom. Full-time non-teaching faculty are ones that have a regular full-time contract. The total number of full-time and part-time nonteaching faculty members in the community colleges of Illinois during 1977-78 was 576 which is 17 less than the 593 non-teaching faculty reported during . 1976-77.

A summary of the distribution of the Fall 1977 non-teaching facult, a Illinois public community colleges is shown in Table 21 below.

#### TABLE 21

## SUMMARY OF FALL 1977 NON-TEACHING FACULTY IN ILLINOIS PUBLIC COMMUNITY COLLEGES

	FULL-TIME	PART-TIME Number Percent	TOTAL Number Percent
Male	275 54.42	79 61.7%	336 58.37
Female	191 42.67	• 49 38.3 <b>7</b>	240 41.7%
Male & Female	448 100.0 <b>7</b>	128 100.07	576 100.0%
Percent of Total	<b>77.8</b>	22.22	100.02

TABLE 22

2

•	IN IL Full-Time Male	NUMBER O LLINOIS PUBLIC FULL-TIME FEMANE	F NON-TEACHING FAC Community Colleges Full-time Totál	ULTY NEMBERS DURING FALL T PART-TIME HALE	ERN 1977 PART-TINE FEMALE	PART-TIME
· · · · ·			•	·		4r A
501 KASKASKIA	1	× . 🌢	2	9		· 45 .
502 DUPAGE	52	17	a' 69	, 39	.'	<b>4</b>
503 BLACK HAWK	<b>) 4</b>	2	· · · · · · · · · · · · · · · · · · ·	Å	ě	θ
50301 BLACK HAWK QC	1	2		Å	Č.	6
5030.2. BLACK HAWK E.	3		18	ê	ī	1
504 TRITON	<b>Y</b>	, T	11	· · ·	5	6
505 PARKLAND	0		7.	- è	• 0	. 0
506 SHIK VALLEY .	2	ŝ	12	θ	ە 👞 👟 د	• •
507 DANVILLE	54	× 46	100	0	θ	0
SUB_CHICAGO	5	10	15	0	θ	- 0,
50801 KRNNEDY-KINO 50802 FOOP		6	15	0	-0	, <b>U</b>
50803 MALCOLN X	4	7	N 11	• •		
10804 IKUMAN	5	<b>9</b>	, 10		- 0	Å,
50805 ULIVE-HARVEY	8,	. 4	/ 12	. U		<b>.</b>
50806 DALEY	•• 8	3	11	· •	<b>₽</b>	. <b>Đ</b>
50807 VILEUR HAIGHT	12	• 4*	16	<b>₩</b>	· • •	· · •
50808 SKILLS CENTER	3,		10 A	- 📌 🗛	ō	θ
SOHOY CITY WIDE COLL	0		· •	** ě	θ, ·	θ.
509 ELGIN		· •	12	1	ŕ e	1
510 THORNTON			11	∳ <del>≪</del>	•	0
511 ROLK VALLEY		15	31	· 8	٤.	• <b>.</b> . 14
512 HANER	7	2	7 <b>5</b> V	· 0	.0	0
515 HI THOIS VALLEY	Å	·· 0	-0	0	0	0
514 ILEINOIS CENIKAL 515 PRAIKIE STATE	. 2	4	6	3	2	2
516 WAUFONSEL	ō	2	2		· 2	
517 LAKE LAND	7 '		10	· · 10	9	6
518 CARL SANDBURG	2 ·	2	. 4	<b>9</b> '	f f a t	Ğ
519 HIGHLAND	• •	. •	8		· A ·	e
5.10 KANKAKEE	<b>, 11</b>	4	13 /	<b>V</b> .		ġ
521 REND LAKE	. •	, <del>0</del>		· Å		. <b>O</b>
522 BELLEVILLE	1	2	6	The second se	3	9
523 KISHWAUKEE		•	17 /	• •	•	, 0
524 MORAINE VALLEY	· · · · · · · · · · · · · · · · · · ·	3	<b>`</b> 7	0	2	2
525 JOLIET	~	4	10	•	1	1
526 LINCOLN LAND 527 NORTON	2.	- 2	4 *	0	θ,	0
528 MCHENRY	Š	5	• 0	, 0	- 0	0
5.9 THEINUIS EASTERN	ě	0	<b>A N</b>	9	- 0	ö ·
52901 LINULAN TRALL	0	· · · · · · · · · · · · · · · · · · ·	0 ·	9	·	õ
52902 DENEY LENERAL	. 0	Ø :	9	• •		θ.
52903 WABASH VALLEY	⁷ O	6	U A	Å	ē	
52994 COLLEGE LONT E	9	1	7	ő	Ô	0
530 JUHN A, LOGAN		i		۰ <del>۵</del>	°. 0	, 0
531 SHAWNEE	<b>3</b> 11		17	12	9	21
532 LANE COUNTY 533 SOUTHEASTERN	<b>`</b> 2	2	. 4	-2		2
534 SPUON RIVER	Ĵ	0	3	• *1	A	A
535 OANTON A	2 .	. 2	4	9	A A	0
536 LEWIS AND CLARN .	• •	. 0	0	بقر ،	v 1	ž
532 RECHLAND	4	3	, 7	€1	• 0	ē
5.59 KINER WIND	0.	2	2 • • • • • •	'70	. 49 .	128
SHRIOTAL	255		440	Å	0	0
664 Step F 'T POUT'	2	0 1884		. 79	49	120
Š. S.	257	• 11/1		• • •		
EDIC				1	•	•
				YJ .	<b>`</b>	× .
Full Text Provided by ERIC	•		- U			

1

1003 1977-78 Faculty 400 himini strat

3

1. . .

\$

### FACULTY ORGANIZATIONS IN ILLINOIS PUBLIC COMMUNITY COLLEGES

Table 24 on the next page shows the faculty organizations that exist at each of the public community colleges of Illinois and the faculty organization or committee that is the recognized negotiating body for the faculty by the local board of trustees. The faculty organization recognized as the negotiating body for the faculty at most community solleges is the American Federation of Teachers (AFT). The board of trustees of fifteen community colleges do not recognize any faculty organization or committee as the official negotiating body for the faculty.

A summary of the involvement of each organization in the community college of Illinois is shown in Table 23 below. Three districts reported no faculty organization at their colleges, while fifteen community colleges did not vecognize any faculty organization or committee as the official negotiating body for the faculty.

#### TABLE 23

#### SUMMARY OF INVOLVEMENT OF FACULTY ORGANIZATION IN THE COMMUNITY COLLEGE OF ILLINOIS

	Number of Community College Each Faculty Organization	Districts in Which		
Organization		Is Recognized Negotiating Body		
American Association of University Professors (AAUP) Illinois Education Association (IEA) American Federation of Teachers	12	. 1		
(AFT) Local Faculty Association	18	9		
Faculty Senate	12 / 12	4.		
Special Faculty Committee	· L. 7 · .	. 3		
College Council	. 10	1		
None		15 '		

#### TABLE 24

## FACULTY ORGANIZATIONS IN ILLINOIS PUBLIC COMMUNITY COLLEGES DURING 1977-78

Dist.	Community		
No.	College	Exists at College	Recognized Negotiating Body
		(See Codes Belo	
501	Kaskaskia	2	8
502	DuPage	1,2,3,4,5,6	. 8
503	Black Hawk	3,5,7	•7
504	Triton	a.3,4,7	<u> </u>
505	Parkland	4,5,6	6
506	Sauk Valley .	2	2
507	Danville	2,5,6,7	8
508	Chicago City	. 3	۲ 3
509	Elgin	2	8
510	Thornton /	3	8 **
511	Rock Valley	5,6	8
512	William R. Harper	3,5	
513	Illinois Valley	3 .	3
514	Illinois Central	5	5
515	Prairie State	1.3	3
516	Waubonsee	3	3
517	Lake Land	2,3	2
518	Carl Sandburg	2	2
519	Highland	3.5	3
520	Kankakee	1.6	8
521	Nend Lake	3.6.7	6
522	Beileville		
523	Kishwaukee	5	5
524	Moraine Valley	3	<b>3</b>
525	Joliet		3
526	Lincoln Land •	1.2.3.7	8
527	Morton	3	
528	McHenry	2	2
529	Illinois Eastern	<u>,</u> 7, <u>,</u>	8
5 <b>30</b>	John A. Logan	2,7	2
<u>5</u> 31	Shawnee	8	, <u>8</u>
532	Lake County	1,3,7	3
533	Southeastern	1,2,4	<u> </u>
534	Spoon River	2,5,6	. 6 .
534 535	Oakton	2,5,6	<u> </u>
536	Lewis and Clark	8	8
537	Richland	7	8
539	John Wood	8	· <u>8</u> ·
601	SeC, E. St. Louis	1,5,7	8

1 = Local AAUP Affiliated Faculty Association

2 = Local-IEA Affiliated Faculty Association

3 = Local AFT Affiliated Faculty Association

4 = Local "Non-Affiliated" Faculty Association

5 = Faculty Senate

6 = Special Faculty Committee

7 = College Council which includes administrators and faculty

8 = None

 $9_{i}$  = Other

1

Page 27

## SICK LEAVE POLICIES AT ILLINOIS PUBLIC COMMUNITY COLLEGES

Table 25 on the following page presents the policies dealing with sick leave at the public community colleges in Illinois that is of concern to the State Universities Retirement System. It shows the number of sick days which would be accumulated after ten, twenty, and forty years of employment at each community college. The number of sick days range from a low of 90 to a high of 200 after ten years, from 100 to 300 after twenty years, and from 100 to 600 after forty years of employemnt. Sick leave is either measured in calendar or work days. Only one community college district measures sick leave by calendar days and six college districts pay for a portion of unused sick leave. The percent of unused sick leave which is subject to cash reimbursement at retirement at the four community college districts that paid for unused sick leave and reported the percentage for which they paid ranges from a low of 12% to a high of 40%. The payment for unused sick leave is made either in a lump sum at retirement or spread over a period of several months. It should be noted that the majority of colleges' sick leave policies remained constant from those reported during 1976-77. Only those colleges having changes from the previous year submitted new sick leave policies.

Page 28.

TVDITE TO	TABLE	25
-----------	-------	----

SICK LEAVE POLICIES AT ILLINOIS PUBLIC COMMUNITY COLLEGES - 1977-78

ist. Community o. <u>College</u>		# of Sick Days' After 20 Years		How is Sick Leave Hessured (Calendar or Work Days)	Does Faculty Hember Receive Pey_For Unusued Portion of Sick Leave	If Yes, Indicate % Un- used Sick Leave After 10 Years	If Yes, Indicate % Un- used Sick Lasve Affer 20 Yesrs	If Yes, Indicate % Un- used Sick Leeve After 40 Years
01 Kaskaskta		150	150	Work Days /	Yee*	•		
02 DuPaga	200	240 -	240	Work Days	No			
03 Black Hawk	(120)	(240)	(480)	(Hork Days)	(No) ~			
Black Hawk Q.C.	120	240	480	Work Days	Ne	-		
Black Hawk East		240	480	Work Days	No			
H Triton		170	170	Work Days	Yes	127	127	127
5 Parkland	100	200	400	Work Days	No			
06 Sauk Valley 07: Danville	- 100	200		Verk Daya	<u></u>			
07: Danville 08 (Chicago City	<u>- 100 - (120)</u>	120	120	Work Days	<u>No</u>	**		
Kennedy-King	100		(480)	(Work Dave)	(Yee)	***		**
Loop	100	200	400	<u>Work Days</u>	<u> </u>	**	**	,
Halcolm X	100 *	200	400	Work Days	<u> </u>	**	**	**
Trumen	100	200	400	Work Days	Yea		**	**
Olive-Hervey-	100 /	200	400	Nork Days	Yet	**	**	**
Soutiment	100	200	400	Work Deve	Yaa	**	**	** 2
Wilbur Wright	. 100	200 a	400	Work Dava	Yes	** .	**	👬 ज
Skills Center	120	240	480	Calendar Days	Yes	**	**	** **
City Wide Coll,	· 100	200	400	Work Days	Yes	**	**	** . 5
9 Elgin	100	200	100	Calandar Daya	No			
0 Thornton	<u> </u>	204	204	Work Days	No			
1 Rock Velley	<u>150</u>	300	600	Hork Days -	<u>No</u>	· · · · ·		
2 William R. Harpe			180	2 Nork Days	No			
3 Illingie Valley	105	205	, 405	Hork Days	No			· · · · · · · · · · · · · · · · · · ·
4Illinois Central 15Prairie Stete	150	<u>-3 165</u> 	165	Hork Days	No.		<b></b>	
15 Prairie Stete . 16 Waubonsee	.125	125	125	Work Days	· No	257	25%	257
17 Lake Land			130	Work Days	<u>Yes</u> No	<u></u>	424	X3X
18 Carl Sandburg		· <u>130</u> 135	135	Work Days	No No			
9 Highland	100	- 200	400	Hork Days	No			
20 Kenkeksa	116	120	120	Work Days	No			-
21 Rend Lake	120	150	150	Werk Days	No	·*,		
22 Belleville	• 130	260	. 520	Wirk Days	Yes	1 4 %	***	***
23 Kiehweukee		180	180	. Jork Days	No *			
24- Moraine Vallay		<u>180 ·</u>	180	Work Deys	No	· · · · · ·		<u> </u>
25 Joliet		195	195	Work Days	No•			
26 1.1ncoln 1.end 27 Morton	105	185	105	Work Days	No \			
		100	100	Work Days	<u> </u>		· · · · · · · · · · · · · · · · · · ·	
18 Hellenry 29 • Illinois Esstern	(125)		(140)	Work Days (Work Days)	No (No)			
Lincoln Trell	125	(180)	180	Work Days	(Ng) Ng			· ·
Olney Central	125	180	180	Work Days	No.	·····		· · · · · · · · · · · · · · · · · · ·
Wabash Velley	125	180	180	Work Days	No.			,
Coll. w/out Wel						·····		···
30 John A. Logen	100	100	100	Hork Days	No			
11 Shawnee	120	360	480	Work Days	Ng r		· ·	
2 Lake County		140	140	Work Dave	No.			
33 Southeestern	150	300	<u>a/a</u>	Hork Days	Yes	40%	207	n/s
34 Spoon River	135'	135	135	Work Days	<u>        No                            </u>	• /		
35 Oakton	150	210	210	Work Days	No			
16 Lewis and Clark	100	100	100	Hork Days	<u>No</u>	<u> </u>		
		200	300	Nork Days	• No			۵
39 John Wood		210 ,	490	Work Days	<u>No</u>			·
01 SCC. East St. Lo	nuta 100	200	400	Work Days				
V. UNIC, BEEL DE, 14	100	<u></u>		I HOLK DEAR	No			

٠

*Payment is made for sick days over 150. Juling state of 45% to 50% from sge 55 and over.

E) Full Tex

9 1 J

## DISABILITY COVERAGE AND RETIREMENT POLICIES AT ILLINOIS PUBLIC COMMUNITY COLLEGES

Table 26 on the opposite page shows the disability coverage and retirement policies at each of the public community colleges in Illinois which are in addition to the disability coverage provided by the State Universities Retirement System. Of the thirty-nine community college districts, nineteen provide disability insurance coverage to their employees while twenty colleges do not. Four college districts give separation pay, retirement pay, vacation pay or other compensation in addition to the normal contract salary when a faculty member retires from the college. The majority of the college districts (35) do not give any compensation in addition to the normal contract salary... For those districts that give compensation, most pay it in a lump sum at retirement. In only one district was the amount paid over a period of time. It should be noted that the fajority of colleges' disability coverage and retirement policies remained unchanged from those reported in 1976-77. Only those colleges having changes from the previous year submitted new disability coverage and retirement policies.

• *

2 Page*31 4

#### TABLE 26

DISABILITY COVERAGE AND RETIREMENT POLICIES AT ILLINOIS PUBLIC COMMUNITY COLLEGES - 1977-78

		Does, Faculty Member	· ×
1	.•	Receive Separation,	
·	Does College	Retirement, Vacation	If Yes, How
Dist. Community	Provide Disability	Pay, or Any Compensation_	is Payment
No. College	Insurance Coverage	Other Than Salary	Made?
501 Kaskaskia	• No	No.	
5020 DuPage	Yes ·	No	
503 Black Hawk	("ĭes)	(Yes)	(Lump Sum)
Black Hawk Q.C.	ี้ ใช่ร	Yes	- Lusso Sum
Black Bavk East	Yes	Yes	Lung Sta
504 Triton	Yes	No	*
5050 Parkland	Yes	- Ho	
506 Sauk Valley	No	No	
507 Denville	Yes	Yes	· Lund Sum
508 Chicago City	No	No	<u> </u>
Kennedy-King	No	, Yes	Luzzo Sum
Loop	No	Yes	Lumo Sum
Malcolm X	No	Tes	Lump Sum
Harry S. Trunen	No No	No	
Olive Barvey	· No	Yes	Lump- Sum
R. J. Dalay	No	A Yes	- Lumn Sun
Wilbur Wright	No.	. Yes	Lump Sum
Skills Center-	Yes	Tes	Lump Sum
City-Wide Inst.	No	Tes	Lump Sum
	Tes	No	
	Yes	No No	
510 Thornton 511 Rock Valley	. No	<u>No</u>	
	Tes	No	
	No		
513 Illinois Valley	Yes	No No	
514 Illinois Central	Yes	No No	
515 Prairie State	Yes ·	No No	
516 Wanbonsee -	No	No No	/
5170 Lake Land			< <u> </u>
518Q Carl Sandburg	• No	e No No	
519 Highland	NO Yes	No -	
520 Kankakee	No	No	
521 Rend Lake			
522 Selleville	Yes	No	
523 Kishweukee	· No		
524 Moraine Valley	Yes	No	
525 Joliet	No		period of time
5260 Lincoln Land	<u>No</u>	<u>No</u>	
527 Morton	No	- No	
528 McHenry	<u>No</u>		
5290 IL. Eastern	<u>) (No)</u>		
Q Lincoln Trail	No		
Q Olney Central	No	Sel RNo	•
Q Webash Valley	No	NAC. WAR	
Coll. Cont. Ed.	+		
530 John A. Logan		No	
531 Shawnee	Yes	No	
532 - Lake County	No	No	
533 Southeastern	No	NO	
534 Spoon River	No	No	
535 Oakton	Yes	<u>No</u>	<u>·                                    </u>
536 Levis & Clark	Yes	No	
537Q Richland	Yes	No	•
539 John Hood	Yes	<u> </u>	<u> </u>
601 SCC. E. St. Louis	No	Yes Lump sum or	annuity,

ICCB 1977-78 Faculty and Administrative Salary Survey.

Page . 32

SALARIES PAID TO TOP ADMINISTRATORS IN ILLINOIS PUBLIC COMMUNITY COLLEGES DURING 1977-78

Table 28 shows the full twelve month salaries paid to the top administrators in each of the public community colleges in Illinois during 1977-78. The chief executive officer of the district is either a chancellom or a president and has overall administrative responsibilities for the college district. The chief campus administrator reports directly to the chief executive officer of the district and has overall administrative responsibility for the college campus. Examples of chief endous administrators are the presidents at multi-campus institutions or executive vice-president for internal affairs at single campus colleges. Due to the various administrative organizations which exist at the colleges, often a particular position does not exist. Care must be taken, to analyze the entire administrative structure before making comparisons between similar positions at two different colleges. In addition to the title and salary, the administrative fixed of each position was obtained which the provide additional data about the position.

A summary of the salaries paid to top administrators in Illinois public community colleges during 1977-78 appears in Table 27 below.

### TABLE 27

SUMMARY OF SALARIES PAID TO TOP ADMINISTRATORS IN ILLINOIS PUBLIC COMMUNITY COLLEGES DURING 1977-78

ADMINISTRATIVE POSITION	RANGE	STATE MEDIAN
Chief Executive of the District	\$28,500 to \$55,000	\$38,500
Chief Campus Administrator	\$21,050 20 \$45,000	\$33,850
Chief Finance Officer	\$15,000 to \$38,000	\$26,605
Chief Academic Officer	\$14,625 to \$38,550	\$28,875
Cheif Bacc/Univ. Parallel Officer	\$20,000 to \$34,500	\$25,040
hief Occ/Career Educ, Officer	\$17,300 to \$38,100	\$25,500
Chief Student Services Officer	\$14,875 to \$34,100	\$24,700
Chief Pub/Comm. Service Officer	\$10,700 to \$33,100	\$23,000
Director of Data Processing	\$ 8,000 to \$30,858	\$\$22,100
Director of Research & Planning	\$15,000 to \$33,138	\$23,648

41-

# TABLE 28 PISCAL YEAR (TE MONTH) SALARIES PAID TO TOP ADMINISTRATORS IN ILLINOIS PUBLIC COMMUNITY COLLECES DURING 1977-78

19

, ×

• • • •

• ;

•

• *f* 

Ľ

_ **}** *

8.1

**4**2

•		EXECUTIVE	OFFICER		CAMPUS AD	HINISTRATOR	ſ	FINANCE	OFFICER	e I	ACADEMIC	OFFICER		BACCALAUREA PARALLE	TE/UNI VERS 1 TY L'OPF1CER	
Diet. No.	• Community • College	Selery	Yeára Experience	Laval	Selery	Erdirlance	Leve 1	_ Selary	Yeara Experience	Ļove 1	Selery	Yeara Experience	Level	Selery	Years Experience	Leve
501	Kuakaakia '	\$ 35,000	2.	1	, 7			\$ 24,960	16 ·	2,	\$ 27,245	18	2	s		1
502	Di Pege	45,000	n i	1	• · · · · · · · · · · · · · · · · · · ·	1		32,815	3	2	37.722 7	2	2 -	<u> </u>	<u> </u>	+
503	Block Hawk	(39,000)		$\frac{1}{10}$		·		(34,075)	(9) 7.	(2)				· · · · · · · · · · · · · · · · · · ·	ł	+
<b>.</b>	Black Hawk Q		1		32,520	1	2 4		<b>1</b>	1				27,700	<u>h</u>	+ -
~ ·	Black Heve Fast		1	1	26,950	4	2				22,775	5.	13	,	<u> </u>	╀╼
504	Triton	40,000	3	1				38.0	43	2	37,000	1 1 .	2	34,500	8	1
505	Parkland	41,500 6	10	1 i				30.377	2	2	35.114	10	2	<u> </u>	<u>†</u>	╈
506	Sok Valley	35,000	6	1 i		• •		31.200	12	2				26.000	5	1,
507	Denville	33,000	6	l i		<b>-</b>		22,000	1	2	27,000	4	12			1
508 .	Chicago City	55,000 -		1.1	45,000	5	2	29,111	11 .	3	38,550	10	3			+
	Kennedy-King				36,700	5		24,970	7		27,550	4		26,000	1 1	1-
••	Loop	•	•		36,300	13	2	24,516	12	3	27,030	4	3			1
"	Halcolm X	•			32,000	1.	2	25,160	5	3	26,470	1	3		1	1
	Trymen `				35,350		2 -	25,105	7	3	31,930	10	3		· · · · · · · · · · · · · · · · · · ·	1.
	Olive-Hervey Richard J. Daley		m R		34,850	2	2	21.050	3		26,130	7				1
•					36,700	l 1 [.]	2	20.050	4 ~		28,175	4	. 3 -	25.040	1 3	3
	Wilbur Wright		L		F 37.900	· 12	2	20.000 -	3	3	32,000	2.	3	25,000	10	T4
*	Skille Center		· · ·	<u> </u>	34.850	<u> </u>	1	20,400	• 5	1						1
<u> </u>	City Wide Coll,		· ·		33.810	2	1	19:000		3	27,500	2	3	•		T
109	Elgin	37.500	<u> </u>		$\sim$			31.244	1.	2	28,800	0	2			
10 /	Thornton	38,400	4	2			2.7	32.552	4.	2.	33,900	10	2-			
11	Rock Valley	40,000	<u> </u>					26.992	4	1	28.875	1	<b>₽</b> 2	24.548	1	Ĩ
12	William R. Herper	45,708	12'		<del></del>			40,406	10 (*	2	37,005	10	2			
12 .	Illinois Velley	42.000	1					31.730	4	2	31.200	3	2		-7	
14	Illipois Centrel	40,000	-2					1 300	<u>' 5</u>	2	27.015	1	2	29.395		1 2
15	Prairie State	41,000	3 -				1	33.000	3.		37.000	6 .		22.200	2	2
16	Wauboases \	41,000		<b></b>	41.000		<u> </u>	33,100	10	2	34.950	<b>0</b>	2	31,100	<u> </u>	12
<u>[17</u>	Lake Land	36,900		1,	25.550	. 6 -	_`2	23,000		2'	<u> </u>			24,750	2	12
515	Car W Sandburg	34,500					```		7.	2	30.000	1.	2	`	L	1
519	Highland	28,500	1	1			s	22,500	5	2	24.500	1	2		I	4
	Renklikee Rend Lake	39,900			· - •			29.000		· .	28.000	1	2			
521 522	Balleville	• 34,000	2.	. 1	····· ·		·	24.000	· · ·	3	24.000	1,	2	· · · · · · · · · · · · · · · · · · ·	<u> </u>	
523	Kishwaukaa	38.750		1				34.100		2	. 34,100		2	23.300	10	13
524	Noteine Velley	26,000	19	-i-			2	21.100		- 2	29.211 30,870		1-1	24,610	5.	11
525	Joliat	<u>36,500</u> 42,000	- 4		33,0355	<u>    4                                </u>	-F	25,875		2	30,870	• 5	3	28,000	-	┨┱
526	Lincoln Land . "	40,500	10	- <u>+</u> -	- ,	<u> </u>	7	30,418	*		31,500		2	23,240	<b>↓</b>	+
527	· Nortana	39,200	<b>10</b>	++				31,500 · 30,800	10	2	30,900		21	20,000	F	13
28	Hollenry	35,000		-+	-	l		30,000	<b>.</b>	- <b>*</b> -	30,500		- <del>(</del> )	20,000	<u></u>	_
529	Illigois Eastern	39,243	10	- <u>i</u>				17,550	<u> </u>		25,500	1.10	1			4_
	Lincoln Trail				29,000	. 9	2	11/20 -		<b>-</b>	20,000	1.			<b>├</b> →	
· · · ·	Oluey Centrel	· · · ·			26,000		3-	· · · ·			20,000 7				╏╷┻╌┊╴┍╴	+
	Wabash Valley	·			25.000	. 2	2 •		-	- <b>•</b>	20,500		- 7		ł	+
· · · · ·	Call' w/out Welle		· •		23,500		2				· 14,625	- 2	3		·	+
130	John A. Logan	30,000	3	4 1	1	***		27428			28,600			22.640	3	·
131	Shawnee	34, 596	10	· · · ·		, ~~~~		24 . 61		1	25, 316		12		· · · · ·	
32	"Lake County,	- 48,000	9,	1	*			23,340	67		33,216	·	-1-		<u> </u>	- f
33.	Southeestern	34,700	4	1	,	-		24,700		2.			. <u> </u>	24,700	4 4	2
34	Spgon River	34,500	0.	1	•	,-		11,642	9	2	31,642	.7 .	2			+-
535	Oekton	38,500		1				31,620	6	<2	35,010		2	· • •		t-
5 36	Levia and Clark	37.000	1-1	1	<u> </u>		, ,	27.516	1.	. 2	30,468		2		· · .	1
537	Richland	38,990	5.	1				26,605 .	2 1	3	28.170	2. 1			1 .	1-
2	John Wood	33.000 -		-14			-* *	15,000		2	26.900 +			• •	<u>t</u> → ´−−−−−	1-
	SUBTOTALS						*									·†
601 🕚	SCC, Esst St, Louis	35,500	1	_1				22.980		2	126.000	* 1.	2.			1
	STATE AVERAGE	\$38,305 \$38,500			\$32,918			\$27,129			\$29,197	,		\$26.262	, , , )	Γ
1	STATE MEDIANS . *	\$38,500			\$33;850	, _, _, _, _, _, _, _, _, _, _, _, _, _,		\$26,605	2 n		\$28,875	,			,	

1977-78 Family and Administratave Salary S

1

**4**3 ′

#### TABLE 28 (CONTINUED)

÷1

۵.

.

» .

٩.

VISCAL YEAR (12 MONTH) SALARIES PAID TO TOP ADMINISTRATORS IN ILLINOIS PUBLIC COMMINITY COLLEGES DURING 1977-78


										́. і				4	•		
•	$\mathcal{S}$	OCCUPATION	AL/CAREER.	~		SERVICES	'n	PUBLIC 60 SERVICE 0				R OF DATA ESSING			DR OF RESEARCH D PLANNING	ı ⁻	
Dist. No.	Community College	Selery	Years Experience	Ląvbl	Selery	Years Experience	Level	Selery	Years Experience	Level	Salary	Years Experience	Level	's Seldry	Tears Experience	Level .	,
501	r Kaskaskia	\$ 21,329	<b>1</b> •••	.2	\$ 24,100	· 11	2	\$ 20,950		3	`\$21,250	h	3	\$ 19,845	2 .		
502	Di Page	31,673	2	3	31,673	6	3	30,978	2	3	27,845	1 3	13	31,673	10	ti T	*
503	Black Havk					<u> </u>								· · · · · · · · · · · · · · · · · · ·	¥.		
	Bleck Hewk Q	25,825		3				27,950		3	23,191		3				
	Black Havk Fast	i			19,925	4	3										
504	Triton	28.070				6	2		×		31,500	<u>↓ }</u>	3	21,600 23,100	<u>'                                    </u>		
- <u>905</u> 506	Perkland Sauk Velley	25,500	10	3	30,377 24,800	6	1 4	20,840			20,700	┼─╬──	12	63.100	+	╉┻┫	•
507	Danville *	*2,204	<u>↓</u> •		26,500	- 12	1 2	22,000			_6¥./¥¥			26,500	· ·	<b>1</b> , <b>1</b>	
<u>507</u> 508	Chicago City	38,100	7	3	27,500	4	5	28,441	10	3	26,850	3	3	32,350	1 11		
<u>.</u>	Kennedy-King	20,000	0		24,000	1		17,000									
	Loop	25,250	3 ``	4	26,740	7	3								· · ·		
	Malcolm X	20,000		<u>    4                                </u>	18,625	2	1	16,100	0	3	<u></u>	<b>I</b>		18,260	<u> </u>	┟╦╌┨	
	Trumen Olive-Hervey	28,400	9	3	25,375	2	3		· · · · · ·		<u> </u>	·		15,000	+	ᡰ᠊ᠧ᠇	•
	Richard J. Daley og	70,000	<u> </u>		23,665		1	<b>├</b> ── └──						20.240	1 1		
	Wilbur Wright	1 25.000	10	4	17,500				<u>                                      </u>						<u>                                      </u>		
	Skille Center	20,830	4.	1											1		
	City Wide Coll.	30.250	2	2	20,000	» <b>1</b>		30,700	2	2					ľ		
509	<u>Rigin</u>		· · · ·		31.350	10	12	24,408		3	24,265		3/	25,000	0	111	
510	Thornton	27.770	0	3	31,452	<u> </u>	2	26.970	<u> </u>	1	23,808			25,200	12 -		
<u>511</u> 512	Nock Valley William R. Marper *	27.015	<del>}, %</del>		22:360			29.742 21.278		3	21,092			,28,052		┼╬╌┦	
513	Illipois Velley	25.700			25,500	1	2	, <b>6116/9</b> ,			23,700		2	100,014	<u>† *</u>	┢┹╌┨	
514	Illinois Centrel	26.327	10	2	26.865	5 -	2	ę.			20:100		3		1.		
515	Prairie State	28,200	. 10	2	30,000	3	1	26.000	<u> </u>	2	22.000	ī	2 '				
<u>516</u>	Waubosee	31,100	L L L	. 3	33,100	<u> </u>	2	33.100		2.	24.275		.2		ļ		
<u>517</u> 518	Lake Land	25.300		2	25.600		2	23.000	-1	- 2	22.100	10	1	┝────┾	· - '		
519	Carl Sandburg Highland	29.349	<u> </u>	3	21.532	· '12' · ·	-3	21.757	40	3	18.990 15.750			<b>├───</b> ─	<u>↓</u>	+	
520	Kankakee	<u> </u>			21,000		2	26.215		2	· ·			23,178	1	5	
521	Rend Lake	21.00	<b>A</b> *	3	22.500	73	2	26,600		. 2	_						
522	Bellaville	33,300	9 '	1	<b>14</b> ,100 %	3 ' 3	2	32.036	1	3	22,500	8	• 4		· · · ·	$\square$ ,	
523	Kishveukes	24,610	5 4	3.	21,250 4	E A	3	24.150	4	-3	19.425	1 1	2				
- <u>524</u> 525	Moreine Velley Joliet	23,400	4	<u> </u>	27.540	· · ·	1 م	19.690	10 1	2	24.185			25.584	10 _		
526	Lincoln Land	31,512			27.540 -	1 1 1 1 1 1 1 1 1 1 1 1 1 1 1 1 1 1 1	2	23.603	┼─┼┼		27.849			33,138		<b>↓</b>	
527	Norton	17:300		1	27,600		2	20,000	┟─┼─┤		21.900	+ <del></del>			<u>↓</u>		
528	Helleary				23,100: 12	4	• 3	. 24.700		3	23,500	2	3	26,000 22,000	<b>6</b> .	2	Ň
<u>529</u>	Illinois Esgtera		4			τ.	•		L `					22,000	10 -		
	Lincoln Treil				21,300	· 9		17,000		- 3					· · ·		
	<u>Oluey Central</u>				21,000		19	10,700	╞╴┋╴╏	- 3					<del>  , –</del>	<b>↓</b>	,
•	Coll w/out Wells	t	<u> </u>		14,875	-2		10,700			·•	tł		<u> </u>		┣──┫	
530 -	John A, Logan	24,779	1 1		22.415			22,640 1	5					19,800	• 5	<b>├</b> ──┤,	
531	Shavnes	24,681		2	24,681 ₃₄ 32,368	. 7 3	2	22,050		2							
-532	Lake County .	26,800		3	32,568	- 5	2	18,780	1.60	-4	24,700		3	31,632	<u> </u>	2	
533	Southeestern	24,700	947	2	24,700			17,000	<u>, , , , ,</u>		20.940	$\left  \cdot, \cdot \right $	- <u>-</u>		ł	<b>↓</b> {	
<u>234</u> 535	Spoon River Oakton	26,060	10	3.	32,420		2	35,152	┝╶╁╴┤	-2	20,940			· · · ·		+	
536	Levis and Clark	24,000	6	3	23,616		· • • • •	19,392	<b>⊳ ;</b>	-51	21,132	<del>├─┋─</del> ┟	- 5 1	25,200	2		
537	Richland	22,365	2 1		40	5	2	24,705	5	2.		<u>†</u>		23,470	<del>.</del> .	3	
539	John Wood	17,900	1 3	1.1	24,500		2	12,800	<u> </u>		8,000		5				
	SUBTOTALS	ļ	· · · ·		· · · ·	· · · ·		• •		$- \square$							
601	SCC. EAUL St. Louis STATE MEAN SALARY	\$25,929	<u> </u>	<u> </u>	23,705 -\$25,339	<b>↓</b>	2	20,933	┝──⁴─┤		<u>19,333</u> \$22,434	┟╵┼		69/ 8/7		<b>↓</b>	
	STATE HEDIAN SALARY	\$25,500			24,700	L		\$29,000	L I		1.1.1.1	<b>└</b> ─── <u>↓</u>		\$24,567 \$23,548	L	L	
0		,,,,,,	,		K	<b>b</b> ·		+,400		1	+ (,	•		····		<i>u</i> *	

44

0: 45

لستجهس

1003 1977-78 Family and Administra



PART-TIME FACULTY SALARY RATES USED BY ILLINOIS PUBLIC COMMUNITY COLLEGES

	• .	
Dist.	Community	
No.	College	
501	Kaakaakia	\$8.00 to \$20.50 Per Lecture Hour and \$6.00 to \$15.37 Per Lab Contect Hour
502	DuPega	\$12,50/Hour First 3 Quarters of Teaching; \$13,00/Hour (4th, 5th and 6th Quarters of Teaching); \$13.50/Hour After 6 Muerters of Teaching
<u>103</u>	Mack Bank	9/a \$215-Instructors; \$230-Assistant Professor; \$240-Associate Professor; \$250-Professor
	Black Hawk Q.C.	
	Black Hauk Rest	\$215 - \$250/Credit Hour
i04	Triton Perkland	\$312 Per Contect Hour; \$936 Per Three-Credit Course
105 106	Seuk Velley	\$200 \$215 \$250 Not Credit Hour
07	Denville	\$225 Per Equated Sem. Cr. Hr. (Becceleureste & Occupational) & \$144 Per Equated Sem. Cr. Hr. For General Studies & Community Ed.
80	Chicago City	
	Kennedy-King .	\$600 to \$1000 Per 3 Hour Course (
	Loop	\$600 to \$1000 Per 3 Hour Course
_	Melcolm X	\$600 to \$1000 Per 3 Hour Course
	Trussen	\$600 to \$1000 Per 3 Hour Course
	Olive-Hervey	\$600 to \$1000 Per 3 Hour Course
	Southwelt	\$600 to \$1000 Per 3 Hour Course
	Wilbur, Wright	\$600 to \$1000 Per 3 Hour Cauree '5
	Skills Center City Wide Coll	\$600 to \$1000 Per 2017 Course
609 ·	Elgin	315 94 Par Contact Hour
510	Thornton	\$240/Credix Hour for 1st 8 Semestar; Than \$250/Credit Hour; Overloads Average \$1260/3 Credit Hour Course
<u> 11</u>	Rock Valley	\$150 - \$267/Contact Hour (Excluding ACE)
12	William R. Harper	\$650 - \$950/3 Hour Credit Course Per Semester
12	Illie Valley	\$300 Per Zauated Semester Hour
14	Illinois Central	\$180 - \$220
515	Prairie State	0-9 Years - \$230/Equalized Semester Hour: 10-15 Years - \$240/Equalized Semester Hour
516	Vaubonsse	\$10 Contact Hour - After 4 Semesters Increases to \$111/Hour - After 8 Semesters Increases to \$12/Hour
<u>517</u>	Lake Land	\$150/Equated Quarter Hour \$120/Quarter Hour: \$135/Quarter Hour After 3 Quarter Exper.: \$150/Quarter Hour After 6 Quarters Exper.
<u>518</u> 519	Highland	S161- S225/Contact Hour
520	' Kenkekee	\$220/Semester Hour
521	Rand Lake	S11 00/Contact Hour
522	Belleville	Lass Than Masters \$1,60 to \$10.00; Hasters + 0-29 - \$12,00; Hasters + 30 - \$13.00; Harned Doctorsts + \$14,00
523	Kishwaukee	\$12/Contact Hour
524	Morainé Valley	\$225 to \$300/Credit Hour
525	Joliet	\$215/Someater Rour
526	Lincoln Land	\$12/Contact Hour for General Studies: \$15/Contact Hour for all Other
27	Horton	\$15,00/Hour \$11,50/Contect Hour for Lecture: \$9,50/Contect Hour for Lab - Both Plus Potential Bonus
528 529	McHenry Tilinofs Eastern	n/a
2.9	Lincola Treil	\$97,50 to \$130/Contact Hour
	Ghart Cantrol /	\$97.50 to \$130/Contact likur
	Webeek Velley	\$97, 50 to \$130/Querter Hour
	Coll, w/out Wells	tor to the transfer Hour
\$30 ,	John A, Logen	,024 x Placement on Extra Credit & Summer Selary Schedule or \$250/Equated Hour Depending on Date of Mire
	« Shawnee	\$200/Seesster Hour
132	Lake County	\$250/Credit Hour
533	. Southeestern,	\$250/Semester Hour for Becceleureste & Occupational; #11,00/Hour (Contact) for Community Education >
5 <u>34</u> 535	Spoon River	\$7,50 to \$14,50/Contact Hour \$12,00 - \$15,00 Classroom Hour of Instruction
<u>535</u> 536	Oskton Levie and Clark	\$200 - \$250/Credit Hour
<u>230</u> 537	Rtchlend	\$266, \$283, \$321/Per Equated Hour Depending on Renk
<del>}}/</del>	John Wood	Renze \$180 - \$240 Credit Hour
	SUBTOTALS	
601.		\$150 - \$225/Quarter Hour
	STATE TOTALS	

ERIC

:

48

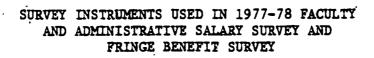
#### FULL-TIME FACULTY OVERLOAD SALARY RATES USED BY THE CONSUMITY COLLECTES OF ILLINDIS .

a *

Diet. No,	Community College	OVERLOAD RATES FOR ACADENIC YEAR	SUPPORT TERM RATES
	Keekaskie	\$8.00 to \$20.50 Per Lecture Hour 6 \$6.00 to \$15.37 Per Lab Contact Hour	\$3.00 Per Credit Hour
	Duffage	\$12.50/Hr. lat 3 Qts. of Teaching; \$13.00/Hr. Next 3 Qts. of Teaching; \$13.50/Hr., o/s	1/4 x Contracted Solery x Percentage of Load Taught
503	Black Heuk	\$250_00 Per Credit Hour	
	Black Hewk Q.C. Black Hewk East	\$250.00 Per Credit Bour	
504	Triton	25 of Contract Far Gradit Hour	Zh of Contract Per Crudit Hour
	Perkland	\$312 Par Contact Bour; \$936 Fer Three-Credit Course	\$337 Per Contract Hour of \$1011 Per Three-Credit Course.
	Souk Velley	\$200, \$213, \$250 Per Credit Rour	\$325, \$350, \$375 Per Gredit Hour
	Denville	\$225 Per Aquated Semeeter Credit Hour	\$225 Per Equated Semester Credit Hour
	Chicego City		•
	Kennedy-King	75% of a Prorate Portion of Base Pay	8/36th of Annual Selery for Teach. Equivelent of 6 Contact Hours
	Loop		8/36th of Annual Selery for Teach. Equivalent of 6 Contact Hours
	Malcolm X	75% of a Prorate Portion of Base Pay	8/36th of Annual Selery for Teach. Equivelent of 6 Contact Hours
	Trumen	73% of a Prorate Portion of Base Pay	8/36th of Annual Salery for Teach. Equivalant of 6 Contact Hours
	Olive-Hervey	15% of a Prorate Portion of Base Pay	8/36th of Annual Salary for Teach. Equivalent of 6 Contact House
	Southwest	75% of a Prorate Portion of Base Pay 75% of a Prorate Portion of Base Pay	8/36th of Annual Salary for Teach. Equivalent 6 Contact Rours Regular Balary Rate for Summer Work
	Wilbur Wright Skille Center	75% of a Prorate Portion of Bage Pay	Reguler Selery Rate for Summer Work
	City Wide Coll.	775% of a Protate Fortion of Base Pay	Regular Salary Rate for Summer Work
509	Bigin	Rither 1/32 of Annual Salary/Credit Hour or 1/40 Far Contact Hour	No Overload - \$15,54 per Contect Hour
	Thornton,	\$956 - \$1412/Credit Houre	4956 - 41412/3 Credit Nours
	Bock Velley	\$199 - \$4757Contect Houre	\$267 - \$635/Contact Hour
	William R. Marper	\$650 - \$950/3 Mour Credit Course Per Samaster	Salary x 6/36 x Bour/15 x 807.
	Illinois Valley	\$300 Per Equated Semester Hour	\$300 Per Equated Semester Nour
	Illinois Central	Teachars do not get extra pay for Overloads	.23 of Contract Salary
515	Prairie State	\$238	\$290
516	Jaubonsee	\$381.83/Semester Hour (1/30 x Mesters Base)	Some so Acodomic Year
217	Lake Land	\$150/Equated Querter Hour	\$150/Equated Querter Hour
	Cerl Sendburg	-\$120/Qt. Hr; \$135/Qt. Hr After 3 Qts. Experience; \$150/Qt. Hr. After 6 Qts. Exper.	120/Qt. Hr.; \$135/Qt. Hr. After 3 Qts. Exper.; \$150/Qt.Hr.After 6 Qtg. Exper
	Highland	5213	\$325
		\$228/Semester Hour of Overload	85% of 1/35 of Annual Selery for Each Credit Hour Taught
	Rend Lake	\$11.00/Contect Hour	None
	Belleville Kiebweukee	\$200/Credit Hour # \$12/Contect Hr, Over 18/Wk, or 1/32 of Contract Salary for fach Sem. Hr. Over 32	1/8 of Yeculty Hombers Summer Contract Salary/Semester Hour
	Kiehusukee" Norsine Velley	12/Contect Mr. Over 18/WK. or 1/32 of Contract Balary for Each Sem. Mr. Over 32	1/30 x Contract Salary x 80%/Semaster Hour \$195 - \$519/Credit Hour
	Joliet	[] 2/2/ [0 300//rest nour	\$280 Per Semeeter Hour
	Lincols Lend	\$15.75 / Contact Nour	\$24,00/Contact Nour
	Horton	\$15.00 7 Hour	1 \$15.00/Hour
	McHenry	\$11.50/Contect Hour for Lecture; \$9.50/Contect Hour for Lab	Provate Share of Pull-Time Cont. Amount of Previous Yr. Besed on 2 x Normel 7
		0/0	N/O LON
	Lincoln Treil	\$130/Querter Hour for Volunteete-Mgg-Volunteers - 1/48 of Cont. to 6 Houre	1/44 of Contract to \$225
	Olmey Centrel	1/48 of Contract Salery	1/48 of Contract Salary/Quarter Mr. or \$225/Quarter Mr. Maximum
	Webeeh Velley	1/30 of Contract Salary	
•	Coll, w/out Welle	n/e	N/0
	John A., Logen	.024 x Placement on Extra Credit & Bunner Belary Schedula	.032 x Placement on Extre Credit 6 Summer Salary Schedule
	Shawnea ·	\$414.46	
	Leke County	\$300.00 \$250.00/Semester Hour	1.028 of Annual Salary for Praceding Yr. up Through 6 Equated Fac. Load Hre.
	Southeestern	1732 of Cont. Sal./Ave. of Cr. Hrs./Contact Hrs. (Transfer) 1/35 of Contr./Cont. Hr.	\$250/Benestor Hour Taugh
	Spoon Biver Oakton	1/32 of Cont. Sal./Ava. of Cr. Hrs./Contact Rrs. (Transfer) 1/35 of Contr./Cont. Hr. \$300.00/Credit Hour	1/32 SE 7 Month Contract Selery/Credit nour
	Lewis and Clark	\$250'.00/Rour	1 \$250/Hr.
	Levis and Clark	\$250,00/Nour \$246, \$283, \$321, \$358/Equated Hour Depending on Rank	\$332, \$384, \$438/Reputed Hour Depending on Rank.
	John Wood	S240, 3203, 3321, 5350/Keuelog nour pepending on Mank	\$200 "
	SUBTOTALS	1 Kenke Slov - Skur	
	SCC, Eset St, Louis	\$175 - \$225/Quarter Hour	\$175 - \$223/Quarter Hour T
	STATE TOTALS		

c.

50



1

51

APPENDIX B

C;

# HIGHLIGHTS OF CHANGES IN THE PROPOSED FACULTY AND ADMINISTRATIVE SURVEY

÷.

As a result of the various suggestions that we have received from community college presidents, Research Advisory Council members and other persons interested in improving the faculty and administrative salary survey, and as a result of review and compromise, the following revisions in the survey instrument for 1977-78 are being applemented.

1. A fiscal year W-2 type salary for faculty members was added to the instrument. In the past, our survey instrument for faculty members showed academic year (9 months) base salary only. This new item will show total 12 month salaries of faculty members including overloads, summer term and compensation for extra assignments. See Item 8 on the salary survey.

2. An item was included to obtain information on part-time faculty salary rates. This item obtains information on both part-time faculty salaries and salaries paid to full-time faculty for teaching overloads. In addition, a conversion to a rate per course credit hour is obtained. See Item 9 on salary survey.

3. Two additional positions were added to the administrative salary survey. These two positions are director of data processing or equivalent and director of research and planning or equivalent. In addition the number of years in the position of administrators is being obtained. See Item 10 on the salary survey.

4. Excluded from this year's survey are the following items which were included in last year's salary survey.

- a. Information about who represents the board of trustees in faculty salary determinations,
- b. The items dealing with fringe benefits in the community colleges which are of concern to the State University Retirement System is being requested only if changes occurred since last year.

5. The survey instrument was prepared on two pages without reductions so that it would be typewriter ready.

PAGE(S) <u>38</u> WAS (WEDE) MESSING (REMOVED) FROM THIS DOCUMENT PRIOR TO ITS BEING SUBMITTED TO THE ERIC DOCUMENT REPRODUCTION SERVICE.

>

"Instructions and Definitions for Completing the 1977-78 Faculty and Administrative Salary Survey" was deleted due to small size of type. DUE DECEMBER 15. 1977

.

Page 29

Illinois Community College Board

· · · · · · · · · · · · · · · · · · ·	ineis Community	- t	•
E FACULTY AND ADMINI	STRATIVE SALARY FOR 1977	SURVEY OF ILLINOIS CO - 78	MMUNITY COLLEGES
•		<u> </u>	
COLLEGE NAME	· · ·	DISTRICT NO.	
		•	
RESPONDENT'S NAME	• 		• • • • • • • • • • • • • • • •
1. Please indicate the number of on faculty employed as of Nov			erm. (Use counts base
Full-Time Teaching Faculty	· Male	· Female 3	Total
Part-Time Teaching Faculty	Mala .	Female	Total
ull-Time Non-Teaching Faculty	Male	_ Female	Total
Part-Time Non-Teaching Faculty	Male	Fenale	Total
<ul> <li>c. Average <u>weekly</u> office hou</li> <li>d. Average <u>weekly</u> academic a</li> <li>3. What is the total number of F</li> </ul>	dvising kours _	 l,teaching faculty for	Fall 1977?
<ul> <li>YE. Does your college have problement of the second seco</li></ul>	a basis for you ir academić year culty tenure? master contract a-year contract th this survey. ir (9 months) AC	ur salary schedule? Ye ? Months W Yes NoLen with the faculty? Ye ? Yes No TUAL CONTRACTED BASE s	s No weeks gth of Probation s No (Please include alaries for full-time
Teaching Faculty 1. §	<u>2.</u> ş	3, \$	3. \$
Non-Teaching Faculty 5. \$	<u> </u>	/. \$	····· 8. 9
<ul> <li>6. What was the percentage increase faculty members that were employed in 1977 longer employed in 1977-78.</li> <li>a. Percent of salary increase</li> </ul>	loyed during 197 for the academic -78, and also en	76-77 and 1977-78 only c year base salaries.	. Include both . Exclude new posi-
•		۲۱ ۵	· · · · · · · · · · · · · · · · · · ·
<ul> <li>7. Indicate data for present (19 a. Master's Degree plus zero b. Master's Degree plus zero c. Master's Degree plus maxin d. <u>Master's Degree plus maxin</u> e. Number of steps in the "M f. Doctorate Degree, lowest</li> <li>** g. Doctorate Degree, highest</li> <li>** Number of steps, if applic</li> </ul>	hours, lowest s hours, with fix mum hours, with mum hours, maxim ester's Degree p salary \$	alary with no experience. \$ five years experience. \$ mum experience, highest blus maximum hours" col	. \$
EKIU	54		<b>K</b>

Page, 40
----------

				,		· 🔽 `	F	
		, 9 , · _ e	· · . · .	-2- */		*	) Page 40	0
			*	•			/ • .	
۰. معرود ۲۰					•	Γ.	1	·-
		· •		• • • •		• • •		•
	· · ·		. 🍾 👟		•		•	·`
2	* • • • <u>-</u>		• .	\$ · ·	••	· · ·		•
•••		- marset	YEAR (JUL	- 1. 1976 t	. June 30.	1977) Mndi	cata the fi	u11
Based (	DE CEE PEE	aleria inc	luding over	lords. summ	er term and	extra ass	ignments (	W-2
	eleries) f	or the foll	owing:	<b>·</b>	·	1 4	-	
				. ·	Median Sal	<u>ary</u>	Mean Salar	ž
a. Fu	11-Time Te	sching Fact	ity j	57 <b>b</b>	1. s		3. \$	•
b. Fu	11-Time No	n-Teaching	Faculty	• 1	3. \$	<del></del> .	J. Y.,	
	. · · · ·		· · · · · · · · · · · · · · · · · · ·	h	lege for ne	<del>r</del> t-time fa	culty and	for
Please	indicate	the salary	rates used ime faculty.	Comlete	the follow	ing items	using aver	age
overlo	ads taught	by full-th	additional	information	if needed.	) )		· ·,
data .o	T TENGES &	DG DE OATGE			•	•	•	•
a. Pa	rt-time is	culty rates						
, , <del>, .</del>	· · ·	Shine Same 1	Lty rate per	COUTSE CTE	dit hour .			
b. AT	erage part	for full	time facult	y during ac	ademic year	·•		
							<u> </u>	. 1
4 1	arara over	ford rate	for full-tim	m faculty p	er course o	redit hour	r during ac	
				•	•			
e. 07	verload rat	e for full-	time facult	y sufficer to	17m:	<u> </u>		,
						redit how	r durine st	TRAT
f. At	rerege over	load rate	for full-tim	DE BECULTY 1	er course.(	TEATC NOG		· · ·
. ' 🚣		· .			<u>ь                                    </u>		,	
		j	,		· •	•	· ·	
the so	ministrat:	TAS TEAST O	f the follow	alary (12 Mo	) # of Y	rs. in Pos	ition .	Leve
	recutive 0	fficer					. · · J	L 2 3 1 2 3
ate C	emmia Ádmí	nistratór .	<u>,                                     </u>	·.	* · · -		· · · · · · · · · · · · · · · · · · ·	L 2 3 L 2 3
	i Off		`\$ <u></u>	<,	· · ·	<u> </u>	. 1 .	1-23
	cademic Of		\$		. t <u></u>			1 2 3
· · · · ·	ec/IInty: P	aratiel Off	icer 👘 \$_	<u> </u>	·			1 4 9
16. * B.							· · · · · · · · · · · · · · · · · · ·	1 2 3
£. 0	ccu/Orreer	Educ Offi	cer`. ?_		• • ° -		· · · · · · · · · · · · · · · · · · ·	123
f. 0	ccu/Career tudent Ser	Educ MOffi vices Offic	et :, <u>.</u>		· · · · · · · · · · · · · · · · · · ·	, , , , , ,	· 1	123 123 123
f. 0 g. 5 h. P	ccu/Career tudent Ser ub. Comm.	Educ MOffi vices Offic Service Off	er <u>\$_</u> Iter <u>\$_</u>		· · · · · · · · · · · · · · · · · · ·	£ )		1 2 3 1 2 3 1 2 3 1 2 3 1 2 3
f. 0 g. 5 h. P 1. D	ccu/Career tudent Ser ub. Comm. ir. of Dat	Educ Offi vices Offic Service Off a Processin	er <u>\$</u> iter \$_ ig \$_	· · · · · · · · · · · · · · · · · · ·	- · · · · · · · · · · · · · · · · · · ·			1 2 3 1 2 3 1 2 3 1 2 3 1 2 3 1 2 3
f. 0 g. 5 h. P 1. D	ccu/Career tudent Ser ub. Comm. ir. of Dat	Educ MOffi vices Offic Service Off	er <u>\$</u> iter \$_ ig \$_					1 2 3 1 2 3 1 2 3 1 2 3 1 2 3 1 2 3
f. 0 g. S h. P i. D j. D	ccu/Career tudent Ser ub. Comm. ir. of Dat ir. of Res	Educ Offi vices Offic Service Off a Processin earch & Pla	er \$ fcer \$ mning \$				and is/are	1 2 3 1 2 3 1 2 3 1 2 3 1 2 3 1 2 3
f. 0 g. 5 h. P i. D j. D	ccu/Career tudent Ser ub. Comm. ir. of Dat ir. of Res	Educ Offi vices Offic Service Off a Frocessin earch & Pla	er \$_ lter \$_ ig \$_ inning \$_	drganizatio	u(s) exist	on campus	and is/are	1 2 3 1 2 3 1 2 3 1 2 3 1 2 3 1 2 3
f. 0 g. 5 h. P i. D j. D	ccu/Career tudent Ser ub. Comm. ir. of Dat ir. of Res	Educ Offi vices Offic Service Off a Frocessin earch & Pla	er \$ fcer \$ mning \$	organizatio	UBCK 49 men	,,	cognized Net	gotia
f. 0 g. 5 h. P i. D j. D	ccu/Career tudent Ser ub. Comm. ir. of Dat ir. of Res	Educ Offi vices Offic Service Off a Frocessin earch & Pla	er \$_ lter \$_ ig \$_ inning \$_	organizatio	Exis	,, <del>-</del>	• • /	gotia
f. C g. S h. P i. D j ^d D Pleas	ccu/Career tudent Ser ub. Comm. ir. of Dat ir. of Res ie indicate mized pego	Educ Offi vices Offic Service Off a Processin earch & Pla which of t stiating bod	er \$ lter \$ mning \$ the faculty ly for the f		Exis	t at Rec	cognized Net	gotia
f. C g. S h. P i. D j ^d D Pleas recog	ccu/Career tudent Ser ub. Comm. ir. of Dat ir. of Res ie indicate mized pego	Educ Offi vices Offic Service Offic a Processin earch & Pla which of t stiating bod	faculty ass	ociation	Exis	t at Rec	cognized Net	gotia
f. 0 g. S h. P i. D j. D Pleas recog	ccu/Carear tudent Ser ub. Comm. ir. of Dat ir. of Res indicate nized pego ocal AAUP ocal NEA	Educion Filiated	faculty ass	ociation	Exis	t at Rec	cognized Net	gotia
f. C g. S h. P i. D j. D Pleas recog	ccu/Career tudent Ser ub. Comm. ir. of Dat ir. of Res ie indicate nized pego ocal AAUP ocal AEP	Educion Files offic Service offic a Frocessin earch & Fla which of t stiating bod affiliated affiliated ffiliated	faculty asso	ociation ociation ociation	Exis	t at Rec	cognized Net	gotia
f. 0 g. S h. P i. D j [.] D Pleas recog a. I b. I c. I d	ccu/Career tudent Ser ub. Comm. ir. of Dat ir. of Res ie indicate mized pego ocal AAUP ocal AEA a ocal AEA a ocal AFT a	Educion Files offic Service Offic a Frocessin earch & Pla which of t stiating bod affiliated affiliated Affiliated	faculty ass	ociation ociation ociation	Exis	t at Rec	cognized Net	gotia
f. 0 g. S h. P i. D j. D Pleas recog	ccu/Career tudent Ser ub. Comm. ir. of Dat ir. of Res ie indicate mized pego ocal AAUP ocal AEA a ocal AEA a ocal AFT a ocal 'NON-	Educitoffi vices Offic Service Offic a Processin earch & Pla which of t stiating bod affiliated affiliated Affiliated affiliated mity Commit	er \$ iter \$ inning \$ the faculty ity for the f faculty asso faculty asso faculty asso faculty asso faculty asso faculty asso faculty asso	ociation ociation ociation sociation	Exis	t at Rec	cognized Net	gotia
f. 0 g. S h. P i. D j. D Pleas recog a. I b. I c. I d. ₹	ccu/Career tudent Ser ub. Comm. ir. of Dat ir. of Res ie indicate mized pego ocal AAUP ocal AEA a ocal AEA a ocal AFT a ocal 'NON-	Educitoffi vices Offic Service Offic a Processin earch & Pla which of t stiating bod affiliated affiliated Affiliated affiliated mity Commit	er \$ iter \$ inning \$ the faculty ity for the f faculty asso faculty asso faculty asso faculty asso faculty asso faculty asso faculty asso	ociation ociation ociation sociation	Exis	t at Rec	cognized Net	gotia
f. 0 g. S h. P i. D j. D Pleas recog	ccu/Carear tudent Ser ub. Comm. ir. of Dat ir. of Res ir. of Dat ir. of Res ir. of Care ir. of Care ir	Educion Filicia Offic Service Offic Service Offic a Frocessin earch & Fla which of t offiliated affiliated affiliated Affiliated affiliated mity Commit ucil, which	faculty asso faculty asso faculty asso faculty asso faculty asso faculty asso faculty asso	ociation ociation ociation sociation	Exis	t at Rec	cognized Net	gotia
f. 0 g. S h. P i. D j. D Pleas recog a. I b. I c. I d. E f. S g. 0	ccu/Career tudent Ser ub. Comm. ir. of Dat ir. of Res ie indicate mized nego ocal AAUP ocal AEA a ocal AEA a ocal AEA a ocal AEA a ocal AEA a ocal Fee ocal Fee ollege Cou	Educion Filicia Offic Service Offic Service Offic a Frocessin earch & Fla which of t offiliated affiliated affiliated Affiliated affiliated mity Commit ucil, which	er \$ iter \$ inning \$ the faculty ity for the f faculty asso faculty asso faculty asso faculty asso faculty asso faculty asso faculty asso	ociation ociation ociation sociation	Exis	t at Rec	cognized Net	gotia
f. 0 g. S h. P i. D j. D Pleas recog a. I b. I c. I d. I f. S g. 0 a h. 1	ccu/Career tudent Ser ub. Comm. ir. of Dat ir. of Res ie indicate mized pego ocal AAUP ocal IEA a ocal Factor ocal Factor ollege Cou and faculty	Educion Filicia Offic Service Offic Service Offic a Frocessin earch & Fla which of t offiliated affiliated affiliated Affiliated affiliated mity Commit ucil, which	er \$ Ther \$ in faculty \$ the faculty asson faculty assonn faculty asson faculty assonn faculty asonn faculty asonn	ociation ociation ociation sociation	Exis	t at Rec	cognized Net	gotia
f. 0 g. 5 h. P i. D j. D Pleas recog a. I b. I c. I d. 2 f. 5 g. 6 h. 1 f. 1 f. 5 g. 6 h. 1 f. 1 f. 1 f. 1 f. 1 f. 1 f. 1 f. 1 f	ccu/Career tudent Ser ub. Comm. ir. of Dat ir. of Res ie indicate nized pego ocal AAUP ocal NEA a ocal AAUP ocal NON- aculty Sen fecial Fac ollege cou ind faculty None Other: Fle	Educion Filicia Offic Service Offic Service Offic Service Offic a Frocessin earch & Pla which of t stiating bod affiliated affiliated Affiliated Affiliated milty Commit set Specify	er \$ Ther \$ inning \$ the faculty asson faculty assonn faculty asso	ciation ociation ociation sociation ministrator		t at Rec	cognized Neg	gotia
f. 0 g. 5 h. P i. D j. D Pleas recog a. I b. I c. I d. 2 f. 5 g. 6 h. 1 f. 1 f. 5 g. 6 h. 1 f. 1 f. 1 f. 1 f. 1 f. 1 f. 1 f. 1 f	ccu/Career tudent Ser ub. Comm. ir. of Dat ir. of Res ie indicate mized pego ocal AAUP ocal IEA a ocal Fac ocal Fac ollege cou ind faculty other: Flo	Educion Filicia Offic Service Offic Service Offic a Frocessin earch & Fla which of t otisting bod affiliated affiliated Affiliated Affiliated affiliated affiliated affiliated affiliated affiliated affiliated affiliated affiliated affiliated affiliated affiliated affiliated affiliated affiliated affiliated affiliated affiliated affiliated affiliated affiliated affiliated affiliated affiliated affiliated affiliated affiliated affiliated affiliated affiliated affiliated affiliated affiliated affiliated affiliated affiliated affiliated affiliated affiliated affiliated affiliated affiliated affiliated affiliated affiliated affiliated affiliated affiliated affiliated affiliated affiliated affiliated affiliated affiliated affiliated affiliated affiliated affiliated affiliated affiliated affiliated affiliated affiliated affiliated affiliated affiliated affiliated affiliated affiliated affiliated affiliated affiliated affiliated affiliated affiliated affiliated affiliated affiliated affiliated affiliated affiliated affiliated affiliated affiliated affiliated affiliated affiliated affiliated affiliated affiliated affiliated affiliated affiliated affiliated affiliated affiliated affiliated affiliated affiliated affiliated affiliated affiliated affiliated affiliated affiliated affiliated affiliated affiliated affiliated affiliated affiliated affiliated affiliated affiliated affiliated affiliated affiliated affiliated affiliated affiliated affiliated affiliated affiliated affiliated affiliated affiliated affiliated affiliated affiliated affiliated affiliated affiliated affiliated affiliated affiliated affiliated affiliated affiliated affiliated affiliated affiliated affiliated affiliated affiliated affiliated affiliated affiliated affiliated affiliated affiliated affiliated affiliated affiliated affiliated affiliated affiliated affiliated affiliated affiliated affiliated affiliated affiliated affiliated affiliated affiliated affiliated affiliated affiliated affiliated affiliated affiliated affiliated affiliated affiliated a	er \$ Iter \$ in faculty \$ the faculty asson faculty assonn faculty ass	bociation bociation bociation bociation bociation bociation bociation	Exis Col	t at Rec	cognized Neg	gotia
f. 0 g. S h. P i. D j. D Pleas recog a. I b. I c. I d. 2 f. S g. 0 h. N i. 0	ccu/Career tudent Ser ub. Comm. ir. of Dat ir. of Res ie indicate mized pego ocal AAUP ocal IEA a ocal Fac ocal Fac ollege cou ind faculty other: Flo	Educion Filicia Offic Service Offic Service Offic a Frocessin earch & Fla which of t otisting bod affiliated affiliated Affiliated Affiliated affiliated affiliated affiliated affiliated affiliated affiliated affiliated affiliated affiliated affiliated affiliated affiliated affiliated affiliated affiliated affiliated affiliated affiliated affiliated affiliated affiliated affiliated affiliated affiliated affiliated affiliated affiliated affiliated affiliated affiliated affiliated affiliated affiliated affiliated affiliated affiliated affiliated affiliated affiliated affiliated affiliated affiliated affiliated affiliated affiliated affiliated affiliated affiliated affiliated affiliated affiliated affiliated affiliated affiliated affiliated affiliated affiliated affiliated affiliated affiliated affiliated affiliated affiliated affiliated affiliated affiliated affiliated affiliated affiliated affiliated affiliated affiliated affiliated affiliated affiliated affiliated affiliated affiliated affiliated affiliated affiliated affiliated affiliated affiliated affiliated affiliated affiliated affiliated affiliated affiliated affiliated affiliated affiliated affiliated affiliated affiliated affiliated affiliated affiliated affiliated affiliated affiliated affiliated affiliated affiliated affiliated affiliated affiliated affiliated affiliated affiliated affiliated affiliated affiliated affiliated affiliated affiliated affiliated affiliated affiliated affiliated affiliated affiliated affiliated affiliated affiliated affiliated affiliated affiliated affiliated affiliated affiliated affiliated affiliated affiliated affiliated affiliated affiliated affiliated affiliated affiliated affiliated affiliated affiliated affiliated affiliated affiliated affiliated affiliated affiliated affiliated affiliated affiliated affiliated affiliated affiliated affiliated affiliated affiliated affiliated affiliated affiliated affiliated affiliated affiliated affiliated affiliated affiliated affiliated affiliated affiliated affiliated affiliated a	er \$ Ther \$ in faculty \$ the faculty asson faculty assonn faculty asson	bociation bociation bociation bociation bociation bociation bociation		t at Rec	cognized Neg	gotia

<pre>Acturn AND ADMINISTRATIVE SALARY SURVEY of ILLNOIS COMMUNIT COLLECKS FOR</pre>	´ 1977-	Pag		rd	Boái	llege	aity C	s Comm	Illinoi			
(FRINCE BENEFIT SURVEY) This frings benefit survey deals with benefits which argsof condern-to the State Diversities Ratirement System and is not infedded to be a survey which deals with all frings benefits in use by the colleges.  1. How many days of sick leave, if any, would be acciminated. (assuming none been used) after the following years of employment?  10 years days; 20 years days; 40 years  2. Is the sick leave in item #1 measured is calendar days or work days?  2. Calendar days Work days  3. Does a faculty member decasive pay for any portion of his unused sick leave in the payment is pas, indicate the percent of the unused sick leave in decased in item #1 which would be subject to cash reinbursement at yetir shd whether the payment is made in a lump sum at retirement for appeared over 10 years		ES FOR	COLLEC	MUNT	CON	LINOI	y of i	SURV	E SALAF	ISTRATI	AND ADM	ACULT
<pre>State Universities Ratirment System and is not infolded to be a survey which deals with all frings benefits in use by the colleges.</pre> 1. Mice many days of sick leave, if any, would be actumulated (assuming none been used) after the following years of employment? 10 years days; 20 years days; 40 years? 2. Is the sick leave in item #1 measured in calendar days or work days? Calendar days Work days? 3. Does a faculty member. State the percent of the unused sick leave in- décated in item #1 which would be subject to cash reinbursement at retire and whether the payment is made in a lump sum at retirement for spread or period of several Months. 10 years%; 20 years% 40 years% Paid in a lump sum Spread overmonths. 5. When a faculty member retires, does he receive any separation pay, retire pay, vacants payer any compensation from the scale in addition to his normal contrast is leaver. 16 your shows is yes, explain below the formia for calculating the paym and indicate whether the payment is made in a lump sum	•	~~~										
<pre>State Universities Ratirment System and is not infolded to be a survey which deals with all frings benefits in use by the colleges.</pre> 1. Mice many days of sick leave, if any, would be actumulated (assuming none been used) after the following years of employment? 10 years days; 20 years days; 40 years? 2. Is the sick leave in item #1 measured in calendar days or work days? Calendar days Work days? 3. Does a faculty member. State the percent of the unused sick leave in- décated in item #1 which would be subject to cash reinbursement at retire and whether the payment is made in a lump sum at retirement for spread or period of several Months. 10 years%; 20 years% 40 years% Paid in a lump sum Spread overmonths. 5. When a faculty member retires, does he receive any separation pay, retire pay, vacasing payeor any compensation from the scales in addition to his normal contrast is largy? 7. Paid in a lump is No	•	· ·	, · ·	. •	· _ ·		• ·		- · ·		,	A.
<pre>State Universities Ratirment System and is not infolded to be a survey which deals with all frings benefits in use by the colleges.</pre> 1. Mice many days of sick leave, if any, would be actumulated (assuming none been used) after the following years of employment? 10 years days; 20 years days; 40 years? 2. Is the sick leave in item #1 measured in calendar days or work days? Calendar days Work days? 3. Does a faculty member. State the percent of the unused sick leave in- décated in item #1 which would be subject to cash reinbursement at retire and whether the payment is made in a lump sum at retirement for spread or period of several Months. 10 years%; 20 years% 40 years% Paid in a lump sum Spread overmonths. 5. When a faculty member retires, does he receive any separation pay, retire pay, vacasing payeor any compensation from the scales in addition to his normal contrast is largy? 7. Paid in a lump is No	*	o the		wof.	are	white	enefit	with	w deals	it surv	inge ben	his 🐂
<pre>deals with all frings banefits in use by the colleges. 1. How many days of sick leave, if any, would be accumulated (assuming none been queed) after the following years of employment? 10 years days; 20 years days; 40 years 2. Ts the sick leave in item #1 memoured is calendar days or work days? 2. Ts the sick leave in item #1 memoured is calendar days or work days? 2. Ts the sick leave in item #1 memoured is calendar days or work days? 2. Ts the sick leave in item #1 memoured is calendar days or work days? 2. Ts the sick leave in item #1 memoured is calendar days or work days? 2. Ts the sick leave in item #1 memoured is calendar days or work days? 2. Ts the sick leave in item #1 memoured is calendar days or work days? 2. Ts the sick leave in item #1 memoured is calendar days or work days? 3. Does a faculty member. Gassive pay for any portion of his unused sick leave in- ddatated in item #1 which would be subject to cash reimbursement at retire add whether the payment is made in a lump sum at retirement 'or appead over garied of several flooths. 3. IO years</pre>	- 11											
1. How many days of sick leave, if any, would be accumulated (assuming none been used) after the following years of employment?          10 years days; 20 years days; 40 years         10 years days; 20 years days; 40 years         2. Is the sick leave in item #1 measured is calendar days or work days?	<b>P44</b>											
<pre>been used) sftar the following years of employment? 10 years days; 20 years days; 40 years 2. Is the sick leave in item #1 measured is calendar days or work days? 2. Calendar days Work days 3. Does a faculty member facative pay for any portion of his unused sick leave in- dicated in item #1 which would be subject to cash reinbursement at retire and whether the payment is made in a lump sum at reinement or spread over months. 10 years</pre>	•		S. Warn		4							
<pre>been used) sftar the following years of employment? 10 years days; 20 years days; 40 years 2. Is the sick leave in item #1 measured is calendar days or work days? 2. Calendar days Work days 3. Does a faculty member facative pay for any portion of his unused sick leave in- dicated in item #1 which would be subject to cash reinbursement at retire and whether the spacent is made in a lump sum at retirement for spread over 10 years</pre>	hed		(	. 1 a t ad		ha a	Tratan T	if an	leave	of etcl	nany da	
<pre>10 years days; 20 years days; 40 years? 2. Is the sick leave in item #1 measured is calendar days or work days? Calendar days Work days? 3. Does a faculty member Bacaive pay for any portion of his unused sick leave Tas No? 4. If your answer is yes, indicate the percent of the unused sick leave in- dedated in item #1 which would be subject to cash reinbursement at retriated whether the payment is made in a lump sum at retirement for spread over months. 10 years X; 20 years X; 40 years X Paid in a lump sum Spread over months. 4. Does the college provide disability insurance coverage for its employees? 16 yes, explain how this coverage fits with the State Universities Retirement System</pre>	r ueu	"A TOW		37 <b>8</b> - Eh		പ്പം	, would	10 V89	follow	tan the	anend)	had
2. Is the sick leave in item #1 measured is calendar days or work days? Calendar days Work days Boes a faculty member baceive pay for any portion of his unused sick leave in- dicated in item #1 which would be subject to cash reimbursement at retire and whether the payment is made in a lump sum at retirement for spread over pariod of several Months. 10 years			> ~			<u>hrelm</u>						
2. Is the sick leave in item #1 measured is calendar days or work days? Calendar days Work days Boes a faculty member baceive pay for any portion of his unused sick leave in- dicated in item #1 which would be subject to cash reimbursement at retire and whether the payment is made in a lump sum at retirement for spread over pariod of several Months. 10 years	dave			· ` 40			**	70 .	dava.	,	O VARTE	
Calendar days					-/-,	<u> </u>		<b></b>	,,-,			
Calandar days	•		work day		r di	alenda	ad in	100.00U	item #1	arve in	he sick	. Ïs
3. Does a faculty member manasive pay for any portion of his unused sick leave INO		·····		.,			~ - ~					
3. Does a faculty member bacaive pay for any portion of his unused sick leave INO	. ´.			•		avs /	Work		s.	adar day	Ca.	4
Yes       No         If your answer is yes, indicate the percent of the unused sick leave indicated in item #1 which would be subject to cash reimbursement at retire and whether the payment is made in a lump sum at retirement or spread over period of several Booths.         10 years       Z; 20 years       Z; 40 years       Z         Paid in a lump sum       Spread over       months         Does the college provide disability insurance coverage for its employees?       Tes       No         If yes, explain how this coverage fits with the State Universitien Retirement System       No         When a faculty member retires, does he receive any separation pay, retire pay, vacantin paywor any compensation from the college in addition to his normal contract salary?         Yes       No         If your surver is yes, explain below the formula for calculating the paymend indicate whether the payment is made in a lump sum or spread over sev months prior to retirement.         Pormula	•								·	,	*	۰. ۲
Yes       No         If your answer is yes, indicate the percent of the unused sick leave indicated in item #1 which would be subject to cash reimbursement at retire and whether the payment is made in a lump sum at retirement or spread over period of several months.         10 years       Z; 20 years       Z; 40 years       Z         Paid in a lump sum       Spread over       months.         Does the college provide disability insurance coverage for its employees?       Tes       No         If yes, explain how this coverage fits with the State Universitien Retirement System       No         S. When a faculty member retires, does he receive any separation pay, retire pay, vacants pay or any compensation from the college in addition to his normal contract salary?         Yes       No         If your knewer is yes, explain below the formula for calculating the payment indicate whether the payment is made in a lump sum or spread over sev months prior to retirement.         Pormula	we?.	tick ler	musled si	E bis	to n	portic	or any	bav	Becair	7 member	a facu	. Doe
If your answer is yes, indicate the percent of the unused sick leave in- décated in item \$1 which would be subject to cash reimbursement at retire and whether the payment is made in a lump sum at retirement for spread over period of several months.         10 years       7; 20 years       7; 40 years       7         Paid in a lump sum       Spread over       months.         Does the collage provide disability insurance coverage for its employees?       Tes       No         If yes, explain how this coverage fits with the State Universitien Retirement System       No         When a faculty member retires, does he receive any separation pay, retire pay, vacades paywor any compensation from the collage in addition to his normal contract salary?         If your insver is yes, explain below the formula for calculating the paym and indicate whether the payment is made in a lump sum or spread over set months prior to retirement.         Pormula						,	,			, . <b></b>	K	
If your answer is yes, indicate the percent of the unused sick leave in- décated in item \$1 which would be subject to cash reimbursement at retire and whether the payment is made in a lump sum at retirement for spread over period of several months. <ul> <li>10 years</li></ul>	• .				-		•	No	Ø	Yes	ς,	
<pre>dicated in item #1 which would be subject to cash reimbursement at retire and whether the payment is made in a lump sum at retirement 'or spread ove period of several florits. 10 years</pre>	-					- '						×
<pre>dicated in item #1 which would be subject to cash reimbursement at retire and whether the payment is made in a lump sum at retirement 'or spread ove period of several florits. 10 years</pre>	• ,	ave in-	tick les	mused	he t	t of d	DETCE	ité th	. indic	c'is ver	5 . 70111	1 TE
<pre>and whather the payment is made in a lump sum at 'retirement 'or spread ove period of several flonths. 10 years</pre>												
period of several months. 10 years												
<pre>10 years</pre>	, er a	feer of	re or sht	•	4 15 1		e ramh					
Paid in a lump sum Spread over months. Does the college provide disability insurance coverage for its employees?          Yes No	1.				•	,	¢		s s	aren moi	,04 01 3	, her
Paid in a lump sum Spread over months. Does the college provide disability insurance coverage for its employees?          Yes No	~•	· •	1 2 4		-40	· <b>4</b> .		20 -	). • · Y. • • •		10	
Does the college provide disability insurance coverage for its employees?          If yes, explain how this coverage fits with the State Universitien         Retirement System         When a faculty member retires, does he receive any separation pay, retire         psy, vacande psymor any compensation from the college in addition to his         normal contract salary?         Tes       No         If your inswer is yes, explain below the formila for calculating the psymemet is made in a lump sum or spread over sev months prior to retirement.         Pormula	٠	<b>_^^</b>		years	÷	^^^*	· · · · ·	20 34	— <u> </u>		10	
Does the college provide disability insurance coverage for its employees?          If yes, explain how this coverage fits with the State Universitien         Retirement System         When a faculty member retires, does he receive any separation pay, retire         psy, vacande psymor any compensation from the college in addition to his         normal contract salary?         Tes       No         If your inswer is yes, explain below the formila for calculating the psymemet is made in a lump sum or spread over sev months prior to retirement.         Pormula		he	month		-	ad and		-		····	Jadill da	
Tes       No         If yes, explain how this coverage fits with the State Universities         Retirement System         S. When a faculty member retires, does he receive any separation pay, retire         pay, vacasies pay-or any compensation from the college in addition to his         normal contract salary?         Yes       No         If you sinswer is yes, explain below the formula for calculating the payment indicate whether the payment is made in a lump sum or spread over sev months prior to retirement.         Pormula		.4429 4					· opr	<del>.</del>		rom hi sou		
Tes       No         If yes, explain how this coverage fits with the State Universities         Retirement System         5. When a faculty member retires, does he receive any separation pay, retire         pay, vacasies pay-or any compensation from the college in addition to his         normal contract salary?         Yes       No         If you enswer is yes, explain below the formula for calculating the payment indicate whether the payment is made in a lump sum or spread over sev months prior to retirement.         Pormula	· · ·	-1										
If yes, explain how this coverage fits with the State Universitien Retiremant System  5. When a faculty member retires, does he receive any separation pay, retire pay, vacande pay-or any compensation from The college in addition to his normal contract salary?  Yes	,:	th TOASES	. rearemb	rấe so	VELS		insur	ROTTIC	ide dis	sge bro	Che co	, not
If yes, explain now this coverage fits with the State Universitien Retirement System 5. When a faculty member retires, does he receive any separation pay, retire pay, vacants pay-or any compensation from the college in addition to his normal contract salary? YesNoS If your inswer is yes, explain below the formula for calculating the paym and indicate whether the payment is made in a lump sum or spread over sev months prior to retirement. FormulaSpread over months Paid in a lump\sum Spread over months	. •	•		·		-						
Retirement System			-		!	-	NO _	· ·		Yes _	11.	
Retirement System		•	· · ·				••••••		· . ·		•	- 4
5. When a faculty member retires, does he receive any separation pay, retire pay, vacant paywor any compensation from the college in addition to his normal contract salary? Yes		<b>6</b> ,	ersicies	:e U111		ם כתב	LCS WI	erage	DIS COY	in hout f	/es, exp	
pay, vacaning pay-or any compensation from the college in addition to his normal contract salary? Yes No		· · ·	• * *		JLAL	*		•				
pey, vacanda pey-or any compensation from the college in addition to his normal contract salary? TesNo												Ket
pey, vacande pay-or any compensation from the college in addition to his normal contract salary? Yes No		•		· · · ·								Xet 
pey, vacande pay-or any compensation from the college in addition to his normal contract salary? Yes No		· · · · · · · · · · · · · · · · · · ·		· · · ·			, •					
Paid in a lump\sum Spread over months		<b>.</b>			•		,			sten	Irement	
Paid in a lump\sum Spread over months	ewent	, retir	ion pay,	epara		eive a	he re	s, doe:	retire	y member	rement :	Whe
If your inswer is yes, explain below the formula for calculating the paym and indicate whether the payment is made in a lump sum or spread over sev months prior to retirement. Formula Paid in a lump\sum Spread over months	ement	, retir	ion pay,	epara ige: in		eive a	he re on fro	s, doe:	any com	y member	a facu	Whe
If your inswer is yes, explain below the formula for calculating the paym and indicate whether the payment is made in a lump sum or spread over sev months prior to retirement. Formula Paid in a lump\sum Spread over months	ement	, retir	ion pay,	epara ige: in		eive a	he re on from	s, doe:	any com	y member	a facu	Whe
and indicate whether the payment is made in a lump sum or spread over sev months prior to retirement. Formula Paid in a lump\sum Spread over months Due December 15 al	ement	, retir	ion pay,	ge: in	ny. s	eive a	ວນີ້ເງັດ ກໍ	s, doe:	any com	y member	a facu	Whe
and indicate whether the payment is made in a lump sum or spread over sev months prior to retirement. Formula Paid in a lump\sum Spread over months	ement	, retir	ion pay,	ge: in	ny. s	eive a	ວນີ້ເງັດ ກໍ	s, doe:	any com y?	y member pay-or ct salar	a facu	Whe
Paid in a lump\sum Spread over months	. <b>S</b>	, retir n to hi	ion pay, addition	ige, in S	ny s olle	eive a	No_	s, doe bensat:	any com y?	y member pay-or ct salar	rement	Whe pay not
Formula Paid in a lump\sum Spread over months	. <b>S</b>	, retir n to hi	ion pay, addition	ige, in S	ny s olle	eive a	No_	s, doe bensat:	any com y?	y member pay-or ct salar	rement	Whe pay not
Formula Paid in a lump\sum Spread over months	s .	, retir n to hi the pay	ion pay, addition	sge, in S	ny s olle	eive a	No	s, doe: pensat: n belo	any com y? es	y member pay=or ct salar	a a facu vacada nal cont:	Whe pay not
Paid in a lump\sum Spread over months	s .	, retir n to hi the pay	ion pay, addition	sge, in S	ny s olle	eive a	No	s, doe: pensat: n belo	any com y? es , expla the pay	y member pay-or ct salar r is yes	a a facu vacational cont: indicat	Whe Pay not
Paid in a lump\sum Spread over months	s .	, retir n to hi the pay	ion pay, addition	sge, in S	ny s olle	eive a	No	s, doe: pensat: n belo	any com y? es , expla the pay	y member pay-or ct salar r is yes	a a facu vacational cont: indicat	Whe Pay not
	.s	, retir n to hi the pay	ion pay, addition	sge, in S	ny s olle	eive a	No	s, doe: pensat: n belo	any com y? es , expla the pay	y member pay-or ct salar r is yes	a a facu vacational contra indications indications indications	If and
	.s	, retir n to hi the pay	ion pay, addition	sge, in S	ny s olle	eive a	No	s, doe: pensat: n belo	any com y? es , expla the pay	y member pay-or ct salar r is yes	a a facu vacational contra indications indications indications	If and
	.s	, retir n to hi the pay	ion pay, addition	sge, in S	ny s olle	eive a	No	s, doe: pensat: n belo	any com y? es , expla the pay	y member pay-or ct salar r is yes	a a facu vacational contra indications indications indications	If and
	.s	, retir n to hi the pay	ion pay, addition	sge, in S	ny s olle	eive a	No	s, doe: pensat: n belo	any com y? es , expla the pay	y member pay-or ct salar r is yes	a a facu vacational contra indications indications indications	If and
	.s	, retir n to hi the pay	ion pay, addition	sge, in S	ny s olle	eive a	No	s, doe: pensat: n belo	any com y? es , expla the pay	y member pay-or ct salar r is yes	a a facu vacational contra indications indications indications	If and
	.s	, retir n to hi the pay	ion pay, addition	sge, in S	ny s olle	eive a	No	s, doe: pensat: n belo	any com y? es , expla the pay	y member pay-or ct salar r is yes	a a facu vacational contra indications indications indications	If and
Due December 15.	ment veral	, retir n to hi the pay over se	ion pay, addition	sge, in Scalc um, or	for ap	eive a maine c n a lu	No	n bel pent 1	any com y? , expla the pay	y member pay=or ct salar r is yes whether to retin	a a facu vacational contra indications indications indications	If and
Due December 15.	ment veral	, retir n to hi the pay over se	ion pay, addition	sge, in Scalc um, or	for ap	eive a maine c n a lu	No	n bel pent 1	any com y? , expla the pay	y member pay=or ct salar r is yes whether to retin	a a facu vacational contra indications indications indications	If and
Due December 15.	ment veral	, retir n to hi the pay over se	ion pay, addition	sge, in Scalc um, or	for ap	eive a maine c n a lu	No	n bel pent 1	any com y? , expla the pay	y member pay=or ct salar r is yes whether to retin	a a facu vacational contra indications indications indications	If and
Due December 15.	ment veral	, retir n to hi the pay over se	ion pay, addition	sge, in Scalc um, or	for ap	eive a maine c n a lu	No	n bel pent 1	any com y? , expla the pay	y member pay=or ct salar r is yes whether to retin	a a facu vacational contra indications indications indications	If and
	ment veral	, retir in to hi the pay over se	ion pay, addition	yge, in Calc um, or ver	for ap	eive a maine c n a lu	No	n bel pent 1	any com y? , expla the pay	y member pay=or ct salar r is yes whether to retin	a a facu vacational contra indications indications indications	If and
College dame56	ment veral	, retir in to hi the pay over se	ion pay, addition	yge, in Calc um, or ver	for ap	eive a maine c n a lu	No	n bel pent 1	any com y? , expla the pay	y member pay=or ct salar r is yes whether to retin	rement	If and For
	ment veral	, retir in to hi the pay over se	ion pay, addition	yge, in Calc um, or ver	for ap	eive a maine c n a lu	No	n bel pent 1	any com y? , expla the pay	y member pay=or ct salar r is yes whether to retin	rement	If and For

• :

L K

## PUBLIC COMMUNITY COLLEGES IN ILLINOIS

BELLEVILLE AREA COLLEGE, 522* 2500 Carlyle Road Belleville, Illinois 62221 Phone: (618) 235-2700 -

BLACK HAWK COLLÈGE (Q), 503 6600 - 34th Avenue Mothne, Elin pis 51265 Phome: 309 796-1311

BLACK HAWK COLLEGE EAST P.O. Box'489 Kewanee, Illinois 64443 Phone: (309) 853-3381

CHICAGO, CITY COLLEGES OF, 508 180 North Michigan Avenue Chicago, Illinois 60601 Phone: (312) 269-8000

#ITY-WIDE COLLEGE 209 North Michigan Avenue Chicago, Illinois 60601 Phone: (312) 977-2500

DALEY COLLEGE, RICHARD J. 7500 South Pulaski Road -Chicago, Illinois 60652 Phone: (312) 735-3000

KENNEDY-KING COLLEGE 6800 South Wenfworth Awe Chicago, Illinois 60621 Phone: (312) 962-3200.

LOOFCOLLEGE --64 East Lake Street Chicago, Illinois 60601 Phone (312) 269-8000

MALCOLM X COLLEGE 1900 West Van Bureh Strept Chicago, Illinois 60612 Phone. (312)'942-3000

OLIVE-HARVEY COLLEGE 10001 South Woodlawn Avenue Thicago, 1111nois 60628 Phone: (312) 568-3700

TRUMAN COLLEGE, HAPRY S 1145 W. Wilson Avenue Chicago, Illinois 60640 Phone (312) 878-1700

URBAN SKILLS INSTITUTE 3901 South State Street Chicago III110 60609 Phone (312) 7300

WRIGHT COLLEGE, WILBUR 3400 Worth Austin Avenue Chicado, Illinois 60634 Phone (312) 777-7900

DANVILLE JUNIOR COLLEGE, 507 2000 East Wain Street Danville, Illinois 51832 Phone (217) 443-1811

DUPAGE, COLLEGE OF, 502 Lambert Prod & 22nd Street Slen Ellips (11fnois 60137 Phone, 1312) 358-2800

ELGIN COMMUNITY COLLEGE, 509 1700 Spartan Drive Elgin, Illinois 50120 Phone (312) 697-1000

HAPPER COLLEGE, M. RAINEY, 512 Algonquin 3 Roselle Poads Palatime, (linnois 60067 Phone (312) 397-3000 HIGHLAND COMPUNITY COLLEGE, 519 Pearl City Road Freeport, Illinois 61032 Phone. (815) 235-6121

٠.

ILLINOIS CENTRAL COLLEGE. 514 East Peorta, Illinois 61635 Phone. (309) 694-5011

ILLINOIS EASTERN COMMUNITY COLLEGES, 233 East Chestnut Street 529 Olney, Illinois 52450 Phone: (618) 393-2382

COLLEGE OF CONTINUING EDUCATION R.R. 1 Fairfield, Illinois 62837 Phome (613) 342-3711

LINCOLN TRAIL COLLEGE R R 3 Robinson, Illinois 62454 Phone: <a href="https://fib.org">(618)</a> 544-3657

OLNEY CENTRAL COLLEGE 205 North West Steet Olney, Illinois B2450 Phone: (618)_395-4351

WABASH VALLEY COLLEGE 2200 College Drive Mt. Carmel, Illinois 62863 Phoner, (618) 262-8641

ILLINOIS VALLEY COMMUNITY COLLEGE, R R. 1 513 Oglesby, Illinois 61348 Phone. (815) 224-6011

JOLIET JUNIOR COLLEGE, 525 1216-Houbolt Avenue Joliet, Illinois 60436 Phone (815) 729-9020

KANKAKEE COMMUNITY COLLEGE, 520 Box 888 Kankakee, 111nois 60901 Phone (815) 933-9311

KaskASKIA COLLEGE, 501 Shattuc Road Centralta, 111 inois 5230 Phone 618-532-1981

KISWHAUKEBECOLLEGE, 523 Alt and Maria Poad Ma ta. []]inois 60450 Phone (315) 825-2086

LAKE COUNTY, COLLEGE DF, 532 -19351 west Washington Street Graysiake, Illinois 60030 Phope (312) 223-6601 LAKE ND COLLEGE, 517

LARE ND COLLEGE, 51' South Route 45 Martoon, 111 1no15 51938 Phone (217) 235-3131 teWIS & CLARK COMMUNITY COLLEGE. Godfrey Road 536 Gödfrey, Illinois 62035 Phone (618) 466-3411

LINCOLN LAND COMMUNIEY COLLEGE Shepherd Road 526 Springfrield, Illinois 62708 Phone (217) 786-2200

ES. LOGAN COLLEGE, JOHN A., 530 529 Route 2 Carterville, Illinois 62918 Phone: (618) 985-3741

> McHENRY COUNTY COLLEGE, 523 Route 14 Crystal Lake, 111:nois 60014 Phone: (815) 455-3700

MORÂINE VALLEY COMMUNITY COLLEGE 10900 S. 58th Ave. 524 Palos Hills. Illinois 60465 Phone: (312) 974-4300 .

MORTON COLLEGE 3801 South Center venue Cicero, 111ind 20050 Phoner (312) 6\$6-8000

OAKTON COMMUNITY COLLEGE, 535 7900 North Nagle Avenue Morton Grove, +111 nois 60053 . Phone: (312) 967-5120

PARKLAND COLLEGE, 505 2400 West Bradley Ave Champaign. Illinois 61820 Phome. (217) 351-2200

PRAIRIE STATE COLLEGE, 515 -197th & Halsted Spreets Chicago Heights, [11]nois 60411 Phone: (312) 756-3110

REND LAKE COLLEGE, 52%, R F D #1 Ina, 1111no15 6284 Phone (613, 437-532)

RICHLAND COMMUNITY COLLEGE, 537 100 North Water Street Decatur, Illinois 62523 Phone 217' 424-2200

ROCK /ALLEY COLLEGE, 511 3301 North Mulford Road Rockford, 1111nois 51101 Phone (815) 226-2500

SANDBUPG COLLESE, CARL, 513 P 3 Box 1407 Galesburg, 111:nois 61401 Phone 13091 344-2513

SAUK VALLEY COLLEGE, 506 Roûte 1/ : Dixon, 11: mais 61021 Phone (317 288-351)

THE ILLINGID INTHUNITY COLLEGE BOARD 516 The Park Place 516 St at Ash St. Springfield, Illingis 62718 ( 217)1782-2495 Sovernmental # Informational Service

January 1978 - "

SHAWNEE COLLEGE, 531 Shawnee College Road Jllin, Illinois 62992 Phone: (618) 634-2242

SOUTHEASTERN ILLINDIS COLLEGE, 533 R.R. 4, College Orive Harrisburg, Illinois 62946 Phone: (618) 252-6376

-SPOON RIVER COLLEGE, 534

Canton, Illinois 61520 Phone: (309)-647-4645

STATE COMMUNITY COLLEGE OF EAST ST. LOUIS 417 Missouri Avenue East St. Louis, Illinois 62201 Phone: (618) 975-9100

THORNTON CONTUNITY COLLEGE, 510 15800 S. State Street -South Holland, Illinois 60473 Phone: (312) 596-2000

TRITON COLLEGE, 504 2000 Fifth Avenue River Grove, Illinois 60171 Phone (312) 456-0300

HAUBONSEE COMMUNITY COLLEGE, 516 Route 47 at Harter Road Sugar Grove, 111no15 60554 Phone (312) 466-4811

> ILLINOIS COMMUNITY COLLEGE BOARD MEMBERS

HUGH D HAIMERSLAG, Chairman TOUSSAINT L HALE, JR., Vice Chairman WILLIAN S CANPBELL PAUL B. HANKS VIVIAN HEDAK JAYES J SANGERS SHARON SHARP LILA B TEEP DR JOHN GOUDY DEVMID W TRUELSEN

(Non-Voting Student Member)

LETTE COUNSEL

BOARD STAFF

Fred L we Hman

ASCOCIATE DIRECTORS Alan V Biblen Richerd L Fox Ivan J Lath Hilliam B Matlark Paul M Stannes

Passistant Distorned Pasi Posto Chan'es Hero (E) Peggy Rohy Laro'n (Court Pobert Mosto Gus Ckeadas

4

Janet L Stroud SETA PERSONNEL

John Forons Toni Harri



