#### DOCUMENT RESUME

ED 130 951 SO 009 530

AUTHOR Lawton, Cleopatra; And Others

TITLE The World Is Your Museum: Title III Project of the

District of Columbia Public Schools. Evaluation,

Final Report, 1975-76.

INSTITUTION District of Columbia Public Schools, Washington, D.C.

Dept. of Research and Evaluation.

PUB DATE Jul 76

CONTRACT 0570-AA-NS-N-6-GA

NOTE 119p.; For related document, see ED 110 367

EDRS PRICE MF-\$0.83 HC-\$6.01 Plus Postage.

DESCRIPTORS Art Activities; Art Appreciation; \*Art Education; Art

Expression; Audiovisual Programs; Community Resources; \*Educational Programs; Elementary

Education; \*Museums; Program Descriptions; \*Program

Effectiveness; Program Evaluation; \*Summative

Evaluation

IDENTIFIERS Elementary Secondary Education Act Title III; ESEA

Title III; World Is Your Museum Project

#### ABSTRACT

This publication reports on the effectiveness of The World Is Your Museum Project in developing and implementing an art education model for elementary school children in the District of Columbia. Over the past three years, approximately 44 teachers and more than 1,000 students have made field trips into their community, visited museums, been involved in creative art projects, and used project-developed learning packages containing art and museum-related films, tapes, and teacher guides. This evaluation report provides information on two basic questions: (1) did the project accomplish its respective program objectives, and (2) how were the respective objectives accomplished? Six instruments were designed to collect information from students, parents, teachers, administrators, museum educators, and the project director. Evaluation findings show that 55% of participating students want to take part in the program next year; parents observe more interest in art on the part of their children as well as improved attitudes toward school and museums; students show an improvement in verbal, writing, and affective self-development skills; and the learning packages developed have been received well by both students and teachers. Appendices include a description of the program, including the kits and media developed and the evaluation instruments. (Author/RM)

\* Documents acquired by ERIC include many informal unpublished \* materials not available from other sources. ERIC makes every effort \*

\* to obtain the best copy available. Nevertheless, items of marginal

\* reproducibility are often encountered and this affects the quality

\* of the microfiche and hardcopy reproductions ERIC makes available

\* via the ERIC Document Reproduction Service (EDRS). EDRS is not

\* responsible for the quality of the original document. Reproductions \*

\*

#### U.S. DEPARTMENT OF HEALTH, EDUCATION & WELFARE NATIONAL INSTITUTE OF EDUCATION

THIS DOCUMENT HAS BEEN REPRO-DUCED EXACTLY AS RECEIVED FROM THE PERSON OR ORGANIZATION ORIGIN-ATING IT POINTS OF VIEW OR OPINIONS STATED DO NOT NECESSARILY REPRE-SENT OFFICIAL NATIONAL INSTITUTE OF EDUCATION POSITION OR POLICY

THE WORLD IS YOUR MUSEUM:

TITLE III PROJECT OF THE

DISTRICT OF COLUMBIA PUBLIC SCHOOLS

EVALUATION FINAL REPORT: 1975-76

JULY, 1976

50 009530



CONTEMPORARY ASSOCIATES, INC.

525 SCHOOL STREET, SOUTHWEST . SUITE 303 . WASHINGTON. D. C. 20024



(U);

TITLE III PROJECT: THE WORLD IS YOUR MUSEUM
FINAL EVALUATION REPORT
(CONTRACT No.: 0570-AA-NS-N-6-GA)

**AUTHORS:** 

CLEOPATRA LAWTON
ZORA FELTON
NANNETTE HENRY

JULY 1976

Coordinated Under the Direction of the Division of Research and Evaluation, Public Schools of the District of Columbia, 415 Twelfth Street, Northwest, Room 1013, Washington, District of Columbia.



### **ACKNOWLEDGEMENTS**

The authors wish to express here appreciation to Mrs. Georgia Jessup, Project Director of The World Is Your Museum Project, Mrs. Lavolia Vails, Coordinator for Title III/IV Evaluation, and Dr. Mildred Cooper and Mrs. June Bland of the Division of Research and Evaluation for their assistance in this evaluation effort.

We are indeed grateful to the principals, teachers, students and parents who gave their time to complete the evaluation instruments and gave specific suggestions for improving program effectiveness.

The authors also acknowledge the efforts of Mrs. Nannette P. Henry and Eileen Walker for coordinating the collection of evaluation data and Catherine Davis and Pamela Richards for typing and assembling the final report.



### EXECUTIVE SUMMARY

The World Is Your Museum Project represents an innovative program in creative learning experiences in the arts for pupils in the Public Schools of the District of Columbia. The Project is a joint endeavor by the Art Department of the District of Columbia schools in cooperation with area museum educators to implement a pilot program of experience and exploration.

The Program is in its third year of development and is being disseminated to other schools within the District of Columbia and diffused to other teachers and classrooms in respective participating schools.

This evaluation is conducted to measure the effectiveness of the Project in implementing its stated objectives and the extent to which dissemination/diffusion has occurred.

Two groups of schools are utilized in this study. These schools and their respective classes are referred to in this report as follows:

- Those classes and schools participating in the Program for two to three years are referred to as participating schools or classes;
- o Those classes or schools requesting participation this year and who were not designated as program participants are referred to as requesting schools or classes.



This evaluation is addressed to a variety of audiences interested in practical innovative approaches to art education through utilization of existing resources:

- o Art educators who must identify and structure programs within the schools of the District of Columbia for all ages;
- o Museum educators who must find better ways of involving school children and the public in general in utilization of the museum as a resource for understanding man and his environment;
- o School administrators who must begin to build a more reality-oriented curriculum in art and other areas that will utilize the language of art to educate students for real living;
- o Parents who must gain the experience which their children are exposed to in order to create more effective avenues for learning collaboration and cooperation between home and school.

It is not the intent of this evaluation to respond to all the information needs of each group or to bring out every fact we have learned about The World Is Your Museum. This evaluation can only highlight major findings obtained over the short fivemonth period of this evaluation, briefly discuss their implications and make recommendations.

A total of six instruments were designed to solicit specific data on the four major variables and thirty-four sub-variables of this study. These were designed to collect information from students, parents, teachers, administrators, museum educators and the Project Director. Each instrument item was structured

to solicit data on a sub-variable.

After all instruments were administered, data for each item was tabulated as follows:

pata was tabulated for participating and requesting responses by schools. The first tabulation was done in numerical and descriptive statistics using percentages for students responding to each item. Comparisons were then plotted for requesting schools and participating schools respectively by percentages. Schools were then ranked as high users and low users based on frequency of trips taken. Next comparisons were made on specific items representing the same variable for student responses and teacher responses. These responses were then correlated with administrators, parents, museum educators and project directors' responses on the same items, as appropriate.

The specific responses to each questionnaire item for students and teachers were presented in the Interim Report of this study, previously submitted to the Division of Research and Evaluation.

Recommendations as a result of this evaluation effort are:

- 1. The World Is Your Museum Project should be offered to other students in the District of Columbia Schools.
- 2. More Project staff are needed to monitor program activities adequately.
- 3. Systematic program implementation planning is needed between the Project staff and teachers with museum educators.



- 4. Parental involvement in the Project should be explored re: the contribution parents can made to program implementation and effects.
- 5. Development of a more comprehensive art experience program for other levels of child participation. Data revealed that participating students had reached their maximum with the curriculum provided. A comprehensive continuous program with possible interface with the High School of the Arts is evidenced as needed.
- 6. Program evaluation should be done with a true experimental empirical design measuring specific art skills acquisition of students participating in the program against those who are not participants.
- 7. A more structured formative evaluation to give ongoing feedback of the effectiveness of various program activities
  is needed.
- 8. The Project should be evaluated for validation purposes.
- 9. The Public Schools should not duplicate another synonymous effort but utilize the evaluation finding of this Project to plan for any future programs in this area.



# TABLE OF CONTENTS

								222		]	Page
Ackno	owled	gements	• • • •			••••		• • •	• • • •	• •	i
Execu	utive	Summar	у	• • • •		• • • •			• • • •		ii
Table	e of	Content	s	• • •		• • • •	• • • •		• • • •	, • • •	vi
List	of T	ables			•	• • • •			• • • •		.vii
Part	I										
	Eval	uation	Conte	xt.	• • • •	• • • •	• • • •	• • • •	• • • •		1
	Find	lings an	d Rec	ommo	endat	ions			• • • •		3
	Resu	lts of	the E	val	uatio	n	• • • •				21
Part	ΙΙ			•							
	Prog	gram Ove	rview	7	• • • • •		• • • •		• • •		42
	Eva:	Luation	Desig	m	• • • • •		• • • •		• • •		46
	Del:	imitatio	ns		• • • • •		• • • •		• • •		58
	Imp:	Lication	s		• • • • •		• • • •	• • • •			59
Appe	ndic	es									•
	A.	Program	n Desc	rip	tion			• • • •	• • •		.A-1
	в.	Descrip	tion	of	Kits	and	Medi	a			.B-1
	c.	Instrum	nents	and	Meas	sures	. Uti	lize	d		.C-1



# LIST OF TABLES AND FIGURES

	<u>Page</u>
Table l	Trips Scheduled and Attended by Program Participants6
	Summary of Students and Teachers Participating in Previous Years
Table 3	Matrix of Variables and Sub-Variables Related to Questionnaire Item Responses (Analysis of Variance)23
Table 4	Participating and Requesting Schools and Classes Involved in the Project 1975-76 School Year40
Table 5	Data Collection Schedule56
Figure l	High and Low Program Users18
Figure 2	Research Paradigm for Evaluation Study of The World Is Your Museum Project48
Figure 3	Variables of This Evaluation Study49
Figure 4	Student Population and Sample51
Figure 5	Populations and Samples Utilized in the Project (Other than Students)52



PART I

### EVALUATION CONTEXT

The World Is Your Museum Project has been operational for three years, involving a total of 13 schools within the District of Columbia. A total of approximately 44 teachers and over 1,000 students have been involved in the Project during its three years of operation.

The Program has as its major goal, the development of an art education model for children of the District of Columbia schools.

The context in which this evaluation is performed is to provide information on two basic questions:

- Did The World Is Your Museum Program accomplish its respective program objectives?
- How were the respective objectives accomplished? Specifically this evaluation is to answer the following specific questions derived from restatement of the specific program objectives as questions:
- 1. To what extent did pupils develop positive attitudes and interests toward the arts as reflected through their art activities in school and their own reports of their attitudes and interests?
- 2. Did students experience art as a means of communicating man's ideas throughout civilization as well as a vital part of his contemporary life?
- . 3. Did pupils learn to maximize their visual acuity through their process of selective comprehension based on a broad range of esthetic experiences at a satisfactory level established by the teacher as determined by oral and written reviews of students after exposure to esthetic experiences, and by student, parent, and



teacher questionnaires?

- 4. Did pupils show progress in the complex relationship between seeing and thinking as measured by the developing and strengthening of their verbal and non-verbal skills and by their demonstrated ability to create and explain their projects at a pre-determined level by teacher and project director?
- 5. Did pupils and parents come together in a unique learning situation that increased the pupil's confidence and enabled him to make individual value judgments in relation to his school, family, and the community as measured by positive responses given as a result of administration of student and parent questionnaires, and observation of appropriate behavior?
- 6. Did faculty and staff develop audio-visual curricular kits and innovative tours designed to enable the student's discovery of essential elements, such as color, form, and composition, as they relate to everyday life as measured by the students' satisfactory participation and ability to select and demonstrate colors, forms, and composition in a practical setting?
- 7. Were a larger segment of students and teachers exposed to enriching art learning experiences through the introduction and effective application of program elements as measured by teacher judgments and utilization of new learning packages?

Questions 1 through 6 measure the effectiveness of the program as implemented, while question 7 is related to the dissemination/diffusion effects of the program implementation. The specific findings related to each question and subsequent related recommendations are discussed in the next section of this report.



### FINDINGS AND RECOMMENDATIONS

The evaluation findings discussed in this report are based on interviews, questionnaires, observations and analyses which educators need to make decisions about an innovative art education program and its nature and impact on children of the District of Columbia.

The research findings are presented in two sections: The first reports the effects of the program on students, through student, parent, administrators and teacher measures. Results from the various data sources are integrated and organized around key questions set forth in the previous section of this report (Evaluation Context). For example, for certain synonymous questions asked parents, teachers, students, and administrators, the outcome analyses are presented together in order to completely describe program impact on students. Also addressed are some effects of the program on parents and teachers of students participating.

The second section presents findings regarding the dissemination/diffusion of The World Is Your Museum Project.

## Impact of Program on Students

The effect of The World Is Your Museum on students is examined here in summary, according to key questions. Analyses of specific variables addressed in the various questionnaires are given in the next section of this report. Specific data tabulations of questionnaire items were reported in the earlier interim report (submitted to the Division of Research and Evaluation in



June 1976). The specific measures utilized in this study are shown in Appendix C.

1. Did The World Is Your Museum develop positive attitudes and interests toward the arts in students?

Yes; Questionnaire results from requesting and participating students and their art activities observed show significant development of positive attitudes and interest in art.

The questionnaire results of participating students reveal that 77% of sampled population participating in the Program liked it very much, while 20% thought it was alright and only 3% did not like it very much. Requesting students results showed that 69% liked the Program very much, while 30% thought it was alright and 2% did not like it very much.

Results also showed that 55% of participating students and 74% of requesting students want to participate in the Program next year. For participating students 39% and for requesting students 26% might want to participate. While no students from requesting classes didn't want to participate in the Program, 14% of the participating students did not want to participate. Although the questionnaire did not ask why, it did reveal that students from the high users group of participating classes projected the desire not to participate next year. These results seem to suggest that these students had seen and participated in all of the activities in previous years and were in need of new and more advanced experiences in art education.



Teacher questionnaire results reveal that students showed specific attitudes and interests toward various experiences. Requesting teachers stated that children liked specific trips better when they were allowed to touch, discuss, and inquire about specific objects. Participating teachers related that students' interests declined in trips which they had been on before. Parents questionnaire results reveal that parents observed more interest in art in their children as well as improved attitudes toward school and museums.

2. Did The World Is Your Museum provide students experiences in art as a means of communicating man's ideas in historical and contemporary life?

Yes; Curriculum kits and materials, and, trips were organized around specific theme related to man and his civilization through art. Further, students created their own interpretations of their experiences which depicted their acquisition of understandings of art as a means of communicating man's ideas.

Teacher questionnaire and the Project Directors program data reveal that all participating teachers utilized the media packages and curriculum kits developed and supplied by the program. Requesting teachers were also supplied with media packages and curriculum kits.

Teachers stated that museum personnel visited the classroom and students participated in a total of 79 trips (See Table 1 ) to specific museums, galleries and other sites to experience art



· 5.

THE WORLD IS YOUR MUSEUM
Trips Scheduled and Attended by Program Participants Table 1

		REQ	REQUESTING AND PARTICIPATING SCHOOLS	RTICIPATI	NG SCHO	B S	DATES (1	(1975-76 SCH	SCHOOL YEAR)	AR)	
Name of Trip/Theme	Barnard	Neval Thomas	Noval Our Lady Thomas Queen of Peace	Moten	Hardy	Stoddert	Mann	Cleveland	Key	Hyde	Slowe
A. ANACOSTIA NEIGHBORHOOD MUSEUM				•				•			
											•
1. Blacks in the Westward	Nov. 14	0et. 16	Oct. 10	Oct, 15				0ct. 21	Oct.29		Nov. 12
2. Black Women: Achievement		- 1							<u> </u>		
Against the		_							301.	١.	
B. FIREMAN'S MUSEUM	Oct. 16	Oct. 23		Nov. 6				Nov. 4		Nov. 5	Nov.
G. CEDAO HILL								22	Oet, 29		
	Apr. 14							rr .adv	245		
D. COCORAN ART GALLERY	Feb. 12	Feb. 25	Nov. 18 Feb. 24					Feb. 17	Feb. 26		Feb. 20
E. THE NATIONAL ART GALLERY	n	13	NOV 11	Dec. 12		-		Dec. 9	Dec. 3		
F. THE MUSEUM OF AFRICAN ART		Dec. 4	Dec. 4	Nov. 19				Dec. 8		·	Dec. 19
											- 1
G. THE RENWICK GALLERY	Nov. 20	Dec. 11	Dec. 16	Dec. 1	Nov. 25			Nov. 24			Dec. 15
H. THE HIRSHORN MUSEUM	Dec. 10	Jan. 7	Feb. 10	Jan. 8	Dec. 11	Dec. 11	Dec .11	Jan. 23			Jan. 9
I. MUSEUM OF NATURAL HISTORY	Jan. 28		Jan. 20	Jan. 21				Jan. 30		Jan. 16	16Jan. 12
J. NATIONAL COLLECTION OF FINE	·							•	_		
ART  1. Explorer Gallery	Mar. 18	Mar. 5	Apr. 22	Mar. 31			•			Mar.24	
K. NATIONAL ZOO	Apr. 20	Apr. 8	Apr. 1	жау 18			-	May 5	May 21	Apr. 9	-
L. OXON HILL CHILDREN'S FARM											
M. OFFICER FRIENDLY (Police Headquarters)	Mar. 17	Mar. 25	Mar. 30					Mar. 26		Mar.15	Mar. 11
TOTAL NUMBER OF TRIPS: 79	11	10	. 11	9	2	1	1	13	7	5	œ

as a means of communicating man's ideas in historical and contemporary life.

Curriculum kits were utilized by teachers to give students pre-trip experiences and orientation. Follow-up projects were done by most students. Student questionnaire results reveal that 40% of requesting and 45% of participating students recalled specific follow-up projects which they were involved in. While 80% requesting and 89% participating recalled making follow-up projects in general.

3. Did students learn to maximize their visual acuity through The World Is Your Museum?

Yes; Specific levels of esthetic experiences were set by teacher. Students' oral and written reviews as well as student, teacher and parent feedback reveal students maximization of their visual acuity.

Results of participating teachers questionnaire reveal that The World Is Your Museum was the only means through which children had to visit places outside their neighborhoods; and, that the program widened the children's experiential background, and supplemented and supported classroom instruction. Teachers related that they utilized the slides and tapes pertaining to trips, that some were more effective than others and were in need of improvement, and that best results were produced when "Museum visitors came to class, then class visited museum."

Teachers related specific projects in which students were



required to give oral and written reviews of their visual acuity utilization based on trips which were taken and themes completed. Also, all participating and most of the requesting classes had "little museum" around the various themes covered. Reproduction of specific activities such as silk screening, etc. gave further evidence of the maximization of visual acuity.

4. Did students show progress in the complex relationship between seeing and thinking?

Yes; Students showed progress in this area through improved verbal and non-verbal skills as demonstrated by their projects presented after trips to various sites and as reported by student, parent and teacher questionnaire results.

Students evidenced progress in the complex relationship between seeing and thinking through their responses relating the specific individual projects which they produced (e.g., silk screen, paintings), their listing of specific trips, and, what they liked most about them (e.g. Frederick Douglass Home, Zoo, silk screen, pictures, riding busses, paintings, famous art, trips, etc.). Also students related specific things they would like to change about the program (e.g. more trips).

Students further demonstrated progress in this area through their stories of their experiences and their media representations of their experiences.

Teachers related student progress in the complex relation-



ship between seeing and thinking through their specification of student selecting and carrying out their own projects as follow-up to trips through compositions, discussions, research and reading, paintings, sculpture, crafts, ceramics, poster-design, etc. Teachers related specific improvements in students' academic skills in language development, reading, math, readiness skills, religion, vocabulary and art. Parent question-naire results indicated improved student academic skills in verbal skills, writing skills as well as affective self-development skills.

5. Did pupils increase their confidence in making individual value judgments?

Yes; Questionnaire results of students showed improved confidence in making value judgments as revealed in parent, student, teacher and principal questionnaire responses.

Students questionnaire results reveal that the majority of students responding were able to make individual value judgments related to the Program, the school and themselves.

Sixty-nine percent of students from requesting and 84% from participating schools indicated that they liked the Program very much, 3% of requesting and 3% of participating students indicated they did not like it at all and 30% of requesting compared to 23% of participating stated it was alright.

19% more students from requesting schools than from participating



schools indicated their preference of participating in the Program next year. Fourteen percent of students from participating schools indicated their desire not to participate in the Program compared to no requesting students indicating such preference. Only 26% requesting and 39% participating students indicated they may want to participate or indecision. Results indicated preference for not participating in the Program next year from the high user participating schools.

Students showed specific value judgments concerning their classes involved in The World Is Your Museum Project as compared to other classes. Ninety-nine percent of participating and 83% of requesting students thought they had a "good"teacher for their class. Sixty percent of participating students and 65% of requesting students liked their class involved in The World Is Your Museum much more than the other classes while 31% requesting and 43% participating thought it was about the same and 6% requesting and 6% participating liked it much less. More students from low user classes seemed to think the classes were about the same.

Students had definite opinions about changes in the Program.

Students in low user participating classes indicated

more suggestions of changes and there seems to be a direct

correlation between lowness of use and suggestion of changes.

The lowest user classes had more students suggesting changes

than the high user classes.



6. Were innovative kits and tours designed to enable student discovery of essential elements as they relate to everyday life?

Yes; Teachers related their involvement in development of kits with the Project Director to continually improve and develop kits and their themes related to specific essential elements in art as they relate to everyday life.

The World Is Your Museum Program developed and utilized curriculum materials and audio-visual kits to demonstrate to students and teachers, experiences which they could explore in art, in museums, art galleries and other cultural resources in the Washington, D.C. area; as well as, the various activities which students and teachers could develop to demonstrate perceptions of their experiences in art. (See Appendix B).

The Project Director, along with consultants and teachers in the Project, developed two media packages, consisting of curriculum kits, for utilization by classroom teachers.

Results of teacher questionnaire response show that 75% of requesting and 100% of participating teachers stated utilization of media packages and curriculum kits. The curriculum kits are a compilation of tapes, slides and recordings portraying specific themes through the art experiences of museum educators, teachers and students in the Program, which most vividly depict the activities and understandings in art which students and teachers can experience as participants in the Project.



Results of teacher questionnaires showed that 100% of participating and no requesting teachers were involved in the development of curriculum kits. Program data reveal that kits are developed through selection of photos and slides by various school art departments and museum libraries. These are duplicated, mounted and arranged, comprehensively and sequentially to portray themes relevant to the activities and experiences of The World Is Your Museum Project.

Program data further reveal that the media packages consist of two sets of kits designed to serve the following functions:

- The first media package consists of a one-kit slide tape presentation of the theme of the Project. This kit is a 100-slide 20-minute simulated presentation prepared for new students and teachers participating in the Program. This kit has been adapted for general audiences to a 5-minute 20-slide presentation.
- The second curriculum package consists of kits with central themes designed for classroom use as source materials for preparation for trips, contracted assignments, projects, and discussions. Also included in this set of kits is one set of slides portraying students' application of concepts and abilities acquired as a result of their participation in various program activities.

Media Package I:

Introductory Kit

The introductory kit is a collection of slides presenting



the viewer with an overview of The World Is Your Museum Program. The various museums and sites visited by program participants are represented showing some of the major collections. The kits present the concept of taking an educational tour and portrays follow-up educational activities by students and teachers.

Media Package II:

Classroom Resource Kits

Kit A: Museums

The central theme of this kit is Africa and early man. The kit shows a diverse collection of materials and objects exhibited by community museums related to various themes. The kit is an audio-visual essay on five (5) exhibits viewed by student participants on their museum tours. The kit includes 85 slides on the following:

Africa: This theme involved a visit to the Anacostia
Neighborhood Museum and is a total of 15 slides showing students
leaving school site, arriving at the Museum, receiving orientation to the Museum, and participating in presentations and observations at the Museum.

The Africa theme also involves a visit to the Frederick

Douglass Home at Cedar Hill and 6 slides depict the home and its
historic contents.

The next trip under the Africa theme is a visit to the Museum of African Art. Eleven slides in the kit show specific exhibit pieces and their history.

24



A visit to the National Gallery of Art's Christmas exhibit is a part of this theme. Twenty-one slides of the kit are devoted to this theme.

The Museum of Natural History is the next trip under the Africa theme. Seventeen slides showing man's evolution and the Museum's Gem collection are included in the kit.

The final trip under the Africa theme is a visit to the National Zoological Park. Fifteen slides in the kit reveal the various animals and their characteristics.

### Kit B: Collecting

The central theme of this kit is presenting students the relationship between the museum and the environment. A montage of neighborhood fixtures and found objects are compared to museum tour collections. The kit reinforces the student's application of his museum visit to everyday life. Students are required to relate environmental visuals to related museum experiences.

The kit includes 100 slides on the basic concepts of natural and man-made use of art media. The first 15 slides of the kit depict the concept vividly. Slides on visits made by various classes ranging from such sites as man-made islands to Rock Creek Park waterfall are shown.

A total of 30 slides depict artistic interpretations of natural things as well as students' interpretation of art media, such as sculpture, paintings, clay, and wood are pre-



sented. A major emphasis of this group of slides is the various artistic media for expressing things seen in nature.

Specific concepts of time and color in nature, patterns in nature, communication and their relationships to art are presented in a total of 31 slides with 14 additional slides representing interpretation of these concepts by students in "little museums", art exhibits, etc.

In keeping with the concept of time, 15 slides depict interpretation of Bicentennial themes in various art forms.

### Kit C: Relationships

The central theme of this kit is artistic use and interpretation of nomenclature utilized for classification of contrasting concepts such as light-dark, rough-smooth, etc.

The kit consists of 85 slides. Eleven slides depict spatial relationships, 6 slides show color and light relationships,

31 slides depict mathematic concepts and their relationship to art forms, 43 depict color and tactile relationships in art forms.

### Kit D: Miscellaneous Slides

This kit is a collection of slides which can be utilized by teachers for reinforcing any of the key concepts of the Program. They depict activities from how to prepare for and participate in a trip effectively, to, making primary and secondary colors. The kit contains a total of 110 slides and is continually changing as teachers contribute more slides with each trip.



Students were supplied with cameras on each trip and teachers submitted the various slides to the Project Director for reproduction. The Project Director continually selects appropriate slides for updating and improving each kit.

Trips which program participants and requesting teachers and students have taken this year are represented in Table

Participating and requesting schools went on a total of 79 trips.

A total of 21 trips were planned but cancelled or re-scheduled for various reasons.

# Program Dissemination/Diffusion

The dissemination of The World Is Your Museum to other schools, and classes and diffusion within those schools and classes is examined in summary in reference to specific questions.

1. Were a larger segment of students and teachers exposed to enriching art learning experiences?

Yes; Students increased by 500%, teachers increased by 450% over the previous year operation.

A total of 11 schools and 44 teachers and 1,117 students were involved in The World Is Your Museum Project this year.

(See Table 2), compared to 7 schools, 10 teachers and 247 students in the previous year. This is an increase of 4 schools, 34 teachers and 870 students.



Table 2 Summary of Students and Teachers Participating in Previous Years

	No.	of Tea	chers	No.	of Stud	dents
Name of School	73-74	74-75	75-76	73-74	74-75	75−7€
Cleveland	1	1	2	. 28	25	50
Hyde			4		· ·	100
Кеу.			4			92
Stoddert			4			102
Mann			4			99
Whittier	1	2	**	24	45	☆★
Barnard			12		•	329
Slowe	1	1	2 .	27	25	41
Logan	1	1	**	24	28	
Neval Thomas	1	1	4	29	26	58
Moten & Annex	1	2	б	25	55	174
Our Lady Queen of Peace	1	2	2	24	43	48
Hardy						24
TOTALS	7	10	44	181	247	1117

<sup>\*\*</sup>Could not participate this year, no art teacher



2. What was the level of teacher and student exposure to enriching art learning experiences?

The level of student and teacher exposure to enriching art learning experiences was varied but overall very high. A total of 79 trips were taken, teachers were involved in curriculum development and planning, students were exposed to a variety of pre-trip and post-trip related art experiences which improved their artistic abilities.

As shown in Table 1 on page 6, students and teachers went on a total of 79 trips.

The rank order of high user and low user participating and requesting schools is shown Figure 1 below, for all schools participating in The World Is Your Museum.

Those schools sampled show that the frequency in use was as follows:

Figure 1
High and Low Program Users

	Requesting	a a	Participa	ting
	User Schools	No. of Trips	User Schools	No. of Trips
ı.	Barnard	. 11	1. Cleveland	13
2.	Slowe	8 .	2. Our Lady Queen of Peace	11
3.	Key	7	3. Thomas	10.
4.	Hyde	5	4. Moten	9



### RECOMMENDATIONS

Recommendations as a result of this evaluation effort are delineated here in two areas. Specific recommendations are given related to program, then, those are given related to the evaluation effort.

Project Recommendations:

The following recommendations are made for The World Is Your Museum Project. These recommendations are made based on evaluation results and findings. They are:

- 1. The World Is Your Museum Project should be offered to other students in the District of Columbia Schools.
- 2. More Project staff are needed to monitor program activities adequately.
- 3. Systematic program implementation planning is needed between the Project staff and teachers with museum educators.
- 4. Parental involvement in the Project should be explored re: the contribution parents can make to program implementation and effects.
- 5. Development of a more comprehensive art experience program for other levels of child participation. Data revealed that participating students had reached their maximum with the curriculum provided. A comprehensive continuous program with possible interface with the High School of the Arts is evidenced as needed.

Project Evaluation Recommendations:

The recommendations below are made specifically related to Project evaluation:



- 1. Program evaluation should be done with a true experimental empirical design measuring specific art skills acquisition of students participating in the program against those who are not participants.
- 2. A more structured formative evaluation to give on-going feedback of the effectiveness of various program activities is needed.
  - 3. The Project should be evaluated for validation purposes.
- 4. The Public Schools should not duplicate another synonymous effort but utilize the evaluation finding of this Project to plan for any future programs in this area.



#### RESULTS OF EVALUATION

A total of six instruments were designed to solicit specific data on the four major variables and thirty-four sub-variables of this study. These were designed to collect information from students, parents, teachers, administrators, museum educators and the Project Director. Each instrument item was structured to solicit data on a sub-variable. The analysis of variables and sub-variables and the related items on each questionnaire is shown in Table 3.

After all instruments were administered, data for each item was tabulated as follows:

o Data was tabulated for participating and requesting responses by schools. The first tabulation was done in numerical and descriptive statistics using percentages for students responding to each item. Comparisons were then plotted for requesting schools and participating schools respectively by percentages. Schools were then ranked as high users and low users based on frequency of trips taken. (See Figure 1). Next comparisons were made on specific items representing the same variable for student responses and teacher responses. These responses were then correlated with administrators, parents, museum educators and project directors' responses on the same items, as appropriate.

The specific responses to each questionnaire item for students and teachers were presented in the Interim Report of this study, previously submitted to the Division of Research and Evaluation.



Table 3
Matrix of Variables & Sub-variables Related to
Questionnaire Item Responses (Analysis of Variance)

								ł
,			4	4			25 26	
				w	6	25	22	<ul> <li>Student Skill Expression</li> </ul>
					68	22	19	skills '
		•			1			- Student Project to show art
			•			21	re 18	<ul> <li>Best Skill Acquired Procedure</li> </ul>
			٠			19		ment
	·					•		- Class visits for reinforce-
١,						-	1	Person
	•					17 .	1,	- Skills supplied by Museum
						;	į	
٠.		٠			7a,b	16	13	-
						12	Ħ	Skill Building
								<ul> <li>Materials used for</li> </ul>
						01,11	,0,10	- Classroom Visotors
		5,4					,	- Vita aubhiten
					•	12	9	Vita sunnitad
		L				13	w	- Effectiveness of mai
	•	,					1118	2. Student Acquisition of Art Skills
1								
			•		-	~	30	<ul> <li>Extent of Program Success</li> </ul>
					•	•	;	
٠								tions by participating
3 ;		•				•	•	- College of demonstrate
3						۰	28	
					•		27	- Dates of "little museums"
				00			20,21	
٠.		•		)	7a,5		13	→ Trips Made
		•			1		<b>)</b>	Teachers
						t	71	- Ausistance Given
						ń.	3	Program Development
					•	. :		- Teacher Involvement In
			س			=	10	implementation
			-			·		- Chalactes to trogrem
		-	4			u	<b>2</b> 0	. Dy Others
	_							hy Orberts
		4					7	- Activities Implemented
								Objectives
•					6a	6	v	<ul><li>Accomplishment of</li></ul>
					•	14	4	<ul> <li>Assistance Requested</li> </ul>
	1	(	-		20	77	٠ ٨	- Curriculum Kits Supplied
	×	ىد				•	. <b>,</b> -	- Program Entry
				(0)				1. Frogram implementation
	×		(3_4_9)	(6.7)		*1	7	
	,						3	
	DIRECTOR	MUSEUM EDUCATORS	ADMINISTRATORS	PARENTS	STUDENTS	TEACHERS	TEA	VARIABLES
	LUZICAL							

Table 3 (Continued)

4. Program Effects (Dissemination/Diffusion) - Suggested Changes - Participation of other Classes - Desire to continue in Program - Program Objectives/Purpose - Effect on School - In-service effects	<ul> <li>3. Student Attitude Toward Art</li> <li>- Trips Liked Best</li> <li>- Trips Liked Least</li> <li>- School Interest</li> <li>- Self Attitude Change</li> <li>- Awareness of Art</li> </ul>	VARIABLES
9 .4 9 .4 17 20 29 1 31 5	R P 23 26 24 27	TEACHERS
9,10 9, 10	3 1,3,65 8,7b,6b	STUDENTS
<b>5. ⊢</b>	750	PARENTS
8;10 10 10 8 1 1 1 5, 7		ADMINISTRATORS
. 2		MUS EUM EDUCATORS
•		PROJECT DIRECTOR

The specific results of data analysis are presented here.

These results are presented to provide evidence of the four major variables (independent and dependent) operative in the Project.

- 1. Program Implementation;
- Student Acquisition of Art Skill;
- 3. Student Attitude Toward Art;
- Program Effects (Dissemination/Diffusion).

## 1. Program Implementation

The Program Implementation variable was analyzed into 13 related factors or sub-variables for questionnaire items structuring. The sub-variables or factors were:

- program entry
- curriculum kits supplied
- assistance requested (teachers)
- accomplishment of program objectives
- program activities implemented by others
- obstacles to program implementation (problems)
- teacher involvement in program development
- assistance given (teachers)
- trips made
- parent participation
- dates of "little museums"
- conducting of demonstrations by participating teachers
- extent of program success.



### Program Entry:

Program entry data was solicited from "requesting" teachers to determine whether or not they perceived themselves as actual program participants and the extent of dissemination/diffusion by the previous program participants. Data responses showed that 25% of requesting teachers "got involved" by request of the Project Director, 50% "got involved" through request of principal and 25% through other teachers participating. This data also substantiates the participation of "requesting" teachers and students. Further evidence of these findings were given by the Project Director in the Program Data. The results reveal that the program was implemented with the elements specified "participating" and "requesting" teachers and students.

## . Curriculum Kits Supplied:

The existence and availability of curriculum kits supplied to teachers involved in the program was new as a major indicator of program implementation level. The evaluator was viewed as a "necessary" ingredient to ensure program implementation. Data was solicited in this area on questionnaire items from requesting and participating teachers as well as museum educators and the Project Director. Data results from participating teachers reveal that all (100%) were supplied with curriculum kits while 50% of sampled requesting teachers stated that no kits were supplied. Responses to this questionnaire were compared with another item soliciting "what audio-visual kits requesting teachers utilized". All requesting teachers listed specific audio-visual kits (cameras etc.) utilized. This discrepancy could be an indicator that some



teachers already had an overabundance of materials and therefore needed none. The program data supplied by the Project Director revealed that <u>all</u> teachers involved were supplied with curriculum kits. Museum educators concurred that those schools visiting were supplied specific curriculum materials from their respective site.

Assistance Requested (teachers):

The fact that teachers did or did not request assistance with specific program needs is an indicator of program implementation level. Requesting and participating teachers were asked to supply data in this area. Their responses were matched with those supplied by the Project Director. Fifty percent of requesting teachers stated that they requested assistance, 25% stated that they did not and did everything themselves, while 25% stated that they knew nothing about this. Seventy-five percent of participating teachers stated that they requested assistance while 25% did not. Project Director data reveal that some assistance had been given every teacher involved. Many did not request it but some was anticipated as needed, based on previous program experiences.

Accomplishment of Program Objectives:

The extent to which project participants feel a project or program has accomplished its objectives is a clear indicator of program implementation level. Since teachers are the "implementers" of program elements and students are the "recipients" of program elements, these two groups were asked to supply data in this area. Fifty-five percent of requesting teachers felt the program



accomplished its objectives completely, 25% thought improvements were needed but the program was very worthwhile and 25% thought the program did not accomplish its objectives at all. One hundred percent of participating teachers thought the program accomplished its objectives completely. Students data showed that 80% of requesting and 95% of participating students actually recall making art projects related to program objectives accomplishment.

. Program Activities Implemented by Others:

Program objectives indicate presentations by others for new program participants as a program implementation strategy. Data solicited from requesting teachers and the Project Director indicated that 75% of requesting teachers had visitations and presentations by other personnel while 25% reported none.

Obstacles to Program Implementation (Problems):

Problems encountered by project personnel is viewed as an indicator of effectiveness and efficiency of program implementation strategies. Data solicited from teachers, administrators, museum educators and the Project Director reported the following: 75% of participating teachers reported no problems, while 25% stated too many teachers wanting to participate as a result of school being too large as a major problem. Requesting teachers reported that 50% had no problems, 25% reported slides were available but teachers were unable to use them (reason for this is not given), and, 25% stated they could not answer this question. Seventy-five percent of administrators stated no problems, while 25% stated, "Scheduling has been the only snag - freeing the art



instructor from class responsibilities to guide trips to museums."

The Project Director indicated that major obstacles to implementation were: (a) insensitivity of museum programs to children and child development skills development needs, (b) changes in program plans by building administrators, and (c) lack of adequate project personnel to monitor program activity.

Teacher Involvement in Program Development:

Teachers, administrators and the project director responded to questionnaire items on this factor. Results revealed that 100% of participating teachers were involved in development of kits and other curriculum materials for the program this year, while no requesting teachers reported involvement in this area. Seventy-five percent of the administrators reported teachers had no problems in program implementation, while 25% reported few problems. Project director program data substantiated specific process established for teachers' involvement in development of kits for program use.

Assistance Given (Teachers):

The amount of assistance given teachers during implementation of program activities is an indicator of program implementation effectiveness. One hundred percent of requesting teachers reported assistance given them in various areas while 100% of participating teachers reported assistance given as needed.

• Trips Made:

Trips made in this project are clear indicators of program implementation level. Requesting teachers reported trips as



follows:

School	Trips Made	Sample Teachers Reported
Barnard	11	8
Hyde	5	5
Key	7	7 .
Slowe	8	4

Participating teachers reported trips as follows:

School	Trips Made	Sample Teacher Reported
Cleveland	13	8
Moten	9	7
Neval Thomas	10	7
Our Lady Queen of Pea	ice ll	<i>⊶e</i> 2

Trips recorded were apparently made by other teachers in the school. Record of actual trips made was obtained from Project Directors' daily log. This data indicates that some teachers were higher users of the major program implementation resource (trips) than other. An analysis shows the following:

	40	
Lowest User:	Hyde	R
	Key	R
E.	Slowe	R
	Moten	P
	Neval Thomas	P
	Our Lady Queen of Peace	Р .
	Barnard	R
Highest User:	Cleveland	P



4 U

Further analysis shows high and low users for requesting and participating schools respectively.

Participating Requesting

Highest User: Cleveland Barnard

Our Lady

Queen of Peace Slowe

Neval Thomas Key

Lowest User: Moten Hyde

Complete analysis of trips taken by all schools participating are shown in Table 1, page 6.

## . Parent Participation:

One major program element indicated as a program implementation factor was parent participation. Data solicited from teachers, parents and the project director reveal that 100% of the requesting teachers had parent participation in trips, some had at least 2 parents on each trip. Seventy-five percent of participating teachers also indicated parent participation in every trip. Some indicated as many as 4 parents per trip. One teacher indicated no parents participated, that other teachers were included instead.

#### · Dates of "Little Museums"

Teacher data solicited on their implementation of "little museums" which were indicated as a major factor for measuring program implementation level. One hundred percent of the participating and 75% of requesting held "little museums".



. Conducting of Demonstrations by Participating Teachers:

Teachers were asked to give specific responses to

questionnaire items soliciting data on their conducting of in
staff development demonstrations as a program implementation

strategy. One hundred percent of participating and requesting

teachers indicated that they had not.

• Extent of Program Success:

Teacher and student opinions of program success indicated that all requesting and participating teachers thought the program was very successful. Euccessfulness of the program for students was viewed as their degree of enjoyment of the program. Eightyfour percent of participating students and 69% of requesting students liked the program very much.

# Student Acquisition of Art Skills

The Student Acquisition of Art Skills variable was analyzed into 13 related factors or sub-variables which could be further delineated into two categories as follows:

- A. Evidences of experiences for Art Skill Acquisition
  - kits utilized
  - classroom visitors
  - materials used for skill building
  - trips made
  - skills development activities supplied by museum personnel
  - other visitors supplied
  - class revisits to sites for reinforcement
  - best skill acquisition procedures.



## B. Evidences of Art Skill Acquisition

- effectiveness of materials
- student projects to show art skill acquisition
- student skill expressions (verbal, etc.)
- skills acquired
- areas of skill improvement.

# A. Evidences of Experiences for Art Skill Acquisition

## . Kits Utilized:

Teachers questionnaire results and program data supplied by the project director reveal that kits were supplied to and utilized by every teacher involved in the project. This would give evidence that students were supplied with the necessary skill acquisition experiences in the classroom. This study did not attempt to evaluate effectiveness of the curriculum materials related to acquisition of a specific skill although some implications of this relationship are given.

#### Classroom Visitors:

The nature and kind of classroom visitors and specific skills activities which each perform give evidence of experiences students were exposed to for skill acquisition. Teacher data reveal that 75% of requesting and participating classroom teachers had visitors carry out various art activities. Museum educators data also listed at least 2 visits from each site to a classroom.

#### Materials Used for Skill Building:

Materials were utilized for skill building experience for students as reflected in 100% of the responses of requesting and participating teachers.



## . Trips Made:

Students were provided opportunity to acquire skills through trips to various museums and related sites as evidenced by 100% of requesting and participating teacher responses and by students (80% requesting and 98% participating) listing of specific trips which they took and related art skill acquisitions demonstrated through projects, etc. Museum educators also verified specific number of trips made by each school as indicated previously in Table 1.

. Skills Supplied by Museum Person:

Teacher, museum educators and project director's data indicate that museum educators visited classrooms. Requesting teachers sited two visits, participating teachers cited four visits and museum educators cited no less than two visitors each to specific schools, some cited as many visits as requested.

. Class Revisits to Sites for Reinforcement:

Thirty-five percent requesting teachers indicated no reinforcement visits to sites, 25% of participating teachers indicated that class had visited some sites in previous program year.

. Best Skill Acquisition Procedures:

Responses were solicited from teachers on specific teaching procedures which seem to produce best results in students' acquisition of art skills. One hundred percent of requesting teachers indicated that the best results were produced when museum visitors came to class prior to students visiting the museum, or, when museum personnel were not available, use of kits



before visitation produced the next best results. Seventyfive percent of participating teachers indicated museum visits to classes prior to class visiting museum as producing the best results while 25% related that best results were produced with kit use prior to museum visits.

- B. Evidences of Skill Acquisition
  - Effectiveness of Materials:

The effects of materials presented students as evidenced through students verbal and non-verbal application of art experiences is one means of demonstrating art skill acquisitions. Teachers responded to specific questionnaire items to document their observation of effects of materials presented on students participating. Seventy-five percent of requesting and participating teachers project that the materials presented on the Zoo and the Museum of African Art were the most effective.

Student Projects to Show Art Skill Acquisition:

Teacher and student responses as well as program data from the Project Director were solicited and compared to document specific art skills presented by students as evidence of skill acquisition. One hundred percent of requesting and participating teachers listed specific projects done by students showing art skill acquisition. Specific projects listed were:

Art work - various media
Tape recordings
Slides
Paintings, sculpture crafts (ceramics, poster design)
Language - Research/communication skills
Compositions
Wrote Letters
Discussions
Scrapbooks
Made Clay Work
Making Learning Centers



## Skills Acquired:

Specific indicators of the skills acquired by students were solicited from teachers, parents and administrators. One hundred percent of requesting and participating teachers stated that students acquired and improved specific skills in the areas of writing, vocabulary, art, language development, reading, math, readiness skills, etc. Parents concurred, with 75% of them reporting improved skills in art, writing, reading, speaking, etc. Administrators also concurred, with 100% of them reporting that students in The World Is Your Museum Project gained more educational experiences because of the pre-preparation and follow-up given each trip or learning area.

# 3. Student Attitude Toward and Awareness of Art

The Student Attitude Toward and Awareness of Art variable was analyzed into five sub-variables for questionnaire item structuring. The sub-variables or factors were:

- trips liked best
- school interest change
- self attitude change
- awareness of art.
- . Trips Liked Best:

Student and teacher were asked specific items on this variable. Students expressed definite attitude toward art and art experiences. The majority of requesting students expressed more liking Frederick Douglass Home and the Zoo experiences while the majority of participating students expressed preference for



the pictures and painting of the Art Galleries. Teachers reported that requesting students liked the Silk Screen Workshop of the Corcoran Art Gallery best.

Trips Liked Least:

Teachers and students were asked specific items on this variable. Students did not express a dislike for any particular trip. However, teachers stated that requesting students least enjoyed the Frie Museum because they weren't allowed to touch or climb onto anything, and participating students least enjoyed Officer Friendly and others didn't enjoy trips they had been on before.

Student School Interest Improvement:

Students and parents were asked to respond to items on this variable. School interest for students was defined as child's like or dislike for the Project, desire to be in program next year, like or dislike for The World Is Your Museum class as compared to others, opinion of class teachers. For requesting students 69% stated they enjoyed the program very much, 74% stated they wanted to be in the Program next year, 65% stated they like the class much more than other classes, and 83% stated they had a "good" teacher for this class. For participating students, 84% enjoyed the Project very much, 55% wanted to be in the Program next year, 60% liked this class much more than other classes and 99% thought they had a "good" teacher for the class. Parents results showed that 78% reported improved attitude and interest in school.



Student Self Attitude Change:

Parents were asked to respond to this variable 68% of parents reported that a child seems to understand him/herself and others better, and 16% reported child gets along better with other children.

Student Awareness of Art:

Students and parents responded to items on this variable.

Students reported on specific trips and art experiences give

evidence of their increased awareness of art. Ninety-five percent

of all students named specific art experiences which they had.

Parents report that children are more aware of art through their

talking at home about trips which they took, interesting visitors

from museums, etc.

## 4. Program Effects (Dissemination/Diffusion)

The major variable program effects was analyzed into six sub-variables or factors, for structuring specific question-naire items. The sub-variables were:

- Suggested program changes
- Participation of requesting classes
- Desire to continue program participation
- Knowledge of program objectives/purpose
- Effects on school
- In-service effects.
- . Suggested Program Changes

Responses on recommendations for program changes were solicited from students, teachers, parents, administrators, museum educators and the Project Directors. Fifty percent of requesting



teachers suggested better preparation before field trips, 25% suggested better organization of material dissemination and 25% of requesting and participating teachers suggested that teh program was ample as it is because there were "ample supplies sent over and buses were on time." Fifty percent of participating teachers suggested that the program be extended to more classes, that more trips be designed and that "a specific time for follow-up after trips to museums be provided (this is school-related)." Forty-two percent of requesting students had no suggested program changes, and 28% suggested more trips, while 78% of participating stated no suggested changes. Parents suggested they would like to see more trips, a year round program, more students participating, children bringing home materials related to their trips, continuation of the program and more parental involvement. Administrators suggested that they would like to see all classes involved in the program, more choices of places to visit, more parent involvement, and 50% stated no changes. Museum educators suggested the following:

- 1. Museum educators contacts with the Project are mainly for reservation confirmations. They suggest that a scheduled time at the beginning of the year to meet with the Project Director to outline program activities for the year would open communication lines more and help the program to be more effective;
- 2. That periodic follow-up meetings be scheduled for feedback, etc.
- 3. That a publication (booklet) be designed to introduce children to museums/art. The Project Director had three major



#### suggestions:

- a. That a more open and cordial relationship be established with museum and schools;
- b. That more program support from within the Public Schools is needed;
- c. That the Project be expanded to more children and more Project personnel be supported.
- . Participation of Requesting Classes:

Table 2 shows compilation of program participants for the three years of program year. An increase of approximately 800 students and 34 teachers is shown. These figures support the fact that the program was effective for a larger population. As shown in previous data, participation at a higher level is desired.

Table 4 shows specific classes which were requesting classes by school.

. Desire of Those Involved to Continue in Program:

Teachers' and students' desire to continue in the program are clear indicators of the effect of the program on its participants. Teacher data revealed that 100% of requesting and participating teachers desired continuing program participation, while student data revealed that 74% of requesting students and only 55% of participating students definitely wanted to participate in the program next year. Fourteen percent of participating students did not want to participate and 26% of requesting and 39% of participating students were undecided.

. Knowledge of Program Objectives/Purpose:

The effects of a program can be measured by the extent to



Participating and Requesting Schools and Classes Involved in the Project 1975-76 School Year

Table 4

		VIII	VII	VI	<	IV	III	II &	•		ı	WARD
TOTALS	Eastern Senior Figh School	Our Lady Queen of Peace	Moten & Annex	Neyal Thomas	Slove	Barnard	Mann Hardy/Jr.High	Stoddert		Fillmore Complex	Cleveland 8th & T Sts.N.W.	SCHOOLS
	æ	ט	. טי	ק	ď	<b>ж</b> ж	æ	78	20 20		ש	REQUESTING/ PARTICIPATING
44	Has requested & utilized curriculum materials	2	6 .	4.	2	12	Students come to Fillmore Resource Center	4	Ą	Å	2	NO. OF TEACHER(S)
į		ט יט י		. P	ים די	æ		æ	R	RJ.	ים	ncounsting/ PARTICIPATING
		2nd & 3rd 2nd	4th 1st 3rd	3rd 4th	3rd	lst - 6th	7th	4th & 5th	2	4th & 5th	×	GRADE LEVEL(S)
1117		25 23	174	28	20	300	24	99	102	100	50	NO. OF STUDENTS



which its participants and others involved with it know the program objectives. Teachers, parents, administrators and museum educators were asked their perception of the objectives of The World Is Your Museum Project. All teachers, parents, administrators and museum educators were able to state at least three program objectives. The prevalent ones stated were:

- a. To expand the child's awareness of art in the past, present and the world around him;
- b. To increase students' knowledge of art; and
- c. To improve reading and language skills.
- Effects on Schools:

Administrators reported that the program had affected their schools in the following ways:

- 1. Children who were not participating wanted to do so.
- Teachers also requested participation.
- In-service Effects:

Teacher data revealed that inservice activities conducted were effective for requesting and participating teachers.

Teachers stated that in-service activities were well planned, productive, very educational, and interesting and informative.



PART II



#### PROGRAM OVERVIEW

The World Is Your Museum Project has been operational for three years involving a total of 13 schools within the District of Columbia. The Project has involved a total of approximately 14 teachers and 1,545 students during its three years of operation.

The Project represents an innovative program in creative learning experiences in the arts for pupils in the District of Columbia. The Project is a joint endeavor by the Art Department of the District's Public Schools in cooperation with area museum educators to implement a pilot program of experience and exploration in art.

The initial World Is Your Museum pilot program involved eight (8) public and two (2) non-public elementary art classes (Grades K-5) drawn from each of the eight (8) school board wards of the D.C. Public Schools. (See Appendix D).

The D.C. Public Schools Art Department expanded the program to include some secondary students during the 1974-75 operational year. The program was further expanded to teachers who requested to participate this operational year 1975-76 on a city-wide basis. A larger segment of the student population was exposed to enriching art learning experiences through the introduction and effective application of a new learning package consisting of art and museum related filmstrips, tapes and teacher guides.



The Program is designed to place emphasis on expanding student perception and establishing cognitive and visual relationships between encounter concepts and objects, through bringing museums into the classroom, and innovative museum tours related directly to specially designed audio-visual classroom curriculum kits.

Art related materials, and learning packages are utilized in art and media demonstration workshops to involve teachers in the Program in creating "little museums" in their respective schools. This has resulted in the development of new demonstration learning packages for all ages and grade levels and in schools throughout the city.

The primary objectives of the Program are:

- 1. Pupils will develop positive attitudes and interests toward the arts as reflected through their art activities in school and their own reports of their attitudes and interests.
- 2. Students will experience art as a means of communicating man's ideas throughout civilization as well as a vital part of his contemporary life.
- 3. Pupils will learn to maximize their visual acuity through their process of selective comprehension based on a broad range of esthetic experiences at a satisfactory level established by the teacher as determined by oral and written reviews of students after exposure to esthetic experiences and by student, parent, and teacher questionnaires.
  - 4. Pupils will progress in the complex relationship



between seeing and thinking as measured by the developing and strengthening of their verbal and non-verbal skills and by their demonstrated ability to create and explain their projects at a pre-determined level by the teacher and project director.

5. Pupils and parents will come together in a unique learning situation that will increase the pupil's confidence and enable him to make individual value judgments in relation

his school, family, and the community as measured by positive responses given as a result of administration of a student and parent questionnaire, and observation of appropriate behavior.

- 6. The faculty and staff will develop audio-visual curriculum kits and innovative tours designed to enable the student's discovery of essential elements, such as color, form, and composition, as they relate to everyday life as measured by the student's satisfactory participation and ability to select and demonstrate colors, forms, and composition in a practical setting.
- 7. A larger segment of students and teachers will be exposed to enriching art learning experiences through the introduction and effective application of program elements as measured by teachers' judgments and utilization of new learning packages.

The World Is Your Museum Project is directed by a Project
Director along with a part-time media specialist and a clerktypist, and teachers and principals of various schools partici-

pating in the Project.

The effectiveness of the Program in implementing its stated objectives and in disseminating and replicating its program elements were assessed and documented by this evaluation effort.

State of the same

PART II



#### EVALUATION DESIGN

The objectives of this evaluation are:

- To identify the audio-visual kits and innovative tours designed by teachers and develop a roster by school.
- 2. To determine the effect of program on the student's artistic achievement as measured through documentation of student opinion of satisfactory participation and analysis of the Creativity Test, through a follow-up questionnaire to students previously participating in the program and through analysis of scholastic aptitude test scores.
- 3. To measure the effectiveness of various audio-visual kits and innovative tours on student's ability through them to select and demonstrate colors, forms, and composition in a practical setting (e.g., "little museum" in schools) -- student's works in the arts.
- To identify new art teachers and students who have requested and are utilizing the art and media workshops.
- 5. To determine the effectiveness of the various audiovisual kits and innovative tours on additional teachers-students, involved in the project.
- 6. To make appropriate recommendations based on findings.
- 7. To determine the effectiveness of the program on students, parents and the community through parent questionnaire and ratings of participation.
- 8. To determine the effectiveness of art and media workshops on teachers through opinions and follow-up utilization of workshop content.
- 9. To evaluate the effectiveness of the new learning packages through teacher use and request for assistance in creating "little museums".

These objectives reflect a summative quasi-experimental research design to determine the effectiveness of The World Is Your Museum Program in providing art experiences that enhance the art achievement of children in the District of Columbia Schools, public and



private. The hypotheses of this study are as follows:

- H<sub>O</sub> Children provided more innovative experiences in art will show no greater skills in acquisition and application of art concepts than children provided less innovative experiences in art.
- HA Children will show greater skill in the application of art concepts to the degree that they are provided innovative art experiences.

The factors analyzed related to art achievement are defined in the objectives of the program as: (1) student attitude and interest in the arts, (2) student experiences in art, (3) student value judgements, (4) student interpretation of art experiences. Indices of these factors were student responses, teacher responses, exhibits, trips taken, etc., parent participation records, principal perceptions and program data (high users vs. low users), the Project Director's records and activities, and museum educators' perception of Program effectiveness. The evaluation design is a treatment post test design as follows:

- x represents treatment or program activities
- o represents test(s) of program effectiveness
- --- represents intact groups
- R represents random sampling.

The statistical design of this evaluation may be represented by the following:

$$\begin{array}{cccc} R_1 & X_1 & O_1 \\ \hline R_2 & X_2 & O_2 \end{array}$$

- R<sub>1</sub> represents participating classes, teachers and students;
- R<sub>2</sub> represents requesting classes, teachers and students;



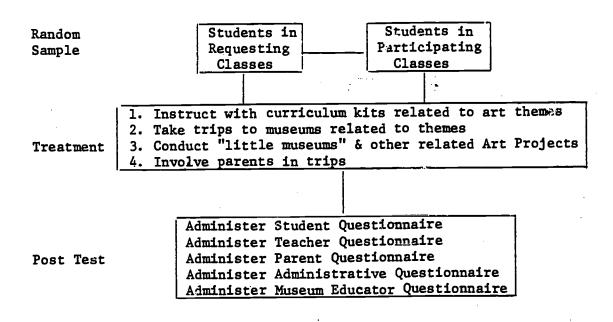
- x<sub>1</sub> represents program activities implemented by
   participating classes, teachers and students
   (trips, etc.)
- X<sub>2</sub> represents program activities implemented by requesting classes
- O<sub>1</sub> represents testing of program effectiveness in participating classes
- O<sub>2</sub> represents the testing of program effectiveness in requesting classes.

Since requesting students are not a true <u>control</u> group, this evaluation design is quasi-experimental. A true experimental design would measure the art achievement of all students participating in the World Is Your Museum compared to other students not participating.

The paradigm for the research study is represented in Figure 2.

Figure 2

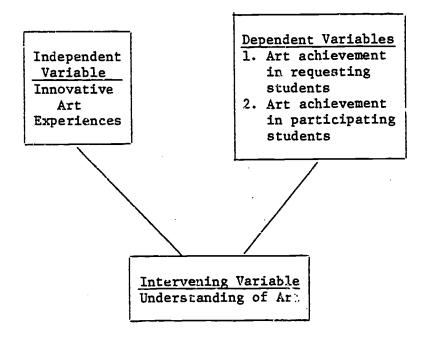
Research Paradigm for Evaluation Study of The World Is Your Museum Project





The variables being tested in this study are as follows:

Figure 3
Variables of this Evaluation Study





Sampling Plan and Procedures:

Eleven schools participated in The World Is Your Museum Project this year (1975-1976). The Project Director, Project Officer and Evaluators met to decide what population of schools participating were appropriate for evaluation sampling purposes. The schools were classified into participating schools (those schools participating in the Program more than one year) and requesting schools (those schools requesting participating in the Program.)\* It was agreed that 4 schools (requesting) with requesting classrooms would be selected for sampling, and 4 schools (participating) with a participating classroom each would be sampled. This sampling plan would give data on teachers, students, parents and the principal of the sampled school.

Student Population and Sample:

Figure 4 gives the analysis of the student population in the Project and the sample drawn for this evaluation study. In stratified sampling, a researcher attempt was made to maintain the same proportionality on stratified parameters in the sample as occur in the population. Thus, the representativeness of sample in terms of the population may be specified in terms of sampling error, acceptable confidence level, and distribution of a stratification parameter.

<sup>\*</sup>NOTE: Requesting schools had at least one teacher who had requested to be in the Program. Participating schools had at least one teacher who had participated in the Program. Schools were identified as requesting or participating based on the Program Director's perception of the best requesting and participating classroom.



Figure 4 THE WORLD IS YOUR MUSEUM Student Population and Sample for Evaluation Requesting Schools: Grade Population Sample 22 1. Hyde lst 35 22 Barnard 29 2. lst 22 3. Slowe Dr6 27 22 25 4. Key 5th 88 TOTAL 116 Participating Schools: 1. Our Lady Queen 2nd & of Peace 3rd 44 28 27 24 2. Moten 4th 17 24 3. Cleveland K 30 Neval Thomas 3rd TOTAL 125 96 TOTALS 241 184

In this evaluation study a single dichotomous stratification parameter is employed (requesting - participating) and with random sampling within each category. Therefore, the formula given below was used to determine sample size suitable for obtaining sample representativeness.

$$N = (z/e)^2(p)(1-p)$$

A 90% confidence level was utilized.

A total of 184 students responded to the study instrument.



This represents approximately 10% of the total population of students in the Project; 25% of the participating student population and 12% of the requesting student population. The classrooms sampled represent 10% of the total requesting classrooms in the Project and 31% of the participating classrooms in the Project.

Teacher Population and Sample:

Only teachers of the classrooms of the students sampled were administered the teacher questionnaire. This represents 10% of the teaching population for requesting teachers and 50% of the teaching population for participating teachers.

Other Populations:

The principals of each requesting school and each participating school were administered the principal questionnaire.

Parent questionnaires were administered to only one participating school.

All museum educators were administered the Museum Interview Instrument by phone. Figure 5 represents all populations and samples utilized in the Project in addition to students.

Figure 5
Populations and Samples
Utilized in the Project
(Other than Students)

	N(Fopulation)	S(Sample)
Teacher	<b>*</b> 8	8
Administrators	8	4
Museum Educators	. 9	8



The evaluation team as a result of discussions, observations, and review of program activities, developed the following instruments to answer the respective evaluation questions posed under each. Instruments utilized are shown in Appendix C.

#### 1. Student Questionnaire:

How do students perceive the Program?

How do students compare The World Is Your Museum classes with other classes?

Do students desire to continue in the Program?

What specific program activities made the greatest impact on students?

Do students perceive their translations of museum experiences?

What changes do students suggest to make the Program more effective?

# 2. Teacher Questionnaire (Requesting):

What is the requesting teacher's perception of how they got involved in the Program?

What curriculum materials, kits and other resources were supplied requesting teachers?

What is teacher's perception of Program accomplishments?

What problems did requesting teachers encounter in the Program?

What changes do requesting teachers recommend for improving the Program?

What was the level of program involvement of requesting teachers?

What educational techniques and methodologies utilized by teachers in the Program were more effective?

What was the level of parent involvement with requesting teachers?



In the opinion of requesting teachers, what impact does the Program have on children in their classrooms?

What do requesting teachers perceive as the objective of the Program?

3. Teacher Questionnaire (Participating):

Do teachers who have participated in the Program desire to continue their participation?

How successful do participating teachers think the Program was this year?

What problems did participating teachers encounter with the Program this year?

What changes do participating teachers recommend for the Program?

What do participating teachers perceive as the objective of the Program?

What was the level of program participation for each participating teacher?

What resources were provided to, utilized by and developed with input from participating teachers?

What educational techniques and methodologies utilized by teachers in the Program were more effective?

What do participating teachers feel the impact of the Program is on the children in their classroom?

What was the level of parent involvement with participating teachers?

4. Principal Questionnaire:

What do principals perceive as the purpose of the Project?

What effect do principals feel the Project has had on students, teachers, parents and the school in general?

How effective do principals view the implementation of Project activities and what related problems have they encountered?





How do principals view the educational effectiveness of the activities of this Project as compared to other similar activities in their schools (e.g., trips)?

What changes do principals recommend in the Program?

### 5. Parent Questionnaire:

What do parents perceive as the purpose of the Program?

Do parents see beh ioral changes in their children as a result of their participation in the Project?

Do children communicate with parents and other family members about Program activities?

Do parents feel a more positive relationship with the school, as a result of the Project or their participation in it?

What suggestions do parents have for improving the Project and for increasing parent involvement in it?

#### 6. Museum Questionnaire (Interview):

What do museum educators perceive as the purpose of the Program?

What accomplishments do museum educators feel the Program has had related to their respective museum or sites?

What impact do museum educators feel the Program has had on children?

What suggestions do museum educators have for improved program effectiveness?

Do museum educators feel the Program should expand?

How do museum educators feel a more effective relationship can be established for improving program effectiveness?



## DATA COLLECTION, CODIFICATION AND ANALYSES

## Data Collection:

The data collection schedule is shown in Table 5. Some classes were re-scheduled to accommodate trips, holidays, etc.

#### Data Codification:

All data was codified in numerical and statistical nomenclature. Results were tabulated for each item and sub-item. Data tabulations were expressed in summative rating or Likert scales, and cumulative or Guttman scales.

Table 5
THE WORLD IS YOUR MUSEUM
Data Collection Schedule

				<u> </u>		
Name of Data Gatherer	Date	School Site	Teacher	Number of Students	Time	Instruments to be Administered
Henry/Lawton	WEEK NO. 1 May 4, 1976	Key Elementary Hurstter & Dana Pl. N.W.	Mrs. Nesbitt		1:00PM	Teacher Inquiry Student Inquiry
Henry/ Martin	May 10,1976 May 7, 1976	Hyde Elementari O Btwn.32&33 NW Slowe Elementary 14th&Jackson NE	Mrs. Butler Mrs.H.Johnson		1:00PM 10:00AM	•
Henry/ Wright	WEEK NO. 2 May 10, 1976	Barnard Elem. Decatur Between 4 & 5 NW	Ms.Carpenter		1:15PM	Teacher Inquiry Student Inquiry
Henry	May 11	Cleveland Elem. 8 & T NW	Mrs.Braxton		10:00AM	Teacher Inquir
Henry/ Lawton	May 12,1976	Moten Elementary Elvans & Morris Rd.SE	Mrs.H.Wallace		10:00AM	Teacher Inquir Student Inquir
Henry/ Martin	May 13,1976	Thomas Elem. Anacostia & Grant, NE	Mr. Boone		10:00AM	Teacher Inquir Student Inquir
Henry/ Lawton	May 14	Our Lady Queen of Peace 3740 Ely Pl.SE	Mrs.Kornegay		1:00PM	Teacher Inquir Student Inquir



Results of Data Tabulations:

The results of data codification and tabulation for student and teacher questionnaires are presented in Part I of this report.

Data Analyses:

Data was further analyzed using descriptive statistics such as frequencies, percentages, means, standard deviations, etc.

Student data was cross-tabulated by primary (participating classes) versus secondary (requesting classes) groups. For the secondary group (requesting classes), students were divided into sub-groups in accordance with the teachers' actual level of utilization (e.g., high users vs. low users) of the kits, trips and other materials.

The tests of statistical significance of differences include the Analysis of Variance, "t" test, "z" test, Chi square., etc. correlation and others. Appropriate ones were utilized.

These analyses reveal the impact of the program on students having various levels of experience and participation in the program. Teachers' and Project Director's data provided the information for assessing the diffusion/dissemination dimensions of the program. These analyses are reported in Section 1 of this report "Evaluation Results".



#### **DELIMITATIONS**

The delimitations of this evaluation effort were as follows:

- 1. The time allotted to perform the evaluation was not adequate therefore problems in scheduling, analysis of data, data collection, etc. occurred which were the result of inadequate time.
- 2. Teacher and principals were not fully aware of the purpose and importance of evaluation to educational programming.





#### **IMPLICATIONS**


The study's results and findings show the following implications:

- 1. The results of data give implication for the development of an art experience program of this nature at all school levels. One that interfaces with the existing art program.
- 2. Development of comprehensive curricula for art skills in this area is implied.
- 3. Data gave impetus to the involvement of more teachers and students.
- 4. The study itself gave specific implication to the need for further studies to look at the logistical needs of a program of this nature, and the role of parents, curriculum needs, staffing and staff development needs, and, the research needs (formative and summative of such a program, e.g., variable, stratification, etc.).



APPENDIX A
Program Description





The World Is Your Museum, a creative ESEA Title III art and museum oriented program in the D. C. Public Schools has completed its second successful year. It has been recommended for continuation by catholic and public school principals, museum and art gallery educators, parents, classroom teachers and students.

In FY-74 more than 300 elementary pupils K through 5th grades representing one art class from each city ward and one non-public school, Our Lady Queen of Peace, were involved in over 100 pre-planned explorations to area museums and art galleries. In the Fy-75, approximately 1275 students participated from grades K through 8 in Phase II of the project.

The World Is Your Museum operated out of Region II under Dr. Dorothy Johnson during FY-75 and will continue its operation in FY-76 from the Lemuel Penn Center at 1709 3rd Street, N. E. 4th floor.

Proposing innovative educational practices and a creative supplement to existing educational programs, it uses art as a tool in furthering academic achievement.

#### Major Objectives:

 The pupil will learn to maximize visual acuity through his process of selective comprehension based on a broad range of esthetic experiences at a satisfactory level established by the teacher as determined by oral and written reviews of students after exposure to esthetic experience & by student, parent, and teacher questionnaires.

- 2. The pupil will progress in the complex relationship between seeing and thinking, i.e.: focus his perceptions, which will develop and strengthen simultaneously his verbal and non-verbal skills: academic achievement as demonstrated by his ability to create and explain his project based upon what he has seen and learned at a satisfactory predetermined level by teacher and project director.
- 3. The pupil will experience art as a means of communicating man's ideas throughout civilization as well as a vital part of his contemporary life as measured by his ability to compare early communication with that of today. This may be examined by projects created by students, oral examinations, parent observations and questionnaires.
- 4. The pupil and parent will come together in a unique learning situation which will increase the pupil's confidence and enable him to make individual value judgements in relation to his school, family, and the community as measured by the positive responses compared to unfavorable responses through administration of a student and parent questionnaire, and observation of appropriate behavior.
- 5. A series of audio visual curriculum kits and innovative tours will be designed which will enable the pupil to discover such essential elements as color, form, and composition as they relate to everyday life as measured by the student's satisfactory participation and ability to select and demonstrate colors, forms, and composition in a practical setting.
- 6. A larger segment of the student population as compared to previous years will be exposed to enriching art learning experiences through the introduction and effective application as measured by teacher judgement and utilization of a new learning package consisting of art and museum related filmstrips, tapes, and teacher guides.

#### Funding Levels

FY-1974

FY 1975

FY 1976

Museums gave demonstrations in classrooms and art and classroom teachers used sildes and tapes to prepare students for outurn visits to museums and art galleries.

Parents participated in field wrips and workshop sessions on an equal basis with pupils. Other activities includes: Nour orientation workshops for teachers at the Educational Media Contar, D. C. Public Schools; classroom workshops in clay and other art media in participating schools; media workshops for teachers in the program; lectures for the there by visiting area artists and film - makers; two filmed workshop decreases at lons in the private art studio of the project director; student participation in two art exhibits at the Anacostia Neighborhood Museum; viewless and judging follow-up art works in filtle museum" art shows in individual project schools with representatives from the Office of Research and Evaluation, D.C. Public Schools;

Teacher and student of estionnaires were completed in June, 1975 and special awards were made to schools completing two years of successful service to the project. Classroom and art teachers were awarded plaques and certificates for outstanding participation for FY 1975.

If you are interested in joining our project or what more information, feel free to call this number: (629 5185 or 629 5184) or write to:

THE WORLD IS YOUR MUSEUM LEMUEL PENN CENTER C/O EDUCATIONAL MEDIA CENTER 1709 3rd St., N. E. 4th Floor Washington, D. C. 20002 APPENDIX B

Description of Kits and Media

"THE WORLD IS YOUR MUSEUM"

ESEA Title III Federal Programs

Art Project, D.C. Public Schools

Project Director GEORGIA M. JESSUP

KIT.A. Museums. This kit intends to show the diversity of materials and objects that community museums collect. It offers an audiovisual essay on five exhibits viewed by student participants on their museum tours. Students will compare new objects to those they have already seen and develop composite drawings of their favorites showing what they have in common.

This kit includes 85 slides and an additional 15 slides (marked S-1 thru S-15) to be used as a supplement to show how art works in a kindergarten class were used to follow-up museum tours.



## KIT A. "CUR VISIT TO THE

# SMITHSONIAN'S ANACOSTIA NEIGHBORHOOD MUSEUM" (15 Slides)

#### THEME AFRICA

- A-1 Thomas School boarding Metro
- A-2 Anxious faces ready to leave
- A-3 On Route
- A-4 Front view of the Anacostia Neighborhood Museum
- A-5 Meeting George, the Museum Mascot (Parrot)
- A-6 Slowe and Thomas listen attentively
- A-7 Ms. Zora Martin with flannelboard demonstration and history of the Black Man from Africa to America.
- A-8 Artists tell the story in Murals
- A-9 Mural, Black Man in Slavery
- A-10 Mural in "People's Park" adjoining the Museum by artist Larry Thomas
- A-11 African Sculptures on display in the Museum Exhibit hall
- A-12 African gameboard, "Gio", from Liberia
- A-13 Drum, from Baule, Ivory Coast
- A-14 Artist William Battle's mural on walls of the People's Park
- A-15 Mural by the Museum's former artist-in-Residence, Georgia Jessup depicting diversity of exhibits offered by the museum

We toured the Frederick Douglas Home at Cedar Hi . n Anacostia which operates through the National Parks Service (6 Slides)

- A-16 Front view of Frederick Douglas' Home on a cloudy day
- A-17 An unusual hat rack in the entrance hall
- A-1 Douglas' Dining room, original furnishings and decor
- A-19 Frederick Douglas slept here
- A-20 Frederick Douglas' washstand, detail from his bedroom
- A-21 Memorabilia on display in Frederick Douglas' office at Cedar Hill

Our class went to the Museum of African Art. a place where Frederick Douglas also lived during his lifetime.
(12 Slides)

- A-22 Front view of the Museum of African Art on A St., N.E.
- A-23 Mr. Adeyemi, Nigerian lecturer greets us in one of the Exhibit rooms.
- A-24 Mr. "A" involves students in demonstration lecture on African musical instruments.
- A-25 Kente Cloth, Ghana
- A-26 Chief's stool Dogon, Mali
- A-27 Chief's chair, Senufo, Ivory Coast
- A-28 Box, spoon and weights, Ashanti, Ghana
- A-30 Antelope headpiece, Bambara, Mali
- A-31 Helmet, MASK. Bapende, Congo (Kinshasa



**7**9

- A-32 Dance Mask. Bakuba, Congo (Kinshasa)
- A-33 Mask, Ngere, Liberia

In December we visited the National Gallery of Art where we saw painting that told the story of Christmas.

- A-34 Front view of the National Gallery of Art
- A-35 Class seated for lecture by Gallery docents
- A-36 "The Visitation," by Piero Di Cosimo, the Saints, C. 1480.
- A-37 "The Visitation," Piero Di Cosimo, detail of St. Anthony
- A-38 "The Visitation," Piero Di Cosimo, more detail
- A-39 "The visitation," Piero Di Cosimo, Mary's head
- A-40 "The Visitation," Piero Di Cosimo, Elizabeth's head
- A-41 "Visitation, "Piero Di Cosimo, detail of the left side
- A-42 "Visitation, "Piero Di Cosimo, detail showing St. Nicholas
- A-43 "Flight Into Egypt," by Carpaggio C. 1500
- A-44 "The annunciation," by Masolino c. 1425 30
- A-45 "The Annunciation," Masolino, detail
- A-46 "The Annunciation," Masolino, detail showing the virgin
- A-47 "The Adoration of the MAGI, by Fra Angelico and Fra Lippie C. 1445
- A-48 "The Adoration of the MAGI, Fra Angelico and Fra Lippi Cont'd.
- A-49 "The Adoration of the Magi, (Cont'd.) Center detail
- A-50 "Adoration," by Benevenuto Di Giovanni, C. 1470 detail of top of work
- A-51 "Adoration, by B. Di Giovanni (Cont'd) detail of the Madonna and child





- A-51 "Adoration, (Cont'd.) showing detail of Joseph and Animals, by Di. Giovanni
- A-52 "Adoration, by B. Di Giovanni (Cont'd.) detail of the Madonna and child
- A-53 "Adoration," B. Di Giovanni (Cont'd.) full view.

At the Museum of Natural History we saw how Early Man lived.

- A-54 Our class enters the "Elephant Room" or Rotunda of the Museum of Natural History.
- A-55 Varied types of man native to each region of the earth
- A-56 Compansion of skeletal types from animal to man.
- A-57 Actual Mummified carcus of ancient man.
- A-58 Early South American sculpture

The em ollection from the Museum of Natural History

- A-59 Opals on display
- A-60 Jade carvings from China
- A-61 The 138.7 Carat Rosser Reeves Star Ruby. (related to the Red Color theme.)
- A-62 Uncut rubies found in Burma and 5 small rubies from Ceylon
- A-63 Statues carved from Coral and Amber.
- A-64 Blue Sapphire, "The Star of India," weighs 330 carats
- A-65 The Eugeme Blue Diamond weighs 31 Carats, presented to Smithsonian by Ms. Marjorie Meriwether Post
- A-66 A blue Topaz, weighs 3,273 carats from Brazil.
- A-67 The golden Beryl, largest known, weishs 2,054 carats from Brazil.
- A-68 A formation of <u>Sphenes</u> (yellow), from Switzerland, and a large rare <u>Sinhalste</u>.
- A-69 Citrines from Brazil, one 278 carats and another 783 carats, and a 90 carat dark smoky quartz.



A-70 Ivory Carving, 2 ft. tall from China, carved from a fossil mammath tusk.

The World Is Your Museum Class went to the National Zoological Park, another branch of the Smithsonian Institution.

- A-71 Giant Anteater
- A-72 Polar Bear
- A-73 Golden Marmoset
- A-74 Giraffe
- A-75 Zebra
- A-76 Sloth Bear
- A-77 Gorilla
- A-78 Asian Elephant
- A-79 Red Kangaroo
- A-80 Nile Hippotamus
- A-81 Chimpanzee
- A-82 Black Rhinoceros
- A-83 Giant Panda
- A-84 Reindeer
- A-85 Jaguar



KIT .B. Collecting

This kit will concentrate on expanding the museum's walls to the students' home and community. A montage of neighborhood fixtures and found objects will be compared with the museum collections on their tours. The student will realize that he must not stop searching for things when he leaves the museum, that he can find similar objects, shapes, and colors by exploring his own world. Students will be asked to identify the visuals and asked to relate their neighborhood finds to museum collections.

#### KIT B. COLLECTING

- B-1. THOMAS SCHOOL WAITING FOR BUS.
- B-2. CLEVELAND SCHOOL BOARDING METRG.
- B-3. MR. YAGER'S CLASS ON METRO.
- B-4. ENROUTE TO COMMUNITY EXPLORATIONS.
- B-5. THE MARINA (NATURAL WATERS).
- B-6. ROCK CREEK PARK WATERFALL (NATURE).
- B-7. THE WILSON LINE ON THE POTOMAC.
- B-8. MAN-MADE ISLANDS.
- B-9. TIDAL BASIN (MAN-MADE POOL).
- B-10. NEIGHBORHOOD POOL (MAN-MADE).
- B-11. SWIMMING POOL, S.E. WASH. D.C.
- B-12. DUCKS, NATIONAL ZOOLOGICAL PARK (NATURE).
- B-13. BIRD SCULPTURE, IVORY COAST (MAN-MADE).
- B-14. STUDENT PAINTING OF NATIONAL BIRD.
- B-15. STUDENT BICENTENNIAL BIRD PAINTING.
- B-16. TIME TO LEAVE FOR SCHOOL.
- B-17. TIME FOR STAFF DEVELOPMENT.
- B-18. AFRICAN URN, ASHANTI, GHANA.
- B-19. AFRICAN VESSEL, SIERRA LEONE.
- B-20. LOGAN STUDENTS MAKE CLAY VESSELS.
- B-21. LOGAN STUDENTS MAKE CLAY CUPS.
- B-22. AFRICAN ANIMAL SCULPTURE, MALI.
- B-23. AFRICAN REPTILE SCULPTURE, MALI.
- B-24. WHITTIER STUDENT'S ANIMAL SCULPTURE.
- B-25. WILSON HIGH STUDENT ANIMAL SCULPTURE.
- B-26. AFRICAN AMULET, SQUATTING FIGURE, CONGO.
- B-27. STUDENT'S INTERPRETATION OF AFRICAN ART.
- B-28. LOGAN SCHOOL'S CLAY FIGURINES
- B-29. AFRICAN SC LPTURE FIGURE SIERRA LEONE.
- B-30. CLAY FIGURINES, LOGAN SCHOOL GROUP.
- B-31. CLAY SCULPTURES, LOGAN SCHOOL.
- B-32. AFRICAN MASK, AMULET, CONGO.
- B-33. AFRICAN MASK, GUINEA.
- B-34. ARTIST'S DRAWINGS OF AFRICAN MASKS (ANACOSTIA MUSEUM).
- B-35. WHITTIER STUDENT'S "AFRICAN MASK".
- B-36. MOTEN STUDENT'S "AFRICAN MASKS".
- B-37. THOMAS STUDENT'S "AFRICAN MASKS".
- B-38. THOMAS STUDENT'S "AFRICAN MASKS".
- B-39. GROUP OF 3 "AFRICAN MASKS", THOMAS.
- B-40. THE COLOR RED IN NATURE, MUSEUM GEM COLLECTION.
  - B-41. THE COLOR RED IN NATURE, JADE, GEMS AT SMITHSONIAN.
  - B-42. RED IN MAN-MADE WORLD, CAR, ETC.
  - B-43. MAN-MADE RED.
  - B-44. RED STOP SIGN (DANGER).
  - B-45. THE COLOR BLUE IN NATURE, WEST VA.
  - B-46. BLUE RIDGE MOUNTAINS.
  - B-47. BLUE RIDGE MOUNTAINS.
  - B-48. NATION'S CAPITAL THRU BLUE GLASS.
  - B-49. NATION'S CAPITAL THRU BLUE GLASS.



## KIT B. COLLECTING (CONTINUED)

B-50. BLUE SKY IN MOTEN SCHOOL PAINTING. B-51. UNDERGLAZE BLUE PLATE, BY PROJECT DIRECTOR. B-52. GRANDMA'S OLD BLUE WILLOW PLATES. B-53. GRANDMA'S OLD BLUE WILLOW PLATES. BLUE MURAL, "THE STRUGGLE," HOWARD UNIVERSITY. B-54. BLUE MURAL, HOWARD UNIVERSITY, (CONT'D.) B-55. YELLOW IN NATURE, TOPAZ, MUSEUM. . B-56. YELLOW JADE CARVING, FROM THE ORIENT. B-57. B-58. YFLLOW JADE KUAN YIN, CHINA. B-59. YELLOW MURAL, "TREES", BY PROJECT DIRECTOR. PATTERNS IN NATURE, STONE FORMATION. B-60. B-61. MAN-MADE PATTERNS, TEXTILE, CONGO. FLOWER PATTERN IN ARTIST'S PAINTING. B-62. CLEVELAND, MRS. BXAXTON'S XMAS TOUR. B-63. B-64. NATLONAL ART GALLERY, XMAS TOUR. STUDENTS' VERSION OF XMAS THEME B-65. PRINCIPAL OF THOMAS, MRS. RAND, WITH MR. BOONE'S WORLD IS YOUR MUSEUM MURAL B-66. B-67. CHILDREN'S INTERPRETATION OF ART GALLERY B-38. WHITTIER SCHOOL'S ART SHOW. MOTEN SCHOOL'S ART WORKS. B-69. B-70. MOTEN SCHOOL'S ART WORKS. (CON'T). B-71. COMMUNICATION THEME, TALKING DRUMS, ANACOSTIA MUSEUM. B-72. CONSTICATION THEME, TALKING DRUMS AFRICA. B-73. SMOKE SIGNALS, AMERICAN INDIANS. B-74. SIGN LANGUAGE, AMERICAN INDIANS. B-75. SIGN LANGUAGE, AMERICAN INDIANS. B-76. GEESE AS MESSAGE CARRIERS, CHINESE. B-77. WHITTIER ART SHOW, MURAL. INDIAN ARTIFACTS, TUSONS CORNER. B-78. INDIAN ARTIFACTS, TYSONS CORNER. B-79. B-80. CHILDREN'S INTERPRETATIONS OF INDIANS. B-81. CHILDREN'S INDIAN THEME, EARLY MAN. B-82. WHITTIER, EARLY MAN SERIES. B-83. INDIAN THEME (CONT'D). ---THE WHITTIER "LITTLE MUSEUM" GALLERY. B-84. CLEVELAND AT THE ANACOSTIA MUSEUM. B-85. B-86. BICENTENNIAL THEMES IN PAINT. .B-87. BICENTENNIAL THENES (CONT'D). INSPIRED BY ANACOSTIA MUSEUM TOUR. B-88. BICENTENNIAL THEMES (CONT'D). BICENTENNIAL THEMES (CONT'D). B-89. B-90. BICENTENNIAL THEMES (CONT'D). B-91. PAUL REVERE, MRS. WALLACE'S CLASS, MOTEN. B-92. BATTLE OF CONCORD, MRS. WALLACE CLASS, MOTEN. B-93. 1776 POSTER, MRS. WALLACE CLASS, MOTEN. B-94. SLAVERY, COTTEN PICKING, MRS. WALLACE CLASS, MOTEN. B-95. CANNON'S ROAR, MOTEN. B-96. THE WASHINGTON MONUMENT B-97. THE WASHINGTON MONUMENT B-98. STUDENT'S INTERPRETATION OF THE WASHINGTON MONUMENT. B-99. STUDENT'S PAINTING OF THE CAPITOL

ERIC

Full Text Provided by ERIC

B-100. LIBERTY BELL, ADAMS SCHOOL, MRS. FREEMAN'S CLASS .

## KIT .C. Relationships

This kit is devoted to suggesting 20 (or more) different basic classifying categories by contrasts, e.g., light-dark, rough-smooth, warm-cold, up-down, soft-hard, and then structural elements, e.g., line, plane, color, form. Each concept is illustrated by a familiar example.

These kits intend to demonstrate to the students a series of design interrelationships between the worlds of musuems, community, and nature.

#### C-RELATIONSHIPS

"DAY", Anacostia Museum (Front of). C-1. Night, Movie House C-2. Inside-Boat C-3. Outside-Boat C-4. Dishes-Turned Up C-5. Dishes-Turned Down C-6. Standing and Moving C-7. Sitting Still C-8. Standing Up C-9. Lying Down C-10. Sunshine vs. Shadow C-II. Light vs. Dark C-12. Light vs. Dark; Sun vs. Shadow C-13. Inside and Outdoors C-14. Shiny-Collage, Neval Thomas C-15. .... Shiny-Collage, Neval Thomas C-16. Dull-Collage, Thomas School C-17. In Line, Thomas School C-18. Vertical Lines vs. Horizontal C-19. Diagonal Line, Painting C-20. Vertical Line, Sculpture C-21. Vertical, horizintal, angular, curved C-22. Horizontal C-23. Horizontal C-24. Intersecting Lines C-25. Lines and Planes C-26. Curved and Diagona! Lines C-27. Vertical and Rectangular Lines C-28. Combination of Cell Lines C-29. Lines, Texture, Perspective, (Depth). C-30. C-31. Depth Marmony, Color and Sound C-32. Shapes-Round Blue Plate C-33. Shapes-, 5 Circles C-34.shapes, Round "Do Not Enter" C-35. Shapes-Oval Dish C-36. Shapes-Cylindrical Vases, Wilson High C-37. Shapes, cylindrical - Drums C-38. Cylinders inside Rectangle C-39. Cylindrical Shaped Sculpture, Africa C-40. Design on Prayer Rug and Castle of Rectangular Shapes C-41. Square Antique Bowl C-42. Rectangles with curves C-43. Rectaular of Box Shapes C-44. Rectngles with curves C-45. Shaped Painting; Curves, rectangles, lines; Wilson High School C-46. Free form Sculpture, Curves, Hirshhorn C-47. Free form Shape, Map, Continent C-48. Red in Nature Gems Garnets?\_ C-49.

ERIC

Full Text Provided by ERIC

# C-RELATIONSHIPS (Con't)

Red in Nature, Autumn Leaves C-50. Red in Home Furnishings C-51. Red in Cars C-52. Manmade Reds C-53. Red Clothing C-54. Red Car and Clothing C-55. Red In Mural, Anacostia Museum C-56. Red Backhround on Sign C-57. Blue in Nature, Gem Collection C-58. Blue, Manmade, bottles vs. Sky C-59. Blue, Marimade, dishes C-60. Blue, swimming pool C-61. Blue in Nature, West Va. C-62. Blue in Wearing Apparel C-63. Blue in Wearing Apparel C-64. Officer Friendly in Blue C-65. Painting of Officer Friendly, " se C.66. Yellow in Nature, Flower C-67. Yellow Manmade Mural C-68. Yellow in Nature, Smithsonian Gem Collection C-69. Yellow in Nature, Smithsonian Gem Collection C-70. Yellow in Nature, Smithsonian Gem Collection C-71. Yellow Apparel C-72. Yellow EXHIBIT Board C-73. Yellow background color C-74. Texture, surface quality C-75. C-78. Soft, Hard, Sculpture, Africa C-79. Rough, Rocky C-80. Stone-Rough, Nature C-81. Stone- Rough, Simulated C-82. Patterns, Cloth -C-83. Water-Kough and Rocky C-84. Water-Rough and Smooth, Wake at Annapolis.

C-85.

#### MISCELLANEOUS SLIDES

```
0-1.
        Church
D-2.
        Playground
D-3.
        Classroom
D-4.
        Slowe School
        Back of School
D-5.
        Elephant Swimming Zoo
D-6.
D-7.
        Howard U. Mural
D-8.
        Ira Aldridge Theatre, H.U.
D-9.
        H.U. Mural
        Georgia Avenue
D-10.
D-11.
        Georgia Avenue
D-12.
        Bakery Truck
        R.F.K. Stadium
D-13.
        Community Scene
D-14.
D-15.
        Cleveland Boarding Bus
D-16.
        Leaving
D-17.
        Museum of History Technology
D-18.
        National Collection
        History of Technology
D-19.
        The Renwick
D-20.
D-21.
        The Corcoran Art Gallery
D-22.
        The Corcoran Art Gallery
        Logan at Corcoran
D-23.
D-24.
        Logan at Corcoran
        Smithsonian at Old Castle
D-25.
        Church with Castle Type Architecture
D-26.
D-27.
        National Art Gallery
        Museum of African Art
D-28.
        Museum of African Art
D-29.
D-30.
        Neval Thomas Sch∞l
D-31.
        Mr. Boone and Mr. Yager's Class going to Museums
        Mr. Boone and Mr. Yager's Class going to Museums
Museum Lecturer, Zora Felton
D-32.
D-33.
        Thomas at Anacostia Museum
D-34.
D-35.
        Slowe at Aracostia Museum
        Fun in the Museum Dancing
D-36.
        Green in Nature (Secondary Colors)
9-37.
        Paint Experiments in Paint
D-38.
D-39.
            Making Secondary Colors
           From the Primary Colors
```

B-11

D-61.

## PEOPLE

62.	Early American, Colonial Times	
	Head in Cut Paper, Moten School	
63.	Head, Malcom X	
64.	"Americans All" - Heads	
65.	First Discoverer of America,	
	"American Indian"	
66.	Children's Heads, Museum Class	
67.	Moten School, Child's Painting,	
	Head of a Woman	
€8.	Head in Profile	
59.	Mother and Child	
70.	Officer Friendly's Arm	
71.	Arms Outstretched Painting, Moten	
72.	On Your Knees "Local Scene"	
73.	Down and Out, "Local Scene"	
74.	Family Picnic In Park	
75.	Painting, "Under a Park Tree", Moten	
76.	Group of People at Circus Painting, Moten School	
77.	Dance Group	
78.	Group Painting, Moten	-
79.	Musical Group at Monument	
80.	Musical Group in Mural at Anacostia	
	Neighborhood Museum	
81.	Sitting in a group at the Anacostia	
	Museum	-
82.	Mr. Yager's Class, Thomas School,	
	in group lecture at Museum	
83.	Mural, Anacostia Museum, a group of	
	Afro Americans	
84.	A group of Cafeteria Workers in white uniforms	
85.	A group of boys in beige shop uniforms	
86.	A group of Ceramic works shown in a clay,	
	demonstration at Moten and Our Lady Queen	
	of Peace Schools (By Project Director,	
•	Georgia Jessup)	
87.	A group of people in water color painting of	•
	Nation's Capitol (By Georgia Jessup)	
88.	A Ceramic Still Life Grouping (By Georgia Jessup)	
	black clay on white.	
89.	Water Color, group of people in downtown	

Washington, D.C. on a rainy night (By Georgia Jessup) College Painting of City 4ft. X 5ft. in acrylic

90.

(By Georgia Jessup)
Painting, "The Fire Next Time" acrylic 91. (By Georgia Jessup)

Group of Faces pering from prison bars, "Prison Games" 92. during seige at D.C. Jail (By Georgia Jessup)





- 93. Stone Sculpture Reclining Figure Limestone, (By Georgia Jessup
- 94. "City", Relief Collage, (By Georgia Jessup)
- 95. Principal of Thomas, Mrs. Rand and Project
  Director tour "Little Museum" at Neval Thomas,
  Mr. Boone's group "Locking at Circular Painting".
- 96. Circular Collage, Mr. Boone's class
- 97. Wooden Sculpture Assemblaze, Thomas School
- 98. Plaster Sculpture, Mr. Boone's
- 99. Plaster Sculpture close-up
- 100. Stitchery Mural, Thomas School
- 101. Wire and Stone Sculpture, Thomas
- 102. Prehistoric Animals clay
- 103. Rock Painting
- 104. Tissue Collage
- 105. "Our African Masks"
- 106. Wire Sculpture
- 107. More Stone Heads
- 108. Silk-Screen Prints
- 109. Rock Ptgs. Drying
- 110. Stone Masks and Wire Sculpture

APPENDIX C
Instruments and Measures Utilized

# THE WORLD IS YOUR MUSEUM PROJECT

Name	e of School:	Date:
Inst	trument #1	
	Student Questionnaire	·
٠,	<u>Directions</u> : Answer each of the	following.
1.	How did you enjoy the World Is Your Museum	Program?
	a Liked it very much b Didn't like it at all c It was all right	
2.	Do you want to be in this Program next year	ir?
	a. Yes b. No c. Maybe	
3.	How do you like this class as compared to have?	other classes you
	a Much more b About the same c Much less	•
4.	What did you like most about the class?	
5.	Did you have a good teacher for this class	3?
6.	Did you make paintings and other things for	or this class?
	What did you make?	
7.	Can you remember any of the trips you tool name the ones that you enjoyed most.	this year? If so,



8. Write as many good things about the World Is Your Museum class as you can.

9. What things would you change about the Program?



# THE WORLD IS YOUR MUSEUM PROJECT

Name	of Scho	ol:		<u> </u>	Da	te:		
Inst	rument #							
		Teac	her Inte	rview Q questin		<u>aire</u>		
Dire	ctions:	This quest the accomp fill in ea	lishment	s of th	e progra	am this ye	ear. Ple	of ase
1.	How did	you get 1117	olved in	this F	Program?			
2.	Were you	u supplied vom by the pr	with kits rogram p	s and ot ersonne:	ther mate 1?	eri <mark>als</mark> fo	r your	
3.	Which k	its were mo	re effec	tive? ]	List.	,		
4.	and you	cequest as r class des r class act	ign "lit	tle mus	e Progra eums" or	m in help plan fie	oing you eld trips	
5.	during	extent do this year?						
		Completely						all
6.	How mar. visited	y times hav your class	e other room?	persons	involve	d in the	program	



C-3

- 7. What activities did they carry out on their visits?
- 8. What problems have you encountered with the program this year?
- 9. What changes would you like to see made in the program to improve its effectiveness?
- 10. What additional kits or other teaching material related to the Program have you been involved in developing this year?
- 11. What audio-visual kits have you utilized with this Program this year? List each and what it was used for.
- 12. What kind of assistance were you given?
- 13. How many trips have you made this year with this Program? List the trips.